[MS-WSUSOD]: Windows Server Update Services Protocols Overview

Intellectual Property Rights Notice for Open Specifications Documentation

- **Technical Documentation.** Microsoft publishes Open Specifications documentation for protocols, file formats, languages, standards as well as overviews of the interaction among each of these technologies.
- **Copyrights.** This documentation is covered by Microsoft copyrights. Regardless of any other terms that are contained in the terms of use for the Microsoft website that hosts this documentation, you may make copies of it in order to develop implementations of the technologies described in the Open Specifications and may distribute portions of it in your implementations using these technologies or your documentation as necessary to properly document the implementation. You may also distribute in your implementation, with or without modification, any schema, IDL's, or code samples that are included in the documentation. This permission also applies to any documents that are referenced in the Open Specifications.
- No Trade Secrets. Microsoft does not claim any trade secret rights in this documentation.
- Patents. Microsoft has patents that may cover your implementations of the technologies described in the Open Specifications. Neither this notice nor Microsoft's delivery of the documentation grants any licenses under those or any other Microsoft patents. However, a given Open Specification may be covered by Microsoft Open Specification Promise or the Community Promise. If you would prefer a written license, or if the technologies described in the Open Specifications are not covered by the Open Specifications Promise or Community Promise, as applicable, patent licenses are available by contacting ipla@microsoft.com.
- Trademarks. The names of companies and products contained in this documentation may be covered by trademarks or similar intellectual property rights. This notice does not grant any licenses under those rights. For a list of Microsoft trademarks, visit www.microsoft.com/trademarks.
- **Fictitious Names.** The example companies, organizations, products, domain names, email addresses, logos, people, places, and events depicted in this documentation are fictitious. No association with any real company, organization, product, domain name, email address, logo, person, place, or event is intended or should be inferred.

Reservation of Rights. All other rights are reserved, and this notice does not grant any rights other than specifically described above, whether by implication, estoppel, or otherwise.

Tools. The Open Specifications do not require the use of Microsoft programming tools or programming environments in order for you to develop an implementation. If you have access to Microsoft programming tools and environments you are free to take advantage of them. Certain Open Specifications are intended for use in conjunction with publicly available standard specifications and network programming art, and assumes that the reader either is familiar with the aforementioned material or has immediate access to it.

This document provides an overview of the Windows Server Update Services Protocols Overview Protocol Family. It is intended for use in conjunction with the Microsoft Protocol Technical Documents, publicly available standard specifications, network programming art, and Microsoft Windows distributed systems concepts. It assumes that the reader is either familiar with the aforementioned material or has immediate access to it.

A Protocol System Document does not require the use of Microsoft programming tools or programming environments in order to implement the Protocols in the System. Developers who have access to Microsoft programming tools and environments are free to take advantage of them.

Abstract

Provides a system overview of the protocols in the Windows Server Update Services (WSUS) system. The Windows Server Update Services system implements the Windows Update Services: Client-Server Protocol specified in [MS-WUSP] and the Windows Update Services: Server-Server Protocol specified in [MS-WSUSSS]. These protocols enable communication between the Windows Server Update Services client and server to enable clients to discover software updates available on the server. They also enable communication between servers to propagate software update information, the updates, and administrative intent in a hierarchical deployment of the system.

This document describes the intended functionality of the Windows Server Update Services (WSUS) system protocols and how these protocols interact with each other. It provides examples of some common use cases. It does not restate the processing rules and other details that are specific for each protocol. Those details are described in the protocol specifications for each of the protocols and data structures that belong to this protocols group.

Revision Summary

Date	Revision History	Revision Class	Comments	
09/23/2011	1.0	New	Released new document.	
12/16/2011	1.0	No change	No changes to the meaning, language, or formatting of the technical content.	
03/30/2012	2.0	Major	Significantly changed the technical content.	
07/12/2012	2.0	No change	No changes to the meaning, language, or formatting of the technical content.	
10/25/2012	2.0	No change No changes to the meaning, language, or formatt the technical content.	No changes to the meaning, language, or formatting of the technical content.	
01/31/2013	2.0	No change	No changes to the meaning, language, or formatting of the technical content.	
08/08/2013	3.0	Major	Significantly changed the technical content.	

Contents

1 Introduction	
1.1 Conceptual Overview	
1.1.1 Software Updates	5
1.1.2 Update Server	6
1.1.3 Update Client	6
1.1.4 Downstream Server (DSS)	
1.1.5 Upstream Server (USS)	
1.1.6 Reporting Data	
1.2 Glossary	
1.3 References	
1.5 References	9
2 Functional Architecture	10
2.1 Overview	
2.1.1 System Purpose	
2.1.2 Functional Overview	
2.1.2.1 Black Box Diagram	
2.1.2.2 White Box Diagram	
2.1.3 Applicability	
2.1.4 Relevant Standards	
2.2 Protocol Summary	
2.3 Environment	
2.3.1 Dependencies on This System	
2.3.2 Dependencies on Other Systems	
2.3.2.1 Network Connectivity	
2.3.2.2 Underlying Protocols	
2.3.2.3 Persistent Storage Facility	
2.3.2.4 External Configuration System	
2.3.2.5 External Restartable HTTP Download Service	
2.4 Assumptions and Preconditions	18
2.5 Use Cases	
2.5.1 Actors	
2.5.2 Use Case Summary Diagram	
2.5.3 Use Case Descriptions	
2.5.3.1 Configure Update Server - Server Management Tool	
2.5.3.2 Manage Computer Groups - WSUS Administrator	21
2.5.3.3 Approve Update - WSUS Administrator	22
2.5.3.4 Monitor Update Installation - WSUS Administrator	
2.5.3.5 Synchronize Server - Server Management Tool	
2.5.3.6 Configure Update Client - Computer User	
2.5.3.7 Start Update Scan - Computer User	
2.5.3.8 Install Updates - Computer User	
2.6 Versioning, Capability Negotiation, and Extensibility	
2.7 Error Handling	
2.7.1 Failure Scenarios	
2.7.1.1 Network Failure	
2.7.1.2 Data Stores Corrupted	
2.7.1.3 Update Content Corrupted	
2.8 Coherency Requirements	
2.8.1 Timers	
2.8.2 Non-Timer Events	31

	2.8.3 Initialization and Reinitialization Procedures	31
	2.9 Security	32
	2.10 Additional Considerations	32
3	3 Examples	
	3.1 Example 1: Update Synchronization to DSS	33
	3.1.1 Registration and Authorization	34
	3.1.2 Configuration Synchronization	35
	3.1.3 Configuration Updates Synchronization	35
	3.1.4 Software Updates Synchronization	35
	3.2 Example 2: Initial Deployment Synchronization to Replica DSS	35
	3.3 Example 3: Initial Update Synchronization to Update Client	36
	3.4 Example 4: Differential Update Synchronization to Update Client	
	3.5 Example 5: Rollup of Reporting Data to USS	40
	3.6 Example 6: Update Client Is Pointed to a New Update Server	
4	4 Microsoft Implementations	43
	4.1 Product Behavior	43
5	5 Change Tracking	44
6	6 Index	46

1 Introduction

This document describes how the protocols in the Windows Server Update Services system interact with each other and provides specific scenarios to highlight the design goals of the system. The details of the communication at the protocol level are specified in the Member Protocol Technical Documents (TDs) and are not duplicated in this document unless they are specifically used to clarify a concept.

It is often difficult for IT administrators to keep the computers on their organization's network updated in a timely manner with software updates that are critical for secure operation. A software update is any **update**, update rollup, service pack, feature pack, critical update, security update, or hotfix that is used to improve or fix a software product. IT administrators require centralized management for distribution of software updates. In addition to keeping software up-to-date, IT administrators require automated updates in order to test the updates before making them generally available and to provide statistics about the penetration of the updates. These requirements establish a feedback loop to improve administrator confidence about the compliance of the managed computers around critical and security updates. From a scalability perspective, an update system should provide a solution that tailors the updates to specific computer configurations without having to evaluate every available update. This is essential because updates that a single computer requires are based on the hardware and software configuration and usually represent a minority of all available updates. The Windows Server Update Services (WSUS) system is designed to meet this need.

1.1 Conceptual Overview

This section provides a conceptual overview of the Windows Server Update Services (WSUS) system. This document assumes that the reader has the following background knowledge:

- SOAP web service-based protocols
- Use of XML to package data

The Windows Server Update Services system enables IT administrators to distribute and manage software updates from a central location to a large number of computers. Administrators are able to approve software updates to groups of computers and retrieve status reports to monitor the state of update installations across those computers. The Windows Server Update Services system consists of one or more WSUS servers and many WSUS clients. The WSUS server enables administrators to synchronize updates from a parent WSU server, organize computers into groups for efficient update management, approve updates for installation, and generate reports on update installation activity. Multiple servers can be configured as a hierarchy to allow a variety of **deployment** options, either with autonomous control or with centralized control. The WSUS client can detect updates that are applicable from the available set of updates on the server, install those updates, and report installation activity back to the server.

The WSUS system requires communication between the Windows Server Update Services client and server to enable clients to discover updates that are available on the server. In addition, the system also requires communication between servers to propagate update information, the updates, and **administrative intent** in a hierarchical deployment of the system.

1.1.1 Software Updates

A software update is either an update to an application or an update to a driver for a hardware device. The system treats any type of update the same way. The system defines a software update

5 / 48

as **update metadata** plus the update **content**. The **metadata** contains information about other updates that it depends on, rules that define under which conditions the update can be applied to a target computer, information about binary files that are used in the update installation process, and information about how the binary files ought to be applied on the target computer to complete the installation.

1.1.2 Update Server

The Windows Server Update Services system has a hierarchical topology that consists of server computers that are called **update servers** and **client computers** that are called **update clients**. An update server is a computer that implements both the Windows Server Update Services: Server-Server Protocol, as specified in [MS-WSUSSS], and the Windows Server Update Services: Client-Server Protocol, as specified in [MS-WUSP], for providing updates to other update servers and client computers.

1.1.3 Update Client

Individual update clients report the update installation activity to its update server, as specified in [MS-WUSP] section 3.2.4. Data from individual update clients are propagated by a **downstream server (DSS)** to its **upstream server (USS)**, based on the DSS and USS configuration as specified in [MS-WSUSSS] section 3.2.4.5. The **reporting data** provides the basis on which update installation reports can be generated by administrators to gauge the penetration and health of update distribution.

1.1.4 Downstream Server (DSS)

The Windows Server Update Services system has a hierarchical topology of servers with individual child servers that are configured either as an **autonomous downstream server (DSS)** or as a **replica DSS**, as specified in [MS-WSUSSS] section 1.3. A DSS synchronizes update metadata and content as specified in [MS-WSUSSS] sections 3.2.4.2 and 3.2.4.4, respectively. If the DSS is configured as a replica DSS, it additionally synchronizes the deployments, as specified in [MS-WSUSSS] section 3.2.4.3.

The update metadata, content, and deployment that are synchronized in this way on a server in the system are used to determine available, applicable software updates for an individual update client. The protocol between an update client and its update server is specified in [MS-WUSP].

1.1.5 Upstream Server (USS)

A USS is an update server that provides updates to other update servers. The following figure shows an example of a WSUS hierarchy. The upstream servers in a hierarchy provide information about updates to downstream servers. Any update server in the hierarchy can serve simultaneously as a DSS with respect to its upstream server and as a USS with respect to its downstream servers.

For example, in the following figure, update server C acts as a DSS when it communicates with its upstream server A and acts as a USS when it communicates with its downstream servers D or E.

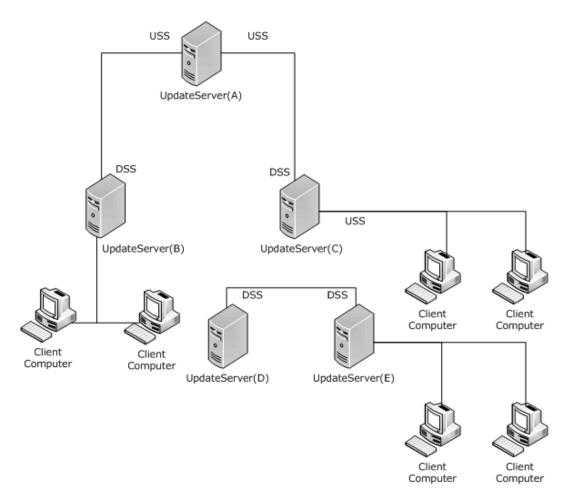


Figure 1: Typical hierarchical topology of update servers and client computers

An update server groups its client computers into **target groups**. An update server can be configured to deploy the updates to its client computers by assigning the updates to the target groups for deployment and, optionally, by specifying an installation or removal deadline. This mapping of the individual update revisions to target groups is known as a deployment.

1.1.6 Reporting Data

In this system, the term reporting data is used to describe data about update installation activity. Reporting data is generated by the update client on the target computer and it is sent to update servers. When the system is configured as a hierarchy, it can send the reporting data from a DSS to a USS. The reporting data provides the basis on which update installation reports can be generated by administrators to gauge the penetration and health of update distribution.

1.2 Glossary

The following terms are defined in [MS-GLOS]:

globally unique identifier (GUID) SOAP

The following terms are specific to this document:

- **administrative intent:** Defines the **WSUS administrator's** choices regarding which of the available **updates** should be installed on each of the managed computers. Administrative intent is expressed as a combination of **target groups**, group membership, and **update** approvals.
- **anchor:** An opaque data element generated by an **update server** to identify the occurrence of an **update**-related event in a manner that distinguishes temporally separate occurrences of the event.
- **autonomous downstream server (DSS):** A **downstream server (DSS)** that obtains **updates** from its **upstream server (USS)** but manages the **deployments** of the **updates** to its **client computers** independently from its **USS**.
- **client computer:** A computer that gets its **updates** from an **update server**. A client can be a desktop computer, a server, or the **update server**.
- **content:** A package that contains all the associated files for an **update** that is to be installed on a **client computer**.
- **deployment:** An administratively specified decision to make a specific **update** revision available to a specific **target group**.
- detectoid: A logical condition that is evaluated on a client computer to detect the presence of software, drivers, or their updates. A detectoid is identified by a Globally unique identifier (GUID) and described by metadata. It is represented as an update with no associated content.
- **downstream server (DSS):** An **update server** that synchronizes its **updates** from another **update server**.
- **man-in-the-middle:** A computer security attack in which an attacker can to read, insert, and modify at-will messages between two parties without either party knowing that the link between them is compromised. The attacker must be able to observe and intercept messages sent between the two parties.
- **metadata:** XML-formatted data that defines the characteristics of an **update**, including its title, description, rules for determining whether the **update** is applicable to a **client computer**, and instructions for installing the **update content**.
- replica DSS: A DSS that obtains both updates and update deployments from its USS.
- **replica server:** A **replica server** is used only to distribute **deployments**, groups, and **updates**. **Replica servers** are not administered separately.
- reporting data: Reporting data describes data about update installation activity.
- synchronization: The process by which a DSS obtains update metadata, target groups, and update deployments from an upstream server (USS) in order to reconcile its state with the USS.
- **target group:** A named collection of **client computers** whose members are defined administratively.
- update: A combination of metadata and its associated content. An update is identified by a GUID.

- update classification: A scheme to classify updates such as Critical, Security, Service Pack, and so on. An update classification is identified by a GUID and described by metadata. It can be treated as an update with no associated content.
- update client: A computer that implements the Windows Server Update Services: Client-Server Protocol to get updates from an update server. A client can be a desktop computer, a server, or the update server itself.
- **update metadata:** This is XML-formatted data containing information on an **update**. Update metadata is a combination of **metadata** and its associated **content** that is updated.
- **update server:** A computer that implements the Windows Server Update Services: Client-Server Protocol to provide **updates** to **client computers** and other **update servers**.
- upstream server (USS): An update server that provides updates to other update server.
- **WSUS administrator:** A user who deploys the latest Microsoft product **updates** to computers running the Windows operating system. **WSUS administrators** can fully manage the distribution of **updates** that are released through Microsoft Update to computers on their network. They are responsible for creating **target group** and **update deployments**.

1.3 References

References to Microsoft Open Specification documents do not include a publishing year because links are to the latest version of the documents, which are updated frequently. References to other documents include a publishing year when one is available.

We conduct frequent surveys of informative references to assure their continued availability. If you have any issue with finding an informative reference, please contact dochelp@microsoft.com. We will assist you in finding the relevant information. Please check the archive site, http://msdn2.microsoft.com/en-us/library/E4BD6494-06AD-4aed-9823-445E921C9624, as an additional source.

[MS-GLOS] Microsoft Corporation, "Windows Protocols Master Glossary".

[MS-GPOD] Microsoft Corporation, "Group Policy Protocols Overview".

[MS-GPOL] Microsoft Corporation, "Group Policy: Core Protocol".

[MS-WSUSSS] Microsoft Corporation, "Windows Update Services: Server-Server Protocol".

[MS-WUSP] Microsoft Corporation, "Windows Update Services: Client-Server Protocol".

[MSDN-BITS] Microsoft Corporation, "Background Intelligent Transfer Service", http://msdn.microsoft.com/en-us/library/bb968799(VS.85).aspx

[RFC2616] Fielding, R., Gettys, J., Mogul, J., et al., "Hypertext Transfer Protocol -- HTTP/1.1", RFC 2616, June 1999, http://www.ietf.org/rfc/rfc2616.txt

[SOAP1.2-1/2003] Gudgin, M., Hadley, M., Mendelsohn, N., et al., "SOAP Version 1.2 Part 1: Messaging Framework", W3C Recommendation, June 2003, http://www.w3.org/TR/2003/REC-soap12-part1-20030624

2 Functional Architecture

2.1 Overview

The Windows Server Update Services (WSUS) system is composed of two protocols:

- Windows Update Services: Client-Server Protocol, as specified in [MS-WUSP]. This protocol enables update-client-to-update-server communication. Its purpose is to transfer update metadata, deployments, and content from an update server to an update client, and to report status information from an update client to an update server. These operations might rely on the update server that has acquired update metadata, deployments, and content from another update server by using the Windows Update Services: Server-Server Protocol.
- Windows Update Services: Server-Server Protocol, as specified in [MS-WSUSSS]. This protocol enables server-to-update-server communication. Its purpose is to transfer update metadata, deployments, and content from an upstream server (USS) to a downstream server (DSS), and to send aggregated status information from a DSS to a USS. These operations might rely on the DSS that has acquired status information from update clients by using the Windows Update Services: Client-Server Protocol.

2.1.1 System Purpose

The WSUS system enables the **WSUS administrator** to control automated delivery of updates to computers in an environment where the computers are being managed by one or more WSUS administrators. The system is designed to quickly and efficiently distribute updates to computers without the need for an administrator to manually install the updates.

For WSUS Administrators, the system is designed to accomplish the following:

- Act as a centralized repository for updates. The system enables administrators to review
 available updates from one location, the update server. They can perform all the update-related
 activities on the server without the need to examine client computers where the updates are
 eventually applied.
- **Provide ways to control the delivery of updates**. There is a variety of updates with varying severity. Similarly, the computers being managed have varying requirements with respect to allowing change through software updating. For example, servers running line-of-business applications have strict requirements with regard to downtime and update testing. To balance these requirements, the system provides administrators with tools to group computers of similar requirements together and allows or disallows installation of selected updates to such groups.
- Enable automatic update discovery, delivery, and installation on client computers. Not all updates that are available on the update server are applicable on a given computer. The applicability of an update is based on the specific hardware and software configuration of the computer. The system determines update applicability automatically and only installs relevant updates on computers.
- Allow deployment options that enable distributed administration or scale-out. In large enterprises, there can be multiple branch offices with different administrators. In addition, the total number of computers might be such that one update server cannot handle the processing load. The Windows Server Update Services system solves this problem by allowing a deployment configuration where multiple update servers are deployed in a parent-child relationship that forms a tree. The DSS servers can be independently administered or can receive administrative intent from the USS servers.

- **Provide reporting data about update installation activity**. Reporting data sets up a feedback loop for the administrator to check the update installation status. When the update servers are deployed as a hierarchy, the system allows for the root server to receive rolled-up reporting data from all the client computers across the hierarchy, enabling the administrator to assess the overall health of the computing environment across the enterprise.
- Enable software update delivery and installation in a secure and scalable way. Applying updates essentially means executing external code and placing external code on a computer. It is therefore critical that safeguards are in place to prevent attackers from leveraging these capabilities to take control of or damage the computers.

For the end user, the system is designed to accomplish the following:

- **Update software on the computer automatically or with minimal intervention**. Typically, the end user wants the computer software to be kept up-to-date. The system allows for a scheduled discovery and installation mode where the update client periodically contacts the update server to determine whether new updates are applicable and to perform installation of the updates.
- Allow configuration options to control the update installation. In cases where the end user requires additional control, the system allows client configuration options that enable manual settings.

2.1.2 Functional Overview

The Windows Server Update Services protocols are designed to provide centralized update management in an enterprise computing environment. It provides automated update discovery and delivery, and administrative control over update availability.

Windows Server Update Services provide the following update functionality:

- Enable update discovery by computers
- Deliver relevant updates to computers
- Update distribution controls for administrators
- Monitor of update activity

For update discovery, Windows Server Update Services evaluate the rules contained in update metadata to determine whether an update is required by the target computer. Update delivery is performed through HTTP file download.

Administrators control update distribution by placing computers into target groups and creating update deployments. A target group is a collection of computers (for example, servers or desktop computers) that are defined by the WSUS Administrator. The target group is used to treat a set of computers collectively rather than having to perform actions on a per-computer basis. An update deployment is an administrative intent about whether an update should be made available for a given target group. Administrators use update deployments to control the availability of updates to the computers that they manage.

Administrators can also configure a distributed server environment to manage update distribution to remote locations efficiently. Update installation is monitored by computers sending update detection and installation status using a reporting channel.

Windows Server Update Services consist of the following:

- One or more update servers that act as distribution points for updates, and receive and relay update status information. The update servers are essentially repositories for update **metadata**.
- One update client on each computer that is configured to receive updates. The update client communicates with an update server to discover updates and send installation information.

In order to discover and install updates, the update clients send a series of requests to the update server to progressively determine updates that are applicable, while excluding updates that are not applicable. At the end of the discovery phase, the update client downloads the installation files from the update server to complete the update installation. The update client sends back information about the update detection and installation phases as events to the update server.

2.1.2.1 Black Box Diagram

The following diagram shows the communication in a black box relationship.

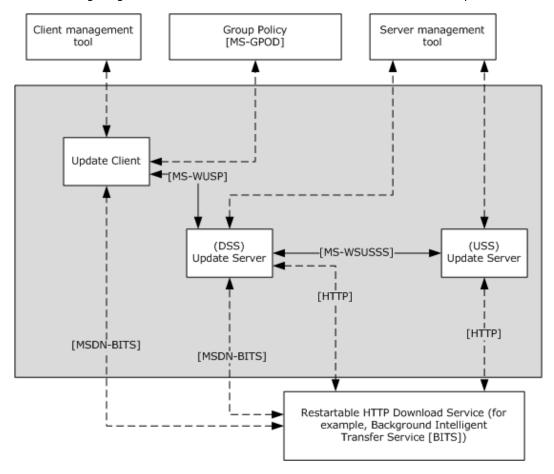


Figure 2: Black box relationship

The system is depicted in the gray box and is composed of an update client and two update servers. Specifically, the diagram depicts two update servers in the upstream server (USS) and downstream server (DSS) roles and an update client. Communication between an update client and an update server uses the Windows Update Services: Client-Server Protocol (WUSP). Communication between the DSS and USS uses the Windows Update Services: Server-Server Protocol (WSUSSS). Content download by the update client and DSS is accomplished by making requests to the Background

Intelligent Transfer Service (BITS), as specified in [MSDN-BITS]. BITS relays the requests over the HTTP protocol.

The abstract data model (ADM) that represents the state of the system is persisted in local storage on the update client and update servers.

Update client and update server management tools can interact with the system in an implementation-defined manner by altering the state of the ADM elements that are part of the member protocol or by using one of the protocol initialization mechanisms.

The ADM elements for the WUSP server and ways to populate them are specified in [MS-WUSP] sections 3.1.1 and 3.1.1.1. Out of the ADM elements described, the server management tool can be used to alter the state of the **Client Computers Table**, **Target Group Table**, and the **Deployment Table** to express administrative intent.

The various initialization triggers that the server management tool can fire to initiate the Windows Server Update Services: Server-Server Protocol are specified in [MS-WSUSSS] section 3.2.3.

The Group Policy protocols can interact with the system by altering the state of the ADM element **Policy Table** as specified in [MS-WUSP] section 3.2.1.

2.1.2.2 White Box Diagram

This section describes the primary relationship between the Windows Update Services: Client-Server Protocol (WUSP) and the Windows Update Services: Server-Server Protocol (WSUSSS). The primary relationship between the Windows Update Services: Client-Server Protocol (WUSP) and the Windows Update Services: Server-Server Protocol (WSUSSS) is based on shared data among the member protocols.

State sharing of the information passed using WSUSSS and WUSP takes place on an update server. An update server can participate in protocol exchanges with a USS or a DSS using WSUSSS as well as protocol exchanges with update clients using WUSP. The system maintains data for each protocol, and there is substantial overlap among the data maintained for each protocol. Data that is modified by a WSUSSS protocol exchange can be consumed by a WUSP protocol exchange, and vice versa.

The following diagram shows an example of the system topology.

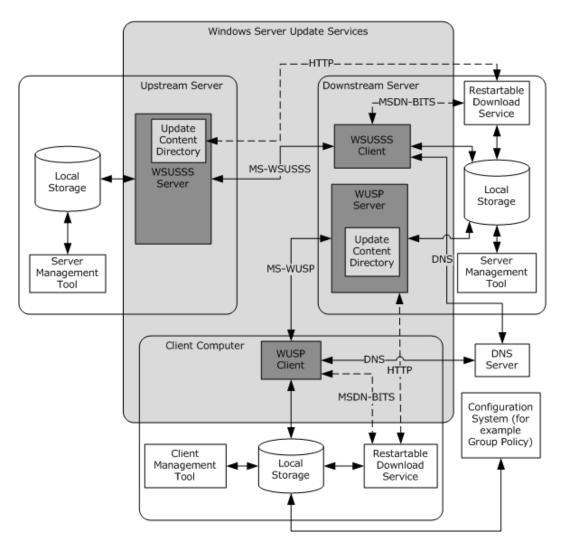


Figure 3: Example of a system topology

An update client synchronizes updates from an update server, which can be a DSS that itself synchronizes updates from a USS. Two examples are illustrated in the preceding figure.

In the first example, a new update is introduced to the USS. The DSS initiates an update **synchronization** from the USS using WSUSSS, which returns the new update. The DSS adds the new update to its WSUSSS ADM. Later, the update client initiates an update synchronization from the downstream server (DSS) using WUSP. Since an update is shared data, it also appears in the DSS's WUSP data and is returned to the update client.

The second example describes data introduced from the client computer. The update client can report client computer information to the DSS by using WUSP. The DSS inserts this data into its WUSP data model. Because this data is shared with its WSUSSS data counterpart, this data (or a derivative of it) is sent to the USS by using a WSUSSS protocol exchange.

A data dependency between the protocols is introduced through the sharing of data. In the first example, the update client cannot synchronize the new update via WUSP until the DSS has synchronized it from the USS via WSUSSS. In the second example, the USS cannot learn of the

client computer information until the update client has reported its client computer information to the DSS.

2.1.3 Applicability

This system is appropriate for the management of updates for groups of computers. Additionally, it is applicable to situations in which an organization contains several groups of computers that have to be managed separately.

The system is not useful for situations in which computers that require updates are not on the network with the system's servers.

The Windows Server Update Services system can be implemented in a Windows environment by enabling the update server component on a computer with a Windows Server operating system and configuring the update client on computers with a Windows operating system to communicate with the update server. For the versions of Windows that this system supports, see section <u>4.1</u> of this document.

In a distributed deployment of the system with more than one update server, a downstream server (DSS) communicates with an upstream server (USS) to synchronize the update metadata and associated content, and optionally, administrative intent such as target groups and deployments. In addition, the DSS can be configured to relay information about the update installation information that it collected from update clients to the USS.

The Windows Server Update Services system defines a set of internal protocols to enable server-to-server and client-to-server communication, as described in section 2.1. There are no external protocols defined by this system.

The following figure shows an example layout of multiple update servers that are deployed as a hierarchy. Computers are configured to receive updates from one of the update servers in the hierarchy. The server-to-server communication is represented using solid lines, and client-to-server communication is represented using dashed lines. Within the context of each server pair communicating with each other, the parent server forms the USS, and the child server forms the DSS.

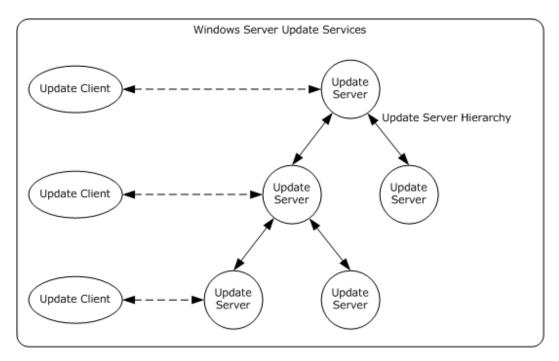


Figure 4: Windows Server Update Services overview

2.1.4 Relevant Standards

The Windows Server Update Services protocols use and extend the following standards:

Hypertext Transfer Protocol - HTTP/1.1, as specified in [RFC2616]. This protocol enables file transfer from update server to update client.

SOAP Version 1.2 Part 1: Messaging Framework, as specified in [SOAP1.2-1/2003]. This protocol serves as the base protocol from which most of the internal protocols for this system are defined.

2.2 Protocol Summary

The following table provides a comprehensive list of the member protocols of the Windows Server Update Services system.

Protocol name	Description	Short name
Windows Update Services: Client-Server Protocol This protocol enables update discovery, delivery, and reporting facilities for communication between an update client and update server. The purpose of this protocol is to transfer update metadata, update content and deployments from an update server to an update client, and to report status information from an update client to an update server. These operations might rely on the update server having acquired update metadata and deployments from a parent update server using the Windows Update Services: Server-Server Protocol.		[MS- WUSP]
Windows Update	This protocol enables update synchronization, transfer of administrative intent, and relay of reporting data for communication between one	

Protocol name	Description	Short name
Services: Server-Server Protocol	update server and another update server. The purpose of this protocol is to transfer update metadata, update content and deployments from an upstream server (USS) to a downstream server (DSS), and to send aggregated status information from a DSS to a USS. These operations might rely on the DSS having acquired status information from update clients using the Windows Update Services: Client-Server Protocol.	

2.3 Environment

The following sections identify the context in which the system exists. This includes the systems that use the interfaces provided by this system of protocols, other systems that depend on this system, and, as appropriate, how components of the system communicate.

2.3.1 Dependencies on This System

There are no systems that depend on the Windows Server Update Services protocols.

2.3.2 Dependencies on Other Systems

This section describes the relationships between the system and external components, system dependencies, and other systems influenced by this system.

The system environment requires the following:

- Networked environment
- Implementation of SOAP, HTTP, and HTTPS
- Persistent storage facility
- Configuration system
- HTTP download service to download update content

2.3.2.1 Network Connectivity

The system requires a networked environment in which clients and servers are connected. However, constant connectivity is not required; client and server implementations can take advantage of intermittent periods of connectivity to communicate. This requirement is necessary because a primary function of the system is to transfer update-related information between clients and servers and servers and servers. If the requirement is not satisfied, the system will not function. Temporary losses of connectivity can be mitigated by retrying the protocol operation at a later time.

2.3.2.2 Underlying Protocols

All member protocols of the system are implemented as a layer on top of other protocols. These underlying protocols include SOAP, HTTP, and HTTPS. The system environment is required to provide implementations of these underlying protocols; for example, as operating system libraries. If the requirement is not satisfied, the system will not function.

2.3.2.3 Persistent Storage Facility

The system requires a persistent storage facility so that abstract data models (ADMs) can be maintained. Examples of such a facility include file systems and databases. If the requirement is not satisfied, the system will not function.

The system uses a configuration system to configure update clients. Configurable aspects of update clients are specified in [MS-WUSP] in sections 1.5, 2.1, 2.2.2.1.1, 3.2.2, and 3.2.4. An example of such a configuration system is:

Group Policy: Core Protocol, as specified in [MS-GPOL]: Used to control the WUSP client.

The system should use a restartable HTTP download service to download files. Such a service allows interrupted HTTP downloads to be restarted. An example of such a service is:

 Background Intelligent Transfer Service [MSDN-BITS]: Used to download files associated with updates. This functionality is used in both WUSP and WSUSSS communication. These interactions are shown in the black box diagram in section 2.1.2.1, where dashed lines show a possible implementation of the system.

The system can depend on other systems or external entities to provide configuration data or other services. The relationships described in this section are not required to implement the system, but are examples of such relationships.

2.3.2.4 External Configuration System

An external system that provides configuration data can be used to configure clients of this system. One such system is Group Policy [MS-GPOD].

An external configuration system can influence the system by configuring a client's ADM values for:

- Update server
- Target groups

Configuration of these values is specified in [MS-WUSP] section 3.2.1.

2.3.2.5 External Restartable HTTP Download Service

The member protocols do not specify how update content files are downloaded. However, an external restartable HTTP download service that can restart interrupted downloads is typically used. One such service is the Background Intelligent Transfer Service [MSDN-BITS]. Such a service can produce a notification when a download is complete, which can be used to trigger system behavior. For example, on an update server, when an update's files finish downloading, the update can become available to update clients.

2.4 Assumptions and Preconditions

The system has the following assumptions and preconditions:

- An update client is required to be initialized with the location of its update server.
- A DSS is required to be initialized with the location of its USS.

2.5 Use Cases

2.5.1 Actors

The actors that participate in the WSUS use cases are:

WSUS administrator: The WSUS administrator is the individual responsible for managing the distribution of updates that are released through Microsoft Update to computers on the administrator's network. The WSUS administrator installs agents on the computers that need to be managed. The WSUS administrator approves updates, monitors the update installations, configures server(s) for updates, and synchronizes servers.

Computer user: A computer user is a user of a computer that is managed by the update server. The computer can include laptops, desktops, and servers. The user can be required to keep his or her computer updated with the latest security patches and service packs. The update server can require the user either to install the updates right away or to schedule the updates for a more convenient time. The computer user can also be required to configure the client and start an update scan. Optionally, all of these tasks can be automated.

Server management tool: A tool that provides an administrative interface to the update server. The primary interest of the server management tool is to enable a WSUS administrator to read and update the update server configuration, display available updates, manage target groups and group membership, and approve updates. The server management tool enables the display of update installation status reports to the WSUS administrator.

Client management tool: A tool that provides a management interface to the update client. The primary interest of the client management tool is to enable a computer user to read and update the update client configuration, start a scan for updates, and control the download and installation of updates.

Configuration system: A supporting actor that is used by the WSUS Administrator to assign user-specified values to distribute configuration settings that control the client's behavior. An example of such a configuration system is Group Policy, as described in [MS-GPOD].

2.5.2 Use Case Summary Diagram

The following diagram provides an overview of the Windows Server Update Services system use cases with the WSUS administrator and computer user as the primary actors.

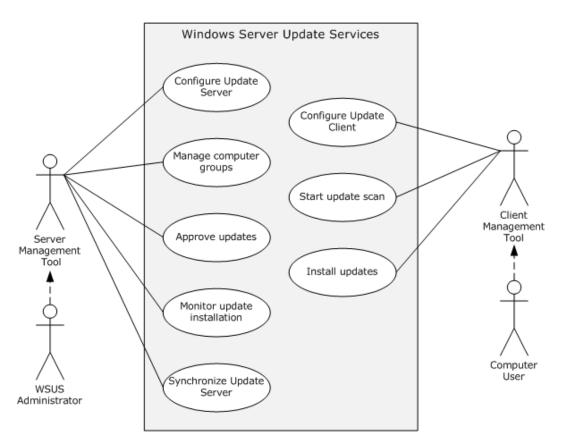


Figure 5: Windows Server Update Services system use cases

2.5.3 Use Case Descriptions

2.5.3.1 Configure Update Server - Server Management Tool

Goal: To configure the update server according to the deployment requirements.

Configuration options include:

- Determining from where the USS receives updates.
- Whether a DSS receives only updates from the USS or update deployments also.
- Whether DSSs send detailed reporting data or just a summary of the computers they manage.
- Whether computer membership is based on groups that are assigned using client configuration or manual membership assignment on the server.
- Whether synchronization is manually triggered by the WSUS administrator or set up to run on a schedule.

Context of Use: This use case is initiated after the update server installation is complete and before the update server is used to service clients.

Direct Actor: The direct actor of this use case is the server management tool.

Primary Actor: The primary actor is the WSUS administrator.

Supporting Actors: None.

Stakeholders and Interests:

- The server management tool's primary interest for this use case is to enable a WSUS administrator to read and update the update server configuration.
- The WSUS administrator's primary interest is to customize the Windows Server Update Services system deployment to meet the requirements of the organization's environment.

Preconditions: The update server is operational.

Minimal Guarantees: None.

Success Guarantee:

- If the server configuration is successful, the update server persists configuration changes to the server's local storage.
- If the server configuration is successful, the server components that depend on the configuration use the updates configuration to determine their behavior.

Trigger: The server management tool triggers this use case on behalf of the WSUS administrator.

Main Success Scenario:

- 1. The server management tool identifies the relevant configuration elements that have changed.
- 2. The configuration is modified according to the WSUS administrator's input.
- 3. The configuration is successfully saved to the data store.

Extensions:

- The USS from which the update server receives updates.
- Whether the update server receives updates or update deployments from the USS.
- Whether DSSs of the update server send detailed reporting data or a summary only of the computers they manage.
- Whether computer membership is based on groups that are assigned by using client configuration or by manual membership assignment on the update server.
- Whether synchronization is manually triggered by the administrator or set up to run on a schedule.

2.5.3.2 Manage Computer Groups - WSUS Administrator

Goal: To create computer target groups and establish membership of computers managed by the update server within those target groups.

Context of Use: The use case is initiated when the WSUS administrator wants to do the following:

- Create an initial plan for how updates should to be delivered to computers.
- Fine-tune the plan as requirements evolve.

21 / 48

• Add new computers to the system and assign them to target groups.

Direct actor: The direct actor of this use case is the server management tool.

Primary actor: The primary actor is the WSUS administrator.

Supporting actors: None.

Stakeholders and interests:

- The server management tool's primary interest for this use case is to enable a WSUS administrator to manage target groups and group membership.
- WSUS administrators perform this use case with the intent of organizing managed computers into groups to which they can apply the updating strategy. To minimize effort, the administrator's primary interest is to manage computers that are based on classes of computers rather than individual computers.

For example, it is typical for the WSUS administrator to create separate groups for desktop computers and servers because these classes of computers have very different update requirements. Similarly, it is common for the administrator to create a test group for a representative set of computers. The administrator uses such a group to test the effects of updates and ensure normal operation before the update is rolled out generally.

Preconditions:

- The update server is operational.
- The update server is configured to use server-side targeting.

Minimal Guarantees: None.

Success Guarantee:

- For group creation, a target group entry is persisted in the server data store.
- For membership assignment, the information that associates the computer to a target group is persisted in the server data store.
- The target group and computer membership information, along with the update deployments, are used during the client detection phase (the Start Update Scan Computer User use case, section 2.5.3.7) to determine which updates should be made available.

Trigger: The Server Management Tool initiates this use case on behalf of the WSUS administrator.

Main Success Scenario:

- 1. The target group creation or target group membership is obtained from the WSUS administrator.
- 2. This information is persisted in the server data store.

Extensions: None.

2.5.3.3 Approve Update - WSUS Administrator

Goal: To approve an update to a target group either for installation or uninstallation. This is the primary use case that enables the system purpose of controlling update delivery.

Context of Use: This use case is initiated when the WSUS administrator enables available updates to be installed or uninstalled on managed computers.

Direct Actor: The direct actor of this use case is the server management tool.

Primary Actor: The primary actor is the WSUS administrator.

Supporting Actors: None.

Stakeholders and Interests:

- The primary interest of the server management tool in this use case is to enable a WSUS administrator to display and approve available updates.
- The primary purpose of the WSUS administrator in this use case is to distribute updates to the managed computers.

Preconditions:

- The update server is operational.
- The update server is configured to be an autonomous update server.
- The update server has synchronized updates.
- Target groups have been created.

Minimal Guarantees: None.

Success Guarantees:

- The update deployment information that associates an update with a target group is persisted in the server data store.
- This information is utilized by the update server during the client detection phase, as described in use case 2.5.3.7.

Trigger: The server management tool triggers this use case on behalf of the WSUS administrator.

Main Success Scenario:

- 1. The update deployment information is obtained from the WSUS administrator.
- 2. This information is persisted in the server data store.

Extensions: None.

2.5.3.4 Monitor Update Installation - WSUS Administrator

Goal: To generate update installation and applicability reports. How the system is implemented determines the type of reports that are generated. Reports can vary between high-level summary reports to detailed reports for a given update or a given computer.

Context of Use: This use case is initiated when the WSUS administrator reviews which computers require updates and which have installation failures.

Direct Actor: The direct actor of this use case is the server management tool.

Primary Actor: The primary actor is the WSUS administrator.

23 / 48

[MS-WSUSOD] — v20130722 Windows Server Update Services Protocols Overview

Copyright © 2013 Microsoft Corporation.

Release: Monday, July 22, 2013

Supporting Actors: None.

Stakeholders and Interests:

- The primary purpose of the server management tool in this use case is to enable a WSUS administrator to view update installation status reports.
- The primary purpose of the WSUS administrator in this use case is to determine the health of the system and the results of this update distribution strategy.

Preconditions:

- The update server is operational.
- The update server has synchronized updates.
- Computers managed by the update server have completed detection and installation of updates, as described in sections <u>2.5.3.7</u> and <u>2.5.3.8</u>.

Minimal Guarantees: None.

Success Guarantees:

 Based on the report type, the update server calculates the results of the update installation and applicability and generates a formatted report.

Trigger: The server management tool triggers this use case on behalf of the WSUS administrator.

Main Success Scenario:

- 1. The update server collects the raw update events from the data store related to the report that is generated.
- 2. Any calculations required to summarize the data are performed.
- 3. The results are formatted and displayed in the management tool.

Extensions: None.

2.5.3.5 Synchronize Server - Server Management Tool

Goal: To synchronize a DSS in an update server hierarchy with updates and deployments from a USS.

Context of Use: This use case is initiated when the WSUS administrator wants to bring the update server into synchronization with a USS. This use case can be initiated on a schedule.

Direct Actor: The direct actor for this use case is the server management tool.

Primary Actor: The primary actor for this use case is the WSUS administrator.

Supporting Actors: None.

Stakeholders and Interests:

 The primary purpose of the server synchronization component in this use case is to enable a WSUS administrator to synchronize the update server with a USS. • The primary purpose of the WSUS administrator is to ensure uniform access to updates across the enterprise when the system is deployed as a hierarchy of servers.

Preconditions:

- The update server is operational.
- The update server is configured as a DSS.
- The USS is operational.
- Network connectivity is present between the DSSs and USSs.

Minimal Guarantees: None.

Success Guarantee:

- Updates available on the USS that are not already present on the DSS are obtained and persisted in the DSS data store.
- When the DSS is configured as a replica server, the computer target groups and update deployments are also obtained and persisted in the DSS data store.

Trigger:

- The update server triggers this use case automatically.
- In addition, the server management tool can trigger this use case on behalf of the WSUS administrator at any time.

Main Success Scenario:

- 1. The DSS contacts the USS to identify new updates that have been created since the last successful synchronization. If this is the first synchronization, all updates are selected.
- 2. The selected updates are imported into the local data store.

Extensions:

- If the DSS is a replica server, target groups and deployments are also selected.
- If the DSS is a replica server, the selected target groups and deployments are created in the local data store.

2.5.3.6 Configure Update Client - Computer User

The following use case diagram describes the interaction between the computer user and the WSUS administrator to update the client with user-specified settings.

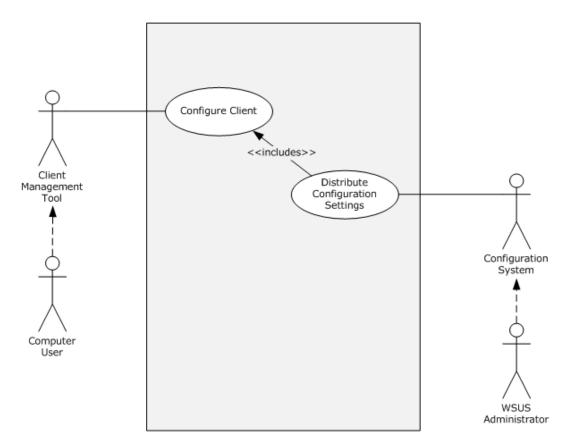


Figure 6: Configure Update Client use case

Goal: To assign user-specified values to configuration settings that control the client's behavior.

Context of Use: This use case is initiated at any time in order to initialize or modify configurable aspects of the client's behavior.

Direct Actor: The direct actor of this use case is a client management tool.

Primary Actor: The primary actor of this use case is the WSUS administrator or the computer user.

Supporting Actors: A configuration system such as Group Policy.

Stakeholders and Interests:

- A client management tool, as described in section <u>2.5.1</u>, enables a computer user to read and update the update client configuration.
- Computer users, as described in section 2.5.1, expect that after this use case is executed, the client behaves in a manner consistent with the new configuration.
- WSUS administrators, as described in section <u>2.5.1</u>, can execute this use case on client computers they manage in order to apply an organizational policy regarding client configuration.

Preconditions:

 The client management tool is available to the computer user and can communicate with the client.

Minimal Guarantees:

A failure to modify configuration settings is not destructive to previously configured settings.
 Previously configured settings are retained.

Success Guarantee:

If the configuration is successful, the user-specified values of the configuration settings are
persistently stored by the update client and the behavior of the update client affected by these
settings is consistent with the configured values.

Trigger:

A computer user can trigger this use case by use of a client management tool.

Main Success Scenario:

- 1. The computer user uses the client management tool to provide values for one or more configuration settings.
- 2. The client management tool communicates with the client (either directly or indirectly, for example by modifying shared state) in order to update its configuration settings with the values specified by the computer user.
- 3. Future operations performed by the client behave in ways that are consistent with the configured values.

Variations:

Trigger:

■ The WSUS administrator can trigger this use case through a configuration system, for example, Group Policy as specified in [MS-WUSP] section 3.2.1.

Main Success Scenario (Variation):

- 1. The computer user uses the client management tool to provide values for one or more configuration settings.
- 2. The client management tool communicates with the client (either directly or indirectly, for example by modifying shared state) in order to update its configuration settings with the values specified by the computer user.
- 3. Future operations performed by the client behave in ways that are consistent with the configured values.

Extensions: None.

2.5.3.7 Start Update Scan - Computer User

Goal: To discover changes in the set of updates available to the client computer and their deployments since the last time the use case was executed. Additionally, update metadata is retrieved from the update server for new updates. The result of the first execution of this use case on a client computer is the discovery of the entire set of updates available to the client computer, and their deployments and metadata.

Context of Use: This use case is executed periodically to poll for changes in the update set and deployments.

27 / 48

[MS-WSUSOD] — v20130722 Windows Server Update Services Protocols Overview

Copyright © 2013 Microsoft Corporation.

Direct Actor: The direct actor of this use case is a client management tool.

Primary Actor: The primary actor of this use case is a computer user.

Supporting Actors: None.

Stakeholders and Interests:

- A client management tool, as described in section <u>2.5.1</u>, enables a computer user to start a scan for updates.
- Computer users, as described in section 2.5.1, expect that after this use case is executed, the results of the update scan are reported back to the computer user.
- WSUS administrators, as described in section <u>2.5.1</u> can execute this use case to understand the set of updates that are applicable to a given computer, or to understand the set of computers to which a given update is applicable.

Preconditions:

- The update client is required to know the network location of its server.
- The update client is required to be able to reach its server over the network.

Minimal Guarantees:

• If the update scan fails, the client attempts to report the failed operation back to the server.

Success Guarantee:

- If the update scan is successful, the client's update set and update deployments are synchronized with the server.
- If the update scan is successful, the client attempts to report the successful operation back to the server.

Trigger:

- A computer user can trigger this use case by use of a client management tool.
- An automated agent can trigger this use case periodically on a schedule.

Main Success Scenario:

- 1. The computer user triggers the use case.
- 2. The client communicates with the server to synchronize the update set and update deployments. This data is cached on the client.
- 3. The client reports success back to the server.

Extensions: None.

2.5.3.8 Install Updates - Computer User

Goal: To carry out the directive that the WSUS administrator specified for each update that is applicable to the client computer. These directives include Install and Uninstall. An update installation can also result in a download of update content.

28 / 48

Context of Use: This use case is executed after the Start Update Scan use case (see section 2.5.3.7) in order to carry out the WSUS administrator directive that was synchronized from the server by the Start Update Scan use case.

Direct Actor: The direct actor of this use case is a client management tool.

Primary Actor: The primary actor of this use case is a computer user.

Supporting Actors: None.

Stakeholders and Interests:

- A client management tool, as described in section <u>2.5.1</u>, enables a Computer User to control the download and installation of updates.
- Computer users, as described in section <u>2.5.1</u>, expect that after this use case is executed, their computer is up-to-date.

Preconditions:

• The client is required to have executed the Start Update Scan use case and determined that there are applicable updates.

Minimal Guarantees:

- If the update is being installed and the download of update content is unsuccessful, the client attempts to report the failed download back to the server.
- If the update installation or removal is unsuccessful, the client will attempt to report the failed operation back to the server.

Success Guarantee:

- If the update installation (or removal) is successful, the update is installed on (or removed from) the client computer.
- If the update installation or removal is successful, the client attempts to report the successful operation back to the server.

Trigger:

- A computer user can trigger this use case by use of a client management tool.
- An automated agent can trigger this use case periodically on a schedule.

Main Success Scenario:

- 1. The client management tool triggers this use case.
- 2. If the update is to be installed, the update client downloads the update from the update server.
- 3. The update client reports success back to the update server.

Extensions: None.

2.6 Versioning, Capability Negotiation, and Extensibility

No capability negotiation is associated with this system. Any deviations from the implementation of a specific version of these protocol specifications are documented in the respective protocol document. Capability negotiations between client and server implementations of these protocols are specified in the System Versioning and Capability Negotiation sections in their respective technical documents (TDs). For more detailed information, see [MS-WUSP] section 1.7 and [MS-WSUSSS] section 1.7.

If the DSS or USS or client is not of a sufficiently high version to support the transfer of the data, then the client ultimately does not receive that data.

2.7 Error Handling

The system does not define any errors beyond those that are described in the specifications of the member protocols, as described in section 2.2.

Section $\underline{3}$ of the member protocol specifications describes the errors that are relevant to each protocol.

The following sections describe common failure scenarios.

2.7.1 Failure Scenarios

2.7.1.1 Network Failure

A common failure scenario is the inability of an update client or update server to contact an update server due to an underlying network failure. Network failures can be caused by a lack of connectivity to the update server or any number of problems in the underlying networking layers.

This failure results in an inability for update clients or update servers to synchronize updates, deployments, or target groups, or to report back client computer information. The failure is typically recognized in the subsystems that implement the protocols by inspecting error information provided by lower level operating system networking components (for example, error codes or exceptions).

Recovering from this error requires that the protocol operation be retried at a later time.

2.7.1.2 Data Stores Corrupted

This failure scenario occurs when the data store of an update client or update server becomes corrupted. This corruption can occur due to an error in the underlying storage facility or hardware, which is implementation-specific.

This failure results in an inability for update clients or update servers to retrieve stored information. This can result in data loss. The failure is typically recognized by inspecting error information that storage components provide.

To recover from this error requires resetting the data store to an empty state and resynchronizing data from a server. The data store can either be reset in manual operation or reset automatically if the implementation can recognize data store corruption; in either case this recovery is not part of the protocol itself.

2.7.1.3 Update Content Corrupted

This failure scenario occurs when the installation files that are associated with an update are corrupted or modified either due to unintentional causes, such as network unreliability, or an intentional attempt to breach security.

As a safeguard, the client should only accept content for an update that is signed by a trusted certificate and whose hash matches the value retrieved from the update metadata, as specified in [MS-WUSP] section 5. These cryptographic techniques ensure that the client can detect corrupted content in all cases.

The client should delete the suspect files and not attempt installation if corruption is detected during the recovery steps..

Because no change is made to the client environment, when corrupted content is encountered, there are no negative consequences from recovery.

2.8 Coherency Requirements

2.8.1 Timers

An update server should use a timer to trigger periodic synchronization with its USS. The frequency of the timer is implementation-specific. The synchronization time and frequency should be configurable so that the WSUS administrator can set a schedule based on the administrative schedule, requirements on the timeliness of the updates, and the topology of the system that is deployed in an environment, as specified in [MS-WSUSSS] section 3.2.3. The periodic synchronization of the update server with its USS affect update clients that are synchronizing with the update server due to the relationships between the protocols, as described in section 2.1.2.2.

Similarly, an update client should use a timer to trigger periodic reporting to its update server. The frequency of the timer is implementation-specific. The periodic reporting of the update client to its update server affects the update server's USS due to the relationship between the protocols, as described in section 2.1.2.2.<1>

2.8.2 Non-Timer Events

There are no non-timer events with system-level significance.

2.8.3 Initialization and Reinitialization Procedures

The initialization of the system consists of the following:

- Update servers generate a globally unique identifier to identify themselves to other update servers.
- Update clients generate a globally unique identifier to identify themselves to update servers.
- Update servers are initialized with the location, for example, the DNS name and port, of their upstream server (USS).
- Update clients are initialized with the location, for example, the DNS name and port, of their update server.

An update server or update client can be individually reinitialized without reinitializing the entire system.

2.9 Security

This section documents system-wide security issues that are not otherwise specified in the technical documents (TDs) for the member protocols. It does not duplicate what is already in the member protocol TDs unless there is some unique aspect that applies to the system as a whole.

The following high-level threats must be considered when implementing this system:

- Man-in-the-middle attacks: Update metadata and administrative intent can be tampered with by man-in-the-middle attacks to deny availability of critical or security updates to DSSs or computers. Therefore, the communication channel used by the member protocols should be secured using SSL.
- Spoofing: The system identifies computers and DSSs using globally unique identifiers. Given those identifiers, a malicious user can spoof reporting data for DSSs and computers in a way to mask the actual health of the computers. Therefore, the communication channel between update servers, and update client and update server, should employ some form of authentication to prevent rogue entities from masquerading as valid clients or servers.

2.10 Additional Considerations

There are no additional considerations.

3 Examples

This section provides a series of examples that describe the use of the Windows Server Update Services system. The examples are as follows:

- Update synchronization to a DSS
- Initial deployment synchronization to a replica DSS
- Initial update synchronization to an update client
- Differential update synchronization to an update client
- Rollup of reporting data to the USS
- Pointing the update client to a new update server

3.1 Example 1: Update Synchronization to DSS

This example describes the scenario where a DSS is configured to synchronize with an USS, and the synchronization is triggered by using the server management tool or triggered on a schedule from the downstream server. This scenario supports the use case in Synchronize Server - Server Management Tool <u>2.5.3.5</u>.

The following sequence diagram shows the sequence of messages that are exchanged between the DSS and USS to accomplish this scenario. All communication between the USS and the DSS is initiated by the DSS and occurs over the WSUSSS member protocol.

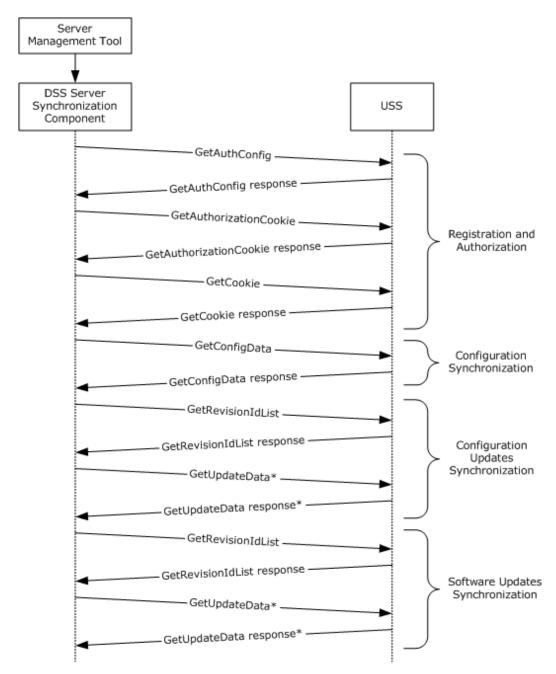


Figure 7: Sequence diagram for initial update synchronization to the DSS

The phases in the message flow are described in the following sections.

3.1.1 Registration and Authorization

During this phase of the message exchanges, the DSS establishes its identity to the USS, and the USS provides a cookie to the DSS that is to be used for the remaining requests. If this is the first synchronization, the USS creates an entry for the DSS in its data store. The following sections in [MS-WSUSSS] specify the message details:

- Section 3.1.4.1: GetAuthConfig
- Section 3.1.4.2: GetAuthorizationCookie
- Section 3.1.4.3: GetCookie

3.1.2 Configuration Synchronization

During this phase, the DSS obtains the configuration data from the USS that governs the metadata and content synchronization phases of the protocol and persists this information in its data store. This is specified in [MS-WSUSSS] section 3.1.4.4 GetConfigData.

3.1.3 Configuration Updates Synchronization

If this is an initial synchronization, the DSS obtains and persists the full set of categories, **update classifications**, and **detectoids** that are available on the USS. On subsequent synchronizations, the DSS obtains and persists the categories, update classifications and detectoids that have been added to the USS since the last successful synchronization. The DSS obtains the list of such updates by using a single GetRevisionIdList request, as specified in [MS-WSUSSS] section 3.1.4.5. Note that on subsequent synchronizations, the DSS must include the **anchor** it received from the USS as part of the previous synchronization in the GetRevisionIdList request. The update metadata is then obtained through a series of batched GetUpdateData requests, as specified in [MS-WSUSSS] section 3.1.4.6.

3.1.4 Software Updates Synchronization

If this is the initial synchronization, the DSS obtains and persists the full set of software updates that are available on the USS. The DSS first obtains the list of software updates by using a single GetRevisionIdList request. The update metadata is then obtained through a series of batched GetUpdateData requests. This phase differs from the previous phase with respect to the type of updates that are being synchronized. The DSS controls this phase by using the parameters for the GetRevisionIdList request. On subsequent synchronizations, the DSS obtains and persists software updates that have been added to the USS since the last successful synchronization; the DSS must include the anchor it received from the USS as part of the previous synchronization, as specified in the GetRevisionIdList request [MS-WSUSSS] section 3.1.4.5.

Additional details about message sequencing and processing for this scenario are specified in [MS-WSUSSS]:

- Section 3.2.4.1: Authorization
- Section 3.2.4.2: Metadata synchronization

By the end of this scenario, the DSS has the same set of updates in its data store as the USS.

3.2 Example 2: Initial Deployment Synchronization to Replica DSS

When the DSS is configured as a replica of the USS, it synchronizes target groups and update deployments from the USS in addition to updates. This example describes the message exchanges that are required to accomplish this synchronization when a DSS communicates with a USS. This is a continuation of the initial update synchronization example, described in section 3.1, for a replica DSS that is specific to replica downstream servers. This scenario supports the use case in section 2.5.3.5, Synchronize Server - Server Management Tool.

The following sequence diagram shows the messages that are exchanged between the DSS and USS for this example. All the messages in this sequence are part of the WSUSSS member protocol.

35 / 48

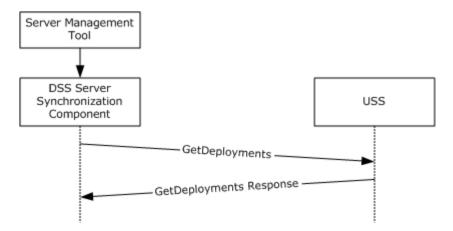


Figure 8: Sequence diagram for initial deployment synchronization to a replica DSS

The USS provides the list of all target groups and update deployments as part of the GetDeployments response during the first synchronization. The response also contains an anchor for use in subsequent GetDeployments requests. On subsequent synchronizations, only the changes since that previous synchronization are returned. For more information about message details and processing requirements, see [MS-WSUSSS] sections 3.1.4.8 and 3.2.4.3.

3.3 Example 3: Initial Update Synchronization to Update Client

The goal of this example is for a particular update client to synchronize update metadata and deployments from a particular update server for the first time. In this case, the update client has no cached data from previous synchronizations with the update server. This example is part of the Start Update Scan use case (section 2.5.3.7).

This scenario can be initiated on a schedule, by an automated agent, or by a user by means of a client management tool. After this scenario occurs successfully, the update client has synchronized update metadata and deployment and can cache this data to make subsequent synchronizations faster.

The following sequence diagram illustrates the interactions between parts of the system during this scenario. The notes following the diagram describe the messages with reference to the [MS-WUSP] technical document.

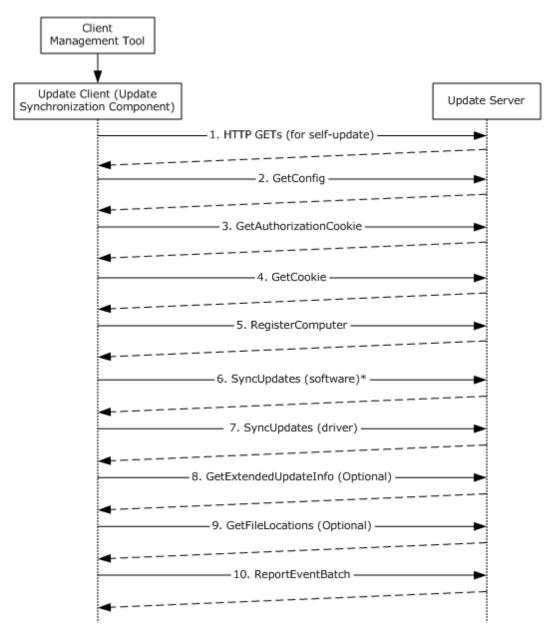


Figure 9: Sequence diagram for an initial update synchronization to an update client

The message flow shown in the previous figure is as follows:

The update client makes a series of HTTP GET requests to determine the availability of applicable update client software. If applicable update client software is available, it downloads the software using HTTP GET requests and updates itself. The message details are specified in [MS-WUSP] section 3.1.5.1.

The update client sends a GetConfig message to the update server, which responds with configuration data. The message details are specified in [MS-WUSP] section 3.1.5.2.

The update client sends a GetAuthorizationCookie message to the update server, which responds with an authorization cookie. The message details are specified in [MS-WUSP] section 3.1.5.3.

The update client sends a GetCookie message to the update server, which responds with a cookie. The message details are specified in [MS-WUSP] section 3.1.5.4.

The update client sends a RegisterComputer message to the update server, which responds with a Success message. The message details are specified in [MS-WUSP] section 3.1.5.5.

The update client sends a SyncUpdates message for updates to the update server, which responds with update information. There can be multiple iterations of this message and response. The message details are specified in [MS-WUSP] section 3.1.5.7.

The update client sends a SyncUpdates message for drivers to the update server, which responds with the driver update information. The message details are specified in [MS-WUSP] section 3.1.5.7.

If updates are determined to be applicable, the update client sends a GetExtendedUpdateInfo message to the server, which responds with extended update information for each of the new updates. The message details are specified in [MS-WUSP] section 3.1.5.9.

If there is a new update, the message GetFileLocations will be sent and the server responds with the new file information. The message details are specified in [MS-WUSP] section 3.1.5.10.

The update client sends a ReportEventBatch message to the update server, which responds with the status. The message details are specified in [MS-WUSP] section 3.1.5.11.

3.4 Example 4: Differential Update Synchronization to Update Client

The goal of this example is for a particular update client to synchronize update metadata and deployments from a particular update server after having already synchronized at a previous point in time. In this case, the update client has cached data from previous synchronizations with the update server, which it uses to optimize the synchronization. This example is part of the Start Update Scan use case. This scenario supports the use case described in section 2.5.3.7.

The scenario described in this example can initiated on a schedule by an automated agent, or by a user by means of a client management tool. After this scenario occurs successfully, the update client has synchronized update metadata and deployment and can cache this data to make subsequent synchronizations faster.

The following sequence diagram illustrates the interactions between parts of the system during this scenario.

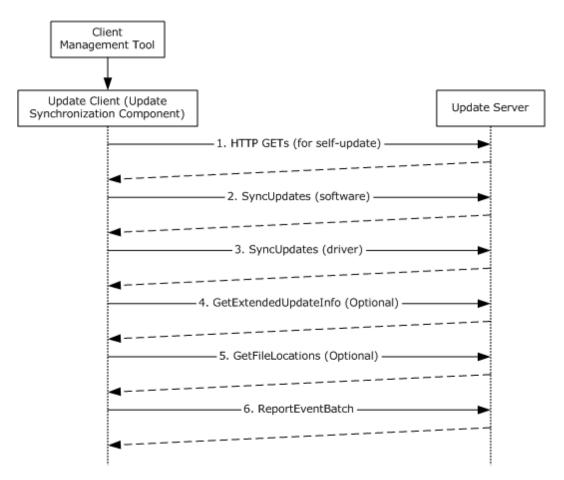


Figure 10: Sequence diagram for differential update synchronization to an update client

Assuming that the client has a valid authorization cookie from a previous synchronization, the message flow that is shown in the previous figure is as follows:

The update client makes a series of HTTP GET requests to determine the availability of applicable update client software. If so, it downloads the software using HTTP GET requests and updates itself. A differential update synchronization is less likely to find applicable update client software if a previous update synchronization was performed recently.

The update client sends a SyncUpdates message for updates to the update server, which responds with update information. There can be multiple iterations of this message and response.

The update client sends a SyncUpdates message for drivers to the update server, which responds with the driver update information.

If updates are determined to be applicable, the update client sends a GetExtendedUpdateInfo message to the server, which responds with extended update information.

If there's a new update, the message GetFileLocations will be sent to get the new FileLocation information. The message details are specified in [MS-WUSP] section 3.1.5.10.

The update client sends a ReportEventBatch message to the update server, which responds with the status.

3.5 Example 5: Rollup of Reporting Data to USS

In this example, the goal of the scenario is for the DSS to send update installation and applicability information about the clients and descendent DSSs to the USS. This supports the Monitor Update Installation - WSUS Administrator use case described in section <u>2.5.3.4</u> by allowing the USS to collect information about all the update servers in a hierarchy when they are configured appropriately.

The conditions under which this scenario can be initiated are specified in [MS-WSUSSS] section 3.2.4.5.

The following sequence diagram shows the messages that are exchanged between the DSS and USS during this scenario when the DSS is configured as a replica server and the USS configuration indicates that a detailed rollup is required.

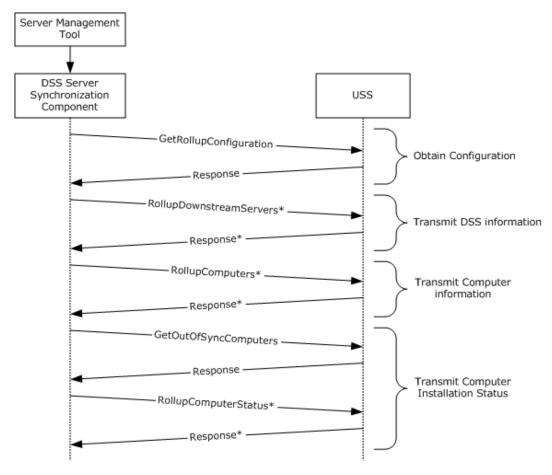


Figure 11: Sequence diagram for rollup of reporting data to USS

Reporting data synchronization specifies message processing and sequencing for the messages, as specified in [MS-WSUSSS] section 3.2.4.5. Because the amount of data to be sent from a DSS to USS as part of this scenario can be large, some of the messages are required to be put into batches by the DSS in order not to overwhelm the USS.

3.6 Example 6: Update Client Is Pointed to a New Update Server

In this example, the goal of the scenario is for a particular update client to synchronize update metadata and deployments from a different update server than it used for its previous synchronization. This is part of both the Configure Update Client and the Start Update Scan use cases. This scenario supports the Configure Update Client - Computer User use case in section 2.5.3.6 and the Start Update Scan - Computer User use case in section 2.5.3.7.

This scenario can be initiated by a WSUS administrator by means of a management system (such as described in [MS-GPSOD]) or by a user by means of a client management tool. After this scenario occurs successfully, the update client has synchronized update metadata and deployment from the new update server and purged cached data from the old update server.

The following sequence diagram illustrates the interactions between parts of the system during this scenario. Note that in this diagram, the update client begins by attempting a differential update synchronization and then detects that its update server has changed.

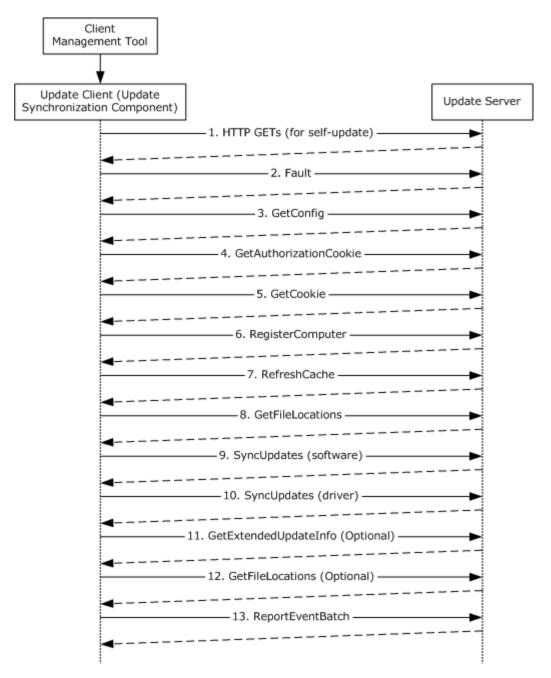


Figure 12: Sequence diagram for pointing the update client to a new update server

4 Microsoft Implementations

The information in this document is applicable to the following Microsoft products:

- Windows 2000 operating system
- Windows XP operating system
- Windows Server 2003 operating system
- Windows Server 2003 R2 operating system
- Windows Vista operating system
- Windows Server 2008 operating system
- Windows 7 operating system
- Windows Server 2008 R2 operating system
- Windows 8 operating system
- Windows Server 2012 operating system
- Windows 8.1 operating system
- Windows Server 2012 R2 operating system

Exceptions, if any, are noted in the following section.

4.1 Product Behavior

<1> Section 2.8.1: The update client periodically reports to its update server with a randomly chosen frequency of between one time every minute and one time every fifteen minutes.

5 Change Tracking

This section identifies changes that were made to the [MS-WSUSOD] protocol document between the January 2013 and August 2013 releases. Changes are classified as New, Major, Minor, Editorial, or No change.

The revision class **New** means that a new document is being released.

The revision class **Major** means that the technical content in the document was significantly revised. Major changes affect protocol interoperability or implementation. Examples of major changes are:

- A document revision that incorporates changes to interoperability requirements or functionality.
- An extensive rewrite, addition, or deletion of major portions of content.
- The removal of a document from the documentation set.
- Changes made for template compliance.

The revision class **Minor** means that the meaning of the technical content was clarified. Minor changes do not affect protocol interoperability or implementation. Examples of minor changes are updates to clarify ambiguity at the sentence, paragraph, or table level.

The revision class **Editorial** means that the language and formatting in the technical content was changed. Editorial changes apply to grammatical, formatting, and style issues.

The revision class **No change** means that no new technical or language changes were introduced. The technical content of the document is identical to the last released version, but minor editorial and formatting changes, as well as updates to the header and footer information, and to the revision summary, may have been made.

Major and minor changes can be described further using the following change types:

- New content added.
- Content updated.
- Content removed.
- New product behavior note added.
- Product behavior note updated.
- Product behavior note removed.
- New protocol syntax added.
- Protocol syntax updated.
- Protocol syntax removed.
- New content added due to protocol revision.
- Content updated due to protocol revision.
- Content removed due to protocol revision.
- New protocol syntax added due to protocol revision.

- Protocol syntax updated due to protocol revision.
- Protocol syntax removed due to protocol revision.
- New content added for template compliance.
- Content updated for template compliance.
- Content removed for template compliance.
- Obsolete document removed.

Editorial changes are always classified with the change type Editorially updated.

Some important terms used in the change type descriptions are defined as follows:

- **Protocol syntax** refers to data elements (such as packets, structures, enumerations, and methods) as well as interfaces.
- Protocol revision refers to changes made to a protocol that affect the bits that are sent over the wire.

The changes made to this document are listed in the following table. For more information, please contact protocol@microsoft.com.

Section	Tracking number (if applicable) and description	Major change (Y or N)	Change type
4 Microsoft Implementations	Modified this section to include references to Windows 8.1 operating system and Windows Server 2012 R2 operating system.	Υ	Content updated.

6 Index

A	protocols - underlying 17
	within the system 17
Actors - overview 19	Design intent
Additional considerations 32	actors 19
Applicability 15	approve update - WSUS administrator 22
Applicable protocols 16	configure update
Approve update - WSUS administrator - overview	client - computer user 25
22	server - server management tool 20
Assumptions 18	install updates - computer user 28
	manage computer groups - WSUS administrator
С	21
	monitor update installation - WSUS administrator
Capability negotiation 30	23
Change tracking 44	start update scan - computer user 27
Client update 6	summary diagram 19
Coherency requirements	synchronize server - server management tool 24
initialization procedures 31	Differential update synchronization to update client
	- details 38
non-timer events 31	Downstream server (DSS) 6
reinitialization procedures 31	Downstream server (D33) 0
timers 31	E
Communications	C
overview 17	For the growth 17
with other systems	Environment 17
external	Error handling 30
configuration system 18	Examples
restartable HTTP download 18	differential update synchronization to update
network connectivity 17	client 38
overview 17	initial
persistent storage facility 18	deployment synchronization to replica DSS 35
protocols - underlying 17	update synchronization to update client 36
within the system 17	rollup of reporting data to USS 40
Component dependencies	update
external	client is pointed to a new update server 41
configuration system 18	synchronization to DSS
restartable HTTP download 18	authorization 34
network connectivity 17	configuration
overview 17	synchronization 35
persistent storage facility 18	updates synchronization 35
protocols - underlying 17	<u>details</u> 33
Conceptual overview 5	registration 34
Configure update	software updates synchronization 35
<u>client - computer user - overview</u> 25	Extensibility
server - server management tool - overview 20	Microsoft implementations 43
Considerations	overview 30
additional 32	External dependencies 17
security 32	
<u></u>	F
D	
	Failure scenarios
Data - reporting 7	data stores corrupted 30
Dependencies	network failure 30
with other systems	update content corrupted 31
external	Functional requirements
configuration system 18	applicability 15
restartable HTTP download 18	black box diagram 12
network connectivity 17	overview (section 2.1 10, section 2.1.2 11)
overview 17	standards 16
	system purpose 10
persistent storage facility 18	<u>zystem barbose</u> 10

Release: Monday, July 22, 2013

white box diagram 13	Requirements
G	applicability 15
d	black box diagram 12 coherency
Glossary 7	initialization procedures 31 non-timer events 31
н	reinitialization procedures 31 timers 31
Handling requirements 30	error handling 30 functional overview 11
I	overview 10 preconditions 18
<u>Implementations - Microsoft</u> 43	standards 16
Implementer - security considerations 32	system purpose 10
<u>Informative references</u> 9	white box diagram 13
Initial	Rollup of reporting data to USS - details 40
<u>deployment synchronization to replica DSS -</u> details 35	6
state 18	S
update synchronization to update client - details	Security considerations 32
36	Server
<u>Initialization procedures - coherency requirements</u>	downstream (DSS) 6
31	update 6
<u>Install updates - computer user - overview</u> 28	upstream (USS) 6
Introduction 5	Software updates 5
	Standards 16
M	Start update scan - computer user - overview 27
Manage computer groups - WSUS administrator -	Summary diagram - overview 19 Synchronize server - server management tool -
overview 21	overview 24
Microsoft implementations 43	System
Monitor update installation - WSUS administrator -	dependencies
overview 23	overview 17
	with other systems
N	external
New March Courts and Court of	configuration system 18
Non-timer events - coherency requirements 31	restartable HTTP download 18
0	network connectivity 17
	overview 17 persistent storage facility 18
Overview	protocols - underlying 17
applicability 15	within the system 17
black box diagram 12	errors 30
conceptual 5	failure scenarios
functional 11	data stores corrupted 30
standards 16	network failure 30
summary of protocols 16 synopsis 10	update content corrupted 31
system purpose 10	overview
white box diagram 13	conceptual 5 introduction 5
	protocols 16
P	requirements
	applicability 15
Preconditions 18	black box diagram 12
Product behavior 43	functional overview 11
n	overview 10
R	purpose 10
References 9	standards 16 white box diagram 13
Reinitialization procedures - coherency	use cases
requirements 31	actors 19
Reporting data 7	approve update - WSUS administrator 22

Release: Monday, July 22, 2013

```
configure update
      client - computer user 25
      server - server management tool 20
    install updates - computer user 28
    manage computer groups - WSUS
      administrator 21
    monitor update installation - WSUS
      administrator 23
    start update scan - computer user 27
    summary diagram 19
    synchronize server - server management tool
Т
Table of protocols 16
Timers - coherency requirements 31
Tracking changes 44
U
Update
  client 6
  client is pointed to a new update server - details
    41
  server 6
  software 5
  synchronization to DSS
    authorization 34
    configuration
      synchronization 35
      updates synchronization 35
    details 33
    registration 34
    software updates synchronization 35
Upstream server (USS) 6
Use cases
  actors 19
  approve update - WSUS administrator 22
  configure update
    client - computer user 25
    server - server management tool 20
  install updates - computer user 28
  manage computer groups - WSUS administrator
    21
  monitor update installation - WSUS administrator
    23
  start update scan - computer user 27
  summary diagram 19
  synchronize server - server management tool 24
Versioning
  Microsoft implementations 43
  overview 30
```