[MS-TIPP]:

Transaction Internet Protocol (TIP) Extensions

Intellectual Property Rights Notice for Open Specifications Documentation

- Technical Documentation. Microsoft publishes Open Specifications documentation for protocols, file formats, languages, standards as well as overviews of the interaction among each of these technologies.
- Copyrights. This documentation is covered by Microsoft copyrights. Regardless of any other terms that are contained in the terms of use for the Microsoft website that hosts this documentation, you may make copies of it in order to develop implementations of the technologies described in the Open Specifications and may distribute portions of it in your implementations using these technologies or your documentation as necessary to properly document the implementation. You may also distribute in your implementation, with or without modification, any schema, IDL's, or code samples that are included in the documentation. This permission also applies to any documents that are referenced in the Open Specifications.
- No Trade Secrets. Microsoft does not claim any trade secret rights in this documentation.
- Patents. Microsoft has patents that may cover your implementations of the technologies described in the Open Specifications. Neither this notice nor Microsoft's delivery of the documentation grants any licenses under those or any other Microsoft patents. However, a given Open Specification may be covered by Microsoft Open Specification Promise or the Community Promise. If you would prefer a written license, or if the technologies described in the Open Specifications are not covered by the Open Specifications Promise or Community Promise, as applicable, patent licenses are available by contacting ipla@microsoft.com.
- Trademarks. The names of companies and products contained in this documentation may be covered by trademarks or similar intellectual property rights. This notice does not grant any licenses under those rights. For a list of Microsoft trademarks, visit www.microsoft.com/trademarks.
- Fictitious Names. The example companies, organizations, products, domain names, e-mail addresses, logos, people, places, and events depicted in this documentation are fictitious. No association with any real company, organization, product, domain name, email address, logo, person, place, or event is intended or should be inferred.

Reservation of Rights. All other rights are reserved, and this notice does not grant any rights other than specifically described above, whether by implication, estoppel, or otherwise.

Tools. The Open Specifications do not require the use of Microsoft programming tools or programming environments in order for you to develop an implementation. If you have access to Microsoft programming tools and environments you are free to take advantage of them. Certain Open Specifications are intended for use in conjunction with publicly available standard specifications and network programming art, and assumes that the reader either is familiar with the aforementioned material or has immediate access to it.

Revision Summary

Date	Revision History	Revision Class	Comments	
7/20/2007	0.1	Major	MCPP Milestone M5 Initial Availability	
9/28/2007	1.0	Major	Updated and revised the technical content.	
10/23/2007	2.0	Major	Added new content.	
11/30/2007	3.0	Major	Updated and revised the technical content.	
1/25/2008	3.0.1	Editorial	Changed language and formatting in the technical content.	
3/14/2008	3.0.2	Editorial	Changed language and formatting in the technical content.	
5/16/2008	3.0.3	Editorial	Changed language and formatting in the technical content.	
6/20/2008	3.1	Minor	Clarified the meaning of the technical content.	
7/25/2008	3.2	Minor	Clarified the meaning of the technical content.	
8/29/2008	3.3	Minor	Clarified the meaning of the technical content.	
10/24/2008	3.3.1	Editorial	Changed language and formatting in the technical content.	
12/5/2008	3.3.2	Editorial	Changed language and formatting in the technical content.	
1/16/2009	3.3.3	Editorial	Changed language and formatting in the technical content.	
2/27/2009	3.3.4	Editorial	Changed language and formatting in the technical content.	
4/10/2009	3.3.5	Editorial	Changed language and formatting in the technical content.	
5/22/2009	4.0	Major	Updated and revised the technical content.	
7/2/2009	4.0.1	Editorial	Changed language and formatting in the technical content.	
8/14/2009	4.0.2	Editorial	Changed language and formatting in the technical content.	
9/25/2009	5.0	Major	Updated and revised the technical content.	
11/6/2009	5.1	Minor	Clarified the meaning of the technical content.	
12/18/2009	5.2	Minor	Clarified the meaning of the technical content.	
1/29/2010	5.3	Minor	Clarified the meaning of the technical content.	
3/12/2010	6.0	Major	Updated and revised the technical content.	
4/23/2010	7.0	Major	Updated and revised the technical content.	
6/4/2010	8.0	Major	Updated and revised the technical content.	
7/16/2010	9.0	Major	Updated and revised the technical content.	
8/27/2010	9.0	None	No changes to the meaning, language, or formatting of the technical content.	
10/8/2010	10.0	Major	Updated and revised the technical content.	
11/19/2010	10.1	Minor	Clarified the meaning of the technical content.	
1/7/2011	10.1	None	No changes to the meaning, language, or formatting of the	

Date	Revision History	Revision Class	Comments	
			technical content.	
2/11/2011	10.1	None	No changes to the meaning, language, or formatting of the technical content.	
3/25/2011	10.1	None	No changes to the meaning, language, or formatting of the technical content.	
5/6/2011	10.1	None	No changes to the meaning, language, or formatting of the technical content.	
6/17/2011	10.2	Minor	Clarified the meaning of the technical content.	
9/23/2011	10.2	None	No changes to the meaning, language, or formatting of the technical content.	
12/16/2011	11.0	Major	Updated and revised the technical content.	
3/30/2012	11.0	None	No changes to the meaning, language, or formatting of the technical content.	
7/12/2012	11.0	None	No changes to the meaning, language, or formatting of the technical content.	
10/25/2012	11.0	None	No changes to the meaning, language, or formatting of the technical content.	
1/31/2013	11.0	None	No changes to the meaning, language, or formatting of the technical content.	
8/8/2013	12.0	Major	Updated and revised the technical content.	
11/14/2013	12.0	None	No changes to the meaning, language, or formatting of the technical content.	
2/13/2014	12.0	None	No changes to the meaning, language, or formatting of the technical content.	
5/15/2014	12.0	None	No changes to the meaning, language, or formatting of the technical content.	
6/30/2015	13.0	Major	Significantly changed the technical content.	
10/16/2015	13.0	No Change	No changes to the meaning, language, or formatting of the technical content.	

Table of Contents

1	Intro		1	
	1.1		¬у	
	1.2		nces	
	1.2.1		mative References	
	1.2.2		ormative References	
	1.3		ew	
	1.3.1		tocol Roles	
	1.3	.1.1	The TIP Application Role	12
	1.3	.1.2	The Transaction Manager Role	
	1	.3.1.2.1		
	1	.3.1.2.2		
	1	.3.1.2.3	The TIP Transaction Manager Communicating with an Application Facet .	12
	1.3.2	Cor	mmon Scenarios	
	1.3	.2.1	Starting and Completing a Transaction	
	1.3	.2.2	Pulling a Transaction	
	1.3	.2.3	Pushing a Transaction	
	1.3	.2.4	TIP Two-Phase Commit	
	1.4		nship to Other Protocols	
	1.5		uisites/Preconditions	
	1.6		bility Statement	
	1.7		ing and Capability Negotiation	
	1.8	Vendor	-Extensible Fields	18
	1.9	Standa	rds Assignments	18
2	Mass	2006		10
_	2.1		ort	
	2.2		e Syntax	
	2.2.1		READYPUSHED	
	2.2.2		GUN	
	2.2.3		NTIFY	
	2.2.4			
	2.2.5		SH	
	2.2.6		SHED	
	2.2.7		ERY	
	2.2.8		CONNECT	
_				
3			tails	
	3.1		on Details	
	3.1.1		stract Data Model	
		.1.1	Data Elements	
		.1.2	TIP Connection Object	
		.1.3	TIP Connection Management Operations	
		.1.1.3.1		
	_	.1.1.3.2		
		.1.1.3.3	<u>.</u>	
		.1.1.3.4		
		.1.1.3.5		
		.1.4	TIP Command Object	
	_	.1.5	Transaction Identifier Converter Operations	
		.1.1.5.1	·	
		.1.1.5.2	·	
		.1.6	Primary State Transition Table	
	_	.1.7	Secondary State Transition Table	
	3.1.2		ners	
	3.1.3	Init	ialization	26

3.1.4 Higher-Layer Triggered Events	
3.1.5 Message Processing Events and Sequencing Rules	
3.1.5.1 Receiving BEGUN TIP Command	. 2/
3.1.5.3 Receiving CANTTLS TIP Command	
3.1.5.5 Receiving IDENTIFIED TIP Command	
3.1.5.6 Receiving MULTIPLEX TIP Command	
3.1.5.7 Receiving MULTIPLEX TIP Command	
3.1.5.8 Receiving NEEDTLS TIP Command	
3.1.5.9 Receiving NOTBEGUN TIP Command	
3.1.5.10 Receiving TLS TIP Command	
3.1.5.11 Receiving TLSING TIP Command	
3.1.6 Timer Events	
3.1.7 Other Local Events	
3.1.7.1 Invalid TIP Command Event	. 30
3.1.7.2 Transport Events	. 30
3.1.7.2.1 Received Message	. 30
3.1.7.2.2 Transport Connection Down	. 31
3.2 TIP Superior Transaction Manager Facet Details	. 31
3.2.1 Abstract Data Model	
3.2.1.1 TIP Superior Transaction Manager Facet State Transition Table	
3.2.2 Timers	
3.2.3 Initialization	
3.2.4 Higher-Layer Triggered Events	
3.2.4.1 Push Transaction	. 34
3.2.5 Message Processing Events and Sequencing Rules	. 35
3.2.5.1 Receiving ABORTED TIP Command	. 35
3.2.5.2 Receiving ALREADYPUSHED TIP Command	
3.2.5.3 Receiving COMMITTED TIP Command	
3.2.5.4 Receiving NOTPUSHED TIP Command	
3.2.5.5 Receiving NOTRECONNECTED TIP Command	
3.2.5.7 Receiving PULL TIP Command	
3.2.5.8 Receiving PUSHED TIP Command	
3.2.5.9 Receiving QUERY TIP Command	
3.2.5.10 Receiving READONLY TIP Command	
3.2.5.11 Receiving RECONNECTED TIP Command	
3.2.5.12 Receiving ERROR TIP Command	
3.2.6 Timer Events	
3.2.7 Other Local Events	
3.2.7.1 Invalid TIP Command Event	. 41
3.2.7.2 Process Error	. 42
3.2.7.3 Events Signaled by the Core Transaction Manager Facet	. 43
3.2.7.3.1 Begin Commit	. 43
3.2.7.3.2 Begin Phase One	. 43
3.2.7.3.3 Begin Rollback	
3.2.7.3.4 Create Subordinate Enlistment Failure	
3.2.7.3.5 Create Subordinate Enlistment Success	
3.2.7.4 Transport Events	. 46
3.2.7.4.1 Transport Connection Down	
3.3 TIP Subordinate Transaction Manager Facet Details	
3.3.1 Abstract Data Model	
3.3.1.1 TIP Subordinate Transaction Manager Facet State Transition Table	
3.3.2 Timers	
3.3.2.1 Query Timer	
3.3.3 Initialization	
5.5.7 Higher-Layer Higgered Events	. 45

3.3.4.1 Pull Transaction	
3.3.5.1 Receiving ABORT TIP Command	
3.3.5.2 Receiving COMMIT TIP Command	
3.3.5.3 Receiving NOTPULLED TIP Command	
3.3.5.4 Receiving PREPARE TIP Command	
3.3.5.5 Receiving PULLED TIP Command	
3.3.5.6 Receiving PUSH TIP Command	
3.3.5.7 Receiving QUERIEDEXISTS TIP Command	
3.3.5.8 Receiving QUERIEDNOTFOUND TIP Command	
3.3.5.9 Receiving RECONNECT TIP Command	
3.3.5.10 Receiving ERROR TIP Command	. 55
3.3.6 Timer Events	. 56
3.3.6.1 Query Timer Expired Event	. 56
3.3.7 Other Local Events	
3.3.7.1 Invalid TIP Command Event	. 56
3.3.7.2 Process Error	
3.3.7.3 Events Signaled by the Core Transaction Manager Facet	
3.3.7.3.1 Commit Complete	
3.3.7.3.2 Create Superior Enlistment Success	
3.3.7.3.3 Create Superior Enlistment Failure	
3.3.7.3.4 Phase Zero Complete	
3.3.7.3.5 Phase One Complete	
3.3.7.3.6 Recover In Doubt Transaction	
3.3.7.3.7 Rollback Complete	. 61
3.3.7.3.8 Unilaterally Aborted	. 62
3.3.7.4 Transport Events	. 62
3.3.7.4.1 Transport Connection Down	
3.4 TIP Transaction Manager Communicating with an Application Facet Details	
3.4.1 Abstract Data Model	
3.4.1.1 TIP Transaction Manager Communicating with an Application Facet State	. 02
3.4.1.1 TIP Transaction Manager Communicating with an Application Facet State	
Transition Table	. 63
Transition Table	. 63 . 63
Transition Table	. 63 . 63
Transition Table	. 63 . 63 . 63
Transition Table	. 63 . 63 . 64 . 64
Transition Table	. 63 . 63 . 64 . 64
Transition Table	. 63 . 63 . 64 . 64 . 64
Transition Table	. 63 . 63 . 64 . 64 . 64 . 64
Transition Table	. 63 . 63 . 64 . 64 . 64 . 65
Transition Table	. 63 . 63 . 64 . 64 . 64 . 65 . 65
Transition Table	. 63 . 63 . 64 . 64 . 64 . 65 . 65
Transition Table	. 63 . 63 . 64 . 64 . 65 . 65 . 66
Transition Table	. 63 . 63 . 64 . 64 . 65 . 65 . 66
Transition Table	. 63 . 63 . 64 . 64 . 64 . 65 . 66 . 66
Transition Table	. 63 . 63 . 64 . 64 . 65 . 66 . 66
Transition Table. 3.4.2 Timers 3.4.3 Initialization. 3.4.4 Higher-Layer Triggered Events 3.4.5 Message Processing Events and Sequencing Rules 3.4.5.1 Receiving ABORT TIP Command. 3.4.5.2 Receiving BEGIN TIP Command. 3.4.5.3 Receiving COMMIT TIP Command. 3.4.5.4 Receiving ERROR TIP Command. 3.4.5.7 Other Local Events. 3.4.7 Other Local Events 3.4.7.1 Invalid TIP Command Event 3.4.7.2 Events Signaled by the Core Transaction Manager Facet 3.4.7.2.1 Create Transaction Failure. 3.4.7.2.2 Create Transaction Success	. 63 . 63 . 64 . 64 . 65 . 66 . 66 . 66
Transition Table 3.4.2 Timers 3.4.3 Initialization 3.4.4 Higher-Layer Triggered Events 3.4.5 Message Processing Events and Sequencing Rules 3.4.5.1 Receiving ABORT TIP Command 3.4.5.2 Receiving BEGIN TIP Command 3.4.5.3 Receiving COMMIT TIP Command 3.4.5.4 Receiving ERROR TIP Command 3.4.7.1 Invalid TIP Command Event 3.4.7.1 Invalid TIP Command Event 3.4.7.2 Events Signaled by the Core Transaction Manager Facet 3.4.7.2.1 Create Transaction Failure 3.4.7.2.2 Create Transaction Success 3.4.7.2.3 Phase Zero Complete	. 63 . 63 . 64 . 64 . 65 . 66 . 66 . 66 . 66
Transition Table 3.4.2 Timers 3.4.3 Initialization 3.4.4 Higher-Layer Triggered Events 3.4.5 Message Processing Events and Sequencing Rules 3.4.5.1 Receiving ABORT TIP Command 3.4.5.2 Receiving BEGIN TIP Command 3.4.5.3 Receiving COMMIT TIP Command 3.4.5.4 Receiving ERROR TIP Command 3.4.7 Other Local Events 3.4.7 Other Local Events 3.4.7.1 Invalid TIP Command Event 3.4.7.2 Events Signaled by the Core Transaction Manager Facet 3.4.7.2.1 Create Transaction Failure 3.4.7.2.2 Create Transaction Success 3.4.7.2.3 Phase Zero Complete 3.4.7.2.4 Phase One Complete	. 63 . 63 . 64 . 64 . 64 . 65 . 66 . 66 . 66 . 66
Transition Table	. 63 . 63 . 64 . 64 . 65 . 66 . 66 . 66 . 66 . 66 . 66
Transition Table 3.4.2 Timers 3.4.3 Initialization 3.4.4 Higher-Layer Triggered Events 3.4.5 Message Processing Events and Sequencing Rules 3.4.5.1 Receiving ABORT TIP Command 3.4.5.2 Receiving BEGIN TIP Command 3.4.5.3 Receiving COMMIT TIP Command 3.4.5.4 Receiving ERROR TIP Command 3.4.6 Timer Events 3.4.7 Other Local Events 3.4.7.1 Invalid TIP Command Event 3.4.7.2 Events Signaled by the Core Transaction Manager Facet 3.4.7.2.1 Create Transaction Failure 3.4.7.2.2 Create Transaction Success 3.4.7.2.3 Phase Zero Complete 3.4.7.2.4 Phase One Complete 3.4.7.2.5 Rollback Complete 3.4.7.2.6 Unilaterally Aborted	. 63 . 63 . 64 . 64 . 65 . 66 . 66 . 66 . 66 . 66 . 66 . 66
Transition Table	. 63 . 63 . 64 . 64 . 65 . 66 . 66 . 66 . 66 . 66 . 68
Transition Table 3.4.2 Timers 3.4.3 Initialization 3.4.4 Higher-Layer Triggered Events 3.4.5 Message Processing Events and Sequencing Rules 3.4.5.1 Receiving ABORT TIP Command 3.4.5.2 Receiving BEGIN TIP Command 3.4.5.3 Receiving COMMIT TIP Command 3.4.5.4 Receiving ERROR TIP Command 3.4.5.7 Other Local Events 3.4.7 Other Local Events 3.4.7.1 Invalid TIP Command Event 3.4.7.2 Events Signaled by the Core Transaction Manager Facet 3.4.7.2.1 Create Transaction Failure 3.4.7.2.2 Create Transaction Success 3.4.7.2.3 Phase Zero Complete 3.4.7.2.4 Phase One Complete 3.4.7.2.5 Rollback Complete 3.4.7.2.6 Unilaterally Aborted 3.4.7.3.1 Transport Connection Down	. 63 . 63 . 64 . 64 . 65 . 66 . 66 . 66 . 68 . 68 . 68
Transition Table	. 63 . 63 . 64 . 64 . 65 . 66 . 66 . 66 . 66 . 66 . 66 . 66
Transition Table	. 63 . 63 . 64 . 64 . 65 . 66 . 66 . 66 . 66 . 66 . 66 . 66
Transition Table	. 63 . 63 . 64 . 64 . 65 . 66 . 66 . 66 . 66 . 66 . 66 . 67 . 68 . 69 . 69 . 70
Transition Table	. 63 . 63 . 64 . 64 . 65 . 66 . 66 . 66 . 66 . 66 . 67 . 68 . 69 . 70

4

9	Index	<u></u>	83
8	Chang	ge Tracking	82
7	Appen	ndix B: Summary of Extensions	80
6	Appen	ndix A: Product Behavior	78
	5.1 S 5.2 I	Security Considerations for Implementers	77 77
5	Securi	ity	77
	4.2.2	Beginning the Transaction	
	4.2.1 4.2.2	Creating the TIP Connection	
	4.2 E	Begin Scenario	76
		1.3.1.4 Phase Two	
		1.3.1.3 Recovery	
	4.1	1.3.1.2 Phase One	73
		1.3.1.1 Read Only	
		Committing the Transaction	
		2.2 Push Propagation	

1 Introduction

This document specifies a set of extensions to the standard Transaction Internet Protocol (TIP) Version 3.0, as specified in [RFC2371]. This specification assumes that the reader has familiarity with the concepts and requirements specified in [RFC2371]. Concepts and requirements specified in [RFC2371] are repeated in this specification when needed to provide clarity.

Sections 1.8, 2, and 3 of this specification are normative and can contain the terms MAY, SHOULD, MUST, MUST NOT, and SHOULD NOT as defined in [RFC2119]. Sections 1.5 and 1.9 are also normative but do not contain those terms. All other sections and examples in this specification are informative.

1.1 Glossary

The following terms are specific to this document:

Augmented Backus-Naur Form (ABNF): A modified version of Backus-Naur Form (BNF), commonly used by Internet specifications. ABNF notation balances compactness and simplicity with reasonable representational power. ABNF differs from standard BNF in its definitions and uses of naming rules, repetition, alternatives, order-independence, and value ranges. For more information, see [RFC5234].

computer name: The DNS or NetBIOS name.

- **core transaction manager facet**: The facet that acts as the internal coordinator of each transaction that is inside the transaction manager. The core transaction manager facet communicates with other facets in its transaction manager to ensure that each transaction is processed correctly. To accomplish this, the core transaction manager facet maintains critical transaction state, in both volatile memory and in a durable store, such as in a log file.
- **facet**: In OleTx, a subsystem in a **transaction manager** that maintains its own per-**transaction** state and responds to intra-**transaction manager** events from other **facets**. A **facet** can also be responsible for communicating with other participants of a **transaction**.
- globally unique identifier (GUID): A term used interchangeably with universally unique identifier (UUID) in Microsoft protocol technical documents (TDs). Interchanging the usage of these terms does not imply or require a specific algorithm or mechanism to generate the value. Specifically, the use of this term does not imply or require that the algorithms described in [RFC4122] or [C706] must be used for generating the GUID. See also universally unique identifier (UUID).
- **higher-layer business logic**: The application functionality that invokes the functionality that is specific to this protocol.
- **IPv4 address in string format**: A string representation of an IPv4 address in dotted-decimal notation, as described in [RFC1123] section 2.1.
- **OleTx transaction manager (OleTx TM)**: A **transaction manager** that implements the OleTx Transaction Protocol [MS-DTCO].
- partner transaction manager: A transaction manager that plays the opposite role in an enlistment. When the TIP subordinate transaction manager facet is communicating with the partner transaction manager, the partner transaction manager acts as a superior transaction manager. When the TIP superior transaction manager facet is communicating with the partner transaction manager, the partner transaction manager acts as a subordinate transaction manager. The TIP transaction manager communicating with an application facet does not communicate with a partner transaction manager.

- **signal**: In OleTx, the act of communicating an event between **facets** inside a **transaction manager**.
- **single-phase commit**: An optimization of the Two-Phase Commit Protocol in which a **transaction manager** delegates the right to decide the outcome of a transaction to its only subordinate participant. This optimization can result in an In Doubt outcome.
- superior transaction manager: A role taken by a transaction manager that is responsible for gathering outcome votes and providing the final transaction outcome. A root transaction manager can act as a superior transaction manager to a number of subordinate transaction managers. A transaction manager can act as both a subordinate transaction manager and a superior transaction manager on the same transaction.
- **TIP**: An acronym for the Transaction Internet Protocol, which is specified in [RFC2371] section 13.
- **tip command**: A **TIP** request or reply, including action and parameters, as specified in [RFC2371] section 13.
- **TIP command line**: That part of a **TIP** message that contains a single **TIP command**. This is specified in the **TIP** standard [RFC2371] section 11 as a "line of ASCII text, using only octets with values in the range 32 through 126 inclusive, followed by either a CR (an octet with value 13) or an LR (an octet with value 10)."
- tip connection: A TIP connection that is initiated and used, as specified in [RFC2371] section 4.
- **TIP subordinate transaction manager**: A subordinate transaction manager that implements the transaction management functionality that is specified in TIP.
- **TIP subordinate transaction manager facet**: The **facet** that accepts requests to push a transaction from the **partner transaction manager**, sends requests to pull a transaction from the **partner transaction manager**, and participates as a subordinate in the **Two-Phase Commit** protocol.
- **TIP superior transaction manager**: A **superior transaction manager** that implements the transaction management functionality that is specified in TIP.
- **TIP superior transaction manager facet**: The **facet** that accepts requests to pull a transaction from the **partner transaction manager**, sends requests to push a transaction to the **partner transaction manager**, drives the **Two-Phase Commit** protocol with the **partner transaction manager**, and after a failure, performs recovery.
- **tip transaction manager**: A **transaction manager** for the transaction management functionality specified in **TIP**.
- **TIP transaction manager communicating with an application facet**: The **facet** that accepts requests to create and complete a transaction from an application.
- TIP transaction manager facets: The facets that constitute the transaction manager role, namely the TIP superior transaction manager facet, the TIP subordinate transaction manager facet, and the TIP transaction manager communicating with an application facet.
- transaction: In OleTx, an atomic transaction.
- **transaction manager**: The party that is responsible for managing and distributing the outcome of atomic transactions. A transaction manager is either a root transaction manager or a subordinate transaction manager for a specified transaction.
- **Transport Layer Security (TLS)**: A security protocol that supports confidentiality and integrity of messages in client and server applications communicating over open networks. **TLS** supports

server and, optionally, client authentication by using X.509 certificates (as specified in [X509]). **TLS** is standardized in the IETF TLS working group. See [RFC4346].

two-phase commit: An agreement protocol that is used to resolve the outcome of an atomic transaction in response to a commit request from the root application. Phase One and Phase Two are the distinct phases of the Two-Phase Commit Protocol.

MAY, SHOULD, MUST, SHOULD NOT, MUST NOT: These terms (in all caps) are used as defined in [RFC2119]. All statements of optional behavior use either MAY, SHOULD, or SHOULD NOT.

1.2 References

Links to a document in the Microsoft Open Specifications library point to the correct section in the most recently published version of the referenced document. However, because individual documents in the library are not updated at the same time, the section numbers in the documents may not match. You can confirm the correct section numbering by checking the <u>Errata</u>.

1.2.1 Normative References

We conduct frequent surveys of the normative references to assure their continued availability. If you have any issue with finding a normative reference, please contact dochelp@microsoft.com. We will assist you in finding the relevant information.

[MS-DTCO] Microsoft Corporation, "MSDTC Connection Manager: OleTx Transaction Protocol".

[RFC2119] Bradner, S., "Key words for use in RFCs to Indicate Requirement Levels", BCP 14, RFC 2119, March 1997, http://www.rfc-editor.org/rfc/rfc2119.txt

[RFC2371] Lyon, J., Evans, K., and Klein, J., "Transaction Internet Protocol Version 3.0", RFC 2371, July 1998, http://www.ietf.org/rfc/rfc2371.txt

1.2.2 Informative References

[RFC2372] Lyon, J., Evans, K., and Klein, J., "Transaction Internet Protocol - Requirements and Supplemental Information", RFC 2372, July 1998, http://www.ietf.org/rfc/rfc2372.txt

1.3 Overview

This protocol represents an extension to **TIP**, as specified in [RFC2371], and it is assumed to operate in an environment in which an **OleTx transaction manager (OleTx TM)** is present. In this context, the protocol provides concrete mechanisms for associating an OleTx transaction and a TIP **transaction**. These include mechanisms for creating the association, coordinating agreement on a single atomic outcome, and reliably distributing that outcome to the **transaction managers** involved in the overall transaction.

- It provides a way to group multiple actions across different nodes to define the next state.
- It guarantees that all the nodes agree on the same outcome, so that:
 - All of these actions complete and all the nodes move together to the next state.
 - All the nodes remain in their previous state.

For multiple platforms to participate in this, it is important to have a standard protocol for reaching this agreement. The TIP standard protocol [RFC2371] specifies such a standard. This document defines an extension of the TIP standard protocol.

The TIP standard protocol [RFC2371] specifies **TIP connection** initialization, push and pull enlistment, distributed agreement, and remote transactions. These are summarized in the following subsections and specified in sections 2 and 3. For additional requirements and supplemental information, see [RFC2372].

1.3.1 Protocol Roles

This protocol comprises the following self-contained classes of functionality or protocol roles:

- The TIP application role (section <u>1.3.1.1</u>).
- The TIP transaction manager role (section <u>1.3.1.2</u>), which can be further divided into three subroles or **facets**:
 - The **TIP superior transaction manager facet** (section <u>1.3.1.2.1</u>).
 - The TIP subordinate transaction manager facet (section <u>1.3.1.2.2</u>).
 - The TIP transaction manager communicating with an application facet (section 1.3.1.2.3).

The following figure shows the protocol roles.

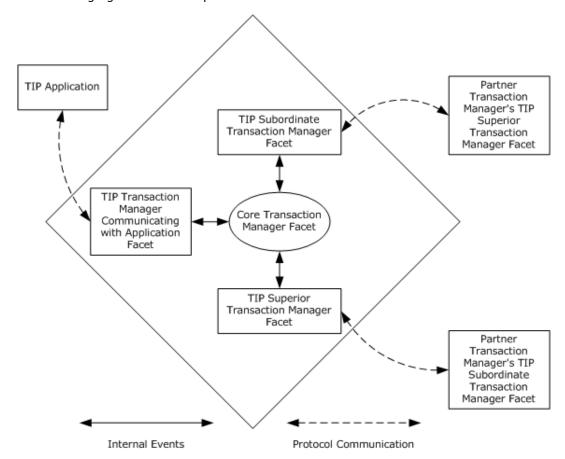


Figure 1: Protocol roles

These facets communicate with each other both via events and by sharing data, in each case using an implementation-specific mechanism.

1.3.1.1 The TIP Application Role

The TIP application role performs the following tasks:

- Establishes a TIP connection with the TIP transaction manager communicating with an application facet (section 1.3.1.2.3).
- Requests the creation of a transaction on the TIP transaction manager communicating with an application facet and obtains an identifier for the created transaction.
- Requests the commit or rollback of a transaction it created on the TIP transaction manager communicating with an application facet and obtains the transaction outcome.

1.3.1.2 The Transaction Manager Role

1.3.1.2.1 The TIP Superior Transaction Manager Facet

The TIP superior transaction manager facet performs the following tasks:

- Establishes a TIP connection with the **partner transaction manager's** TIP subordinate transaction manager facet.
- Accepts requests to pull a transaction from the partner transaction manager's TIP subordinate transaction manager facet.
- Sends requests to push a transaction to the partner transaction manager's TIP subordinate transaction manager facet.
- Drives the Two-Phase Commit Protocol with its partner transaction manager's TIP subordinate transaction manager facet.
- Performs transaction recovery and provides transaction outcome notifications to its partner transaction manager's TIP subordinate transaction manager facet, after a failure.

1.3.1.2.2 The TIP Subordinate Transaction Manager Facet

The TIP subordinate transaction manager facet performs the following tasks:

- Establishes a TIP connection with the partner transaction manager's TIP superior transaction manager facet.
- Sends requests to pull a transaction from the partner transaction manager's TIP superior transaction manager facet.
- Accepts requests to push a transaction from the partner transaction manager's TIP superior transaction manager facet.
- Participates in the Two-Phase Commit Protocol with its partner transaction manager's TIP superior transaction manager facet.
- Participates in recovery and accepts transaction outcome notifications from its partner transaction manager's TIP superior transaction manager facet, after a failure.

1.3.1.2.3 The TIP Transaction Manager Communicating with an Application Facet

The TIP transaction manager communicating with an application facet performs the following tasks:

 Accepts requests to create a transaction from the TIP application role (section <u>1.3.1.1</u>) and responds with the identifier for the created transaction. Accepts requests to commit or rollback a transaction from the TIP application role and responds with the transaction outcome.

1.3.2 Common Scenarios

1.3.2.1 Starting and Completing a Transaction

In this scenario, an application (playing the TIP application role (section 1.3.1.1)) creates a transaction with a **TIP transaction manager** (that implements this protocol), performs some work by using that transaction, and eventually completes (commits or aborts) the transaction.

The following figure illustrates the scenario (TIP protocol messages are illustrated with dashed arrows).

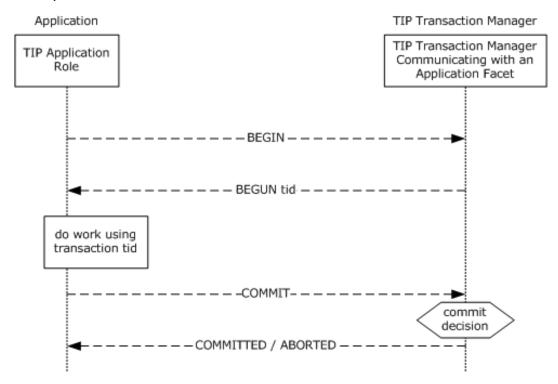


Figure 2: Starting and completing a transaction

- The TIP application requests the TIP transaction manager communicating with an application facet (section <u>1.3.1.2.3</u>) of a TIP transaction manager to create a transaction by sending the **BEGIN** TIP command.
- 2. TIP transaction manager communicating with an application facet replies with a BEGUN TIP command, passing in the identifier of the transaction created by the TIP transaction manager.
- 3. The TIP application performs work using the transaction.
- 4. When completing all transacted work associated with the transaction, the TIP application requests the TIP transaction manager communicating with an application facet of the TIP transaction manager to commit the transaction by sending the COMMIT TIP command.
- 5. The TIP transaction manager makes the appropriate commit decision and notifies TIP application of the transaction's outcome by using either the **COMMITTED** or **ABORTED** TIP command.

1.3.2.2 Pulling a Transaction

In this scenario, application A sends a request to application B to pull a local transaction that it creates with its TIP transaction manager A, and do some work as part of the pulled transaction. The following figure illustrates the scenario (TIP protocol messages are illustrated with dashed arrows).

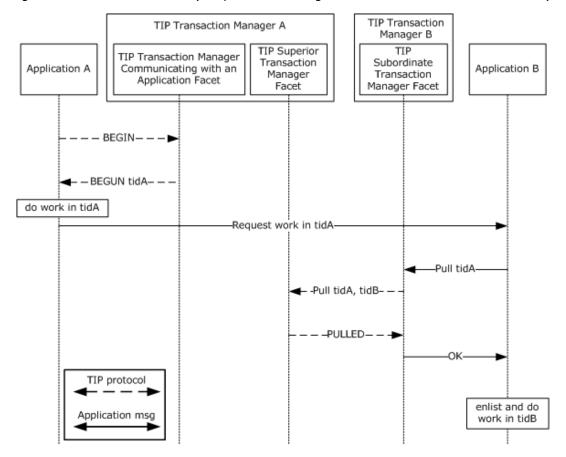


Figure 3: Pulling a transaction

- 1. Application A requests the TIP transaction manager communicating with an application facet (section <u>3.4.1.1</u>) of TIP transaction manager A to create a transaction by sending the **BEGIN** TIP command.
- 2. TIP transaction manager communicating with an application facet replies with a BEGUN TIP command, passing in the identifier of the transaction (tidA) created by TIP transaction manager A.
- 3. Application A does some local work in the transaction.
- 4. Application A requests application B to do some work within the same transaction.
- 5. Application B requests TIP transaction manager B to pull this transaction.
- 6. The TIP subordinate transaction manager facet (section <u>1.3.1.2.2</u>) of TIP transaction manager B sends a <u>PULL</u> TIP command to the TIP superior transaction manager facet (section <u>1.3.1.2.1</u>) of TIP transaction manager A, passing in parameters **tidA** and **tidB** (its local identifier for the transaction).

- 7. TIP transaction manager A agrees by responding with the **PULLED** TIP command. At this point, TIP transaction manager B has an enlistment in the transaction, and the transaction is bound to the TIP connection.
- 8. TIP transaction manager B returns to application B.
- 9. Application B does the requested work using the pulled transaction.

1.3.2.3 Pushing a Transaction

In this scenario, application A requests its transaction manager A to push a transaction to TIP transaction manager B, and then sends a request to application B to do some work as a part of the pushed transaction.

The following figure illustrates the scenario (TIP protocol messages are illustrated with dashed arrows).

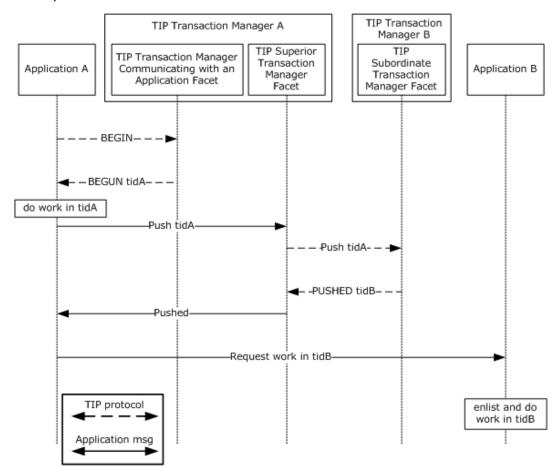


Figure 4: Pushing a transaction

- Application A requests the TIP transaction manager communicating with an application facet (section 3.4.1.1) of TIP transaction manager A to create a transaction by sending the **BEGIN** TIP command.
- 2. TIP transaction manager communicating with an application facet replies with a <u>BEGUN</u> TIP command, passing in the identifier of the transaction (**tidA**) created by TIP transaction manager A.

- 3. Application A does some local work in the transaction.
- 4. Application A asks its TIP transaction manager A to push the transaction to TIP transaction manager B.
- 5. The TIP superior transaction manager facet (section <u>1.3.1.2.1</u>) of TIP transaction manager A sends a <u>PUSH</u> TIP command to the TIP subordinate transaction manager facet of TIP transaction manager B, passing as a parameter tidA.
- 6. The TIP transaction manager B agrees by sending the **PUSHED** TIP command, passing as a parameter **tidB**, which is TIP transaction manager B's identifier for the transaction. At this point, TIP transaction manager B has an enlistment in the transaction, and the transaction is bound to the TIP connection.
- 7. TIP transaction manager A returns to application A.
- 8. Application A asks application B to do some work within the same transaction passing it the identifier of the pushed transaction, **tidB**.
- 9. Application B does the requested work using the pushed transaction.

1.3.2.4 TIP Two-Phase Commit

Distributed agreement between two transaction managers is accomplished using the Two-Phase Commit Protocol (see [GRAY]). The following figure illustrates this scenario (TIP protocol messages are illustrated with dashed arrows).

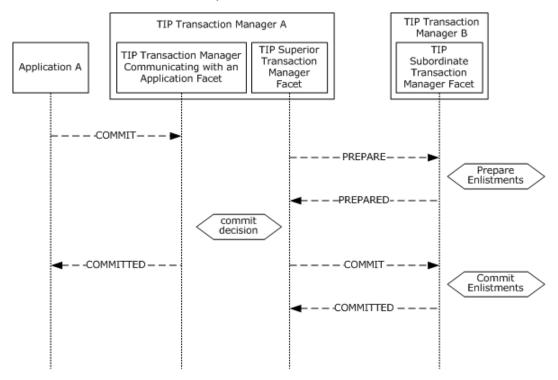


Figure 5: TIP two-phase commit

- 1. Application A asks the TIP transaction manager A to commit the current transaction.
- 2. The TIP superior transaction manager facet (section <u>1.3.1.2.1</u>) of the TIP transaction manager A initiates the Two-Phase Commit Protocol (assuming that the transaction has two or more enlistments). As part of that protocol, it sends a **PREPARE** TIP command to the TIP subordinate

transaction manager facet of TIP transaction manager B, which is enlisted as a subordinate in the transaction.

- 3. Assuming the TIP transaction manager B successfully prepares all its enlistments for this transaction, it replies with the **PREPARED** TIP command.
- 4. Assuming all enlistments prepare successfully (once the commit decision is made), the TIP transaction manager A starts the second phase of the Two-Phase Commit Protocol and asks all enlistments in the transaction to commit. In particular, it sends a **COMMIT** TIP command to the TIP subordinate transaction manager facet of TIP transaction manager B. TIP transaction manager also notifies the Application A that the current transaction has been committed.
- 5. After receiving the **COMMIT** TIP command, the TIP transaction manager B notifies all its enlistments for the respective transaction to commit, and replies with a **COMMITTED** TIP command.
- 6. After receiving the **COMMITTED** response from the TIP transaction manager B, the TIP transaction manager A no longer has any responsibilities with respect to that enlistment, and it frees the associated resources.

1.4 Relationship to Other Protocols

This protocol is an extension of the TIP standard protocol, as specified in [RFC2371].

The following figure illustrates its relationship with other protocols:

- MSDTC Connection Manager: Ole Tx Transaction protocol ([MS-DTCO]) provides an extensibility
 mechanism that enables plug in of custom protocol extensions. This protocol is an extension of the
 standard TIP standard protocol [RFC2371] and provides an implementation of a protocol extension
 to MSDTC Connection Manager: Ole Tx Transaction protocol ([MS-DTCO]).
- The presence of the TIP, specified in [RFC2371] illustrates that TIP Extensions depends on TIP, especially TIP transaction managers.
- The presence of TCP illustrates how this protocol relies on the session and connection transport infrastructure defined in the TCP protocol.

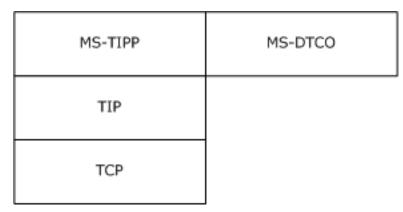


Figure 6: Protocol layering

1.5 Prerequisites/Preconditions

The operation of this protocol requires the following:

A TCP/IP implementation is available for use by all of the protocol roles.

- An OleTx TM is present and operating so that the implementation of this protocol can use its transaction management services.
- All the TIP transaction manager facets establish themselves as protocol extensions of the above OleTx TM as specified in [MS-DTCO] section 3.2.1.5.

1.6 Applicability Statement

This protocol is a distributed transaction management and coordination protocol, and therefore it is applicable in situations in which distributed transaction management coordination is necessary. Because this protocol is unsecure, an implicit level of trust is required between the parties using the protocol.

1.7 Versioning and Capability Negotiation

The Transaction Internet Protocol Extensions extends the Transaction Internet Protocol (TIP). The TIP standard, specified in [RFC2371] includes a negotiation mechanism for several aspects of a connection. TIP Extensions supports the TIP negotiation mechanism with the following restrictions:

- TIP Version 3.0 is supported. Other versions are not supported.
- TIP multiplexing negotiation is not supported.
- TIP Transport Layer Security (TLS) negotiation is not supported.

1.8 Vendor-Extensible Fields

There is a variable-length ASCII string in each TIP command that can be used for any purpose. It is specified in [RFC2371] section 11 of the TIP standard.

1.9 Standards Assignments

There is only one standard assignment: the TCP port default value of 3372, as specified in [RFC2371] section 7.

2 Messages

Unless stated otherwise, this protocol complies with the TIP standard as specified in [RFC2371].

2.1 Transport

This protocol restricts the connections specified in [RFC2371] section 4 to TCP connections.

2.2 Message Syntax

This protocol places the following syntax restrictions on <a>[RFC2371] specification:

TIP command line restrictions:

- Messages received by this protocol restrict the TIP command line specified in [RFC2371] section 11, as follows:
 - The TIP command line MUST NOT cross 1,024 character boundaries.
- Messages sent by this protocol MUST restrict the TIP command line specified in [RFC2371] section 11, as follows:
 - A message MUST contain at most one TIP command line.
 - The TIP command line MUST NOT exceed 1,024 characters.

Transaction identifier restrictions:

 A transaction identifier created by this protocol MUST restrict the TIP transaction identifier specified in [RFC2371] section 5 to the following Augmented Backus-Naur Form (ABNF).

```
OleTxTipTransactionIdentifier = %x4F %x6C %x65 %x54 %x78 "-" LowerCaseUUID
```

where *LowerCaseUUID* is defined to be the same as the glossary term **GUID** with the restriction that alpha characters MUST be lowercase. For example: OleTx-725d5246-2217-11dc-8314-0800200c9a66.

Transaction manager address restrictions:

• A transaction manager address created by this protocol MUST restrict the transaction manager address specified in [RFC2371] section 7 to the following ABNF.

```
%x74 %x69 %x70 %x3A %x2F %x2F HostName %x2F
```

where *HostName* is defined to be one of the following:

- A computer name with the restriction that the first character cannot be an underscore or a number.
- An IPv4 address in string format.

The following subsections specify which TIP command parameters have the preceding syntax restrictions. These subsections include only those TIP commands that place restrictions as specified in [RFC2371].

2.2.1 ALREADYPUSHED

The *subordinate's transaction identifier* parameter specified in [RFC2371] section 13 for this TIP command MUST adhere to the *transaction identifier* restrictions specified in section 2.2.

2.2.2 BEGUN

The *transaction identifier* parameter specified in [RFC2371] section 13 for this TIP command MUST adhere to the *transaction identifier* restrictions specified in section 2.2.

2.2.3 IDENTIFY

The primary transaction manager address and secondary transaction manager address parameters specified in [RFC2371] section 13 for this TIP command MUST adhere to the transaction manager address restrictions specified in section 2.2.

2.2.4 PULL

The superior's transaction identifier and subordinate's transaction identifier parameters specified in [RFC2371] section 13 for this TIP command MUST adhere to the transaction identifier restriction specified in section 2.2.

2.2.5 PUSH

The *superior's transaction identifier* parameter specified in [RFC2371] section 13 for this TIP command MUST adhere to the transaction identifier restrictions specified in section 2.2.

2.2.6 PUSHED

The *subordinate's transaction identifier* parameter specified in [RFC2371] section 13 of this TIP command MUST adhere to the transaction identifier restrictions specified in section 2.2.

2.2.7 QUERY

The *superior's transaction identifier* parameter specified in [RFC2371] section 13 for this TIP command MUST adhere to the transaction identifier restrictions specified in section 2.2.

2.2.8 RECONNECT

The *subordinate's transaction identifier* parameter specified in [RFC2371] section 13 for this TIP command MUST adhere to the transaction identifier restrictions specified in section 2.2.

3 Protocol Details

This section defines the expected behavior of the transaction manager role (section $\underline{1.3.1.2}$), which consists of three facets:

- TIP superior transaction manager facet (section 1.3.1.2.1)
- TIP subordinate transaction manager facet (section <u>1.3.1.2.2</u>)
- TIP transaction manager communicating with an application facet (section 1.3.1.2.3)

3.1 Common Details

This section contains protocol details that are common to all TIP transaction manager facets.

3.1.1 Abstract Data Model

This section describes a conceptual model of possible data organization that an implementation maintains to participate in this protocol. The described organization is provided to facilitate the explanation of how the protocol behaves. This document does not mandate that implementations adhere to this model as long as their external behavior is consistent with that described in this document.

Note The abstract data model can be implemented in a variety of ways. This protocol does not prescribe or advocate any specific implementation technique. This abstract data model is an extension of the abstract data models as specified in [MS-DTCO] sections 3.1, 3.4, 3.7, and 3.8.

3.1.1.1 Data Elements

A TIP transaction manager facet MUST maintain the following data elements:

- A table of TIP connections: This is a table of TIP connection objects.
- A set of flags that allow restrictions to be placed on this protocol:
 - **Allow Begin**: A flag whose true value indicates that the TIP transaction manager facet will accept a **BEGIN** TIP command.
 - **Allow PassThrough**: A flag whose true value indicates that the TIP transaction manager facet will allow a transaction to be pushed and then pulled without a local enlistment.
 - **Allow Non-Default Port**: A flag whose true value indicates that the TIP transaction manager facet will allow a TCP connection from a port number other than 3372.
 - Allow Different Partner Address: A flag whose true value indicates that the TIP transaction
 manager facet will accept an <u>IDENTIFY</u> (section 2.2.3) TIP command whose primary
 transaction manager address parameter does not match the address from which the TCP
 connection originated.
 - Transaction Manager Address Override: If the field is set, the TIP transaction manager facet will use it as the primary transaction manager address argument when it sends the IDENTIFY (section 2.2.3) TIP command.

The TIP transaction manager facet MUST extend the definition of an enlistment object, as specified in [MS-DTCO] section 3.2.1.3, to include the following data fields:

• **TIP Connection**: This field references the TIP connection object associated with the enlistment.

- **Partner Transaction Identifier**: This field contains the transaction identifier that the partner transaction manager uses for the transaction object referenced by the enlistment.
- Partner Transaction Manager Address: This field contains a transaction manager address (as specified in section 2.2) used to verify and contact the partner transaction manager in case of connection failure.

3.1.1.2 TIP Connection Object

A TIP connection object MUST contain the following data fields:

- Partner Transaction Manager Address: This field contains a transaction manager address (as specified in section 2.2) used to identify the transaction manager that the TIP connection connects to. This field MAY be null.
- **Enlistment**: This field references an enlistment object associated with the TIP connection. This field MAY be null.
- **Transport Connection**: This field references the TCP connection that the TIP connection uses to send TIP commands.
- **Connection Type:** An enumeration that indicates whether the TIP connection will be used for either sending or receiving requests. This field MUST be set to one of the following values:
 - **Primary**: This value is set to indicate that the TIP connection will be sending requests.
 - **Secondary**: This value is set to indicate that the TIP connection will be receiving requests.
- **State**: An enumeration that indicates what state the TIP connection is in. This field MUST be set to one of the following values or one of the values of an extension to the TIP connection object:
 - Initial: The TIP connection has not yet identified its partner transaction manager.
 - **Initial Identity**: The TIP connection is waiting for a reply to an <u>IDENTIFY</u> TIP command sent while in the initial state.
 - **Idle**: The TIP connection has identified its partner transaction manager but has no associated transaction.
 - Error: The TIP connection has sent or received an ERROR TIP command.

3.1.1.3 TIP Connection Management Operations

The following operations on the table of TIP connection are used throughout section 3.

3.1.1.3.1 GetTipConnection Operation

The GetTipConnection operation is called when a TCP message is received on the TCP connection.

- The input parameter for this operation MUST be a TCP connection.
- This returns a TIP connection object whose data fields MUST include:
 - Transport Connection is the provided TCP connection.
- When this operation is called, the TIP connection manager MUST perform the following actions:
 - Attempt to find a TIP connection object corresponding to the provided TCP connection.
 - If a TIP connection is found:

- Return the TIP connection.
- Otherwise:
 - Create a new TIP connection object and initialize it with the following values:
 - The Connection Type field is initialized to Secondary.
 - The State field is initialized to Initial.
 - The Transport Connection field is set to the provided TCP connection.
 - The Enlistment field is set to null.
 - The Partner Transaction Manager Address field is set to null.
 - Return the TIP connection object.

3.1.1.3.2 GetTipConnectionFromAddress Operation

The GetTipConnectionFromAddress operation is called when a TIP transaction manager facet initiates a TIP connection to send a TIP command (for example, <u>PUSH</u>).

- The input parameter for this operation MUST be a partner transaction manager address.
- This operation returns a TIP connection object, where the following data fields MUST be included and set to the specified values:
 - Partner transaction manager address is the provided address.
 - Connection Type is Primary.
 - State is Idle.

If there is a TIP connection to the partner transaction manager for which the IDENTIFY/IDENTIFIED exchange has taken place and the **State** is Idle, as specified in [RFC2371] section 4, the TIP connection manager SHOULD return it.

Otherwise, the TIP connection manager MUST perform the following actions:

- Create a new TCP connection to the provided partner transaction manager address.
- Create a corresponding TIP connection object and initialize it with the following values:
 - The **Transport Connection** field is set to the TCP connection.
 - The State field is set to Initial Identify.
 - The **Partner Transaction Manager Address** field is initialized to the provided partner transaction manager address.
 - The Connection Type field is set to Primary.
- Send an <u>IDENTIFY</u> TIP command with the following arguments:
 - The lowest protocol version: "3".
 - The highest protocol version: "3".
 - If the Transaction Manager Address Override field is set, the primary transaction manager address argument MUST be set to the value of the Transaction Manager Address Override field; otherwise, it MUST be set to the address from which the TIP connection originated.

- The secondary transaction manager address argument SHOULD<1> be set to the value of the provided partner transaction manager address as specified in [RFC2371].
- Wait indefinitely for a response from the partner transaction manager. The TIP connection manager MUST accept messages, and the TIP transaction manager facet MUST process events while it is waiting.
 - If the connection is terminated, terminate the processing of this event.
 - If the response from the partner transaction manager is a valid IDENTIFIED TIP command, return the TIP connection object.
 - Otherwise, terminate the processing of this event.

3.1.1.3.3 HasPartnerTransaction Operation

The HasPartnerTransaction operation is called when a TIP transaction manager facet has to determine whether a partner transaction manager has already enlisted in a particular transaction:

- The input parameters for this operation MUST be:
 - Partner Transaction Manager Address
 - Partner Transaction Identifier
- This operation MUST return true if there exists a TIP connection whose enlistment has the provided values; otherwise, it MUST return false.

3.1.1.3.4 FreeTipConnection Operation

The FreeTipConnection operation is called when a TIP transaction manager facet no longer requires the TIP connection. The input parameter for this MUST be a TIP connection object. The TIP connection manager MUST perform the following actions:

- If the TIP connection object's **Enlistment** field references an enlistment object, clear the enlistment object's **TIP Connection** field.
- If the TIP connection manager initiated the TCP connection corresponding to the TIP connection, it SHOULD reuse it as specified in [RFC2371] section 4.

3.1.1.3.5 TerminateTipConnection Operation

The input parameter for the TerminateTipConnection operation MUST be a TIP connection object.

When this operation is called, the TIP connection manager MUST do the following:

- If the TIP connection object's Enlistment field references an enlistment object, clear the
 enlistment object's TIP Connection field.
- Close the TCP connection referenced by the **Transport Connection** field of the provided TIP connection object.
- Discard the TIP connection object.

3.1.1.4 TIP Command Object

A TIP command object MUST contain the following data fields:

• **Command Name**: This field contains a TIP command name.

• **Parameter List**: The list of parameters for this TIP command.

3.1.1.5 Transaction Identifier Converter Operations

The following operations that convert between transaction identifier formats are used throughout section 3.

3.1.1.5.1 Convert TIP Transaction Identifier to Transaction Identifier Operation

The **Convert TIP Transaction Identifier to Transaction Identifier** operation MUST be called with the following argument:

TIP Transaction Identifier

This operation MUST return the following value:

Transaction identifier

If the **Convert TIP Transaction Identifier to Transaction Identifier** operation is called, it MUST perform the following actions:

- Remove "OleTx-" from the beginning of the TIP transaction identifier.
- Convert the TIP transaction identifier string to a GUID and return it.

3.1.1.5.2 Convert Transaction Identifier to TIP Transaction Identifier Operation

The **Convert Transaction Identifier to TIP Transaction Identifier** operation MUST be called with the following argument:

Transaction identifier

This operation MUST return the following value:

TIP transaction identifier

If the **Convert Transaction Identifier to TIP Transaction Identifier** operation is called, it MUST perform the following actions:

- Convert the transaction identifier from a GUID to a string.
- Prefix "OleTx-" to the string and return it.

3.1.1.6 Primary State Transition Table

The following table summarizes the legal state transitions that are common for all TIP transaction manager facets for a TIP connection whose **Connection Type** field is set to **Primary**. The table omits the following transitions:

In every state the TIP connection is allowed to send an ERROR TIP command that changes the state to Error.

The following events trigger a state transition:

- A TIP request is sent to the partner transaction manager.
- A TIP reply is received from the partner transaction manager.

Current state	Event	Next state
Initial	<u>IDENTIFY</u> sent	Initial Identify
Initial Identify	IDENTIFIED received	Idle
Initial Identify	NEEDTLS received	Error
Initial Identify	ERROR received	Error

3.1.1.7 Secondary State Transition Table

The following table summarizes the legal state transitions that are common for all TIP transaction manager facets for a TIP connection whose **Connection Type** field is set to **Secondary**. The table omits the following state transitions:

- In every state, the TIP connection MAY receive an **ERROR** TIP command that changes the state to **Error**.
- The state changes when a TIP reply is sent to the partner transaction manager in response to a TIP request.

The "<TIP command A> received/<TIP response B> sent" syntax in the table indicates that the facet received <TIP command A> and responded to it with <TIP response B>. The state changes from <current state> to the <next state> when <TIP response B> is sent to the partner transaction manager.

Current state	Event	Next state
Initial	IDENTIFY received/IDENTIFIED sent.	Idle
Initial	IDENTIFY received/ ERROR sent.	Error
Initial	TLS received/ CANTTLS sent.	Initial
Initial	TLS received/ Error sent.	Error
Idle		
Idle		

3.1.2 Timers

None.

3.1.3 Initialization

The TIP implementation MUST perform the following initialization steps:

- The following flags MUST be set to a value that is obtained from an implementation-specific source:<2>
 - Allow Begin
 - Allow PassThrough

- Allow Non-Default Port
- Allow DifferentPartner Address
- The Transaction Manager Address Override field SHOULD be set to a value that is obtained from an implementation-specific source.<3>
- If the value of the Allow Network Access flag and the Allow TIP flag is true, the TIP implementation MUST listen for incoming TCP requests on an implementation-specific port.

3.1.4 Higher-Layer Triggered Events

None.

3.1.5 Message Processing Events and Sequencing Rules

This section describes how each received TIP command is processed. Each of these events is signaled with a TIP command object (section 3.1.1.4) and the receiving TIP Connection object (section 3.1.1.2) as an input argument.

When a TIP transaction manager facet receives a TIP command that is a response (for example, **BEGUN**) to a TIP request (for example, **BEGIN**) that it does not support, the TIP transaction manager facet treats the response as an invalid TIP command.

3.1.5.1 Receiving BEGUN TIP Command

When the TIP transaction manager facet receives a <u>BEGUN</u> TIP command object, it MUST perform the following actions:

Signal the <u>Invalid TIP Command event (section 3.1.7.1)</u> and terminate the processing of this
event.

3.1.5.2 Receiving CANTMULTIPLEX TIP Command

When the TIP transaction manager facet receives a **CANTMULTIPLEX** TIP command object, it MUST perform the following actions:

Signal the <u>Invalid TIP Command event (section 3.1.7.1)</u> and terminate the processing of this
event.

3.1.5.3 Receiving CANTTLS TIP Command

When the TIP transaction manager facet receives a **CANTTLS** TIP command object, it MUST perform the following actions:

• Signal the <u>Invalid TIP Command event (section 3.1.7.1)</u> and terminate the processing of this event.

3.1.5.4 Receiving IDENTIFIED TIP Command

When the TIP transaction manager facet receives an **IDENTIFIED** TIP command object, it MUST contain the following parameters in its **Parameter List**:

protocol version

Upon receipt, the TIP transaction manager facet MUST perform the following actions:

- Test whether the receiving TIP connection object (section 3.1.1.2) meets the following conditions:
 - The Connection Type field is set to Primary.
 - The State field is set to Initial Identify.
- If the receiving TIP connection does not satisfy these conditions, signal the <u>Invalid TIP Command</u> event (section 3.1.7.1) and terminate the processing of this event.
- If the value of the provided *protocol version* is not 3, signal the Invalid TIP Command event (section 3.1.7.1) and terminate the processing of this event.
- Set the State field of the TIP connection object to Idle.

3.1.5.5 Receiving IDENTIFY TIP Command

When the TIP transaction manager facet receives an <u>IDENTIFY</u> TIP command object, it MUST contain the following parameters in its **Parameter List**:

- lowest protocol version
- highest protocol version
- primary transaction manager address
- secondary transaction manager address

Upon receipt, the TIP transaction manager facet MUST perform the following actions:

- Test whether the receiving TIP connection object meets the following conditions:
 - The Connection Type field is set to Secondary.
 - The State field is set to Initial.
- If the receiving TIP connection does not satisfy these conditions, signal the <u>Invalid TIP Command</u> event (section 3.1.7.1) and terminate the processing of this event.
- If the provided primary transaction manager address is not set to "-":
 - Set the **Partner Transaction Manager Address** field of the receiving TIP connection to the provided *primary transaction manager address*.
 - If the value of the **Allow Different Partner Address** flag is set to false and the provided primary transaction manager address does not match the address from which the connection originated, signal the Invalid TIP Command event (section 3.1.7.1) and terminate the processing of this event.
 - If **Allow Non-Default Port** is set to false and the sender's **Port** referenced by the **Transport Connection** is not set to 3372, signal the Invalid TIP Command event (section 3.1.7.1) and terminate the processing of this event.
- Test whether the provided values meets one of the following conditions:
 - The provided lowest protocol version is set to a value less than or equal to the maximum supported TIP Protocol version of the Local TIP transaction manager facets.
 - The provided highest protocol version is set to a value greater than or equal to the minimum supported TIP Protocol version of the local TIP transaction manager facets.
- If the provided values do not satisfy one of the conditions:

- Send an ERROR TIP command.
- Terminate the TCP connection. This causes the <u>Transport Connection Down (section 3.1.7.2.2)</u> event to be signaled.
- Set the State field of the receiving TIP connection object to Idle.
- Send an IDENTIFIED (as specified in [RFC2371] section 13) TIP command with the following argument:
 - The lesser between the provided highest protocol version and the maximum supported TIP Protocol version of the local TIP transaction manager facets.

3.1.5.6 Receiving MULTIPLEX TIP Command

When the TIP transaction manager facet receives a **MULTIPLEX** TIP command object, it MUST contain the following parameters in its **Parameter List**:

protocol-identifier

Upon receipt, the TIP transaction manager facet MUST perform the following actions:

- The TIP transaction manager facet MUST test that the receiving TIP connection object satisfies the following condition:
 - The Connection Type field is set to Secondary.
- The TIP transaction manager facet SHOULD<7> test that the receiving TIP connection object meets the following condition in conformance to the [RFC2371] specification:
 - The **State** field is set to **Idle**.
- The TIP transaction manager facet MAY<u><8></u> test that the receiving TIP command object meets the following condition:
 - The value of the provided <protocol-identifier> is "TMP2.0"
- If the receiving TIP connection does not satisfy the conditions, signal the <u>Invalid TIP Command</u> event (section 3.1.7.1) and terminate the processing of this event.
- Send a CANTMULTIPLEX (as specified in [RFC2371] section 13) TIP command.

3.1.5.7 Receiving MULTIPLEXING TIP Command

When the TIP transaction manager facet receives a **MULTIPLEXING** TIP command object, it MUST perform the following actions:

 Signal the <u>Invalid TIP Command event (section 3.1.7.1)</u> and terminate the processing of this event.

3.1.5.8 Receiving NEEDTLS TIP Command

When the TIP transaction manager facet receives a **NEEDTLS** TIP command object, it MUST perform the following actions:

• Signal the <u>Invalid TIP Command event (section 3.1.7.1)</u> and terminate the processing of this event. These actions do not conform to the <u>[RFC2371]</u> specification.

3.1.5.9 Receiving NOTBEGUN TIP Command

When the TIP transaction manager facet receives a **NOTBEGUN** TIP command object, it MUST perform the following actions:

 Signal the <u>Invalid TIP Command event (section 3.1.7.1)</u> and terminate the processing of this event.

3.1.5.10 Receiving TLS TIP Command

When the TIP transaction manager facet receives a TLS TIP command object, it MUST perform the following actions:

- Test whether the receiving <u>TIP connection object</u> meets the following conditions:
 - The **Connection Type** field is set to **Secondary**.
 - The **State** field is set to **Initial**.
- If the receiving TIP connection does not satisfy the conditions, signal the <u>Invalid TIP Command</u> event (section 3.1.7.1) and terminate the processing of this event.
- The TIP transaction manager facet SHOULD
 send a CANTTLS TIP command to conform to the [RFC2371] specification.

3.1.5.11 Receiving TLSING TIP Command

When the TIP transaction manager facet receives a **TLSING** TIP command object, it MUST perform the following action:

Signal the <u>Invalid TIP Command event (section 3.1.7.1)</u> and terminate the processing of this
event.

3.1.6 Timer Events

None.

3.1.7 Other Local Events

3.1.7.1 Invalid TIP Command Event

When a TIP command is determined to be invalid, the TIP transaction manager facet MUST perform the following actions:

- The TIP transaction manager facet SHOULD<10> send the ERROR TIP command on the TIP command's TIP connection.
- If the TIP connection's **Connection Type** data field is **Primary**, terminate the TCP connection. This causes the <u>Transport Connection Down (section 3.1.7.2.2)</u> event to be signaled.

3.1.7.2 Transport Events

3.1.7.2.1 Received Message

The Received Message event is signaled when a TCP message arrives on the TIP port. When this event is signaled, the TIP transaction manager facet MUST perform the following actions:

- If the value of the **Allow Non-Default Port** flag is false and the provided TCP connection did not originate from port 3372, terminate the connection and terminate the processing of this event.
- Call the <u>GetTipConnection operation (section 3.1.1.3.1)</u> with the TCP connection as an input parameter. This returns a TIP connection object (section <u>3.1.1.2</u>) whose data fields include the following:
 - **Transport Connection**: The provided TCP connection.
- Parse the message data into separate TIP commands according to the ABNF rules as specified in section 2.2. To support **Pipelining**, the incoming message is parsed into separate TIP commands.
- If this parsing is not successful, signal the <u>Invalid TIP Command event (section 3.1.7.1)</u> and terminate the processing of this event.
- For each of the TIP commands in this message, do the following:
 - Build a TIP command object from the parsed TIP command name, parameters, and the TIP connection object.
 - The TIP command object is now ready to be processed as an incoming message event.

3.1.7.2.2 Transport Connection Down

The Transport Connection Down event is signaled when the TIP transaction manager facet is notified that a TIP connection has gone down. All TIP transaction manager facets MUST define the behavior for this event.

3.2 TIP Superior Transaction Manager Facet Details

This section contains protocol details that relate to the TIP superior transaction manager facet (section 1.3.1.2.1).

3.2.1 Abstract Data Model

This section describes a conceptual model of possible data organization that an implementation maintains to participate in this protocol. The described organization is provided to facilitate the explanation of how the protocol behaves. This document does not mandate that implementations adhere to this model as long as their external behavior is consistent with the behavior that is described in this document.

Note that the abstract data model can be implemented in a variety of ways. This protocol does not prescribe or advocate any specific implementation technique.

The facet MUST extend the definition of the **State** field of the TIP connection object as specified in section 3.1.1.2 to include the following values:

- **State**: An enumeration that indicates what state the TIP connection is in. This field MUST be set to one of the values in the extended enumeration. The following are the extension values:
 - Idle Push: The TIP connection is waiting for a reply to a <u>PUSH</u> TIP command sent while in the Idle state.
 - Idle Reconnect: The TIP connection is waiting for a reply to a <u>RECONNECT</u> TIP command sent while in the **Idle** state.
 - Enlisted: The TIP connection is associated with a transaction object and will send TIP commands to notify its partner transaction manager of the transaction's outcome.

- Enlisted Prepare: The TIP connection is waiting for a reply to a **PREPARE** TIP command sent while in the Enlisted state.
- Enlisted Commit: The TIP connection is waiting for a reply to a COMMIT TIP command sent while in the Enlisted state.
- Enlisted Abort: The TIP connection is waiting for a reply to an ABORT TIP command sent while
 in the Enlisted state.
- Prepared: The transaction associated with the TIP connection has completed Phase 1.
- Prepared Commit: The TIP connection is waiting for a reply to a COMMIT TIP command sent while in the Prepared state.
- Prepared Abort: The TIP connection is waiting for a reply to an ABORT TIP command sent while in the Prepared state.

3.2.1.1 TIP Superior Transaction Manager Facet State Transition Table

The following table summarizes the state transitions that are legal to the protocol as seen by the TIP superior transaction manager facet (section $\underline{1.3.1.2.1}$). The states are the TIP connection states. The table omits the following transitions:

- In every state, the TIP superior transaction manager facet, acting as a **Primary**, is allowed to send an **ERROR** TIP command, which changes the state to **Error**.
- In every state, the TIP superior transaction manager facet, acting as a **Secondary**, may receive an **ERROR** TIP command, which changes the state to **Error**.

The following events trigger a state transition:

- A TIP request is sent to the partner transaction manager.
- A TIP reply is received from the partner transaction manager.
- A TIP reply is sent to the partner transaction manager in response to a TIP request.

The "<TIP command A> received/<TIP response B> sent" syntax in the table indicates that the facet received <TIP command A> and decided to respond to it with <TIP response B>. The state changes from <current state> to the <next state> when <TIP response B> is sent to the partner transaction manager.

Current state	Event	Next state
Idle	dle <u>PULL</u> received/ PULLED sent.	
Idle	PULL received/ NOT PULLED sent.	Idle
Idle	PULL received/ ERROR sent.	Error
Idle	PUSH sent.	Idle Push
Idle Push	PUSHED received.	Enlisted
Idle Push	ALREADYPUSHED received.	Idle
Idle Push	lle Push NOTPUSHED received.	
Idle Push	ERROR received.	Error
Idle	QUERY received/QUERIEDEXISTS sent.	Idle

Current state	Event	Next state
Idle	QUERY received/QUERIEDNOTFOUND sent.	Idle
Idle	QUERY received/ ERROR sent.	Error
Idle	RECONNECT sent.	Idle Reconnect
Idle Reconnect	RECONNECTED received/COMMIT sent.	Prepared Commit
Idle Reconnect	NOTRECONNECTED received.	Idle
Idle Reconnect	ERROR received.	Error
Enlisted	ABORT sent.	Enlisted Abort
Enlisted Abort	ABORTED received.	Idle
Enlisted Abort	ERROR received.	Error
Enlisted	COMMIT sent.	Enlisted Commit
Enlisted Commit	ABORTED received.	Idle
Enlisted Commit	COMMITTED received.	Idle
Enlisted Commit	ERROR received.	Error
Enlisted	PREPARE sent.	Enlisted Prepare
Enlisted Prepare	nlisted Prepare PREPARED received.	
Enlisted Prepare	ABORTED received.	Idle
Enlisted Prepare	READONLY received.	Idle
Enlisted Prepare	ERROR received.	Error
Prepared	ABORT sent.	Prepared Abort
Prepared Abort	ABORTED received.	Idle
Prepared Abort	ERROR received.	Error
Prepared	COMMIT sent	Prepared Commit
Prepared Commit	COMMITTED received.	Idle
Prepared Commit	ERROR received.	Error

3.2.2 Timers

None.

3.2.3 Initialization

The TIP superior transaction manager facet (section $\underline{1.3.1.2.1}$) MUST perform all initialization as specified in section $\underline{3.1.3}$.

The enlistment objects that are created by the TIP superior transaction manager facet MUST initialize the Name and Identifier properties as specified in [MS-DTCO] section 3.7.1. The Transaction manager facet of the enlistment object MUST be initialized to the TIP superior transaction manager facet.

3.2.4 Higher-Layer Triggered Events

3.2.4.1 Push Transaction

The Push Transaction event is triggered by the higher-layer business logic with the following arguments:

- Partner transaction manager address
- Transaction identifier

If the Push Transaction event is signaled, the TIP superior transaction manager facet (section 1.3.1.2.1) MUST perform the following actions:

- Attempt to find a transaction object in the transaction table referenced by the core transaction manager facet that meets the following requirement:
 - The **Transaction Identifier** field is set to the provided transaction identifier.
- If a transaction object is not found, notify the higher-layer business logic that the Push
 request failed and terminate the processing of this event.
- Create a new **enlistment** object with the following settings:
 - The transaction object is set to the transaction object that was found.
 - The Partner Transaction Manager Address field is set to the provided partner transaction manager address.
- Call the TIP connection manager's <u>GetTipConnectionFromAddress operation</u> with the following parameter:
 - The Partner Transaction Manager Address field of the enlistment object.
- If a TIP connection object cannot be obtained, notify the higher layer that the **Push** request failed and terminate the processing of this event.
- If the value of the Allow Network Transactions flag or the Allow Outbound Transactions flag
 is false:
 - Call the TIP connection manager's <u>TerminateTipConnection operation</u> with the following argument:
 - The TIP connection object.
 - Notify the higher layer that the **Push** request failed and terminate the processing of this event.
- Set the enlistment object's TIP Connection field to the TIP connection object.
- Set the TIP connection object's Enlistment field to the enlistment object.
- Set the TIP connection object's State field to Idle Push.
- Call the Transaction Identifier Converter's <u>Convert Transaction Identifier to TIP Transaction Identifier operation (section 3.1.1.5.2)</u> with the following argument:

- The **Transaction Identifier** field of the transaction object referenced by the enlistment.
- Send a PUSH (section 2.2.5) TIP command with the following argument:
 - Return value from Transaction Identifier Converter's Convert Transaction Identifier to TIP Transaction Identifier operation (section 3.1.1.5.2).

3.2.5 Message Processing Events and Sequencing Rules

This section describes how each received TIP command is processed. Each of these events is signaled with a <u>TIP command object</u> as an input argument.

3.2.5.1 Receiving ABORTED TIP Command

When the TIP superior transaction manager facet (section $\underline{1.3.1.2.1}$) receives an ABORTED TIP command, it MUST perform the following actions:

- If the Connection Type field of the receiving TIP connection object (section 3.1.1.2) is not set to Primary, signal the <u>Invalid TIP Command event (section 3.4.7.1)</u> and terminate the processing of this TIP command.
- If the **State** field of the receiving TIP connection object is not set to either Enlisted Abort, Prepared Abort, Enlisted Prepare, or Enlisted Commit, signal the Invalid TIP Command event (section 3.4.7.1) and terminate the processing of this TIP command.
- If the **State** field of the receiving TIP connection object (section 3.1.1.2) is set to either Enlisted Abort or Prepared Abort:
 - Signal the Enlistment Rollback Complete ([MS-DTCO] section 3.2.7.18) event on the core transaction manager facet with the following argument:
 - The enlistment object referenced by the receiving TIP connection.
 - Set the **State** field of the receiving TIP connection object to idle.
- If the **State** field of the receiving TIP connection is set to either Enlisted Prepare or Enlisted Commit:
 - Signal the Enlistment Phase One Complete ([MS-DTCO] section 3.2.7.16) event on the core transaction manager facet with the following arguments:
 - The enlistment object referenced by the receiving TIP connection object (section 3.1.1.2).
 - The <u>Phase One</u> outcome set to **Aborted**.
 - Set the State field of the receiving TIP connection object to idle.

3.2.5.2 Receiving ALREADYPUSHED TIP Command

The ALREADYPUSHED TIP command MUST be received with the following argument:

<subordinate's transaction identifier>

When the TIP superior transaction manager facet (section $\underline{1.3.1.2.1}$) receives an ALREADYPUSHED TIP command, it MUST perform the following actions:

- Test whether the receiving <u>TIP connection object</u> meets the following conditions:
 - The Connection Type field is set to Primary.

- The **State** field is set to Idle Push.
- If the receiving TIP connection does not satisfy the conditions, signal the <u>Invalid TIP Command</u> <u>Event (section 3.4.7.1)</u> and terminate the processing of this TIP command.
- Call the TIP connection manager's FreeTipConnection operation with the following argument:
 - The receiving TIP connection object.
- Notify the higher-layer business logic that the Push request succeeded.
- Set the State field of the receiving TIP connection object to idle.

3.2.5.3 Receiving COMMITTED TIP Command

When the TIP superior transaction manager facet (section $\underline{1.3.1.2.1}$) receives a COMMITTED TIP command, it MUST perform the following actions:

- If the Connection Type field of the receiving <u>TIP connection object</u> is not set to Primary, signal the <u>Invalid TIP Command event (section 3.4.7.1)</u> and terminate the processing of this TIP command.
- If the **State** field of the receiving TIP connection object is not set to either Enlisted Commit or Prepared Commit, signal the Invalid TIP Command event (section 3.4.7.1) and terminate the processing of this TIP command.
- If the State field of the receiving TIP connection object is set to Enlisted Commit:
 - Signal the **Enlistment Phase One Complete event** ([MS-DTCO] section 3.2.7.16) on the core transaction manager facet with the following arguments:
 - The TIP connection object's enlistment object.
 - The Phase One (([MS-DTCO] (section 1.3.1.2)) outcome set to **Committed**.
 - Set the **State** field of the receiving TIP connection object to Idle.
- If the **State** field of the TIP connection object is set to Prepared Commit:
 - signal the Enlistment Commit Complete event ([MS-DTCO] section 3.2.7.15) on the core transaction manager facet with the following argument:
 - The enlistment object referenced by the receiving TIP connection object.
- Set the State field of the receiving TIP connection object to Idle.

3.2.5.4 Receiving NOTPUSHED TIP Command

When the TIP superior transaction manager facet (section $\underline{1.3.1.2.1}$) receives a NOTPUSHED TIP command, it MUST perform the following actions:

- Test whether the receiving <u>TIP connection object</u> meets the following conditions:
 - The Connection Type field is set to Primary.
 - The State field is set to Idle Push.
- If the receiving TIP connection does not satisfy the conditions, signal the <u>Invalid TIP Command Event (section 3.4.7.1)</u> and terminate the processing of this TIP command.

- The TIP superior transaction manager facet SHOULD<11> call the TIP connection manager's FreeTipConnection operation with the following argument, to conform to the [RFC2371] specification.
 - The TIP connection object referenced by the provided enlistment object.
- Notify the higher-layer business logic that the Push request failed.
- Set the **State** field of the receiving TIP connection object to Idle.

3.2.5.5 Receiving NOTRECONNECTED TIP Command

When the TIP superior transaction manager facet (section $\underline{1.3.1.2.1}$) receives a NOTRECONNECTED TIP command, it MUST perform the following actions:

- Test whether the receiving <u>TIP connection object</u> meets the following conditions:
 - The Connection Type field is set to Primary.
 - The **State** field is set to Idle Reconnect.
- If the receiving TIP connection does not satisfy the conditions, signal the <u>Invalid TIP Command</u> <u>Event (section 3.4.7.1)</u> and terminate the processing of this TIP command.
- Signal the **Enlistment Commit Complete** ([MS-DTCO] section 3.2.7.15) event on the core transaction manager facet with the following argument:
 - The TIP connection object's enlistment object.
- Call the TIP connection manager's <u>FreeTipConnection</u> operation with the following argument:
 - The TIP connection object referenced by the provided enlistment object.
- Set the **State** field of the receiving TIP connection object to Idle.

3.2.5.6 Receiving PREPARED TIP Command

When the TIP superior transaction manager facet (section $\underline{1.3.1.2.1}$) receives a PREPARED TIP command, it MUST perform the following actions:

- If the **Connection Type** field of the receiving <u>TIP connection object</u> is not set to Primary, signal the <u>Invalid TIP Command Event (section 3.4.7.1)</u> and terminate the processing of this TIP command.
- If the **State** field of the receiving TIP connection object is not set to Enlisted Prepare, signal the Invalid TIP Command Event (section 3.4.7.1) and terminate the processing of this TIP command.
- If the **Partner Transaction Manager Address** field of the receiving TIP connection object is not set, signal the Invalid TIP Command Event (section 3.4.7.1) and terminate the processing of this TIP command.
- Signal the Enlistment Phase One Complete ([MS-DTCO] section 3.2.7.16) event on the core transaction manager facet with the following arguments:
 - The enlistment object referenced by the receiving connection object.
 - The <u>Phase One</u> outcome set to **Prepared**.
- Set the **State** field of the receiving TIP connection object to Idle.
- Set the **State** field of the receiving TIP connection object to Prepared.

3.2.5.7 Receiving PULL TIP Command

This event MUST be received with the following arguments:

- superior's transaction identifier
- subordinate's transaction identifier

When the TIP superior transaction manager facet (section $\underline{1.3.1.2.1}$) receives a PULL TIP command, it MUST perform the following actions:

- If the value of the Allow Network Transactions flag or the Allow Outbound Transactions flag
 is false:
 - Call the TIP connection manager's TerminateTipConnection operation with the following argument:
 - The provided <u>TIP connection object</u>.
 - Terminate the processing of this TIP command.
- Test whether the receiving TIP connection object meets the following conditions:
 - The **Connection Type** field is set to Secondary.
 - The **State** field is set to Idle.
- If the receiving TIP connection does not satisfy the conditions, signal the <u>Invalid TIP Command</u> <u>Event (section 3.4.7.1)</u> and terminate the processing of this TIP command.
- If the provided *superior's transaction identifier* does not have the <u>OleTxTipTransactionIdentifier</u> format, as specified in section 2.2:
 - Call the TIP connection manager's <u>HasPartnerTransaction</u> operation with the following arguments:
 - The provided partner transaction manager address.
 - The provided *superior's transaction identifier*.
 - If HasPartnerTransaction returns true, send a **NOTPULLED** TIP command and terminate the processing of this TIP command.
- Call the Transaction Identifier Converter's <u>Convert TIP Transaction Identifier to Transaction</u>
 Identifier operation with the following argument:
 - The provided superior's transaction identifier.
- Attempt to find a transaction object in the transaction table referenced by the core transaction manager facet that meets the following condition: <12>
 - Transaction Identifier is set to the return value from the Transaction Identifier Converter's Convert TIP Transaction Identifier to Transaction Identifier operation.
- If a transaction object is not found, send a NOTPULLED TIP command and terminate the processing of this TIP command.
- Attempt to find a transaction object in the transaction table referenced by the core transaction
 manager facet that has a superior enlistment object whose **Partner Transaction Identifier** field
 is not of the OleTxTipTransactionIdentifier format.
- If a transaction object is found:

- Call the TIP connection manager's TerminateTipConnection operation with the provided TIP connection object. This action does not conform to the [RFC2371] specification.
- Terminate the processing of this event.
- If the value of the Allow PassThrough flag is false and the transaction object has a superior TIP enlistment and no local enlistments, send a NOTPULLED TIP command and terminate the processing of this TIP command.
- Create a new enlistment object with the following values:
 - The TIP connection reference is set to the TIP connection object.
 - The transaction object reference is set to the transaction object.
 - The Partner Transaction Identifier field is set to the provided subordinate's transaction identifier.
 - Set the TIP connection object's Enlistment field to the enlistment object.
 - Signal the Create Subordinate Enlistment event on the core transaction manager facet with the following argument:
 - The TIP connection object's enlistment object.
- Set the TIP connection object's state field to Enlisted.
- Send a PULLED TIP command.

3.2.5.8 Receiving PUSHED TIP Command

This event MUST be signaled with the following argument:

subordinate's transaction identifier

When the TIP superior transaction manager facet (section $\underline{1.3.1.2.1}$) receives a PUSHED TIP command, it MUST perform the following actions:

- Test whether the receiving TIP connection object meets the following conditions:
 - The Connection Type field is set to Primary.
 - The **State** field is set to Idle Push.
- If the receiving TIP connection does not satisfy the conditions, signal the <u>Invalid TIP Command</u> <u>Event (section 3.4.7.1)</u> and terminate the processing of this TIP command.
- If the provided subordinate's transaction identifier does not have the <u>OleTxTipTransactionIdentifier</u> format, as specified in section 2.2:
 - Call the TIP connection manager's HasPartnerTransaction operation with the following parameters:
 - The **Partner Transaction Manager Address** field of the enlistment object referenced by the receiving TIP connection object.
 - The provided subordinate's transaction identifier.
 - If this operation returns **true**, notify the higher-layer business logic that the **Push** request failed, signal the Invalid TIP Command Event (section 3.4.7.1), and terminate the processing of this TIP command.

- Signal the Create Subordinate Enlistment event on the core transaction manager facet with the following argument:
 - The enlistment object referenced by the receiving TIP connection.

3.2.5.9 Receiving QUERY TIP Command

This event MUST be signaled with the following argument: *superior's transaction identifier*.

When the TIP superior transaction manager facet (section $\underline{1.3.1.2.1}$) receives a QUERY TIP command, it MUST perform the following actions:

- If the value of the Allow Network Transactions flag or the Allow Outbound Transactions flag
 is false:
 - Call the TIP connection manager's <u>TerminateTipConnection operation</u> with the following argument:
 - The provided <u>TIP connection object</u>.
 - Terminate the processing of this TIP command.
- Test whether the receiving TIP connection object meets the following conditions:
 - The Connection Type field is set to Secondary.
 - The **State** field is set to Idle.
- If the receiving TIP connection does not satisfy the conditions, signal the <u>Invalid TIP Command</u> Event (section 3.4.7.1) and terminate the processing of this TIP command.
- Call the Transaction Identifier Converter's <u>Convert TIP Transaction Identifier to Transaction</u> <u>Identifier operation</u> with the following argument:
 - The provided *superior's transaction identifier*.
- Attempt to find a transaction object in the transaction table of the core transaction manager facet that meets the following condition:
 - Transaction Identifier is set to the return value from Transaction Identifier Converter's Convert TIP Transaction Identifier to Transaction Identifier operation.
- If a transaction object is found, send a **QUERIEDEXISTS** TIP command.
- Otherwise, send a **QUERIEDNOTFOUND** TIP command.

3.2.5.10 Receiving READONLY TIP Command

When the TIP superior transaction manager facet (section $\underline{1.3.1.2.1}$) receives a READONLY TIP command, it MUST perform the following actions:

- If the Connection Type field of the receiving <u>TIP connection object</u> is not set to Primary, signal the <u>Invalid TIP Command Event (section 3.4.7.1)</u> and terminate the processing of this TIP command.
- If the TIP connection object's **State** field is not set to Enlisted Prepare, signal the Invalid TIP Command Event (section 3.4.7.1) and terminate the processing of this TIP command.
- Signal the **Enlistment Phase One Complete** ([MS-DTCO] section 3.2.7.16) event on the core transaction manager facet with the following arguments:

- The enlistment object referenced by the receiving TIP connection object.
- The <u>Phase One</u> outcome set to **Read Only**.
- Set the State field of the receiving TIP connection object to Idle.

3.2.5.11 Receiving RECONNECTED TIP Command

When the TIP superior transaction manager facet (section $\underline{1.3.1.2.1}$) receives a RECONNECTED TIP command object, it MUST perform the following actions:

- Test whether the receiving <u>TIP connection object</u> meets the following conditions:
 - The Connection Type field is set to Primary.
 - The State field is set to Idle Reconnect.
- If the receiving TIP connection does not satisfy the conditions, signal the <u>Invalid TIP Command Event (section 3.4.7.1)</u> and terminate the processing of this TIP command.
- Set the TIP connection object's State field to Prepared Commit.
- Send a COMMIT TIP command.

3.2.5.12 Receiving ERROR TIP Command

When the TIP superior transaction manager facet (section 1.3.1.2.1) receives an ERROR TIP command object, it MUST perform the following actions:

- If the **Connection Type** field of the receiving <u>TIP connection object</u> is set to Primary:
 - Reset the **TIP Connection** field of the enlistment object referenced by the receiving TIP connection object.
 - Call the TIP connection manager's TerminateTipConnection operation with the TIP connection object as the parameter.
 - Signal the Process Error event with the following argument:
 - The receiving TIP connection object.
- Otherwise, if the Connection Type field of the receiving TIP connection object is set to Secondary:
 - Set the **State** field of the receiving TIP connection object to Error.

3.2.6 Timer Events

None.

3.2.7 Other Local Events

3.2.7.1 Invalid TIP Command Event

This event overrides the event with the same name specified in section 3.1. It is used by the TIP superior transaction manager facet (section 1.3.1.2.1).

This event is triggered with the following argument:

A <u>TIP connection object</u>.

When this event is signaled, it MUST perform the following actions:

- Send an ERROR TIP command.
- If the Connection Type field of the receiving TIP connection object is set to Primary:
 - Call the TIP connection manager's TerminateTipConnection operation with the following argument:
 - The provided TIP connection object.
 - Signal the <u>Process Error</u> event with the following argument:
 - The provided TIP connection object.
- Otherwise, if the Connection Type field of the receiving TIP connection object is set to Secondary:
 - Set the **State** field of the receiving TIP connection object to Error.

3.2.7.2 Process Error

This event is triggered with the following argument:

A <u>TIP connection object</u>.

If the Process Error event is signaled, the TIP superior transaction manager facet (section $\underline{1.3.1.2.1}$) MUST perform the following actions:

- If the Connection Type field of the provided TIP connection object is set to Primary:
 - If the **State** field of the provided TIP connection object is set to Idle Push:
 - Notify the higher-layer business logic that the Push request failed.
 - Otherwise, if the **State** field of the provided TIP connection object is set to Idle Reconnect:
 - Signal the <u>Begin Commit</u> event on the TIP superior transaction manager facet with the following argument:
 - The connection object's enlistment object.
 - Otherwise, if the **State** field of the provided TIP connection object is set to either Enlisted Prepare or Enlisted Commit:
 - Signal the <u>Phase One Complete</u> event on the core transaction manager facet with the following arguments:
 - The enlistment object referenced by the provided TIP connection object.
 - The Outcome set to Aborted
- Otherwise, if the **State** field of the provided TIP connection object is set to either Enlisted Abort or Prepared Abort:
 - Signal the **Enlistment Rollback Complete** event ([MS-DTCO] section 3.2.7.18) on the core transaction manager facet with the following argument:
 - The enlistment object referenced by the provided TIP connection object.

- Otherwise, if the **State** field of the provided TIP connection object is set to Prepared Commit:
 - Signal the Begin Commit event on the TIP superior transaction manager facet with the following argument:
 - The enlistment object referenced by the provided TIP connection object.

3.2.7.3 Events Signaled by the Core Transaction Manager Facet

3.2.7.3.1 Begin Commit

The Begin Commit event is triggered by the core transaction manager facet with the following argument:

An enlistment object.

If the Begin Commit event is signaled, the TIP superior transaction manager facet (section $\underline{1.3.1.2.1}$) MUST perform the following actions:

- If the <u>TIP connection object</u> referenced by the provided enlistment object is set:
 - Set the **State** field of the TIP connection object referenced by the provided enlistment object to Prepared Commit.
 - Send a COMMIT TIP command.
- Otherwise:
 - Call the TIP connection manager's GetTipConnectionFromAddress operation with the following parameter:
 - The Partner Transaction Manager Address field of the provided enlistment object.
 - If a TIP connection object cannot be obtained:
 - Rerun this event with the same arguments.
- Otherwise:
 - If the value of the Allow Network Transactions flag or the Allow Outbound Transactions flag is false:
 - Call the TIP connection manager's TerminateTipConnection operation with the following argument:
 - The TIP connection object.
 - Terminate the processing of this event.
 - Set the **TIP Connection** field of the provided enlistment object to the TIP connection.
 - Set the enlistment referenced by the TIP connection to be the provided enlistment.
 - Set the State field of the TIP connection to Idle Reconnect.
 - Send a <u>RECONNECT (section 2.2.8)</u> TIP command with the following argument:
 - The enlistment object's Partner Transaction Identifier field.

3.2.7.3.2 Begin Phase One

The Begin Phase One event MUST be signaled by the core transaction manager facet with the following arguments:

- An enlistment object.
- A **single-phase commit** flag. A value of true indicates that a single-phase commit operation SHOULD be performed on the transaction. A value of false indicates that a single-phase commit operation MUST NOT be performed on the transaction.

If the Begin Phase One event is signaled, the TIP superior transaction manager facet (section 1.3.1.2.1) MUST perform the following actions:

- If the single-phase commit flag is set to **true**:
 - Set the **State** field of the <u>TIP connection object</u> referenced by the provided enlistment object to Enlisted Commit.
 - Send a COMMIT TIP command.
- Otherwise:
 - Set the **State** field of the TIP connection object referenced by the provided enlistment object to Enlisted Prepare.
 - Send a PREPARE TIP command.

3.2.7.3.3 Begin Rollback

The Begin Rollback event MUST be signaled by the core transaction manager facet with the following argument:

An enlistment object.

If the Begin Rollback event is signaled, the TIP superior transaction manager facet (section $\underline{1.3.1.2.1}$) MUST perform the following actions:

- If the **State** field of the <u>TIP connection object</u> referenced by the provided enlistment object is set to Enlisted:
 - Set the **State** field of the TIP connection object referenced by the provided enlistment object to Enlisted Abort.
- Otherwise, if the **State** field of the TIP connection object referenced by the provided enlistment object is set to Prepared:
 - Set the **State** field of the TIP connection object referenced by the provided enlistment object to Prepared Abort.
- Send an ABORT TIP command.

3.2.7.3.4 Create Subordinate Enlistment Failure

The Create Subordinate Enlistment Failure event MUST be signaled by the core transaction manager facet with the following arguments:

- An enlistment object.
- A failure reason.

If the Create Subordinate Enlistment Failure event is signaled, the TIP superior transaction manager facet (section $\underline{1.3.1.2.1}$) MUST perform the following actions:

- Test whether the <u>TIP connection object</u> referenced by the provided enlistment object meets the following conditions:
 - The **Connection Type** field is set to Primary.
 - The **State** field is set to Idle Push.
- If the TIP connection object referenced by the provided enlistment object satisfies both the conditions:
 - Notify the higher-layer business logic that the Push request failed.
 - Send an ABORTED TIP command. This action does not conform to the [RFC2371] specification.
 - Reset the TIP connection object referenced by the enlistment object referenced by the provided TIP connection object.
 - Call the TIP connection manager's TerminateTipConnection operation with the following argument:
 - The provided TIP connection object.
 - Signal the <u>Process Error</u> event with the following argument:
 - The TIP connection object referenced by the provided enlistment object.
- Otherwise, if the Connection Type field of the TIP connection object referenced by the provided enlistment object is set to Secondary:
 - Send a NOTPULLED TIP command.

3.2.7.3.5 Create Subordinate Enlistment Success

This event MUST be signaled by the core transaction manager facet with the following argument:

An enlistment object.

If the Create Subordinate Enlistment Success event is signaled, the TIP superior transaction manager facet (section 1.3.1.2.1) MUST perform the following actions:

- Test whether the <u>TIP connection object</u> referenced by the provided enlistment object meets the following conditions:
 - The Connection Type field is set to Primary.
 - The State field is set to Idle Push.
- If the TIP connection object referenced by the provided enlistment object satisfies the conditions:
 - Notify the higher-layer business logic that the Push request succeeded.
- Otherwise, if the **Connection Type** field of the TIP connection object referenced by the provided enlistment object is set to Secondary:
 - Send a **PULLED** TIP command.
 - Set the **Connection Type** field of the TIP connection object referenced by the provided enlistment object to Primary.
- Set the **State** field of the TIP connection object referenced by the provided enlistment object to Enlisted.

3.2.7.4 Transport Events

3.2.7.4.1 Transport Connection Down

This event overrides the event with the same name in section 3.1.7.2.2.

This event is triggered with the following argument:

- A <u>TIP connection object</u>.
- If the Transport Connection Down event is signaled, the TIP superior transaction manager facet (section 1.3.1.2.1) MUST perform the following actions:
 - Call the TIP connection manager's <u>TerminateTipConnection operation</u> with the following argument:
 - The provided TIP connection object.
 - Signal the <u>Process Error</u> event with the following argument:
 - The provided TIP connection object.

3.3 TIP Subordinate Transaction Manager Facet Details

This section contains protocol details that relate to the <u>TIP subordinate transaction manager facet</u> protocol role.

3.3.1 Abstract Data Model

This section describes a conceptual model of possible data organization that an implementation maintains to participate in this protocol. The described organization is provided to facilitate the explanation of how the protocol behaves. This document does not mandate that implementations adhere to this model as long as their external behavior is consistent with that described in this document.

Note that the abstract data model can be implemented in a variety of ways. This protocol does not prescribe or advocate any specific implementation technique.

The TIP subordinate transaction manager facet MUST extend the definition of the **State** field of the TIP connection object as specified in section 3.1.1.2 to include the following values:

- **State**: An enumeration that indicates what state the TIP connection is in. This field MUST be set to one of the values in the extended enumeration. The following are the extension values:
 - Idle Pull: The TIP connection is waiting for a reply to a <u>PULL</u> TIP command sent while in the Idle state.
 - Idle Query: The TIP connection is waiting for a reply to a QUERY TIP command sent in the Idle state.
 - Enlisted: The TIP connection is associated with a transaction object and will receive TIP commands from its partner transaction manager regarding the Transaction's Outcome.
 - Enlisted Prepare: The TIP connection is processing the PREPARE TIP command received while in the Enlisted state.
 - Enlisted Commit: The TIP connection is processing the **COMMIT** TIP command received while in the Enlisted state.
 - Prepared: The transaction associated with the TIP connection has completed Phase 1.

 Aborted: The TIP connection will send the ABORTED TIP command, because the associated transaction has been unilaterally aborted.

3.3.1.1 TIP Subordinate Transaction Manager Facet State Transition Table

The following table summarizes the state transitions that are legal to the protocol as seen by the TIP subordinate transaction manager facet (section 1.3.1.2.2). The states are the TIP connection states. The table omits the following transitions:

- In every state, the TIP subordinate transaction manager facet, acting as a Primary, is allowed to send an **ERROR** TIP command, which changes the state to **Error**.
- In every state, the TIP subordinate transaction manager facet, acting as a Secondary, may receive an ERROR TIP command, which changes the state to Error.

The following events trigger a state transition:

- A TIP request is sent to the partner transaction manager.
- A TIP reply is received from the partner transaction manager.
- A TIP reply is sent to the partner transaction manager in response to a TIP request.

The "<TIP command A> received/<TIP response B> sent" syntax in the table indicates that the facet received <TIP command A> and responded to it with <TIP response B>. The state changes from <current state> to the <next state> when <TIP response B> is sent to the partner transaction manager.

Current state	Event	Next state
Idle	PULL sent.	Idle Pull
Idle Pull	PULLED received.	Enlisted
Idle Pull	NOTPULLED received.	Idle
Idle Pull	ERROR received.	Error
Idle	PUSH received/PUSHED sent.	Enlisted
Idle	PUSH received/ALREADYPUSHED sent.	Idle
Idle	PUSH received/NOTPUSHED sent.	Idle
Idle	PUSH received/ERROR sent.	Error
Idle	QUERY sent.	Idle Query
Idle Query	QUERIEDEXISTS received.	Idle
Idle Query	QUERIEDNOTFOUND received.	Idle
Idle Query	ERROR received.	Error
Idle	RECONNECT received/RECONNECTED sent.	Prepared
Idle	RECONNECT received/NOTRECONNECTED sent.	Idle
Idle	RECONNECT received/ERROR sent.	Error
Enlisted	ABORT received/ABORTED sent.	Idle

Current state	Event	Next state
Enlisted	ABORT received/ERROR sent.	Error
Enlisted	COMMIT received/ABORTED sent.	Idle
Enlisted	COMMIT received/COMMITTED sent.	Idle
Enlisted	COMMIT received/ERROR sent.	Error
Enlisted	PREPARE received/PREPARED sent.	Prepared
Enlisted	PREPARE received/ABORTED sent.	Idle
Enlisted	PREPARE received/READONLY sent.	Idle
Enlisted	PREPARE received/ERROR sent.	Error
Enlisted	PREPARE received/ERROR sent.	Error
Enlisted	Unilaterally ABORTED event signaled.	Aborted
Prepared	ABORT received/ABORTED sent.	Idle
Prepared	ABORT received/ERROR sent.	Error
Prepared	COMMIT received/COMMITTED sent.	Idle
Prepared	COMMIT received/ERROR sent.	Error
Aborted	ABORT received/ABORTED sent.	Idle
Aborted	COMMIT received/ABORTED sent.	Idle
Aborted	PREPARE received/ABORTED sent.	Idle

3.3.2 Timers

3.3.2.1 Query Timer

The query timer MUST be started whenever recovery work is performed for an <u>In Doubt Transaction</u>, as specified by the processing of the Receiving **QUERIEDEXISTS** TIP command and <u>Process Error</u> events.

The query timer MUST be canceled by the processing of the Receiving <u>RECONNECT</u> TIP command and by the processing of the <u>Query Timer Expired event</u>.

The value of the timer is set to an implementation-specific value. <13>

When the timer is initialized, the TIP subordinate transaction manager facet (section 1.3.1.2.2) MUST provide an enlistment object to associate with the timer.

When the timer expires, the Query Timer Expired event is signaled.

3.3.3 Initialization

The TIP subordinate transaction manager facet (section $\underline{1.3.1.2.2}$) MUST perform all initialization as specified in section $\underline{3.1.3}$.

The enlistment objects that are created by the TIP subordinate transaction manager facet MUST initialize the Name and Identifier properties as specified in [MS-DTCO] section 3.8.1. The Transaction manager facet of the enlistment object is set to the TIP subordinate transaction manager facet.

3.3.4 Higher-Layer Triggered Events

3.3.4.1 Pull Transaction

The Pull Transaction event MUST be signaled by the higher-layer business logic with the following arguments:

- Partner transaction manager address.
- Superior's Transaction Identifier. See [RFC2371] section 13 for information on this TIP command.

If the Pull Transaction event is signaled, the <u>TIP subordinate transaction manager facet</u> MUST perform the following actions:

- If the provided Superior's Transaction Identifier does not have the OleTxTipTransactionIdentifier format:
 - Call the TIP connection manager's <u>HasPartnerTransaction operation</u> with the following arguments:
 - The provided partner transaction manager address.
 - The provided **Superior Transaction Identifier**.
 - If HasPartnerTransaction returns true, the Pull has already been completed, so notify the higher-layer business logic that the Pull request was completed successfully and terminate the processing of this event.
- Otherwise:
 - Create a new transaction object with a new GUID as an identifier.
 - Create a new enlistment object with the following values:
 - The transaction field is set to the created transaction object.
 - The Partner Transaction Manager Address field is set to the provided partner transaction manager address.
 - The Partner Transaction Identifier is set to the provided Superior Transaction Identifier.
 - Signal the Create Superior Enlistment event ([MS-DTCO] section 3.2.7.12) on the core transaction manager facet with the following argument:
 - The new enlistment object.

3.3.5 Message Processing Events and Sequencing Rules

This section describes how each received TIP command is processed. Each of these events is signaled with a TIP command object as an input argument.

3.3.5.1 Receiving ABORT TIP Command

When the TIP subordinate transaction manager facet (section 1.3.1.2.2) receives an ABORT TIP command, it MUST perform the following actions:

- If the **Connection Type** field of the receiving TIP connection object is not set to Secondary, signal the <u>Invalid TIP Command event (section 3.3.7.1)</u> and terminate the processing of this event.
- If the State field of the receiving TIP connection object is not set to either Aborted, Enlisted, or Prepared, signal the Invalid TIP Command event (section 3.3.7.1) and terminate the processing of this event.
- If the State field of the receiving TIP connection object is set to Aborted:
 - Set the **State** field of the TIP connection object referenced by the provided enlistment to Idle.
 - Send an **ABORTED** TIP command.
- Otherwise:
 - Signal the Begin Rollback ([MS-DTCO] section 3.2.7.6) event on the core transaction manager facet with the following argument:
 - The transaction object referenced by the enlistment object referenced by the receiving TIP connection object.

3.3.5.2 Receiving COMMIT TIP Command

When the TIP subordinate transaction manager facet (section 1.3.1.2.2) receives a COMMIT TIP command, it MUST perform the following actions:

- If the **Connection Type** field of the receiving TIP connection object is not set to Secondary, signal the <u>Invalid TIP Command Event</u> (section 3.3.7.1) and terminate the processing of this event.
- If the State field of the receiving TIP connection object is not set to either Aborted, Enlisted, or Prepared, signal the Invalid TIP Command Event (section 3.3.7.1) and terminate the processing of this event.
- If the State field of the receiving TIP connection object is set to Enlisted:
 - Set the State field of the receiving TIP connection object to Enlisted Commit.
 - Signal the Begin Phase Zero ([MS-DTCO] section 3.2.7.5) event on the core transaction manager facet with the following argument:
 - The transaction object referenced by the enlistment object referenced by the receiving TIP connection object.
- Otherwise, if the State field of the receiving TIP connection object is set to Prepared:
 - Signal the Begin Commit ([MS-DTCO] section 3.2.7.2) event on the core transaction manager facet with the following argument:
 - The transaction object referenced by the enlistment object referenced by the receiving TIP connection object.
- Otherwise:
 - Set the **State** field of the TIP connection object referenced by the provided enlistment to Idle.
 - Send an ABORTED TIP command.

3.3.5.3 Receiving NOTPULLED TIP Command

When the TIP subordinate transaction manager facet (section 1.3.1.2.2) receives a NOTPULLED TIP command, it MUST perform the following actions:

- Test whether the receiving TIP connection object meets any of the following conditions:
 - The **State** field of the receiving TIP connection object is not set to Idle Pull.
 - The **Connection Type** field of the receiving TIP connection object is not set to Primary.
- If the receiving TIP connection satisfies any of the conditions, signal the <u>Invalid TIP Command Event</u> (section 3.3.7.1) and terminate the processing of this event.
- Notify the higher-layer business logic that the Pull request failed.
- Set the State field of the receiving <u>TIP connection object</u> to Idle.
- Signal the Begin Rollback ([MS-DTCO] section 3.2.7.6) event on the core transaction manager facet with the following argument:
 - The transaction object referenced by the enlistment object referenced by the receiving TIP connection object.

3.3.5.4 Receiving PREPARE TIP Command

When the TIP subordinate transaction manager facet (section $\underline{1.3.1.2.2}$) receives a PREPARE TIP command, it MUST perform the following actions:

- If the **Connection Type** field of the receiving TIP connection object is not set to Secondary, signal the <u>Invalid TIP Command Event (section 3.3.7.1)</u> and terminate the processing of this event.
- If the **State** field of the receiving TIP connection object is not set to either Aborted or Enlisted, signal the Invalid TIP Command Event (section 3.3.7.1) and terminate the processing of this event.
- If the State field of the receiving TIP connection object is set to Enlisted:
 - Set the **State** field of the receiving TIP connection object to Enlisted Prepare.
 - Signal the Begin Phase Zero ([MS-DTCO] section 3.2.7.5) event on the core transaction manager facet with the following argument:
 - The transaction object referenced by the enlistment object referenced by the receiving TIP connection object.
- Otherwise:
 - Set the **State** field of the TIP connection object referenced by the provided enlistment to Idle.
 - Send an ABORTED TIP command.

3.3.5.5 Receiving PULLED TIP Command

When the TIP subordinate transaction manager facet (section $\underline{1.3.1.2.2}$) receives a PULLED TIP command, it MUST perform the following actions:

- Test whether the receiving TIP connection object meets any of the following conditions:
 - The **State** field of the receiving TIP connection object is not set to Idle Pull.

- The **Connection Type** field of the receiving TIP connection object is not set to Primary.
- If the receiving TIP connection satisfies any of the conditions, signal the <u>Invalid TIP Command Event (section 3.3.7.1)</u> and terminate the processing of this event.
- Set the Connection Type field of the receiving TIP connection object to Secondary.
- Set the State field of the receiving TIP connection object to Enlisted.
- Notify the higher-layer business logic that the Pull request succeeded.

3.3.5.6 Receiving PUSH TIP Command

The PUSH TIP command MUST be received with the following argument:

superior's transaction identifier.

When the TIP subordinate transaction manager facet (section $\underline{1.3.1.2.2}$) receives a PUSH TIP command, it MUST perform the following actions:

- If the value of the Allow Network Transactions flag or the Allow Inbound Transactions flag is false:
 - Call the TIP connection manager's <u>TerminateTipConnection operation</u> with the following argument:
 - The provided TIP connection object.
 - Terminate the processing of this TIP command.
- Test whether the receiving TIP connection object meets any of the following conditions:
 - The **State** field of the receiving TIP connection object is not set to Idle.
 - The Connection Type field of the receiving TIP connection object is not set to Secondary.
- If the receiving TIP connection satisfies any of the conditions, signal the <u>Invalid TIP Command</u> <u>Event (section 3.3.7.1)</u> and terminate the processing of this event.
- If the **Partner Transaction Manager Address** field of the receiving TIP connection object is not set, send a **NOTPUSHED** TIP command. This action does not conform to the [RFC2371] specification.
- Call the TIP connection manager's <u>HasPartnerTransaction operation</u> with the following arguments:
 - The Partner Transaction Manager Address field of the enlistment object referenced by the receiving TIP connection object.
 - The provided <superior's transaction identifier>.
- If the HasPartnerTransaction returns true:
 - Send an ALREADYPUSHED (section 2.2.1) TIP command with the following argument:
 - The **Transaction Identifier** field of the transaction object referenced by the enlistment object.
 - Terminate the processing for this TIP command.
- Create a new transaction object with the following value:
 - The Transaction Identifier field is set to a new GUID value.

- Create a new enlistment object with the following values:
 - The TIP connection object is set to the receiving TIP connection object.
 - The **Partner Transaction Identifier** field is set to the provided *superior's transaction identifier*.
 - The Partner Transaction Manager Address field is set to the Partner Transaction Manager Address field of the receiving TIP connection object.
 - The transaction object reference is set to new transaction object.
- Set the enlistment reference of the receiving TIP connection object to the new enlistment object.
- Signal the Create Superior Enlistment event ([MS-DTCO] section 3.2.7.12) on the core transaction manager facet with the following argument:
 - The enlistment object referenced by the receiving TIP connection object.

3.3.5.7 Receiving QUERIEDEXISTS TIP Command

When the TIP subordinate transaction manager facet (section $\underline{1.3.1.2.2}$) receives a QUERIEDEXISTS TIP command, it MUST perform the following actions:

- Test whether the receiving TIP connection object meets any of the following conditions:
 - The **State** field of the receiving TIP connection object is not set to Idle Query.
 - The **Connection Type** field of the receiving TIP connection object is not set to Primary.
- If the receiving TIP connection satisfies any of the conditions, signal the <u>Invalid TIP Command Event (section 3.3.7.1)</u> and terminate the processing of this event.
- Create a query timer (section 3.3.2.1) with the following arguments:
 - The enlistment object referenced by the receiving TIP connection object.
 - An implementation-specific timer value.
- Set the **State** field of the receiving TIP connection object to Idle.
- Call the TIP connection manager's <u>FreeTipConnection operation</u> with the following argument:
 - The provided TIP connection object.

3.3.5.8 Receiving QUERIEDNOTFOUND TIP Command

When the TIP subordinate transaction manager facet (section $\underline{1.3.1.2.2}$) receives a QUERIEDNOTFOUND TIP command, it MUST perform the following actions:

- Test whether the receiving TIP connection object meets any of the following conditions:
 - The **State** field of the receiving TIP connection object is not set to Idle Query.
 - The **Connection Type** field of the receiving TIP connection object is not set to Primary.
- If the receiving TIP connection satisfies any of the conditions, signal the <u>Invalid TIP Command Event (section 3.3.7.1)</u> and terminate the processing of this event.
- Set the **State** field of the receiving <u>TIP connection object</u> to Idle.

- Signal the Begin Rollback ([MS-DTCO] section 3.2.7.6) event on the core transaction manager facet with the following argument:
 - The transaction object referenced by the enlistment object referenced by the receiving TIP connection object.
- Call the TIP connection manager's <u>FreeTipConnection operation</u> with the following argument:
 - The provided TIP connection object.

3.3.5.9 Receiving RECONNECT TIP Command

The RECONNECT TIP command MUST be received with the following argument:

subordinate's transaction identifier.

When the TIP subordinate transaction manager facet (section $\underline{1.3.1.2.2}$) receives a RECONNECT TIP command, it MUST perform the following actions:

- If the value of the Allow Network Transactions flag or the Allow Inbound Transactions flag
 is false:
 - Call the TIP connection manager's <u>TerminateTipConnection operation</u> with the following argument:
 - The provided TIP connection object.
 - Terminate the processing of this TIP command.
- Test whether the receiving TIP connection object meets any of the following conditions:
 - The **State** field of the receiving TIP connection object is not set to Idle.
 - The Connection Type field of the receiving TIP connection object is not set to Secondary.
- If the receiving TIP connection satisfies any of the conditions, signal the <u>Invalid TIP Command</u> event (section 3.3.7.1) and terminate the processing of this event.
- Test the transaction table to see if there is transaction object that meets the following conditions:
 - Its **Transaction Identifier** field is set to the provided *subordinate's transaction identifier*.
 - Its Superior Enlistment field contains an enlistment object whose TIP Connection field contains a TIP connection object whose Partner Transaction Manager Address field is set to the partner transaction manager address of the receiving TIP connection object.
- If these conditions are not met, signal the Invalid TIP Command event (section 3.3.7.1) and terminate the processing of this event.
- The **TIP Connection** field of the enlistment object referenced by the **Superior Enlistment** field of this transaction object indicates whether this TIP subordinate transaction manager facet is awaiting the reply for a <u>QUERY</u> TIP command for the same transaction. Wait until this field is not set before continuing the processing of this event.
- Call the Transaction Identifier Converter's <u>Convert TIP Transaction Identifier to Transaction</u>
 Identifier operation with the following argument:
 - subordinate's transaction identifier.

- Attempt to find the Transaction Identifier returned from the Transaction Identifier Converter's Convert TIP Transaction Identifier to Transaction Identifier operation in the Transaction table of the core transaction manager facet.
- If a transaction object is not found:
 - Send a NOTRECONNECTED TIP command.
- Otherwise:
 - If the Partner Transaction Manager Address field of the Superior Enlistment referenced by the transaction object is not set to Partner Transaction Manager Address field of the TIP connection object:
 - Send a NOTRECONNECTED TIP command.
- Otherwise:
 - Test whether the following conditions are all true, which indicates that there is an outstanding QUERY TIP command that this TIP subordinate transaction manager facet sent for this transaction:
 - The **State** field of the receiving TIP connection is set to Idle Query.
 - The TIP connection object of the Superior Enlistment referenced by the transaction object is set.
 - If the preceding conditions are all true:
 - Wait for the TIP connection object referenced by the Superior Enlistment referenced by the transaction object to be reset when a response to the QUERY TIP command is received.
 - Otherwise:
 - Cancel the query timer (section <u>3.3.2.1</u>) associated with the **Superior Enlistment** referenced by the transaction object, if started.
 - Reset the TIP connection object referenced by the **Superior Enlistment** referenced by the transaction object.
 - Set the TIP Connection field of the **Superior Enlistment** object of the transaction object to the receiving TIP connection object.
 - Send a RECONNECTED TIP command.
 - Set the **State** field of the receiving TIP connection object to Prepared.

3.3.5.10 Receiving ERROR TIP Command

When the TIP subordinate transaction manager facet (section $\frac{1.3.1.2.2}{1.3.1.2.2}$) receives an ERROR TIP command, it MUST perform the following actions:

- If the **Connection Type** field of the receiving TIP connection object is set to Primary:
 - Reset the **TIP Connection** field of the enlistment object referenced by the receiving TIP connection object.
 - Call the TIP connection manager's <u>FreeTipConnection</u> operation with the following argument:
 - The receiving TIP connection object.

- Signal the Process Error event with the following argument:
 - The receiving TIP connection object.

3.3.6 Timer Events

3.3.6.1 Query Timer Expired Event

The Query Timer Expired event MUST be signaled with the following argument:

An enlistment object.

If the Query Timer Expired event is signaled, the TIP subordinate transaction manager facet (section 1.3.1.2.2) MUST perform the following action:

Signal the <u>Recover In Doubt Transaction event</u> with the provided enlistment object.

3.3.7 Other Local Events

A TIP subordinate transaction manager facet (section $\underline{1.3.1.2.2}$) MUST be prepared to process the local events specified in the following sections.

3.3.7.1 Invalid TIP Command Event

This event overrides the event with the same name in section 3.1.7.1. It is used by the TIP subordinate transaction manager facet (section 1.3.1.2.2).

This event is triggered with the following argument:

A TIP connection object.

If the Invalid TIP Command event is signaled, the TIP subordinate transaction manager facet MUST perform the following actions:

- Send an ERROR TIP command.
- If the Connection Type field of the receiving TIP connection object is set to Primary:
 - Call the TIP connection manager's <u>TerminateTipConnection operation</u> with the following argument:
 - The provided TIP connection object.
 - Signal the <u>Process Error</u> event with the following argument:
 - The provided TIP connection object.

3.3.7.2 Process Error

The Process Error event MUST be signaled with the following argument:

A TIP connection object.

If the Process Error event is signaled, the TIP subordinate transaction manager facet (section 1.3.1.2.2) MUST perform the following actions:

- If the **Connection Type** field of the provided TIP connection object is set to Primary:
 - If the **State** field of the provided TIP connection object is set to Idle Pull:

- Set the **State** field of the provided TIP connection object to Error.
- Notify the higher-layer business logic that the Pull request failed.
- Signal the <u>Begin Rollback</u> event on the core transaction manager facet with the following argument:
 - The transaction object referenced by the enlistment object referenced by the provided TIP connection object.
- Otherwise, if the State field of the provided TIP connection object is set to Idle Query:
 - Reset the TIP connection referenced by the enlistment object referenced by the provided TIP connection object.
 - Create a query timer (section 3.3.2.1) with the following arguments:
 - The enlistment object referenced by the provided TIP connection object.
 - An implementation-specific timer value.
- Otherwise, if the Connection Type field of the provided TIP connection object is set to Secondary:
 - If the **State** field of the provided TIP connection object is set to either Initial or Idle or Initial Identify:
 - Set the **State** field of the provided TIP connection object to Error.
 - Otherwise, if the **State** field of the provided TIP connection object is set to Enlisted:
 - Set the **State** field of the provided TIP connection object to Error.
 - Signal the Begin Rollback event on the core transaction manager facet with the following argument:
 - The transaction object referenced by the enlistment object referenced by the provided TIP connection object.
 - Otherwise, if the State field of the provided TIP connection object is set to Prepared:
 - Reset the TIP connection referenced by the enlistment object referenced by the provided TIP connection object.
 - Create a query timer (section 3.3.2.1) with the following arguments:
 - The enlistment object referenced by the provided TIP connection object.
 - An implementation-specific timer value.
 - Otherwise, if the State field of the provided TIP connection object is set to Aborted:
 - Set the **State** field of the provided TIP connection object to Error.

3.3.7.3 Events Signaled by the Core Transaction Manager Facet

3.3.7.3.1 Commit Complete

The Commit Complete event MUST be signaled with the following argument:

An enlistment object.

If the Commit Complete event is signaled, the TIP subordinate transaction manager facet (section 1.3.1.2.2) MUST perform the following actions:

- Set the State field of the TIP connection object referenced by the provided enlistment to Idle.
- Send a COMMITTED TIP command.

3.3.7.3.2 Create Superior Enlistment Success

The Create Superior Enlistment Success event MUST be signaled with the following argument:

An enlistment object.

If the Create Superior Enlistment Success event is signaled, the TIP subordinate transaction manager facet (section 1.3.1.2.2) MUST perform the following actions:

- If the provided enlistment object does not have a TIP connection, a higher-level **Pull** request is pending, so take the following actions:
 - Call the TIP connection manager's <u>GetTipConnectionFromAddress operation</u> with the following parameter:
 - The Partner Transaction Manager Address field of the provided enlistment object.
 - If a TIP connection object cannot be obtained:
 - Notify the higher-layer business logic that the **Pull** request failed.
 - Terminate the processing of this event.
 - If the value of the Allow Network Transactions flag or the Allow Inbound Transactions flag is false:
 - Call the TIP connection manager's <u>TerminateTipConnection operation</u> with the following argument:
 - The TIP connection object referenced by the provided enlistment object.
 - Notify the higher-layer business logic that the Pull request failed.
 - Terminate the processing of this event.
 - Send a PULL TIP command.
 - Set the State field of the TIP connection object referenced by the provided enlistment to Idle Pull.
- Otherwise, a remote Push message is pending, so take the following action:
 - Send a <u>PUSHED</u> (section 2.2.6) TIP command with the following argument:
 - The **Transaction Identifier** field of the transaction object referenced by the provided enlistment object.
 - Set the State field of the TIP connection object referenced by the provided enlistment to Enlisted.

3.3.7.3.3 Create Superior Enlistment Failure

The Create Superior Enlistment Failure event MUST be signaled with the following arguments:

An enlistment object.

A failure reason.

If the Create Superior Enlistment Failure event is signaled, the TIP subordinate transaction manager facet (section 1.3.1.2.2) MUST perform the following actions:

- If the provided enlistment object does not have a TIP connection, a higher-level **Pull** request is pending, so take the following action:
 - Notify the higher-layer business logic that the **Pull** request failed.
- Otherwise, a remote Push message is pending, so take the following action:
 - Send a NOTPUSHED TIP command.

3.3.7.3.4 Phase Zero Complete

The Phase Zero Complete event MUST be signaled with the following arguments:

- An enlistment object.
- An outcome value. This value MUST be set to one of the following values:
 - Success
 - Failure

If the Phase Zero Complete event is signaled, the TIP subordinate transaction manager facet (section 1.3.1.2.2) MUST perform the following actions:

- If the provided outcome is Failure:
 - Send an ABORTED TIP command.
 - Set the **State** field of the TIP connection object referenced by the provided Enlistment to Idle.
- Otherwise:
 - If the **State** field of the TIP connection object referenced by the provided enlistment is set to Enlisted Prepare:
 - Signal the Begin Phase One ([MS-DTCO] section 3.2.7.4) event on the core transaction manager facet with the following arguments:
 - The transaction object referenced by the provided enlistment object.
 - A Single-Phase value set to False.
 - If the State field of the TIP connection object referenced by the provided enlistment is set to Enlisted Commit:
 - Signal the Begin Phase One ([MS-DTCO] section 3.2.7.4) event on the core transaction manager facet with the following arguments:
 - The transaction object referenced by the provided enlistment object.
 - A Single-Phase value set to **True**.

3.3.7.3.5 Phase One Complete

The Phase One Complete event MUST be signaled with the following arguments:

An enlistment object.

- A value indicating the outcome of <u>Phase One</u>. This value MUST be set to one of the following values:
 - Read-Only
 - Prepared
 - Committed
 - Aborted
 - In Doubt

If the Phase One Complete event is signaled, the TIP subordinate transaction manager facet (section 1.3.1.2.2) MUST perform the following actions:

- If the provided outcome is In Doubt:
 - Call the TIP connection manager's <u>TerminateTipConnection operation</u> with the following argument:
 - The provided TIP connection object.
- Otherwise:
 - If the provided outcome is Committed:
 - Set the **State** field of the TIP connection object referenced by the provided Enlistment to Idle.
 - Send a COMMITTED TIP command.
 - If the provided outcome is Aborted:
 - Set the **State** field of the TIP connection object referenced by the provided Enlistment to Idle.
 - Send an ABORTED TIP command.
 - If the provided outcome is Read-Only:
 - Set the **State** field of the TIP connection object referenced by the provided Enlistment to Idle.
 - Send a READONLY TIP command.
 - If the provided outcome is Prepared:
 - Set the **State** field of the TIP connection object referenced by the provided Enlistment to Prepared.
 - Send a PREPARED TIP command.

3.3.7.3.6 Recover In Doubt Transaction

The Recover In Doubt Transaction event MUST be signaled with the following argument:

An enlistment object.

If the Recover In Doubt Transaction event is signaled, the TIP subordinate transaction manager facet (section 1.3.1.2.2) MUST perform the following actions:

- Cancel the query timer (section 3.3.2.1) associated with the provided enlistment object.
- Call the TIP connection manager's <u>GetTipConnectionFromAddress operation</u> with the following parameter:
 - The Partner Transaction Manager Address field of the provided enlistment object.
- If a TIP connection object cannot be obtained:
 - Create a guery timer with the following arguments:
 - The provided enlistment object.
 - An implementation-specific timer value.
- Otherwise:
 - If the value of the **Allow Network Transactions** flag or the **Allow Inbound Transactions** flag is false:
 - Call the TIP connection manager's <u>TerminateTipConnection operation</u> with the following argument:
 - The provided TIP connection object.
 - Terminate the processing of this TIP command.
 - Set the TIP Connection field of the provided enlistment object to the TIP connection.
 - Set the enlistment referenced by the TIP connection to be the provided enlistment.
 - Set the State of the TIP connection object to Idle.
 - Send a <u>OUERY</u> TIP command with the following argument:
 - The Partner Transaction Identifier field of the enlistment object referenced by the TIP connection object.
 - Set the **State** of the TIP connection object to Idle Query.

3.3.7.3.7 Rollback Complete

The Rollback Complete event MUST be signaled with the following argument:

An enlistment object.

If the Rollback Complete event is signaled, the TIP subordinate transaction manager facet (section 1.3.1.2.2) MUST perform the following actions:

- If the State field of the TIP connection object referenced by the provided enlistment is set to Idle:
 - If the TIP connection object referenced by the provided enlistment object is set:
 - Call the TIP connection manager's <u>FreeTipConnection</u> operation with the following argument:
 - The TIP connection object referenced by the provided enlistment object.
- If the **State** field of the TIP connection object referenced by the provided enlistment is set to either Enlisted or Prepared:
 - Set the **State** field of the TIP connection object referenced by the provided enlistment to Idle.

Send an ABORTED TIP command.

3.3.7.3.8 Unilaterally Aborted

The Unilaterally Aborted event MUST be signaled with the following argument:

An enlistment object.

If the Unilaterally Aborted event is signaled, the TIP subordinate transaction manager facet (section 1.3.1.2.2) MUST perform the following actions:

- If the **State** field of the TIP connection object referenced by the provided enlistment is set to Enlisted:
 - Set the State field of the TIP connection object referenced by the provided enlistment to Aborted.

3.3.7.4 Transport Events

3.3.7.4.1 Transport Connection Down

This event overrides the event with the same name as specified in section 3.1.7.2.2.

The Transport Connection Down event MUST be signaled with the following argument:

A TIP connection object.

If the Transport Connection Down event is signaled, the TIP subordinate transaction manager facet (section 1.3.1.2.2) MUST perform the following actions:

- Call the TIP connection manager's <u>TerminateTipConnection operation</u> with the following argument:
 - The provided TIP connection object.
- Signal the <u>Process Error</u> event with the following argument:
 - The provided TIP connection object.

3.4 TIP Transaction Manager Communicating with an Application Facet Details

This section contains protocol details that relate to the TIP transaction manager communicating with an application facet (section 1.3.1.2.3) protocol role.

3.4.1 Abstract Data Model

This section describes a conceptual model of possible data organization that an implementation maintains to participate in this protocol. The described organization is provided to facilitate the explanation of how the protocol behaves. This document does not mandate that implementations adhere to this model as long as their external behavior is consistent with that described in this document.

Note that the abstract data model can be implemented in a variety of ways. This protocol does not prescribe or advocate any specific implementation technique.

The TIP transaction manager communicating with an application facet (section $\underline{1.3.1.2.3}$) MUST extend the definition of the **State** field of the TIP connection object as specified in section $\underline{3.1.1.1}$ to include the following values:

- **State**: An enumeration that indicates what state the TIP connection is in. This field MUST be set to one of the values in the extended enumeration. The following are the extension values:
 - Begun: The TIP connection is associated with an active transaction.
 - Aborted: The TIP connection sends an **ABORTED** TIP command because the associated transaction has been unilaterally aborted.

3.4.1.1 TIP Transaction Manager Communicating with an Application Facet State Transition Table

The following table summarizes the state transitions that are legal to the protocol as seen by the TIP transaction manager communicating with an application facet (section $\underline{1.3.1.2.3}$). The states are the TIP connection states. The table omits the following transitions:

- In every state, the TIP transaction manager communicating with an application facet, acting as a Secondary, may receive an **ERROR** TIP command, which changes the state to Error.
- The state changes when a TIP reply is sent to the partner transaction manager in response to a TIP request.

The "<TIP command A> received/<TIP response B> sent" syntax in the table indicates that the facet received <TIP command A> and decided to respond to it with <TIP response B>. The state changes from <current state> to the <next state> when <TIP response B> is sent to the partner transaction manager.

Current state	Event	Next state
Idle	BEGIN received/BEGUN sent.	Begun
Idle	BEGIN received/NOTBEGUN sent.	Idle
Idle	BEGIN received/ERROR sent.	Error
Begun	COMMIT received/COMMITTED sent.	Idle
Begun	COMMIT received/ABORTED sent.	Idle
Begun	COMMIT received/Error sent.	Error
Begun	ABORT received/ABORTED sent.	Idle
Begun	ABORT received/ERROR sent.	Error
Begun	Unilaterally ABORTED event signaled.	Aborted
Aborted	ABORT received/ABORTED sent.	Idle
Aborted	COMMIT received/ABORTED sent.	Idle

3.4.2 Timers

None.

3.4.3 Initialization

The TIP transaction manager communicating with an application facet (section 1.3.1.2.3) MUST perform all initialization as specified in section 3.1.3.

3.4.4 Higher-Layer Triggered Events

No higher-layer events apply here.

3.4.5 Message Processing Events and Sequencing Rules

This section describes how each received TIP command is processed. Each of these events is signaled with a TIP command object as an input argument.

3.4.5.1 Receiving ABORT TIP Command

When the TIP transaction manager communicating with an application facet (section $\underline{1.3.1.2.3}$) receives an ABORT TIP command, it MUST perform the following actions:

- If the Connection Type field of the receiving TIP connection object is not set to Secondary, signal
 the Invalid TIP Command Event (section 3.4.7.1) and terminate the processing of this TIP
 command.
- If the **State** field of the receiving TIP connection object is not set to either Aborted or Begun, signal the Invalid TIP Command event (section 3.4.7.1) and terminate the processing of this TIP command.
- If the **State** field of the receiving TIP connection object is set to Aborted:
 - Set the **State** field of the TIP connection object referenced by the provided enlistment object to Idle.
 - Send an ABORTED TIP command.
- Otherwise, if the **State** field of the receiving TIP connection object is set to Begun:
 - Signal the Begin Rollback ([MS-DTCO] section 3.2.7.6) event on the core transaction manager facet with the following argument:
 - The transaction object referenced by the enlistment object referenced by the receiving TIP connection object.

3.4.5.2 Receiving BEGIN TIP Command

When the TIP transaction manager communicating with an application facet (section $\underline{1.3.1.2.3}$) receives a BEGIN TIP command, it MUST perform the following actions:

- If the value of the Allow Network Transactions flag or the Allow Inbound Transactions flag is false:
 - Call the TIP connection manager's <u>TerminateTipConnection</u> operation with the following argument:
 - The provided TIP connection object.
 - Terminate the processing of this TIP command.
- Test whether the receiving TIP connection object meets any of the following conditions:
 - The Connection Type field of the receiving TIP connection object is not set to Secondary.
 - The State field of the receiving TIP connection object is not set to Idle.
 - The value of the Allow Begin flag is false.

- If the receiving TIP connection object satisfies any of the conditions, signal the <u>Invalid TIP</u> <u>Command event (section 3.4.7.1)</u> and terminate the processing of this TIP command.
- Create a new transaction object with the following value:
 - The **Transaction Identifier** field is set to a new GUID value.
- Set the transaction object referenced by the enlistment object referenced by the receiving TIP connection object to the new transaction object.
- Signal the Create Transaction ([MS-DTCO] section 3.2.7.13) event on the core transaction manager facet with the following argument:
 - The enlistment object referenced by the receiving TIP connection object.

3.4.5.3 Receiving COMMIT TIP Command

When the TIP transaction manager communicating with an application facet (section 1.3.1.2.3) receives a COMMIT TIP command, it MUST perform the following actions:

- If the **Connection Type** field of the receiving TIP connection object is not set to Secondary, signal the <u>Invalid TIP Command event (section 3.4.7.1)</u> and terminate the processing of this TIP command.
- If the **State** field of the receiving TIP connection object is not set to either Begun or Aborted, signal the Invalid TIP Command event (section 3.4.7.1) and terminate the processing of this TIP command.
- If the **State** field of the receiving TIP connection object is set to Begun:
 - Signal the Begin Phase Zero ([MS-DTCO] section 3.2.7.5) event on the core transaction manager facet with the following argument:
 - The transaction object referenced by the enlistment object referenced by the receiving TIP connection object.
- Otherwise, if the State field of the receiving TIP connection object is set to Aborted:
 - Set the State field of the TIP connection object referenced by the provided enlistment object to Idle.
 - Send an ABORTED TIP command.

3.4.5.4 Receiving ERROR TIP Command

When the TIP transaction manager communicating with an application facet (section 1.3.1.2.3) receives an ERROR TIP command object, it MUST perform the following actions:

- If the **State** field of the receiving TIP connection object is set to Begun:
 - Signal the Begin Rollback ([MS-DTCO] section 3.2.7.6) event on the core transaction manager facet with the following argument:
 - The transaction object referenced by the enlistment object referenced by the receiving TIP connection object.
 - Set the **State** field of the receiving TIP connection object to Error.

3.4.6 Timer Events

None.

3.4.7 Other Local Events

A TIP transaction manager communicating with an application facet (section $\underline{1.3.1.2.3}$) MUST be prepared to process the local events specified in the following sections.

3.4.7.1 Invalid TIP Command Event

This event overrides the event with the same name as specified in section 3.1. It is used by the TIP transaction manager communicating with an application facet (section 1.3.1.2.3).

The Invalid TIP Command event is triggered with the following argument:

A TIP connection object.

If the Invalid TIP Command event is signaled, the TIP transaction manager communicating with an application facet MUST perform the following actions:

- If the **State** field of the receiving TIP connection object is set to Begun:
 - Signal the Begin Rollback ([MS-DTCO] section 3.2.7.6) event on the core transaction manager facet with the following argument:
 - The enlistment object referenced by the provided TIP connection object.
- Otherwise, if the State field of the receiving TIP connection object is not set to Error:
 - Send an ERROR TIP command.
 - Set the **State** field of the receiving TIP connection object to Error.

3.4.7.2 Events Signaled by the Core Transaction Manager Facet

3.4.7.2.1 Create Transaction Failure

The Create Transaction Failure event MUST be signaled with the following arguments:

- An enlistment object.
- A failure reason.

If the Create Transaction Failure event is signaled, the TIP transaction manager communicating with an application facet (section 1.3.1.2.3) MUST perform the following action:

Send a NOTBEGUN TIP command.

3.4.7.2.2 Create Transaction Success

The Create Transaction Success event MUST be signaled with the following argument:

A transaction object.

If the Create Transaction Success event is signaled, the TIP transaction manager communicating with an application facet (section 1.3.1.2.3) MUST perform the following actions:

- Set the **State** field of the TIP connection object referenced by the provided transaction object to Begun.
- Call the **Transaction Identifier** Converter's <u>Convert Transaction Identifier to TIP Transaction Identifier</u> operation with the following argument.
 - The **Transaction Identifier** field of the provided transaction object.
- Send a BEGUN TIP command with the following argument:
 - The return value from the Convert Transaction Identifier to TIP Transaction Identifier event.

3.4.7.2.3 Phase Zero Complete

The Phase Zero Complete event MUST be signaled with the following arguments:

- An enlistment object.
- An outcome value. This value MUST be set to one of the following values:
 - Success
 - Failure

If the Phase Zero Complete event is signaled, the TIP transaction manager communicating with an application facet (section 1.3.1.2.3) MUST perform the following actions:

- If the provided outcome is Failure:
 - Set the State field of the TIP connection object referenced by the provided enlistment object to Idle.
 - Send an ABORTED TIP command.
- If the provided outcome is Success:
 - Signal the Begin Phase One([MS-DTCO] section 3.2.7.4) event on the core transaction manager facet with the following arguments:
 - The transaction object referenced by the provided enlistment object.
 - A Single-Phase value set to True.

3.4.7.2.4 Phase One Complete

The Phase One Complete event MUST be signaled with the following arguments:

- An enlistment object.
- A value indicating the outcome of <u>Phase One</u>. This value MUST be set to one of the following values:
 - Read-Only
 - Committed
 - Aborted
 - In Doubt

If the Phase One Complete event is signaled, the TIP transaction manager communicating with an application facet (section 1.3.1.2.3) MUST perform the following actions:

- If the provided outcome is In Doubt:
 - Send an ABORTED TIP command. This action does not conform to the [RFC2371] specification.
 - Call the TIP connection manager's <u>FreeTipConnection</u> operation with the following argument:
 - The provided TIP connection object.
- Otherwise:
 - If the provided outcome is Committed:
 - Set the State field of the TIP connection object referenced by the provided enlistment to Idle.
 - Send a COMMITTED TIP command.
 - If the provided outcome is Aborted:
 - Set the **State** field of the TIP connection object referenced by the provided enlistment to Idle.
 - Send an ABORTED TIP command.
 - If the provided outcome is Read-Only:
 - Set the **State** field of the TIP connection object referenced by the provided enlistment to Idle.
 - Send a COMMITTED TIP command.

3.4.7.2.5 Rollback Complete

The Rollback Complete event MUST be signaled with the following argument:

An enlistment object.

If the Rollback Complete event is signaled, the TIP transaction manager communicating with an application facet (section 1.3.1.2.3) MUST perform the following actions:

- If the **State** field of the TIP connection object referenced by the provided enlistment object is set to Begun:
 - Set the **State** field of the TIP connection object referenced by the provided enlistment object to Idle.
 - Send an ABORTED TIP command.

3.4.7.2.6 Unilaterally Aborted

The Unilaterally Aborted event MUST be signaled with the following argument:

An enlistment object.

If the Unilaterally Aborted event is signaled, the TIP transaction manager communicating with an application facet (section 1.3.1.2.3) MUST perform the following action:

• If the **State** field of the TIP connection object referenced by the provided enlistment object is set to Begun:

• Set the **State** field of the TIP connection object referenced by the provided enlistment object to Aborted.

3.4.7.3 Transport Events

3.4.7.3.1 Transport Connection Down

This event overrides the event with the same name as specified in section 3.1.7.2.2.

The Transport Connection Down event MUST be signaled with the following argument:

A TIP connection object.

If the Transport Connection Down event is signaled, the TIP transaction manager communicating with an application facet (section 1.3.1.2.3) MUST perform the following actions:

- If the **State** field of the provided TIP connection object is set to Begun:
 - Signal the Begin Rollback event (<u>IMS-DTCO</u>] section 3.2.7.6) on the core transaction manager facet with the following argument:
 - The transaction object referenced by the enlistment object, which in turn is referenced by the provided TIP connection object.
- Set the **State** field of the provided TIP connection object to Error.
- Reset the TIP connection object referenced by the enlistment object referenced by the provided TIP connection object.
- Call the TIP connection manager's <u>TerminateTipConnection</u> operation with the following argument:
 - The provided TIP connection object.

4 Protocol Examples

The following sections describe several operations as used in common scenarios to illustrate the function of the TIP Extensions. These protocol examples generally assume that a TCP transport session has already been established between the two TIP roles. However, some examples exhibit how one TIP role establishes a new TCP transport session with another TIP role, because of the protocol that is being demonstrated.

TIP roles communicate with each other by using TIP connections that are in turn layered on top of the TCP transport infrastructure.

4.1 Transaction Processing Scenario

4.1.1 Creating the TIP Connection

A TIP connection can be created by any TIP role that can be a primary:

- TIP application
- TIP superior transaction manager
- TIP subordinate transaction manager

This TIP command sequence is initiated by starting a TIP connection on a transport session between a **Primary** and a **Secondary**. The TIP connection starts in the **Initial State**.

The TIP command sequence starts when the **Primary** creates the transport session to the **Secondary**, then starts the TIP connection by sending an <u>IDENTIFY</u> TIP command, specifying *lowest* protocol version, highest protocol version, primary transaction manager address, and secondary transaction manager address. For this example, the **Primary** specifies that the *lowest* protocol version is 3 and the highest protocol version is 3, that the primary transaction manager address is primary-tm.fabrikam.com:8086/TipTM/ and that the secondary transaction manager address is secondary-tm.fabrikam.com:3372/.

Field	Value	Value description
TIP Command	0x49 0x44 0x45 0x4E 0x54 0x49 0x46 0x59	"IDENTIFY"
SP	0x20	11 11
lowest protocol version	0x33	"3"
SP	0x20	11 11
highest protocol version	0x33	"3"
SP	0x20	11 11
primary transaction manager address	0x70 0x72 0x69 0x6D 0x61 0x72 0x79 0x2D 0x74 0x6D 0x2E 0x66 0x61 0x62 0x72 0x69 0x6B 0x61 0x6D 0x2E 0x63 0x6F 0x6D 0x3A 0x38 0x30 0x38 0x36 0x2F 0x54 0x69 0x70 0x54 0x4D 0x2F	"primary- tm.fabrikam.com:8086/TipTM/"
SP	0x20	шш
secondary transaction	0x73 0x65 0x63 0x6F 0x6E 0x64 0x61 0x72 0x79 0x2D 0x74 0x6D 0x2E 0x66 0x61 0x62 0x72 0x69 0x6B 0x61 0x6D 0x2E 0x63 0x6F 0x6D 0x3A 0x33	"secondary- tm.fabrikam.com:3372/"

Field	Value	Value description
manager address	0x33 0x37 0x32 0x2F	
TIP Command Line terminator	0x0A	LF

When the **Secondary** receives the IDENTIFY TIP command from the **Primary**, it finds the *high* protocol version supported by both itself and the **Primary**. If such a protocol version exists, it sends an **IDENTIFIED** TIP command to the **Primary** transaction manager specifying the protocol version (for this example, 3), and the **State** of the TIP connection changes to Idle.

Field	Value	Value description
TIP Command	0x49 0x44 0x45 0x4E 0x54 0x49 0x46 0x49 0x45 0x44	"IDENTIFIED"
SP	0x20	" "
protocol version	0x33	"3"
TIP Command Line terminator	0x0A	LF

4.1.2 Propagating the Transaction

This exchange involves the TIP superior transaction manager and the TIP subordinate transaction manager.

4.1.2.1 Pull Propagation

The TIP subordinate transaction manager, which is **Primary**, pulls the transaction by sending a <u>PULL</u> TIP command, specifying the TIP superior transaction manager's transaction identifier as the *superior's transaction identifier* and its own transaction identifier as the *subordinate's transaction identifier*. For this example, the TIP superior transaction manager's transaction identifier is OleTx-188b0af9-1c81-43cf-8c2a-0e865540f450 and the *subordinate transaction identifier* is a6441ea1-b68c-48b0-adf9-015a08fd3f2f.

Field	Value	Value description
TIP command	0x50 0x55 0x4C 0x4C	"PULL"
SP	0x20	" "
<superior's transaction identifier></superior's 	0x4F 0x6C 0x65 0x54 0x78 0x2D 0x31 0x38 0x38 0x62 0x30 0x61 0x66 0x39 0x2D 0x31 0x63 0x38 0x31 0x2D 0x34 0x33 0x63 0x66 0x2D 0x38 0x63 0x32 0x61 0x2D 0x30 0x65 0x38 0x36 0x35 0x35 0x34 0x30 0x66 0x34 0x35 0x30	"OleTx-188b0af9-1c81- 43cf-8c2a- 0e865540f450"
SP	0x20	п п
subordinate's transaction identifier	0x61 0x36 0x34 0x34 0x31 0x65 0x61 0x31 0x2D 0x62 0x36 0x38 0x63 0x2D 0x34 0x38 0x62 0x30 0x2D 0x61 0x64 0x66 0x39 0x2D 0x30 0x31 0x35 0x61 0x30 0x38 0x66 0x64 0x33 0x66 0x32 0x66	"a6441ea1-b68c-48b0- adf9-015a08fd3f2f"
TIP command line terminator	0x0A	LF

When the TIP superior transaction manager receives the PULL TIP command from the TIP subordinate transaction manager, it attempts to locate the transaction in its list of transaction objects by using the

superior's transaction identifier. If the TIP superior transaction manager can successfully locate the transaction object, it will respond to the TIP subordinate transaction manager with the **PULLED** TIP command and the **Current transaction** of the TIP connection will be set to be the transaction. This switches **Connection Type**, so the TIP superior transaction manager is **Primary** and the TIP subordinate transaction manager is **Secondary**. The **State** of the TIP connection changes to Enlisted.

Field	Value	Value description
TIP command	0x50 0x55 0x4C 0x4C 0x45 0x44	"PULLED"
TIP command line terminator	0x0A	LF

4.1.2.2 Push Propagation

The TIP superior transaction manager pushes the transaction by sending a <u>PUSH</u> TIP command, specifying its own transaction identifier as the *superior's transaction identifier*. For this example, the *superior's transaction identifier* is 1c7edc47-a302-4cae-8829-c0bf87d79ad7.

Field	Value	Value description
TIP command	0x50 0x55 0x53 0x48	"PUSH"
SP	0x20	п п
superior's transaction identifier	0x31 0x63 0x37 0x65 0x64 0x63 0x34 0x37 0x2D 0x61 0x33 0x30 0x32 0x2D 0x34 0x63 0x61 0x65 0x2D 0x38 0x38 0x32 0x39 0x2D 0x63 0x30 0x62 0x66 0x38 0x37 0x64 0x37 0x39 0x61 0x64 0x37	"1c7edc47-a302-4cae- 8829-c0bf87d79ad7"
TIP command line terminator	0x0A	LF

When the TIP subordinate transaction manager receives the PUSH TIP command, it adds the transaction to its list of transaction objects with a newly created transaction identifier and the transaction will become the **Current transaction** of the TIP connection. The TIP subordinate transaction manager responds with the <u>PUSHED</u> TIP command, specifying the new transaction identifier as the *subordinate's transaction identifier*. The **State** of the TIP connection changes to Enlisted.

Field	Value	Value description
TIP command	0x50 0x55 0x53 0x48 0x45 0x44	"PUSHED"
SP	0x20	п п
subordinate's transaction identifier ID	0x4F 0x6C 0x65 0x54 0x78 0x2D 0x34 0x39 0x32 0x63 0x33 0x36 0x34 0x32 0x2D 0x39 0x63 0x34 0x63 0x2D 0x34 0x66 0x38 0x63 0x2D 0x61 0x62 0x65 0x65 0x2D 0x37 0x66 0x65 0x31 0x30 0x38 0x33 0x63 0x62 0x65 0x32 0x61	"OleTx-492c3642-9c4c- 4f8c-abee- 7fe1083cbe2a"
TIP command line terminator	0x0A	LF

4.1.3 Committing the Transaction

4.1.3.1 Two-Phase Commit

This exchange involves the TIP superior transaction manager and the TIP subordinate transaction manager.

4.1.3.1.1 Read Only

In the first phase of two-phase commit processing, the TIP superior transaction manager sends the **PREPARE** TIP command to the TIP subordinate transaction manager.

Field	Value	Value description
TIP command	0x50 0x52 0x45 0x50 0x41 0x52 0x45	"PREPARE"
TIP command line terminator	0x0A	LF

When the TIP subordinate transaction manager receives the **PREPARE** TIP command, it iterates through each of the transaction's subordinate branches and notifies the subordinates that the transaction processing has begun. The TIP subordinate transaction manager waits for reply notifications from each of its subordinates in order to determine the outcome of the transaction.

If each subordinate branch of a transaction successfully prepares for the transaction and it is not necessary for the TIP subordinate transaction manager to receive notification of the transaction's outcome, the TIP subordinate transaction manager is allowed to respond to the TIP superior transaction manager with the **READONLY** TIP command. The **State** of the TIP connection changes to Idle and the **Current transaction** of the TIP connection is cleared.

Field	Value	Value description
TIP command	0x52 0x45 0x41 0x44 0x4F 0x4E 0x4C 0x59	"READONLY"
TIP command line terminator	0x0A	LF

4.1.3.1.2 Phase One

In the first phase of two-phase commit processing, the TIP superior transaction manager sends the **PREPARE** TIP command to the TIP subordinate transaction manager.

Field	Value	Value description
TIP command	0x50 0x52 0x45 0x50 0x41 0x52 0x45	"PREPARE"
TIP command line terminator	0x0A	LF

When the TIP subordinate transaction manager receives the **PREPARE** TIP command, it iterates through each of the transaction's subordinate branches and notifies the subordinates that the transaction processing has begun. The TIP subordinate transaction manager waits for reply notifications from each of its subordinates in order to determine the outcome of the transaction.

If each subordinate branch of a transaction successfully prepares for the transaction, the TIP subordinate transaction manager responds to the TIP superior transaction manager with the **PREPARED** TIP command. The **State** of the TIP connection changes to Prepared.

Field	Value	Value description
TIP command	0x50 0x52 0x45 0x50 0x41 0x52 0x45 0x44	"PREPARED"
TIP command line terminator	0x0A	LF

4.1.3.1.3 Recovery

While the **State** of the TIP connection is Prepared, it is possible that the underlying transport session will fail.

If this occurs, the TIP subordinate transaction manager will establish a TIP connection to the TIP superior transaction manager as in section <u>4.1.1</u>. It will then send a <u>QUERY</u> TIP command, specifying the *superior's transaction identifier*. For this example, the *superior's transaction identifier* is 1c7edc47-a302-4cae-8829-c0bf87d79ad7.

Field	Value	Value description
TIP command	0x51 0x55 0x45 0x52 0x59	"QUERY"
SP	0x20	п п
superior's transaction identifier	0x31 0x63 0x37 0x65 0x64 0x63 0x34 0x37 0x2D 0x61 0x33 0x30 0x32 0x2D 0x34 0x63 0x61 0x65 0x2D 0x38 0x38 0x32 0x39 0x2D 0x63 0x30 0x62 0x66 0x38 0x37 0x64 0x37 0x39 0x61 0x64 0x37	"1c7edc47-a302-4cae- 8829-c0bf87d79ad7"
TIP command line terminator	0x0A	LF

When the TIP superior transaction manager receives the QUERY TIP command from the TIP subordinate transaction manager, it attempts to locate the transaction in its list of transaction objects by using the *superior's transaction identifier*. If the TIP superior transaction manager can successfully locate the transaction object, it will respond to the TIP subordinate transaction manager with the **QUERIEDEXISTS** TIP command.

Field	Value	Value description
TIP command	0x51 0x55 0x45 0x52 0x49 0x45 0x44 0x45 0x58 0x49 0x53 0x54 0x53	"QUERIEDEXISTS"
TIP command line terminator	0x0A	LF

The TIP superior transaction manager will then establish a TIP connection to the TIP subordinate transaction manager as in section 4.1.1. It will send a <u>RECONNECT</u> TIP command, specifying the <u>subordinate's transaction identifier</u>. For this example, the <u>subordinate's transaction identifier</u> is OleTx-492c3642-9c4c-4f8c-abee-7fe1083cbe2a.

Field	Value	Value description
TIP command	0x52 0x45 0x43 0x4F 0x4E 0x4E 0x45 0x43 0x54	"RECONNECT"
SP	0x20	п п
subordinate's transaction	0x4F 0x6C 0x65 0x54 0x78 0x2D 0x34 0x39 0x32 0x63 0x33 0x36 0x34 0x32 0x2D 0x39 0x63 0x34 0x63 0x2D 0x34 0x66	"OleTx-492c3642-9c4c- 4f8c-abee-

Field	Value	Value description
identifier	0x38 0x63 0x2D 0x61 0x62 0x65 0x65 0x2D 0x37 0x66 0x65 0x31 0x30 0x38 0x33 0x63 0x62 0x65 0x32 0x61	7fe1083cbe2a"
TIP command line terminator	0x0A	LF

When the TIP subordinate transaction manager receives the RECONNECT TIP command from the TIP superior transaction manager, it attempts to locate the transaction in its list of transaction objects by using the *subordinate's transaction identifier*. If the TIP subordinate transaction manager can successfully locate the transaction object, it will respond to the TIP superior transaction manager with the **RECONNECTED** TIP command and the transaction will become the **Current transaction** of the TIP connection. The **State** of the TIP connection changes to Prepared.

Field	Value	Value description
TIP command	0x52 0x45 0x43 0x4F 0x4E 0x4E 0x45 0x43 0x54 0x45 0x44	"RECONNECTED"
TIP command line terminator	0x0A	LF

4.1.3.1.4 Phase Two

In the second phase of two-phase commit processing, the TIP superior transaction manager sends the **COMMIT** TIP command to the TIP subordinate transaction manager.

Field	Value	Value description
TIP command	0x43 0x4F 0x4D 0x4D 0x49 0x54	"COMMIT"
TIP command line Terminator	0x0A	LF

When the TIP subordinate transaction manager receives the **COMMIT** TIP command, it then iterates through each subordinate branch of the transaction and notifies the subordinates that the transaction is committed. It then waits for reply notifications from each of its subordinates in order to complete Phase Two processing.

When each subordinate branch of the transaction replies that it has committed the transaction, the TIP subordinate transaction manager responds to the TIP superior transaction manager with the **COMMITTED** TIP command. The **State** of the TIP connection changes to Idle and the **Current transaction** of the TIP connection is cleared.

Field	Value	Value description
TIP command	0x43 0x4F 0x4D 0x4D 0x49 0x54 0x45 0x44	"COMMITTED"
TIP command line terminator	0x0A	LF

4.1.3.2 Single-Phase Commit

The single-phase commit TIP command sequence is the same as that specified in section 4.1.3.1.3 except that when the TIP subordinate transaction manager receives the <u>COMMIT TIP command</u>, it then performs the activities of both <u>Phase One</u> and <u>Phase Two</u> before responding with the **COMMITTED** TIP command.

4.2 Begin Scenario

4.2.1 Creating the TIP Connection

The **Primary** transaction manager will establish a TIP connection to the **superior transaction** manager as in section 4.1.1.

4.2.2 Beginning the Transaction

The **Primary** transaction manager begins the transaction by sending a **BEGIN** TIP command.

Field	Value	Value Description
TIP command	0x42 0x45 0x47 0x49 0x4E	"BEGIN"
TIP command line terminator	0x0A	LF

When the TIP **Secondary** transaction manager receives the **BEGIN** TIP command from the TIP **Primary** transaction manager, it creates a new transaction and adds it to its list of transaction objects. This transaction will become the **Current transaction** of the TIP connection. The TIP **Secondary** transaction manager will respond with the <u>BEGUN</u> TIP command, specifying the new transaction identifier as the *transaction identifier*. The **State** of the TIP connection changes to Begun.

Field	Value	Value Description
TIP command	0x42 0x45 0x47 0x55 0x4E	"BEGUN"
SP	0x20	п п
transaction identifier	0x4F 0x6C 0x65 0x54 0x78 0x2D 0x62 0x62 0x65 0x61 0x34 0x36 0x65 0x39 0x2D 0x36 0x62 0x35 0x63 0x2D 0x34 0x63 0x62 0x38 0x2D 0x62 0x66 0x36 0x39 0x2D 0x37 0x61 0x62 0x38 0x33 0x66 0x32 0x66 0x32 0x62 0x35 0x63	"OleTx-bbea46e9-6b5c- 4cb8-bf69- 7ab83f2f2b5c"
TIP command line terminator	0x0A	LF

4.2.3 Committing the Transaction

The TIP **Primary** transaction manager must commit the transaction by using single-phase commit (see section 4.1.3.2).

5 Security

5.1 Security Considerations for Implementers

The transaction processing protocol that is defined by this specification is intended for use in an environment where all participants are trusted to collaborate in driving transactions toward a final outcome.

Misuse of the Two-Phase Commit Protocol can enable participants to perform simple denial of service attacks on their transaction managers. Because transaction managers generally communicate with multiple participants simultaneously, this condition represents a denial of service to other participants.

Each participant should uphold the following principles:

- Every transaction reaches a common outcome for all participants, in accord with a correctly executed Two-Phase Commit Protocol.
- No transaction remains In Doubt for a longer period of time than the application's higher-layer business logic accepts.

An implementation has the option to further restrict its exposure to security vulnerabilities by initializing the following flags specified in the <u>Abstract Data Model (section 3.1.1)</u> to **false**:

- Allow TIP
- Allow Begin
- Allow PassThrough
- Allow Non-Default Port
- Allow Different Partner Address

5.2 Index of Security Parameters

None.

6 Appendix A: Product Behavior

The information in this specification is applicable to the following Microsoft products or supplemental software. References to product versions include released service packs.

Note: Some of the information in this section is subject to change because it applies to a preliminary product version, and thus may differ from the final version of the software when released. All behavior notes that pertain to the preliminary product version contain specific references to it as an aid to the reader.

- Windows 2000 operating system
- Windows XP operating system
- Windows Server 2003 operating system
- Windows Vista operating system
- Windows Server 2008 operating system
- Windows 7 operating system
- Windows Server 2008 R2 operating system
- Windows 8 operating system
- Windows Server 2012 operating system
- Windows 8.1 operating system
- Windows Server 2012 R2 operating system
- Windows 10 operating system
- Windows Server 2016 Technical Preview operating system

Exceptions, if any, are noted below. If a service pack or Quick Fix Engineering (QFE) number appears with the product version, behavior changed in that service pack or QFE. The new behavior also applies to subsequent service packs of the product unless otherwise specified. If a product edition appears with the product version, behavior is different in that product edition.

Unless otherwise specified, any statement of optional behavior in this specification that is prescribed using the terms SHOULD or SHOULD NOT implies product behavior in accordance with the SHOULD or SHOULD NOT prescription. Unless otherwise specified, the term MAY implies that the product does not follow the prescription.

<1> Section 3.1.1.3.2: On Windows 2000, the secondary transaction manager address argument of the <u>IDENTIFY</u> TIP command may not be set to the value of the provided partner transaction manager address.

<2> Section 3.1.3: The default value of these flags is false on Windows 2000, Windows XP, Windows Server 2003, Windows Vista, Windows Server 2008, Windows 7, Windows Server 2008 R2 operating system, Windows 8, Windows Server 2012, Windows 8.1, Windows Server 2012 R2, Windows 10, and Windows Server 2016 Technical Preview.

<3> Section 3.1.3: On Windows 2000, Windows XP, and Windows Server 2003, the **Transaction Manager Address Override** field is not set.

<4> Section 3.1.3: TCP requests are accepted on port 3372 in Windows.

<5> Section 3.1.5.5: The lowest supported version and the highest supported version in Windows is

<a> Section 3.1.5.5: The lowest supported version and the highest supported version in Windows is 3.

<7> Section 3.1.5.6: On Windows 2000, the TIP transaction manager facet does not test that the State field is set to Idle.

<9> Section 3.1.5.10: On Windows 2000, the TIP transaction manager facet signals the Invalid TIP Command event (section 3.1.7.1) and terminates the processing of this event.

<10> Section 3.1.7.1: On Windows 2000, the TIP transaction manager facet may not send the ERROR TIP command or may send an invalid message.

<11> Section 3.2.5.4: On Windows 2000, the TIP superior transaction manager facet signals the Invalid TIP Command Event (section 3.4.7.1).

<12> Section 3.2.5.7: On Windows 2000, Windows XP, Windows Server 2003, Windows Vista, Windows Server 2008, Windows 7, Windows Server 2008 R2, Windows 8, Windows Server 2012, Windows 8.1, Windows Server 2012 R2, Windows 10, and Windows Server 2016 Technical Preview, the TIP superior transaction manager will terminate the corresponding TIP connection on receiving a TIP PULL command from a TIP subordinate transaction manager when the following conditions are true:

- The Allow Different Partner Address flag in the TIP superior transaction manager is set to true
- The partner transaction manager's address is specified as "-"
- A prior request of TIP PULL was received from a TIP subordinate transaction manager whose address is also specified as "-"

This action does not conform to the [RFC2371] specification.

<13> Section 3.3.2.1: Windows sets the value of the timer to 2,000 seconds.

7 Appendix B: Summary of Extensions

The following table documents the conformance of this protocol to the [RFC2371] specification against the TIP commands specified in [RFC2371] section 13. In cases where TIP Extensions do not conform to the [RFC2371] specification, specific section references are provided.

TIP Commands from [RFC2371] Section 13	Transaction Internet Protocol (TIP) Extensions	
ABORT	Conforms.	
ABORTED	Conforms.	
ALREADYPUSHED	Conforms, except for the format restrictions specified in section $2.2.1$.	
BEGIN	Conforms, except a Transaction Internet Protocol (TIP) Extensions implementation never sends BEGIN TIP command.	
BEGUN	Conforms, except for the format restrictions specified in section $2.2.2$.	
CANTMULTIPLEX	Conforms.	
CANTTLS	Conforms.	
COMMIT	Conforms.	
COMMITTED	Conforms.	
ERROR	Conforms.	
IDENTIFY	Conforms, except for the format restrictions specified in section 2.2.3.	
IDENTIFIED	Conforms.	
MULTIPLEX	Conforms, except a TIP Extensions implementation never sends MULTIPLEX TIP command.	
MULTIPLEXING	Conforms, except a TIP Extensions implementation never sends MULTIPLEXING TIP command.	
NEEDTLS	Conforms, except a TIP Extensions implementation never sends NEEDTLS TIP command.	
NOTBEGUN	Conforms.	
NOTPULLED	Conforms.	
NOTPUSHED	Conforms.	
NOTRECONNECTED	Conforms.	
PREPARE	Conforms.	
PREPARED	Conforms.	
PULL	Conforms, except for the format restrictions specified in section 2.2.4.	
PULLED	Conforms.	
PUSH	Conforms, except for the format restrictions specified in section 2.2.5.	
PUSHED	Conforms, except for the format restrictions specified in section 2.2.6.	

TIP Commands from [RFC2371] Section 13	Transaction Internet Protocol (TIP) Extensions	
QUERY	Conforms, except for the format restrictions specified in section $2.2.7$.	
QUERIEDEXISTS	Conforms.	
QUERIEDNOTFOUND	Conforms.	
READONLY	Conforms.	
RECONNECT	Conforms, except for the format restrictions specified in section 2.2.8.	
RECONNECTED	Conforms.	
TLS	Conforms, except a TIP Extensions implementation never sends TLS TIP command.	
TLSING	Conforms, except a TIP Extensions implementation never sends TLSING TIP command.	

Following is the complete list of sections where this protocol extends the [RFC2371] specification:

- Section 2.2.1
- Section 2.2.2
- Section 2.2.3
- Section 2.2.4
- Section 2.2.5
- Section 2.2.6
- Section 2.2.7
- Section 2.2.8
- Section <u>3.1.1.3.2</u>
- Section <u>3.1.5.6</u>
- Section <u>3.1.5.9</u>
- Section <u>3.1.5.11</u>
- Section <u>3.1.7.1</u>
- Section <u>3.2.5.4</u>
- Section <u>3.2.5.7</u>
- Section <u>3.2.7.3.4</u>
- Section <u>3.3.5.6</u>
- Section <u>3.4.7.2.4</u>

8 Change Tracking

No table of changes is available. The document is either new or has had no changes since its last release.

Index

A	begin scenario 76 overview 70
ABORT TIP (section 3.3.5.1 50, section 3.4.5.1 64) ABORTED TIP 35	<u>transaction processing scenario</u> 70 Extensions - summary 80
Abstract data model	
overview 21 TIP subordinate transaction manager facet 46	F
TIP superior transaction manager facet 31 TIP transaction manager communicating with an	Fields - vendor-extensible 18 FreeTipConnection 24
application facet 62	
ALREADYPUSHED 20 ALREADYPUSHED message 20	G
ALREADYPUSHED TIP 35	GetTipConnection 22
Applicability 18	GetTipConnectionFromAddress 23 Glossary 8
В	H
Begin commit 43	н
Begin phase one 43	HasPartnerTransaction 24
Begin rollback 44	Higher-layer triggered events
Begin scenario 76	TIP subordinate transaction manager facet 49
BEGIN TIP 64 BEGUN 20	TIP superior transaction manager facet 34 TIP transaction manager communicating with an
BEGUN message 20 BEGUN TIP 27	application facet 64
BEGUN 11P 27	I
C	_
CANTMULTIPLEX TIP 27	IDENTIFIED TIP 27 IDENTIFY 20
CANTILS TIP 27	IDENTIFY message 20
Capability negotiation 18	IDENTIFY TIP 28
Change tracking 82	Implementer - security considerations 77
Commit Complete 57	Index of security parameters 77
COMMIT TIP (section 3.3.5.2 50, section 3.4.5.3 65) COMMITTED TIP 36	Informative references 10
Common details - overview 21	Initialization overview 26
Common scenarios 13	TIP subordinate transaction manager facet 48
Create Subordinate Enlistment	TIP superior transaction manager facet 33
Failure 44	TIP transaction manager communicating with an
Success 45	application facet 63
Create Superior Enlistment Failure 58	Introduction 8
Success 58	L
Create Transaction	L
Failure 66	Local events
Success 66	TIP subordinate transaction manager facet 56
Creating the TIP connection 76	TIP superior transaction manager facet 41
D	TIP transaction manager communicating with an application facet 66
Data model - abstract	М
overview 21	
TIP subordinate transaction manager facet 46	Message processing
TIP superior transaction manager facet 31	overview 27
TIP transaction manager communicating with an application facet 62	TIP subordinate transaction manager facet 49
<u>application races</u> 02	TIP superior transaction manager facet 35 TIP transaction manager communicating with an
E	application facet 64
	Messages
ERROR TIP (section 3.2.5.12 41, section 3.3.5.10 55,	ALREADYPUSHED 20
<u>section 3.4.5.4</u> 65)	BEGUN 20
Examples	IDENTIFY 20

overview 19	
<u>PULL</u> 20	QUERIEDEXISTS TIP 53
PUSH 20	QUERIEDNOTFOUND TIP 53
PUSHED 20	QUERY 20
QUERY 20	QUERY message 20
RECONNECT 20	Query timer 48
syntax 19	QUERY TIP 40
transport 19	
MULTIPLEX TIP 29	R
MULTIPLEXING TIP 29	
A1	Read only 73
N	READONLY TIP 40
	Received message 30
NEEDTLS TIP 29	RECONNECT 20
Normative references 10	RECONNECT message 20
NOTBEGUN TIP 30	RECONNECT TIP 54
NOTPULLED TIP 51	RECONNECTED TIP 41
NOTPUSHED TIP 36	Recovery 74
NOTRECONNECTED TIP 37	References 10
	informative 10
0	normative 10
	Relationship to other protocols 17
Overview	Rollback Complete (<u>section 3.3.7.3.7</u> 61, <u>section</u>
abstract data model 21	<u>3.4.7.2.5</u> 68)
common details 21	C
initialization 26	S
message processing 27	Conneilos
sequencing rules 27 synopsis 10	Scenarios
Overview (synopsis) 10	begin scenario 76 common 13
Overview (symopsis) 10	transaction processing scenario 70
P	Secondary state transition table 26
	Security 77
Parameters - security index 77	implementer considerations 77
Phase One 73	parameter index 77
Phase One Complete 67	Sequencing rules
Phase Two 75	overview 27
Phase Zero Complete 67	TIP subordinate transaction manager facet 49
Preconditions 17	TIP superior transaction manager facet 35
PREPARE TIP 51	TIP transaction manager communicating with an
PREPARED TIP 37	application facet 64
Prerequisites 17	Single Phase Commit 76
Primary state transition table 25	Standards assignments 18
Process error 56	Summary of extensions 80
Product behavior 78	Synopsis - overview 10
Propagation	Syntax 19
<u>pull</u> 71	
push 72	Т
Protocol Details	
overview 21	TerminateTipConnection 24
Protocol roles 11	Timer events
PULL 20	TIP subordinate transaction manager facet 56
PULL message 20	TIP superior transaction manager facet 41
PULL TIP 38 Pull transaction 49	TIP transaction manager communicating with an
PULLED TIP 51	application facet 66 Timers
PUSH 20	TIP subordinate transaction manager facet 48
PUSH message 20	TIP superior transaction manager facet 33
PUSH TIP 52	TIP transaction manager communicating with an
Push transaction 34	application facet 63
PUSHED 20	TIP application role 12
PUSHED message 20	TIP command event - invalid 56
PUSHED TIP 39	TIP command object 24
	TIP connection - creating 70
Q	TIP connection management operations 22

```
TIP connection object 22
TIP subordinate transaction manager facet
  abstract data model 46
  higher-layer triggered events 49
                                                                Vendor-extensible fields 18
  initialization 48
                                                               Versioning 18
  <u>local events</u> 56
  message processing 49
  overview 46
  sequencing rules 49
  timer events 56
  timers 48
TIP superior transaction manager facet
  abstract data model 31
  higher-layer triggered events 34
  initialization 33
  local events 41
  message processing 35
  overview 31
  sequencing rules 35
  timer events 41
  timers 33
TIP transaction manager communicating with an
    application facet
  abstract data model 62
  higher-layer triggered events 64
  initialization 63
  local events 66
  message processing 64
  overview 62
  sequencing rules 64
  timer events 66
  timers 63
TIP transaction manager facet data elements 21
TIP Two-Phase Commit 16
TLS TIP 30
TLSING TIP 30
Tracking changes 82
Transaction
  beginning 76
  committing 76
  completing 13
  pulling 14
  pushing 15
  starting 13
<u>Transaction identifier converter operations</u> 25
Transaction processing scenario 70
Transactions
  committing 73
  propagating 71
Transport 19
Transport connection down (section 3.1.7.2.2 31,
    <u>section 3.2.7.4.1</u> 46, <u>section 3.3.7.4.1</u> 62, <u>section 3.4.7.3.1</u> 69)
Transport events 30
Triggered events - higher-layer
  TIP subordinate transaction manager facet 49
  TIP superior transaction manager facet 34
  TIP transaction manager communicating with an
    application facet 64
Two phase commit 73
Unilaterally Aborted (section 3.3.7.3.8 62, section
    <u>3.4.7.2.6</u> 68)
```