[MS-SQMCS]: Software Quality Metrics (SQM) Client-to-Service Version 1 Protocol

Intellectual Property Rights Notice for Open Specifications Documentation

- **Technical Documentation.** Microsoft publishes Open Specifications documentation for protocols, file formats, languages, standards as well as overviews of the interaction among each of these technologies.
- **Copyrights.** This documentation is covered by Microsoft copyrights. Regardless of any other terms that are contained in the terms of use for the Microsoft website that hosts this documentation, you may make copies of it in order to develop implementations of the technologies described in the Open Specifications and may distribute portions of it in your implementations using these technologies or your documentation as necessary to properly document the implementation. You may also distribute in your implementation, with or without modification, any schema, IDL's, or code samples that are included in the documentation. This permission also applies to any documents that are referenced in the Open Specifications.
- No Trade Secrets. Microsoft does not claim any trade secret rights in this documentation.
- Patents. Microsoft has patents that may cover your implementations of the technologies described in the Open Specifications. Neither this notice nor Microsoft's delivery of the documentation grants any licenses under those or any other Microsoft patents. However, a given Open Specification may be covered by Microsoft Open Specification Promise or the Community Promise. If you would prefer a written license, or if the technologies described in the Open Specifications are not covered by the Open Specifications Promise or Community Promise, as applicable, patent licenses are available by contacting iplq@microsoft.com.
- Trademarks. The names of companies and products contained in this documentation may be covered by trademarks or similar intellectual property rights. This notice does not grant any licenses under those rights. For a list of Microsoft trademarks, visit www.microsoft.com/trademarks.
- **Fictitious Names.** The example companies, organizations, products, domain names, email addresses, logos, people, places, and events depicted in this documentation are fictitious. No association with any real company, organization, product, domain name, email address, logo, person, place, or event is intended or should be inferred.

Reservation of Rights. All other rights are reserved, and this notice does not grant any rights other than specifically described above, whether by implication, estoppel, or otherwise.

Tools. The Open Specifications do not require the use of Microsoft programming tools or programming environments in order for you to develop an implementation. If you have access to Microsoft programming tools and environments you are free to take advantage of them. Certain Open Specifications are intended for use in conjunction with publicly available standard specifications and network programming art, and assumes that the reader either is familiar with the aforementioned material or has immediate access to it.

Revision Summary

Date	Revision History	Revision Class	Comments
12/16/2011	1.0	New	Released new document.
03/30/2012	1.0	No change	No changes to the meaning, language, or formatting of the technical content.
07/12/2012	2.0	Major	Significantly changed the technical content.
10/25/2012	2.0	No change	No changes to the meaning, language, or formatting of the technical content.
01/31/2013	2.0	No change	No changes to the meaning, language, or formatting of the technical content.
08/08/2013	3.0	Major	Significantly changed the technical content.

Contents

1	Introduction	6
	1.1 Glossary	6
	1.2 References	
	1.2.1 Normative References	
	1.2.2 Informative References	7
	1.3 Overview	7
	1.4 Relationship to Other Protocols	
	1.5 Prerequisites/Preconditions	
	1.6 Applicability Statement	
	1.7 Versioning and Capability Negotiation	
	1.8 Vendor-Extensible Fields	
	1.9 Standards Assignments	
	-	
2	Messages	
	2.1 Transport	
	2.2 Message Syntax	
	2.2.1 Namespaces	
	2.2.2 Message Upload Data Contents	
	2.2.3 SQM Session	
	2.2.4 Common Structures	10
	2.2.4.1 SQM Header	10
	2.2.4.2 SQM Sections	14
	2.2.4.3 SQM Section Header	14
	2.2.4.4 SQM Section Data	15
	2.2.4.4.1 SQM Data Point Sections	15
	2.2.4.4.1.1 SQM DWORD Data Point	15
	2.2.4.4.1.2 SQM QWORD Data Point	
	2.2.4.4.1.3 SQM STRING Data Point	
	2.2.4.4.2 SQM Stream Section	
	2.2.4.4.2.1 SQM Stream Header	
	2.2.4.4.2.2 SQM Stream Record Header	
	2.2.4.4.2.3 SQM Stream Record	
	2.2.4.4.2.3.1 SQM Stream DWORD Record	
	2.2.4.4.2.3.2 SQM Stream QWORD Record	
	2.2.4.4.2.3.3 SQM Stream STRING Record	
	2.2.5 Message Response	
	2.2.6 Adaptive Software Quality Metrics (A-SQM) Manifest	21
	2.2.6.1 A-SQM Manifest Download Header	21
	2.2.6.2 A-SQM Manifest	
	2.2.6.3 A-SQM Header	
	2.2.6.4 A-SQM Section Header	
	2.2.6.5 A-SQM Escalation Rule Section	
	2.2.6.5.1 A-SQM Rule Header	
	2.2.6.5.2 A-SQM Rule Clause	
	2.2.6.6 A-SQM Property Set Section	
	2.2.6.6.1 A-SQM Property Set Header	
	2.2.6.6.2 A-SQM Property	
	2.3 Directory Service Schema Elements	
	·	
3	Protocol Details	29

	3.1 Client Details	. 29
	3.1.1 Abstract Data Model	
	3.1.2 Timers	
	3.1.3 Initialization	
	3.1.4 Higher-Layer Triggered Events	
	3.1.5 Message Processing Events and Sequencing Rules	
	3.1.5.1 Message Construction	
	3.1.5.1.1 SQM Header Construction	
	3.1.5.1.2 Constructing SQM Sections	
	3.1.5.1.2.1 SQM Session Upload Construction - Option 1 - Compressed	
	3.1.5.1.2.2 SQM Sections Upload Construction - Option 2 - Uncompressed	
	3.1.5.1.3 Constructing the SQM Session	
	3.1.5.2 Message Data Upload Processing	
	3.1.5.2.1 HTTP 200 Status	. 31
	3.1.5.2.2 HTTP 201 Status	. 31
	3.1.5.2.3 HTTP 403 Status	. 31
	3.1.5.2.4 HTTP Status - Other	. 31
	3.1.5.3 Processing an A-SQM Resource Message	. 31
	3.1.5.3.1 Downloading an A-SQM Resource	. 31
	3.1.6 Timer Events	. 32
	3.1.7 Other Local Events	
	3.2 Server Details	
	3.2.1 Abstract Data Model	
	3.2.2 Timers	
	3.2.3 Initialization	
	3.2.4 Higher-Layer Triggered Events	. 33
	3.2.5 Message Processing Events and Sequencing Rules	
	3.2.5.1 Processing a Client Message SQM Header	. 33
	3.2.5.2 Processing SQM Section Data - Option 1 - Compressed	. 33
	3.2.5.3 Processing SQM Section Data - Option 2 - Uncompressed	
	3.2.5.4 Processing the A-SQM Manifest Version Request	
	3.2.5.5 Sending a Client Response	
	3.2.5.6 A-SQM Manifest	
	3.2.6 Timer Events	
	3.2.7 Other Local Events	
	3.3 Proxy Details	
	3.3.1 Abstract Data Model	
	3.3.2 Timers	
	3.3.3 Initialization	
	3.3.4 Higher-Layer Triggered Events	
	3.3.5 Message Processing Events and Sequencing Rules	
	3.3.6 Timer Events	
	3.3.7 Other Local Events	. 36
,	Drotocal Evamples	27
4	Protocol Examples	
	4.1 SQM Upload Example	
	4.2 SQM Header Example	
	4.3 SQM Section Header	. 40
5	Security	41
,	5.1 Security Considerations for Implementers	
	5.2 Index of Security Parameters	
		. 11

6	Appendix A: Product Behavior4	2
7	Change Tracking4	5
8	Index4	7

1 Introduction

This document is a specification of the Software Quality Metrics (SQM) Client-to-Service Protocol Version 1 which is used to send software instrumentation metrics to the SQM service and by the client to download client-specific control data. The protocol allows applications and operating system components to collect and send instrumentation metrics to a hosted service over **HTTP**/HTTPS.

Data upload can also be transmitted through a customer-hosted SQM **proxy** to the SQM service. This proxy transmits protocol messages on behalf of a client in environments in which the client cannot access the **SQM service**.

Sections 1.8, 2, and 3 of this specification are normative and can contain the terms MAY, SHOULD, MUST, MUST NOT, and SHOULD NOT as defined in RFC 2119. Sections 1.5 and 1.9 are also normative but cannot contain those terms. All other sections and examples in this specification are informative.

1.1 Glossary

The following terms are defined in [MS-GLOS]:

ABNF
Augmented Backus-Naur Form (ABNF)
binary large object (BLOB)
BLOB
checksum
FILETIME
Hypertext Transfer Protocol (HTTP)
Hypertext Transfer Protocol over Secure Sockets Layer (HTTPS)
man in the middle (MITM)
proxy
Unicode character
Unicode string
UTC (Coordinated Universal Time)

The following terms are specific to this document:

adaptive software quality metrics (A-SQM): A component that permits the ability to trigger the collection of data or provide application-defined callbacks based on the state of a set of SQM instrumentation data.

instrumentation data: Data values that measure the attributes of a system. The values can represent a dynamic measurement, such as a change over time; or they can represent static values, such as a program name or version number.

SQM partner: An abstract entity within the SQM service that logically groups instrumentation information.

SQM service: Accepts and stores SQM session data from SQM-enabled clients. The SQM service manages SQM partner information and SQM partner instrumentation definitions.

SQM-enabled client: A computer on which nonidentifiable instrumentation data is collected into a SQM session and sent to the SQM service.

MAY, SHOULD, MUST, SHOULD NOT, MUST NOT: These terms (in all caps) are used as described in [RFC2119]. All statements of optional behavior use either MAY, SHOULD, or SHOULD NOT.

1.2 References

References to Microsoft Open Specifications documentation do not include a publishing year because links are to the latest version of the documents, which are updated frequently. References to other documents include a publishing year when one is available.

A reference marked "(Archived)" means that the reference document was either retired and is no longer being maintained or was replaced with a new document that provides current implementation details. We archive our documents online [Windows Protocol].

1.2.1 Normative References

We conduct frequent surveys of the normative references to assure their continued availability. If you have any issue with finding a normative reference, please contact dochelp@microsoft.com. We will assist you in finding the relevant information. Please check the archive site, http://msdn2.microsoft.com/en-us/library/E4BD6494-06AD-4aed-9823-445E921C9624, as an additional source.

[MS-DTYP] Microsoft Corporation, "Windows Data Types".

[RFC2119] Bradner, S., "Key words for use in RFCs to Indicate Requirement Levels", BCP 14, RFC 2119, March 1997, http://www.rfc-editor.org/rfc/rfc2119.txt

[RFC2616] Fielding, R., Gettys, J., Mogul, J., et al., "Hypertext Transfer Protocol -- HTTP/1.1", RFC 2616, June 1999, http://www.ietf.org/rfc/rfc2616.txt

1.2.2 Informative References

[MSDN-CAB] Microsoft Corporation, "Microsoft Cabinet Format", http://msdn.microsoft.com/en-us/library/bb417343.aspx

[MSDN-CAPI] Microsoft Corporation, "Cryptography", http://msdn.microsoft.com/en-us/library/aa380255.aspx

[MSDN-WER] Microsoft Corporation, "Windows Error Reporting", http://msdn.microsoft.com/en-us/library/bb513641(VS.85).aspx

[MS-GLOS] Microsoft Corporation, "Windows Protocols Master Glossary".

1.3 Overview

The Software Quality Metrics (SQM) Client-to-Service Protocol defines how a **SQM-enabled client** sends **instrumentation data** to the SQM service. The SQM Client-to-Service Protocol specifies the data transfer method, which includes an instrumentation namespace identifier and binary structured instrumentation data.

SQM-enabled clients produce and send SQM instrumentation data. This data allows application developers to understand product usage and failure information in order to improve their applications. Each SQM-enabled client belongs to a SQM namespace known as a **SQM partner**. All SQM data is associated with a SQM partner namespace in the SQM service.

The instrumentation data definition is defined by the SQM service. The meaning of the data is known to the creator of the data definition. For example, an instrumentation data definition COUNT_FILE_NOT_FOUND that is created and instrumented by an application developer has a specific meaning to that application developer. It could mean the number of times a data file is not found, the number of times a library file is not found, or something else entirely. The structure and method of transferring the data from the SQM-enabled client to the SQM service is defined by the SQM Client-to-Service Protocol. The method of creating the SQM instrumentation data definition is SQM service implementation-specific.

The SQM Client-to-Service Protocol also defines a method for a SQM-enabled client to download SQM partner-specific information. Typically this information is used by the SQM-enabled client to control what instrumentation data is uploaded. This functionality is known as **adaptive software quality metrics (A-SQM)**. A-SQM data is created at the SQM service by the SQM-enabled client application owner if the SQM partner wants to download and use this functionality. The method of creating the A-SQM data is SQM service implementation-specific.

The SQM Client-to-Service Protocol uses the following communication methods:

- Uploading instrumentation data from the client to the SQM service by using HTTP/HTTPS POST.
- Uploading instrumentation data through a proxy (relay) to the SQM service.
- Downloading A-SQM data created at the SQM service by using HTTP/HTTPS GET.

1.4 Relationship to Other Protocols

This protocol depends on the Hypertext Transfer Protocol (HTTP) and **Hypertext Transfer Protocol over Secure Sockets Layer (HTTPS)** for transport, as specified in [RFC2616].

1.5 Prerequisites/Preconditions

To use the SQM service, a client registers as a SQM partner with the SQM service and adds SQM instrumentation to the client application.

1.6 Applicability Statement

This protocol is applicable only to SQM-enabled clients that are enabled to collect telemetry data using the SQM service.

1.7 Versioning and Capability Negotiation

The SQM Client-to-Service Protocol does not perform capacity or version negotiation. The client communicates with a SQM service that supports version 1 of the SQM Client-to-Service Protocol. The protocol uses HTTP/HTTPS as the transport.

1.8 Vendor-Extensible Fields

None.

1.9 Standards Assignments

None.

2 Messages

2.1 Transport

This protocol is implemented on top of HTTP/HTTPS. A proxy MAY impose additional requirements as part of the transfer. There is no authentication between the SQM client and SQM service, or between the SQM proxy and the SQM service.

2.2 Message Syntax

2.2.1 Namespaces

SQM data MUST be associated with a partner namespace. The SQM Client-to-Service Protocol uses HTTP 1.1 syntax to communicate the SQM partner namespace within the URL string. For data upload, the URL MUST contain the SQM partner namespace following the SQM service host name. $\leq 1 \geq$

2.2.2 Message Upload Data Contents

Messages are uploaded by using HTTP/HTTPS POST. The binary data is contained in the POST body of the HTTP/HTTPS request. The binary data schema is laid out in a SQM session, as shown in Figure 1 and described in section 2.2.3. The SQM section data area MAY be compressed as shown in Figure 3. The SQM service decompresses the data upon receipt. The entire binary data package MUST be included in a single HTTP POST body. The common message structures and layout are described in section 2.2.4.

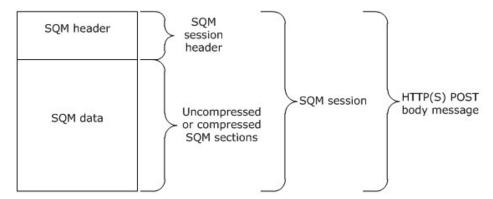


Figure 1: HTTP POST body containing a SQM session

2.2.3 SQM Session

A SQM session is comprised of a SQM header and zero or more SQM sections within the **binary large object (BLOB)** as shown in Figure 2. The SQM-enabled client MAY send the SQM header only (for example, to query the A-SQM Manifest version). The total length, in bytes, of the SQM session (the SQM header and SQM sections) MUST equal the HTTP POST body length. All integer fields are encoded using little-endian format.

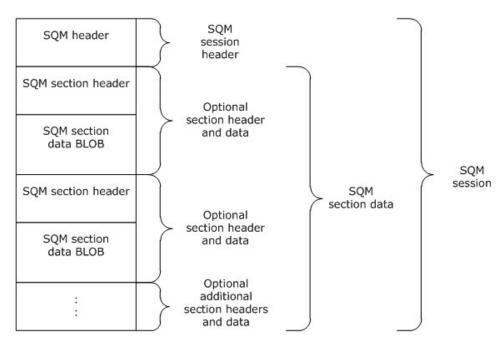


Figure 2: SQM session binary data stream layout (uncompressed)

Figure 3 illustrates the compressed SQM session binary data stream layout.

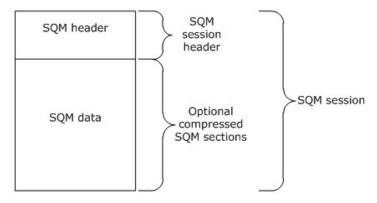


Figure 3: SQM session binary data stream layout (compressed)

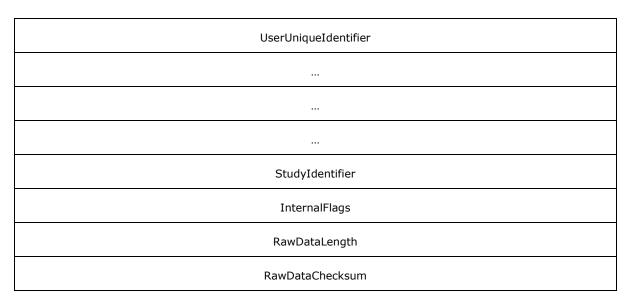
2.2.4 Common Structures

2.2.4.1 SQM Header

Every SQM session uploaded in the HTTP POST body MUST begin with a SQM session header.

The SQM section header describes the SQM section data **BLOB**. The SQM section header is composed of two fields: a **SectionType** field and a **SectionLength** field.

0	1	2	3	4	5	6	7	8	9	1 0	1	2	3	4	5	5 6	7	8	9	2	1	2	3	4	5	6	7	8	9	3	1
														S	Sig	natur	·e														
														Hea	ade	erLer	igth	l													
															F	lags															
														Data	aС	Check	sun	1													
														Sec	cti	onCo	unt														
														Da	ata	aLeng	jth														
													Ар	plica	ati	ionId	enti	fier													
												A				nVers			h												
																nVer															
																estVe															
													С	lien	tU	ploac	dTin	ne													
														R	Res	serve	d														
													lier	ntSe	ess	sionS	tart	Tim	e												
																			•												
													Clie	ntS	es	sionE	nd⁻	Γime	<u> </u>												
													Clie	ntU	nio	queIc	lent	ifiei													



Signature (4 bytes): A 32-bit unsigned integer.<2>

HeaderLength (4 bytes): A 32-bit unsigned integer that specifies the length of the SQM header, in bytes.

Flags (4 bytes): A 32-bit unsigned integer. Bit positions 0 through 10 are reserved. <3>

DataChecksum (4 bytes): A 32-bit unsigned integer value specifying the checksum result of the SQM section data (compressed or uncompressed). In the following figure, the checksum is computed over area A followed by area B. The SQM client and SQM server SHOULD use the same algorithm.<4>

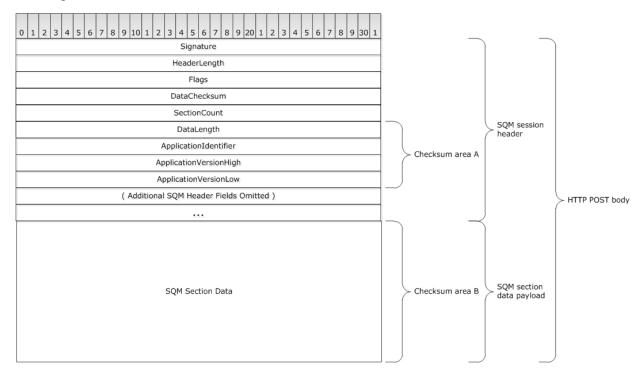
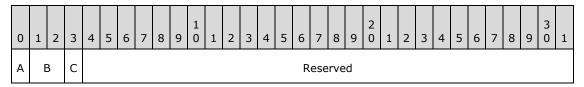


Figure 4: Checksum byte area in a SQM Upload

- **SectionCount (4 bytes):** A 32-bit unsigned integer specifying the number of SQM sections in the uploaded data. This value MUST be specified. A value of 0x0 indicates there are no SQM sections.
- **DataLength (4 bytes):** A 32-bit unsigned integer specifying the length of the SQM section data (compressed or uncompressed), in bytes. This value MUST be specified. A value of 0x0 indicates there is no SQM section data.
- **ApplicationIdentifier (4 bytes:**): A 32-bit unsigned integer specifying an application-defined identifier value. This value MUST be specified.
- **ApplicationVersionHigh (4 bytes):** A 32-bit unsigned integer specifying an application-defined high order version value. This value MUST be specified.
- **ApplicationVersionLow (4 bytes):** A 32-bit unsigned integer specifying an application-defined low order version value. This value MUST be specified.
- **ManifestVersion (4 bytes:**): A 32-bit unsigned integer specifying the client version of the A-SQM manifest. This value MUST be specified. A value of 0x0 means there is no client A-SQM manifest.
- **ClientUploadTime (8 bytes):** A 64-bit **FILETIME** value specifying the time the client uploaded the data. This value MUST be specified.
- Reserved (8 bytes): A 64-bit value. A value of 0x0 MUST be specified.
- **ClientSessionStartTime (8 bytes):** A 64-bit FILETIME value specifying the client SQM session start time. This value MUST be specified.
- **ClientSessionEndTime (8 bytes):** A 64-bit FILETIME value specifying the client SQM session end time. This value MUST be specified.
- **ClientUniqueIdentifier (16 bytes):** A 128-bit globally unique identifier (GUID) that uniquely identifies the sending computer. This value MUST be specified.
- **StudyIdentifier (4 bytes):** A 32-bit unsigned integer specifying the SQM partner namespace-specific study identifier. The value allows the client to classify data. This value MUST be specified. A value of 0x0 specifies no study identifier.
- **InternalFlags (4 bytes):** A 32-bit unsigned integer bit mask that specifies attributes of the upload. The following bit values MUST be specified.



A - IsSessionDataCompressed (1 bit): A bit value that specifies if the binary data is compressed. A value of 0x0 specifies that the data is not compressed. A value of 0x1 specifies that the data is compressed.

- **B Reserved (2 bits):** Reserved. Bits MUST be specified as 0x0.
- **C RequestManifestVersion (1 bit):** A bit value specifying if the A-SQM manifest version is requested to be returned in the response. A value of 0x0 specifies that the A-SQM version for the SQM partner namespace is not returned in the response.

Reserved (28 bits): Bits MUST be specified as 0x0.

RawDataLength (4 bytes): A 32-bit unsigned integer specifying the length of the SQM section data before data compression, in bytes. This value MUST be specified if bit zero of the **InternalFlags** field has a value of 0x1.

RawDataChecksum (4 bytes): A 32-bit unsigned integer value specifying the **checksum** result of the SQM section data before data compression. This value MUST be specified if bit zero of the InternalFlags field has a value of 0x1. The SQM client and SQM server SHOULD use the same algorithm as specified in the **DataChecksum** description.

2.2.4.2 SQM Sections

SQM sections follow the SQM header in the data upload contained in the HTTP/HTTPS POST body. Each section has a SQM section header, as specified in section 2.2.4.3, and a SQM section data BLOB, as specified in section 2.2.4.4. There are two types of SQM sections: SQM data point sections, as specified in section 2.2.4.4.1, and SQM stream sections, as specified in section 2.2.4.4.2.

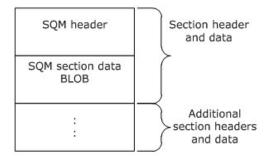
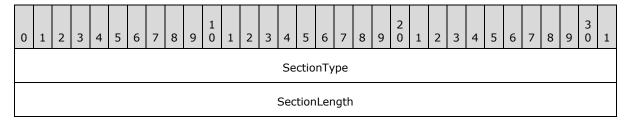


Figure 5: SQM section in a binary data stream

2.2.4.3 SQM Section Header

The SQM section header describes the SQM section data BLOB. The SQM section header is composed of two fields: a **SectionType** field and a **SectionLength** field.



SectionType (4 bytes): A 32-bit unsigned integer specifying the type of data in the SQM section. This value MUST be specified from one of the following values:

Value	Meaning
0x00000000	The data type in the SQM section is SQM DWORD data points.
0x00000003	The data type in the SQM section is SQM UNICODE STRING data points.
0×00000005	The data type in the SQM section is a SQM stream, an array consisting of SQM UNICODE STRING data, SQM DWORD data, and SQM QWORD data.
0x00000006	The data type in the SQM section is SQM QWORD data points.

SectionLength (4 bytes): A 32-bit unsigned integer specifying the length of the SQM section data, in bytes. This value MUST be specified.

2.2.4.4 SQM Section Data

SQM section data follows a SQM section header and can be either a SQM data point section or a SQM stream section. A **SectionType** value of 0x00000000, 0x00000003, or 0x00000006 in the SQM section header specifies a SQM data point section. A **SectionType** value of 0x00000005 in the SQM section header specifies a SQM stream section.

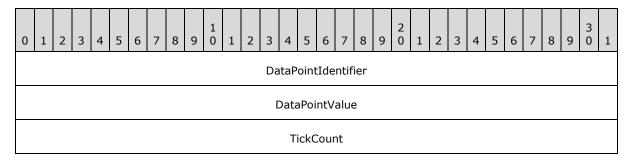
2.2.4.4.1 SQM Data Point Sections

A SQM data point section is a type of SQM section data. Each SQM data point section is a set of zero or more SQM data points of DWORD, QWORD, or STRING data type (see [MS-DTYP] sections 2.2.9, 2.2.40, and 2.2.44, respectively). Each SQM data point within a single SQM data point section is of identical type (DWORD, QWORD, or STRING) as specified in the **SectionType** value (0x00000000, 0x00000006, 0x00000003 respectively) in the SQM section header.

2.2.4.4.1.1 SQM DWORD Data Point

The SQM DWORD data point is a 3-tuple that describes a user-defined DWORD value. The **SectionType** value in the SQM section header MUST be 0x00000000.

The count of SQM DWORD data points following the SQM section header is determined by the **SectionLength** value in the SQM section header. Each SQM DWORD data point is 0xC bytes in length. The **SectionLength** value divided by 0xC results in the count of SQM DWORD data points in the SQM section data BLOB.



DataPointIdentifier (4 bytes): A 32-bit unsigned integer specifying the SQM data point identifier value. This value is defined by the SQM partner and MUST be defined within the SQM service.

DataPointValue (4 bytes): A DWORD specifying the value associated with the **DataPointIdentifier**. This value is defined by the SQM partner and MUST be specified.

15 / 48

[MS-SQMCS] — v20130722 Software Quality Metrics (SQM) Client-to-Service Version 1 Protocol

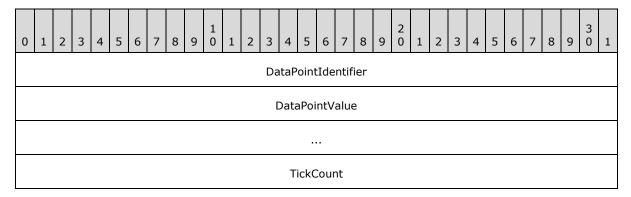
Copyright © 2013 Microsoft Corporation.

TickCount (4 bytes): A 32-bit unsigned integer specifying the number of milliseconds that have elapsed since the **ClientSessionStartTime** (see section 2.2.4.1).

2.2.4.4.1.2 SQM QWORD Data Point

The SQM QWORD data point is a 3-tuple that describes a user-defined QWORD value. The **SectionType** in the SQM section header MUST be 0x00000006.

The count of SQM QWORD data points following the SQM section header is determined by the **SectionLength** value in the SQM section header. Each SQM QWORD data point is 0x10 bytes in length. The **SectionLength** divided by 0x10 results in the count of SQM QWORD data points in the SQM section data BLOB.



DataPointIdentifier (4 bytes): A 32-bit unsigned integer specifying the SQM data point identifier value. This value is defined by the SQM partner and MUST be defined within the SQM service.

DataPointValue (8 bytes): A QWORD specifying the value associated with the **DataPointIdentifier**. This value is defined by the SQM partner and MUST be specified.

TickCount (4 bytes): A 32-bit unsigned integer specifying the number of milliseconds that have elapsed since the **ClientSessionStartTime** (see section 2.2.4.1).

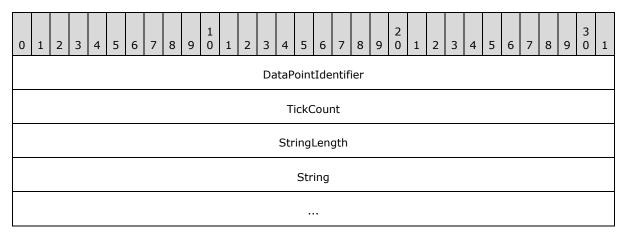
2.2.4.4.1.3 SQM STRING Data Point

The SQM STRING data point is a 4-tuple that describes a user-defined **Unicode character** array value. This **SectionType** in the SQM section header MUST be 0x00000003.

The count of SQM STRING data points following the SQM section header is determined by the **SectionLength** value in the SQM section header and the variable length of each SQM STRING data point entry. Each SQM STRING data point entry has a fixed length of 0xC bytes and an additional length of the **StringLength** value. The total byte length of all SQM STRING data points MUST equal the **SectionLength** value in the SQM section header.

If n is the number of SQM STRING data points, then **SectionLength** is computed as follows:

 $-\Sigma_{i=1}^{n} 0xC + (StringLength(i) x2)$



DataPointIdentifier (4 bytes): A 32-bit unsigned integer specifying the SQM data point identifier value. This value MUST be specified. This value is defined by the SQM partner within the SQM service.

TickCount (4 bytes): A 32-bit unsigned integer specifying the number of milliseconds elapsed since the **ClientSessionStartTime** (see section <u>2.2.4.1</u>).

StringLength (4 bytes): A 32-bit unsigned integer specifying the length of **String**, in Unicode characters. This value MUST be specified.

String (variable): An array of bytes specifying an array of Unicode character values. This value MUST be specified. This meaning of this value is defined by the SQM partner.

2.2.4.4.2 SQM Stream Section

A SQM stream section is a type of SQM section data. Each SQM stream section contains a stream header (see section 2.2.4.4.2.1) followed by zero or more stream records (see section 2.2.4.4.2.3). Each stream record MUST contain a stream record header specifying the record type, followed by a stream record.

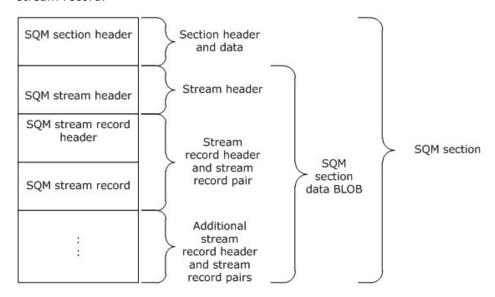



Figure 6: SQM stream section in a SQM section data BLOB

2.2.4.4.2.1 SQM Stream Header

The SQM stream header describes the SQM stream. The header is a 3-tuple comprised of a data point identifier, a count of the number of entries per record, and a count of the number of records.

One way to describe the stream is to compare the stream to a table. The **StreamIdentifier** specifies the table name. The **CountPerRecord** specifies the number of columns in the table. The **CountRecords** specifies the count of rows in the table.



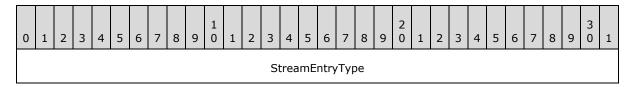
StreamIdentifier (4 bytes): A 32-bit unsigned integer specifying the SQM stream identifier value. This value is defined by the SQM partner and MUST be defined within the SQM service.

CountPerRecord (4 bytes): A 32-bit unsigned integer specifying the number of data values associated with the **StreamIdentifier**. This value specifies the number of entries per record set. This value MUST be specified.

CountRecords (4 bytes): A 32-bit unsigned integer specifying the number of record sets in the stream. This value MUST be specified.

2.2.4.4.2.2 SQM Stream Record Header

The SQM stream record header describes the SQM stream record that immediately follows the SQM stream record header in the SQM section data.



StreamEntryType (4 bytes): A 32-bit unsigned integer specifying the SQM stream record type. This value is specified from one of the following values.

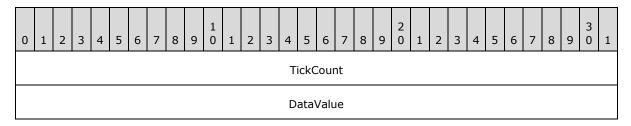
Value	Meaning
0x00000000	The data type in the stream entry is SQM DWORD.
0x00000003	The data type in the stream entry is SQM UNICODE STRING.
0x00000006	The data type in the stream entry is SQM QWORD.

2.2.4.4.2.3 SQM Stream Record

The SQM stream record is a single entry of type DWORD, QWORD, or STRING as specified in the **StreamEntryType** value (0x00000000, 0x00000006, and 0x00000003 respectively) in the SQM stream record header.

2.2.4.4.2.3.1 SQM Stream DWORD Record

The SQM stream DWORD record is a 2-tuple single entry of type DWORD. The **StreamEntryType** value in the Stream Record Header MUST be 0x00000000.

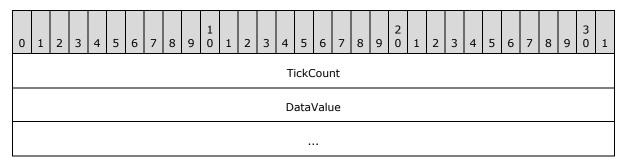


TickCount (4 bytes): A 32-bit unsigned integer specifying the number of milliseconds elapsed since the **ClientSessionStartTime** (see section 2.2.4.1).

DataValue (4 bytes):): A DWORD specifying the value associated with the **StreamIdentifier** value in the SQM Stream Header. This value is defined by the SQM partner.

2.2.4.4.2.3.2 SQM Stream QWORD Record

The SQM stream QWORD record is a 2-tuple single entry of type QWORD. The **StreamEntryType** value in the Stream Record Header MUST be 0x00000006.



TickCount (4 bytes): A 32-bit unsigned integer specifying the number of milliseconds elapsed since the **ClientSessionStartTime** (see section 2.2.4.1).

DataValue (8 bytes): A QWORD specifying the value associated with the **StreamIdentifier** value in the SQM Stream Header. This value is defined by the SQM partner.

2.2.4.4.2.3.3 SQM Stream STRING Record

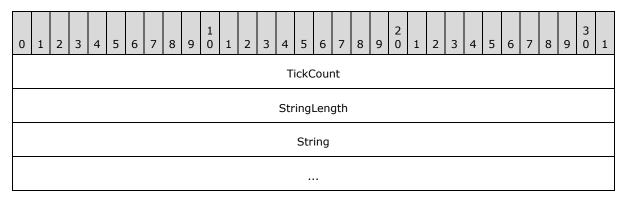
The SQM stream STRING record is a 3-tuple single entry of type STRING that describes a user-defined Unicode character array value. The **StreamEntryType** value in the stream record header MUST be 0x00000003.

Each SQM stream STRING record entry has a fixed length of 0x8 bytes and an additional variable length of the **StringLength** value. The **String** byte length is **StringLength** x 2.

19 / 48

[MS-SQMCS] — v20130722 Software Quality Metrics (SQM) Client-to-Service Version 1 Protocol

Copyright © 2013 Microsoft Corporation.



TickCount (4 bytes): A 32-bit unsigned integer specifying the number of milliseconds elapsed since the **ClientSessionStartTime** (see section <u>2.2.4.1</u>).

StringLength (4 bytes): A 32-bit unsigned integer specifying the length of the string, in Unicode characters.

String (variable): An array of bytes specifying an array of Unicode character values. This value is defined by the SQM partner.

2.2.5 Message Response

The service-to-client response is specified by one of the following HTTP status codes.

Status	Meaning
200	Upload received and no action required from the sender.
201	Upload received and there is information in the HTTP response stream for the sender.
403	Upload received and the service requests that the client stop sending requests for 14 days (default) or as instructed in the HTTP response message.

HTTP 200 Status: An HTTP 200 status response indicates a successful client request and that no further action is required by the client.

HTTP 201 Status: An HTTP 201 status response indicates a successful client request and that the HTTP response header has additional information for the client. The HTTP response header includes one or both of the following key-value pairs.

ThrottleInterval: The HTTP response stream MAY contain the **ThrottleInterval** key-value pair shown here in **Augmented Backus-Naur Form (ABNF)**. The value in the key-value pair specifies the number of days the client waits before sending any additional upload requests. **ThrottleInterval** is used to control the volume of data being sent to the SQM service.

```
"ThrottleInterval:" <"> throttle <"> CRLF throttle = 1*( DIGIT )
```

ManifestVersion: The HTTP response stream MAY contain the **ManifestVersion** key-value pair shown here in **ABNF**. The value in the key-value pair specifies the version number of the current A-SQM manifest that the client MAY download using HTTP/HTTPS GET.

```
"ManifestVersion:" <"> version <"> CRLF
version = 1*( DIGIT )
```

HTTP 403 Status: An HTTP 403 status response indicates a successful client request. It is recommended that the client wait 14 days before sending any additional upload requests.

2.2.6 Adaptive Software Quality Metrics (A-SQM) Manifest

The A-SQM manifest contains the rules that control what instrumentation data is updated. A-SQM uses HTTP/HTTPS GET to download a manifest package. The package contains a header describing the contents and an A-SQM manifest.

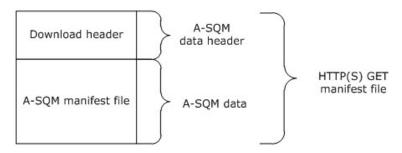
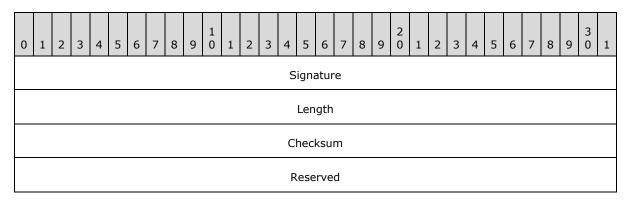


Figure 7: A-SQM download package using HTTP/HTTPS GET

2.2.6.1 A-SQM Manifest Download Header

The A-SQM download header describes the A-SQM file contained within the download.



Signature (4 bytes): A 32-bit unsigned integer. A value MUST be specified.

Length (4 bytes): A 32-bit unsigned integer specifying the length of the download (all inclusive), in bytes. This value MUST be specified.

Checksum (4 bytes): A 32-bit unsigned integer value specifying the checksum result of the A-SQM file. The SQM client and SQM server SHOULD<5> use the same algorithm.

Reserved (4 bytes): A 32-bit unsigned integer. A value of 0x0 MUST be specified.

2.2.6.2 A-SQM Manifest

The A-SQM manifest is stored in the downloaded A-SQM file. The A-SQM manifest contains a header describing the entire manifest BLOB followed by one or more A-SQM sections. Each section has a header describing the section contents. The data schema is laid out within the manifest as shown in the following figure. The common manifest structures are described in the following sections.

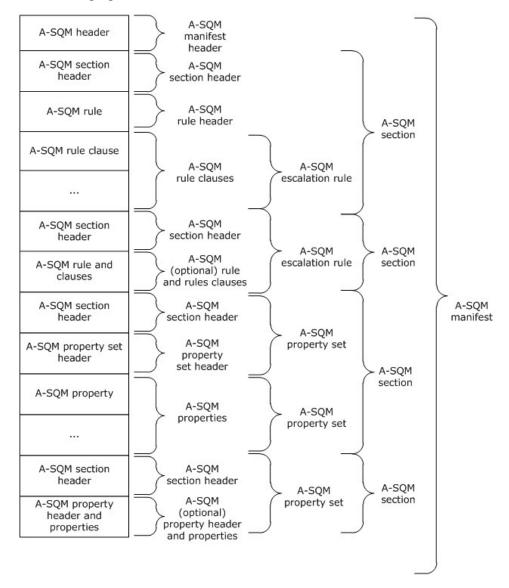



Figure 8: A-SQM Manifest with one or more sections

2.2.6.3 A-SQM Header

The A-SQM header describes the contents of the manifest.



Signature (4 bytes): A 32-bit unsigned integer. <6>

Version (4 bytes): A 32-bit unsigned integer that specifies the A-SQM manifest version. The values 0x0 and 0x00FFFFFF are reserved and MUST NOT be used.

Length (4 bytes): A 32-bit unsigned integer specifying the length of the manifest (all inclusive), in bytes.

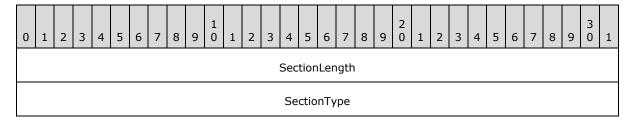
SectionCount (4 bytes): A 32-bit unsigned integer specifying the number of A-SQM sections in the manifest.

ExpirationTime (8 bytes): A 64-bit FILETIME value specifying the time the manifest expires.

PartnerName (128 bytes): A null-terminated **Unicode string** (16-bit character units) that specifies the SQM partner name.

2.2.6.4 A-SQM Section Header

The A-SQM section header describes the contents of the A-SQM section. The A-SQM section header is composed of two fields: a **SectionLength** field and **SectionType** field. Sections can be in any order. At least one section is required. Following the A-SQM section header is an escalation rule or a property set.



23 / 48

[MS-SQMCS] — v20130722 Software Quality Metrics (SQM) Client-to-Service Version 1 Protocol

Copyright © 2013 Microsoft Corporation.

SectionLength (4 bytes): A 32-bit unsigned integer specifying the length of the section following the section header, in bytes.

SectionType (4 bytes): A 32-bit unsigned integer specifying the type of the section. This value MUST be specified from one of the following values:

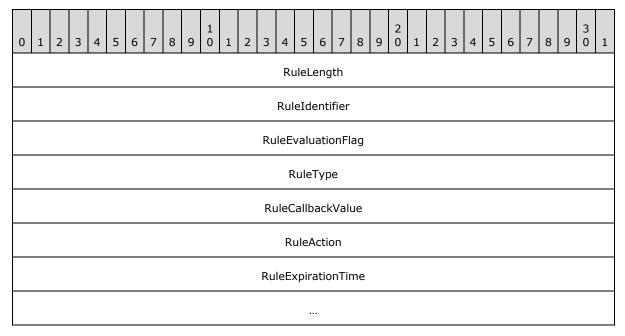
Value	Meaning
0x00000001	Escalation rule section type.
0x00000002	Property set section type.

2.2.6.5 A-SQM Escalation Rule Section

The A-SQM escalation rule section contains a rule that the SQM-enabled client uses to modify behavior. An A-SQM escalation section is specified by a value of 0x1 in the **SectionType** field of the A-SQM section header. The rule is a set of rule clauses (as specified in section 2.2.6.5.2) with defined data point values (see section 2.2.4.4.1) and/or defined data stream values (see section 2.2.4.4.2). Clauses are joined together with a group operator. A rule is either of type callback or report, and is read as either TRUE or FALSE.

2.2.6.5.1 A-SQM Rule Header

The A-SQM rule header describes the rule.



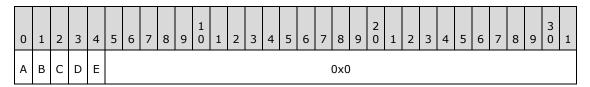
RuleLength (4 bytes): A 32-bit unsigned integer specifying the length of the rule (all inclusive), in bytes.

RuleIdentifier (4 bytes): A 32-bit unsigned integer specifying the rule identifier. Each **RuleIdentifier** value MUST be unique within the manifest.

RuleEvaluationFlag (4 bytes): A 32-bit unsigned integer specifying the rule evaluation flag. Each AND clause (see section 2.2.6.5.2) MUST be represented by a single bit set to 0x1.

The bit value is not required to be monotonically increasing in position for each AND. Each bit MUST uniquely map to the AND Clause **EvaluationFlag**.

For example, a rule with 5 AND clauses could have the following **RuleEvaluationFlag** where **A-E** evaluate to 0x1.



RuleType (4 bytes): A 32-bit unsigned integer specifying the rule type. This value MUST be specified from one of the following values:

Value	Meaning
0x0000001	Callback rule type.
0x00000002	Report rule type.

RuleCallbackValue (4 bytes): A 32-bit unsigned integer specifying the value to make available to the SQM-enabled application when the rule evaluates to TRUE.

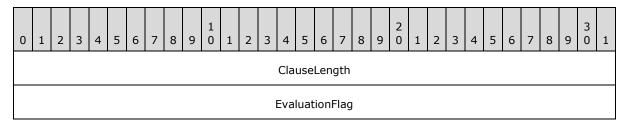
RuleAction (4 bytes): A 32-bit unsigned integer specifying the action that rule evaluations resulting in TRUE will generate. This value MUST be specified from one of the following values:

Value	Meaning
0x0000001	The rule gives a callback to an application-defined function when triggered.
0x00000002	The rule escalates to a Windows Error Reporting (WER) report with a dump type of WerDumpTypeMiniDump, as described in [MSDN-WER] .
0x00000004	The rule escalates to a Windows Error Reporting (WER) report with a dump type of WerDumpTypeMicroDump, as described in [MSDN-WER] .
0x00000008	The rule escalates to a Windows Error Reporting (WER) report with a dump type of WerDumpTypeHeapDump, as described in [MSDN-WER] .

RuleExpirationTime (8 bytes): A 64-bit FILETIME value specifying the time the rule expires.

2.2.6.5.2 **A-SQM** Rule Clause

The A-SQM rule clause specifies the comparison value and method to be performed. The result of a clause comparison is either TRUE or FALSE.



DataIdentifier
StreamRecordPosition
ClauseEvaluationOperator
ClauseGroupOperator

ClauseLength (4 bytes): A 32-bit unsigned integer specifying the length of the clause, in bytes.

EvaluationFlag (4 bytes): A 32-bit unsigned integer specifying the clause evaluation flag. This value MUST be specified. An AND clause specifies a single unique bit set to 0x1 within the rule. An OR clause specifies a value of 0x0.

DataIdentifier (4 bytes): A 32-bit unsigned integer specifying the SQM data point or SQM stream identifier value. This value is defined by the SQM partner and MUST be defined within the SQM service.

StreamRecordPosition (4 bytes): A 32-bit unsigned integer specifying the value position within the SQM Stream identified by the **DataIdentifier** value. A value of 0x0 specifies that the clause references a SQM data point value, not a SQM stream.

- A value of 0x0 specifies that the clause references a SQM data point value (see section 2.2.4.4.1).
- A value of [0x1, N] specifies that the clause references a value within a SQM stream of N record value positions (see section 2.2.4.4.2). 0x1 references the first record position value within the SQM stream, 0x2 the second record position value within the SQM stream, up to the Nth record position value within the SQM stream.

ClauseEvaluationOperator (4 bytes): A 32-bit unsigned integer specifying the clause operator and data type. This value MUST be specified from one of the following values:

Value	Meaning
0x0000001	The clause comparison operator is a DWORD Equal To.
0x00000002	The clause comparison operator is a DWORD Less Than.
0x00000003	The clause comparison operator is a DWORD Greater Than.
0x0000004	The clause comparison operator is a DWORD In Range.
0x0000005	The clause comparison operator is String Contains.
0x0000007	The clause comparison operator is a QWORD Equal To.

ClauseGroupOperator (4 bytes): A 32-bit unsigned integer specifying the clause group operator. This value MUST be specified from one of the following values:

Value	Meaning						
0x00000000	The clause group operator is AND.						

Value	Meaning
0x00000001	The clause group operator is OR.

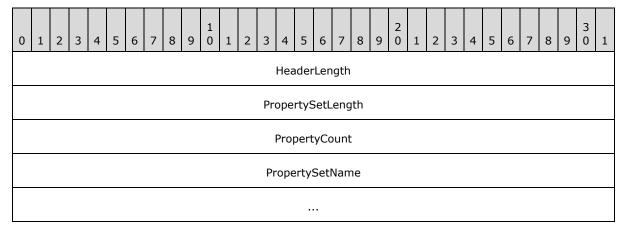
There is a limit of 32 AND clauses per rule.

2.2.6.6 A-SQM Property Set Section

An A-SQM property set section is specified by a value of 0x2 in the **SectionType** field of the A-SQM section header (see section 2.2.6.4). Each A-SQM property set section contains one or more properties as specified in sections 2.2.6.6.1 and 2.2.6.6.2.

2.2.6.6.1 A-SQM Property Set Header

The A-SQM property set header describes the properties contained within the section.



HeaderLength (4 bytes): A 32-bit unsigned integer specifying the length of the A-SQM Property Set Header, in bytes.

PropertySetLength (4 bytes): A 32-bit unsigned integer specifying the length of the A-SQM Property Set (including the Property Set Header), in bytes.

PropertyCount (4 bytes): A 32-bit unsigned integer specifying the number of Properties in the Property Set.

PropertySetName (variable): An array of bytes specifying a null-terminated Unicode string (16-bit character units). Each **PropertySetName** within a manifest MUST be unique.

The **PropertySetName** byte length is computed: **HeaderLength** – 0xC. The **PropertySetName** is aligned on an 8-byte boundary so it is possible for the byte length to be larger than the null-terminated Unicode string requires.

2.2.6.6.2 A-SQM Property

An A-SQM property is a key-value pair. Each key within the property set MUST be unique. The key-value is an SQM-enabled application-defined value. All key-value pairs are treated as null-terminated Unicode strings (16-bit character units).

The size of the property, in bytes, is computed: 0x8 + PropertyKeyLength + PropertyValueLength.

27 / 48

0	1	2	3	4	5	6	7	8	9	1 0	1	2	3	4	5	6	7	8	9	2 0	1	2	3	4	5	6	7	8	9	3	1
	PropertyKeyLength																														
PropertyValueLength																															
PropertyKey																															
PropertyValue																															

PropertyKeyLength (4 bytes): A 32-bit unsigned integer specifying the length of the **PropertyKey**, in bytes.

PropertyValueLength (4 bytes): A 32-bit unsigned integer specifying the length of the **PropertyValue**, in bytes.

PropertyKey (variable): An array of bytes specifying a null-terminated Unicode string (16-bit character units). Each **PropertyKey** within the **PropertySet** MUST be unique.

The **PropertyKey** is aligned on an 8-byte boundary so it is possible for the byte length to be larger than the null-terminated Unicode string requires.

PropertyValue (variable): An array of bytes specifying a null-terminated Unicode string (16-bit character units).

The **PropertyValue** is aligned on an 8-byte boundary so it is possible for the byte length to be larger than the null-terminated Unicode string requires.

2.3 Directory Service Schema Elements

None.

3 Protocol Details

3.1 Client Details

The client role in the SQM Client-to-Service Protocol is illustrated in the following figure.

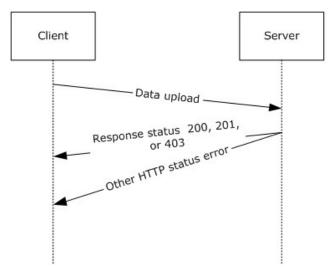


Figure 9: Client-to-Service data upload and response

3.1.1 Abstract Data Model

None.

3.1.2 Timers

None.

3.1.3 Initialization

None.

3.1.4 Higher-Layer Triggered Events

None.

3.1.5 Message Processing Events and Sequencing Rules

3.1.5.1 Message Construction

The client constructs a data upload message as specified in section 2.2.2. Once the data is complete, the client prepares the data for upload.

3.1.5.1.1 SQM Header Construction

The client creates a SQM header as specified in section $\underline{2.2.4.1}$. The client sets the **SQM Header** field values as specified in sections $\underline{2.2.4.1}$ and $\underline{3.1.5.1.1}$.

29 / 48

[MS-SQMCS] — v20130722 Software Quality Metrics (SQM) Client-to-Service Version 1 Protocol

Copyright © 2013 Microsoft Corporation.

3.1.5.1.2 Constructing SQM Sections

The client constructs a SQM section as follows:

- 1. The client constructs the SQM sections as specified in section 2.2.4.2.
- 2. The client computes the overall length (in bytes) of the SQM sections.
- 3. The client computes a checksum of the SQM sections. The client and server SHOULD use the same checksum algorithm so that the server can validate the message stream.
- 4. The client computes a count of the SOM sections.

3.1.5.1.2.1 SQM Session Upload Construction - Option 1 - Compressed

The client compresses the SQM section data as illustrated in Figure 3. The client computes the length of the compressed SQM section data and computes the checksum of the compressed SQM section data.

The client sets the values of the following SQM header fields, which are all specified in section 2.2.4.1.

- The **RawDataLength** field is set to the uncompressed SOM section data length value.
- The RawDataChecksum field is set to the uncompressed SQM section checksum value.
- The **DataLength** field is set to the compressed SQM section data length value.
- The **DataChecksum** field is set to the compressed SQM section data checksum value.
- Bit 0 in the **InternalFlags** field is set to 1.
- The **SectionCount** field is set to the section count value.

3.1.5.1.2.2 SQM Sections Upload Construction - Option 2 - Uncompressed

- The client sets the values of the following SQM header fields, which are all specified in section 2.2.4.1.
- The **DataLength** field is set to the uncompressed SQM section data length value.
- The DataChecksum field is set to the uncompressed SOM section checksum value.
- Bit 0 in the **InternalFlags** field is set to 0.
- The **SectionCount** field is set to the section count value.

3.1.5.1.3 Constructing the SQM Session

The client creates the SQM Session by joining the SQM header and the SQM section data (compressed or uncompressed) as illustrated in Figure 2 and Figure 3.

3.1.5.2 Message Data Upload Processing

The client creates a SQM data upload message consisting of one SQM session as described previously. The client MUST set the SQM header **ClientUploadTime** field to the client's current **UTC** time as specified in section 2.2.4.2.

30 / 48

[MS-SQMCS] — v20130722 Software Quality Metrics (SQM) Client-to-Service Version 1 Protocol

Copyright © 2013 Microsoft Corporation.

The message is sent to the SQM service by using HTTP/HTTPS POST specifying the SQM partner namespace, as specified in section 2.2.1. The entire message MUST be sent in one HTTP session.

The maximum POST body upload length is a well-known value contracted with the SQM service. This value MUST be known (see section 2.2.1).

- Upload length: The maximum POST body length (in bytes) as contracted with the SQM service for the SQM partner namespace (compressed or uncompressed). This value is enforced for any SQM upload.
- Precompressed length: The maximum pre-compression length for a compressed upload. This
 value is enforced for a compressed SQM upload.

A response message is returned in the HTTP status value and an additional response message MAY be returned in the HTTP header depending on the HTTP status value as specified in section 2.2.5.

The client processes the response message based on the HTTP status code response described in sections 3.1.5.2.1 through 3.1.5.2.4.

3.1.5.2.1 HTTP 200 Status

This message is sent when the upload is complete and no additional action is necessary.

3.1.5.2.2 HTTP 201 Status

The HTTP header has additional information as defined in section 2.2.5. The response message MUST contain a **ThrottleInterval** and/or **ManifestVersion** key-value pair as specified in section 2.2.5. The client proceeds as specified in section 3.1.5.3.

ThrottleInterval: ThrottleInterval indicates that the client SHOULD NOT send any data to the SQM service for the period specified in the ThrottleInternal message (section 2.2.5).

ManifestVersion: If the ManifestVersion value is not equal to the current client SQM manifest version, the client downloads an SQM manifest resource as described in section 3.1.5.3.

3.1.5.2.3 HTTP 403 Status

The client SHOULD NOT send any data to the SQM service for a period of 14 days (see section 2.2.5).

3.1.5.2.4 HTTP Status - Other

The client MAY retry the upload at a later time if an HTTP error status code (other than a 403 error status code described previously) is returned.

3.1.5.3 Processing an A-SQM Resource Message

Upon receipt of a **ManifestVersion** value as specified in section 3.1.5.2.2, the client compares the client's current manifest version value with the **ManifestVersion** value. If the two values are equal, the client takes no further action. If the two values are not equal, the client SHOULD<7> download the manifest version as described in section 3.1.5.3.1.

3.1.5.3.1 Downloading an A-SQM Resource

The client downloads an A-SQM resource by using HTTPS GET (see section 2.2.6). <8> The client forms the GET request by using the SQM-enabled application's partner namespace. In the following

31 / 48

[MS-SQMCS] — v20130722 Software Quality Metrics (SQM) Client-to-Service Version 1 Protocol

Copyright © 2013 Microsoft Corporation.

example URL, this is represented as <SQM-PARTNER-NAMESPACE> and the **ManifestVersion** (<VERSION> in the example URL that follows) discovered in the HTTP 201 response, as specified in section 3.1.5.2.2.

The HTTP URL GET request form is as follows:

GET https://sqm.microsoft.com/sqm/<SQM-PARTNER-NAMESPACE>/manifests/Sqm<VERSION>.bin

The client downloads the A-SQM manifest resource and verifies the A-SQM manifest header **checksum** as specified in section 2.2.6.1. The client and server SHOULD<9> use the same checksum algorithm so that the server can validate the manifest.

The client makes this resource available to SQM-enabled applications based on the SQM partner namespace.

3.1.6 Timer Events

None.

3.1.7 Other Local Events

None.

3.2 Server Details

The server role in the SQM Client-to-Service Protocol is illustrated in the following figure.

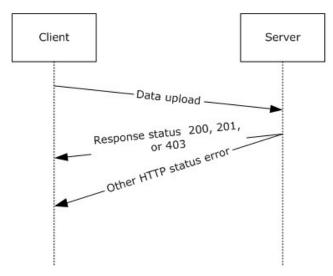


Figure 10: Server role in the SQM Client-to-Service Protocol

3.2.1 Abstract Data Model

None.

3.2.2 Timers

None.

32 / 48

[MS-SQMCS] — v20130722 Software Quality Metrics (SQM) Client-to-Service Version 1 Protocol

Copyright © 2013 Microsoft Corporation.

3.2.3 Initialization

None.

3.2.4 Higher-Layer Triggered Events

None.

3.2.5 Message Processing Events and Sequencing Rules

The SQM session data upload is processed during the HTTP connection. The server MUST capture the HTTP POST body. The POST body contains the SQM session. The server processes the POST body as described in the following sections.

3.2.5.1 Processing a Client Message SQM Header

The SQM header fields SHOULD be validated as specified in section $\underline{3.1.5.1.1}$.

3.2.5.2 Processing SQM Section Data - Option 1 - Compressed

The server checks the SQM header **InternalFlags** field as specified in section 2.2.4.1. If bit 0 is set to 1, then the server processes the compressed data as follows:

- 1. Verify the compressed SQM Section data length. The length MUST equal the length specified in the SQM header **DataLength** field.
- 2. Verify the compressed SQM Section checksum. The checksum MUST equal the value specified in the SQM header **DataChecksum** field.
- 3. Decompress the SQM section data.
- 4. Verify the uncompressed SQM Section data length. The length MUST equal the length specified in the SQM header **RawDataLength** field.
- 5. Verify the uncompressed SQM Section data checksum. The checksum MUST equal the value specified in the SQM header **RawDataChecksum** field.

3.2.5.3 Processing SQM Section Data - Option 2 - Uncompressed

The server checks the SQM header **InternalFlags** field as specified in section 2.2.4.1. If bit 0 is set to 0, then the server processes the data as follows:

- Verify the SQM section data length. The length MUST equal the length specified in the SQM header **DataLength** field.
- 2. Verify the SQM section checksum. The checksum MUST equal the value specified in the SQM header **DataChecksum** field.

3.2.5.4 Processing the A-SQM Manifest Version Request

The server checks the SQM header **InternalFlags** field as specified in section <u>2.2.4.1</u>. If bit 3 is set to 1 and the server manifest version is not equal to the SQM header **ClientVersion** field, then the server sends a manifest version response.

33 / 48

[MS-SQMCS] — v20130722 Software Quality Metrics (SQM) Client-to-Service Version 1 Protocol

Copyright © 2013 Microsoft Corporation.

3.2.5.5 Sending a Client Response

The server sends one of the following responses to the client:

Completion Response: The server sends an HTTP 200 status response to the client if the message is processed and no action is requested from the client.

Throttle Response: The server sends an HTTP 201 status response to the client if the message is successfully processed and the server requests that the client halt further client-server SQM communication for the period (in days) as indicated in the value of the throttle key-value pair as specified in section <u>2.2.5</u>. This response MAY be combined with an A-SQM manifest response.

A-SQM Manifest Response: The server sends an HTTP 201 status response to the client if the message is successfully processed and the client requests an A-SQM version update response as specified in section 2.2.5. This response MAY be combined with a throttle response.

Fixed-Throttle Response: The server sends an HTTP 403 Status response to the client if the server requests that the client halt further client-server SQM communication for 14 days.

3.2.5.6 A-SQM Manifest

The server allows the client to download the A-SQM manifest as specified in section 2.2.5 and described in section 3.1.5.3.1 using HTTP/HTTPS GET. The server resolves the HTTP/HTTPS GET URL to the physical A-SQM manifest.

3.2.6 Timer Events

None.

3.2.7 Other Local Events

None.

3.3 Proxy Details

This section specifies the proxy role in the SQM Client-to-Service Protocol.

When a configured SQM-enabled client sends a message to the proxy that contains SQM data, the proxy service opens the payload and adds a data point (see section $\underline{2.2.4.4.1}$) identifying the proxy. The payload is then repackaged and sent to the SQM service. All messages that do not contain payload information are sent by the proxy from the SQM client to the SQM server with no modification.

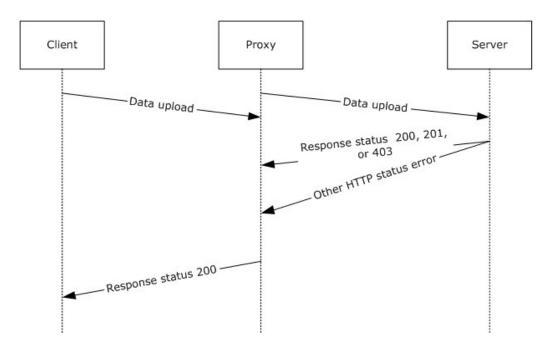


Figure 11: Client upload through a proxy server

3.3.1 Abstract Data Model

The SQM protocol relay transmits protocol messages on behalf of a client in environments where the client cannot access the SQM service directly (primarily where the client is protected by the firewall). To enable the relay, a client MUST be configured to send data to the relay service.

When a configured client sends a message to the relay that contains a SQM payload, the relay service opens the payload and adds a data point that identifies the relay< 10. This data is added to the SQM data point section of the payload as specified in section 2. The payload is then repackaged and set to the SQM service. If the proxy receives a message that does not fit the XML model for SQM, the message is forwarded directly to the SQM service, without modification. This enables support for A-SQM and SQM protocol message transmission.

3.3.2 Timers

None.

3.3.3 Initialization

The client MAY be configured manually to send SOM data to the relay.

3.3.4 Higher-Layer Triggered Events

None.

3.3.5 Message Processing Events and Sequencing Rules

The relay receives a SQM message from the client via an HTTP POST sent by using the proxy port configured on the SQM service. If the POST contains a payload that adheres to the SQM format, the message payload is augmented with an additional data point that identifies the relay. This is an

35 / 48

[MS-SQMCS] — v20130722 Software Quality Metrics (SQM) Client-to-Service Version 1 Protocol

Copyright © 2013 Microsoft Corporation.

additive change only. The payload is then repackaged and sent to the SQM service by using SSL over port 443.

All other protocol messages are directly sent directly through the proxy without modification in a similar manner, where the first transmission from the client to the relay is communicated over HTTP and the second transmission is communicated using over SSL by using port 443. If the proxy receives a message that is not of a recognized format, the message is sent to the SQM service with no changes.

3.3.6 Timer Events

None.

3.3.7 Other Local Events

None.

4 Protocol Examples

4.1 SQM Upload Example

The following is a network capture of a SQM upload.

```
0 1 2 3 4 5 6 7 8 9 A B C D E
0000 4D 53 51 4D 78 00 00 00 20 00 00 00 58 F1 4F E4
0010 05 00 00 00 BE 03 00 00 00 00 00 00 00 00 00
0020 00 00 00 00 00 00 00 00 50 42 67 70 38 58 CC 01
0030 00 00 00 00 00 00 00 00 90 4E 55 9B 32 58 CC 01
0040 00 61 29 9F 32 58 CC 01 46 6A DB F0 0E CB 72 4E
0050 AD 40 3E ED F0 34 9B BE C9 87 5F 6D 25 F0 97 4C
0060
    85 99 ED F1 0E 68 69 70 00 00 00 02 00 00 00
0070
    00 00 00 00 00 00 00 00 00 00 00 EC 01 00 00
0080 03 00 00 00 EF 1F 00 00 00 00 00 04 00 00 00
0090 0E 00 00 00 00 00 00 05 00 00 00 69 91 5B 00
00A0 00 00 00 00 06 00 00 00 B1 1D 00 00 00 00 00
00B0 07 00 00 00 01 00 00 00 00 00 00 09 00 00 00
00C0 02 00 00 00 00 00 00 0A 00 00 00 E8 03 00 00
00D0 00 00 00 00 0B 00 00 00 1B 7E F6 05 00 00 00 00
00F0 09 04 00 00 00 00 00 86 02 00 00 40 00 00
0100 00 00 00 0D 0D 00 00 09 04 00 00 00 00 00
06 00 00 00 00 00 00 00 8A 02 00 00 02 00 00 00
0120
0150 00 00 00 1B 19 00 00 22 00 00 02 00 00 00
0160 00 00 00 00 9B 02 00 00 00 00 00 00 00 00 00
0170 23 00 00 00 01 00 00 00 00 00 00 00 25 00 00 00
0190 00 00 00 00 29 00 00 00 28 23 00 00 00 00
01A0 2A 00 00 00 38 0C 00 00 00 00 00 2B 00 00 00
01B0 FF B7 01 00 00 00 00 00 2C 00 00 00 79 E4 00 00
01C0
    00 00 00 00 A6 02 00 00 00 00 00 00 00 00 00
01D0
    2D 00 00 00 20 00 00 00 00 00 00 2E 00 00 00
01E0 02 00 00 00 00 00 00 33 00 00 00 18 B7 20 00
01F0 00 00 00 00 AF 02 00 00 01 00 00 00 00 00 00
0200 B0 02 00 00 01 00 00 00 00 00 00 F0 02 00 00
0220 00 00 00 A2 00 00 00 00 00 00 00 00 00 00
0230 A3 00 00 00 01 00 00 00 00 00 00 A4 00 00 00
0240  1E 57 EA ED 00 00 00 A7 00 00 00 00 00 00
0250 8F 18 00 00 A8 00 00 00 00 00 00 8F 18 00 00
42 00 00 00 A4 02 00 00 00 00 00 00 00 00 00
0280 00 00 00 00 A5 02 00 00 00 00 00 00 00 00 00
0290 00 00 00 00 0C 03 00 00 00 00 00 00 09 00 00 00
02A0 31 00 30 00 30 00 30 00 34 00 30 00 32 00 31 00
02B0 39 00 00 00 00 00 05 00 00 00 30 00 00 00 34 00
02D0 00 00 FA B3 94 74 00 00 00 14 0E 00 00 00 00
02E0 00 00 00 00 00 00 14 0E 00 00 0A 16 F7 2C 01 00
02F0 00 00 08 01 00 00 35 00 00 00 00 00 00 00 15 00
0300 00 00 00 00 00 00 A3 9F 49 6F 01 00 00 00 00
0310 00 00 55 9D 06 FB 01 00 00 00 00 00 00 06 78
0320 B6 4A 01 00 00 00 00 00 00 30 EC 8F C6 01 00
```

```
0330 00 00 00 00 00 00 F7 9A B8 77 01 00 00 00 00
0340 00 00 96 43 17 76 01 00 00 00 00 00 00 00 23 22
0350 3A F1 01 00 00 00 00 00 00 88 B4 07 24 01 00
0360 00 00 00 00 00 00 1F 4E BA 4B 01 00 00 00 00
0370 00 00 B3 23 8C 70 01 00 00 00 00 00 00 00 34 AA
0380 4D A0 01 00 00 00 00 00 00 0B 82 43 40 01 00
0390 00 00 00 00 00 00 0F 2B C1 E4 01 00 00 00 00
03A0 00 00 ED DD C5 A4 01 00 00 00 00 00 00 00 B8 97
03B0 D4 EA 01 00 00 00 00 00 00 B4 9B 08 4B 01 00
03C0 00 00 00 00 00 00 F1 EA BC BB 01 00 00 00 14 0E
03D0 00 00 89 15 1A C3 01 00 00 00 C1 15 00 00 CF F5
03E0  30  E6  01  00  00  00  E1  15  00  00  E7  DA  B9  EA  01  00
03F0 00 00 D4 17 00 00 33 86 EC 89 01 00 00 00 05 00
0400 00 00 30 00 00 00 36 02 00 00 03 00 00 00 03 00
0410 00 00 00 00 00 00 00 00 00 C6 F5 08 CE 00 00
0430 00 00 01 00 00 00
```

4.2 SQM Header Example

This section provides an example of a SQM header, as described in section 2.2.4.1.

0 1 2 3 4 5 6 7 8 9 10 1 2 3 4 5 6 7 8 9 30 1 Signature (0x4D51534D)
HeaderLength (0x00000078)
Flags (0x00000020)
DataChecksum (0xE44FF158)
SectionCount (0x00000005)
DataLength (0x000003BE)
ApplicationIdentifier (0x0000000)
ApplicationVersionHigh (0x00000000)
ApplicationVersionLow (0x00000000)
ManifestVersion (0x00000000)
ClientUploadTime (0x70674250)
(0x01CC5838)
Reserved (0x00000000)
(0x0000000)
ClientSessionStartTime (0x9B554E90)
(0x01CC5832)
ClientSessionEndTime (0x9F296100)
(0x01CC5832)
ClientUniqueIdentifier (0xF0DB6A46)
(0x4E72CB0E)
(0xED3E40AD)
(0xBE9B34F0)
UserUniqueIdentifier (0x6D5F87C9)
(0x4C97F025)
(0xF1ED9985)
(0x7069680E)
StudyIdentifier (0x0000000)
InternalFlags (0x00000002)
RawDataLength (0x0000000)
RawDataChecksum (0x00000000)

Figure 12: SQM header example

4.3 SQM Section Header

This section provides an example of a SQM section header, as described in section 2.2.4.3.

0 1 2 3 4 5 6 7 8 9 A B C D E F 0070 00 00 00 00 EC 01 00 00

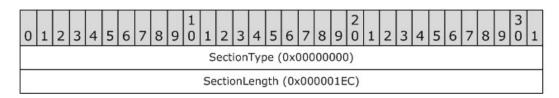


Figure 13: SQM section header example

5 Security

5.1 Security Considerations for Implementers

HTTPS is the recommended transport mechanism when downloading an A-SQM manifest. Using HTTPS provides protection from **man in the middle (MITM)** attacks, in which a private connection is controlled by an outside attacker, when the web server is trusted.

5.2 Index of Security Parameters

None.

6 Appendix A: Product Behavior

The information in this specification is applicable to the following Microsoft products or supplemental software. References to product versions include released service packs:

- Windows Vista operating system
- Windows Server 2008 operating system
- Windows 7 operating system
- Windows Server 2008 R2 operating system
- Windows 8 operating system
- Windows Server 2012 operating system
- Windows 8.1 operating system
- Windows Server 2012 R2 operating system

Exceptions, if any, are noted below. If a service pack or Quick Fix Engineering (QFE) number appears with the product version, behavior changed in that service pack or QFE. The new behavior also applies to subsequent service packs of the product unless otherwise specified. If a product edition appears with the product version, behavior is different in that product edition.

Unless otherwise specified, any statement of optional behavior in this specification that is prescribed using the terms SHOULD or SHOULD NOT implies product behavior in accordance with the SHOULD or SHOULD NOT prescription. Unless otherwise specified, the term MAY implies that the product does not follow the prescription.

<1> Section 2.2.1: The Microsoft SQM client uses the following URL to communicate the SQM partner name to the SQM server.

http(s)://sqm.microsoft.com/sqm/%SQM-PARTNERNAME%/sqmserver.dll

where %SQM-PARTNERNAME% is replaced with the actual partner name. The SQM partner name MUST be known to both the SQM client and the SQM server.

<2> Section 2.2.4.1: On Windows client implementations of SQM, the **Signature** value is set to 0x4D51534D.

<3> Section 2.2.4.1: Windows client implementations of SQM using the following Flags bit positions:

Bit Position	Meaning
0	Debug SQM application
1	Reserved
2	SSL required for upload
3	Do not upload
4	Reserved

42 / 48

Bit Position	Meaning
5	Reserved
6	Partial SQM session
7	SQM session from proxy
8	Reserved
9	SQM session end time indeterminate
10	SQM header only upload

<4> Section 2.2.4.1: Windows client implementations of SQM use the following algorithm to set the DataChecksum value and the RawDataChecksum value.

```
DWORD Checksum = 0

FOR EACH BYTE b FROM SQM-Header.DataLength TO SQM-Header.ApplicationVersionLow Checksum = (Checksum * 101) + b

END FOR

FOR EACH BYTE b IN SQM-Section-Data Checksum = (Checksum * 101) + b

END FOR

RETURN Checksum
```

<5> Section 2.2.6.1: Microsoft SQM server implementations of A-SQM use the following algorithm to set the Checksum value:

```
DWORD Checksum = 0

FOR EACH BYTE b IN A-SQM Manifest Data
Checksum = (Checksum * 101) + b

END FOR
RETURN Checksum
```

<7> Section 3.1.5.3: Windows client implementations of A-SQM are available in Windows 7, Windows Server 2008 R2, Windows 8, Windows Server 2012, Windows 8.1, and Windows Server 2012 R2.

<8> Section 3.1.5.3.1: Windows client implementations of A-SQM download a package that the Microsoft SQM server creates. The package contains an A-SQM download header as specified in section 2.2.6.1 within a compressed DLL file.

The DLL file contains a single resource named "ADAPTIVESQMANIFEST" with a resource type of "ASQMMANIFEST". The A-SQM manifest as specified in section <u>2.2.6.2</u> is contained within this DLL resource.

The DLL file (uncompressed) is signed by Microsoft. The Windows client implementations verify the file signature. The signature is verified by the WinVerifyTrust function as described in [MSDN-CAPI]. The **ActionID** used is WINTRUST_ACTION_GENERIC_VERIFY_V2.

Windows implementations of A-SQM use cabinet compression as described in [MSDN-CAB].

43 / 48

[MS-SQMCS] — v20130722 Software Quality Metrics (SQM) Client-to-Service Version 1 Protocol

Copyright © 2013 Microsoft Corporation.

Release: Monday, July 22, 2013

<9> Section 3.1.5.3.1: The Microsoft implementation of A-SQM uses the URL to differentiate the SQM Partner A-SQM manifests. The URL form is:

http://sqm.microsoft.com/%SQM-PARTNERNAME%/manifests/sqm%MANIFESTVERSION%.bin

where %SQM-PARTNERNAME% is replaced with the actual partner name and %MANIFESTVERSION% is replaced with the **ManifestVersion** value, in decimal form, as specified in section <u>2.2.4.1</u>, and section <u>3.1.5.2.2</u>. The SQM partner name MUST be known to the SQM client and the SQM server.

<10> Section 3.3.1: On Windows 8 and Windows 8.1, the proxy can be enabled by installing the Windows Feedback Forwarder. Windows Feedback Forwarder contains two settings. One setting configures the port number on which to receive SQM messages and the second setting configures proxy information so that the Windows Feedback Forwarder service can connect to the SQM service through a firewall. The Windows Feedback Forwarder service will not relay any messages unless a client is configured to send SQM data to the relay.

7 Change Tracking

This section identifies changes that were made to the [MS-SQMCS] protocol document between the January 2013 and August 2013 releases. Changes are classified as New, Major, Minor, Editorial, or No change.

The revision class **New** means that a new document is being released.

The revision class **Major** means that the technical content in the document was significantly revised. Major changes affect protocol interoperability or implementation. Examples of major changes are:

- A document revision that incorporates changes to interoperability requirements or functionality.
- An extensive rewrite, addition, or deletion of major portions of content.
- The removal of a document from the documentation set.
- Changes made for template compliance.

The revision class **Minor** means that the meaning of the technical content was clarified. Minor changes do not affect protocol interoperability or implementation. Examples of minor changes are updates to clarify ambiguity at the sentence, paragraph, or table level.

The revision class **Editorial** means that the language and formatting in the technical content was changed. Editorial changes apply to grammatical, formatting, and style issues.

The revision class **No change** means that no new technical or language changes were introduced. The technical content of the document is identical to the last released version, but minor editorial and formatting changes, as well as updates to the header and footer information, and to the revision summary, may have been made.

Major and minor changes can be described further using the following change types:

- New content added.
- Content updated.
- Content removed.
- New product behavior note added.
- Product behavior note updated.
- Product behavior note removed.
- New protocol syntax added.
- Protocol syntax updated.
- Protocol syntax removed.
- New content added due to protocol revision.
- Content updated due to protocol revision.
- Content removed due to protocol revision.
- New protocol syntax added due to protocol revision.

- Protocol syntax updated due to protocol revision.
- Protocol syntax removed due to protocol revision.
- New content added for template compliance.
- Content updated for template compliance.
- Content removed for template compliance.
- Obsolete document removed.

Editorial changes are always classified with the change type Editorially updated.

Some important terms used in the change type descriptions are defined as follows:

- **Protocol syntax** refers to data elements (such as packets, structures, enumerations, and methods) as well as interfaces.
- Protocol revision refers to changes made to a protocol that affect the bits that are sent over the wire.

The changes made to this document are listed in the following table. For more information, please contact protocol@microsoft.com.

Section	Tracking number (if applicable) and description	Major change (Y or N)	Change type
2.2.4.1 SOM Header	67213 Updated the Signature value.	Y	Product behavior note updated.
3.2.5.3 Processing SQM Section Data - Option 2 - Uncompressed	67213 Clarified that the server verifies the SQM section data length and checksum.	Υ	Content updated.
6 Appendix A: Product Behavior	Modified this section to add references to Windows 8.1 and Windows Server 2012 R2.	Y	Content updated.

8 Index

A	Higher-layer triggered events
	client 29
Abstract data model	proxy 35
<u>client</u> 29	server 33
proxy 35	_
server 32	I
Adaptive Software Quality Metrics (A-SQM) Manifest	
message 21	Implementer - security considerations 41
Applicability 8	Index of security parameters 41
	<u>Informative references</u> 7
С	Initialization
	client 29
Capability negotiation 8	proxy 35
<u>Change tracking</u> 45 Client	server 33
	Introduction 6
abstract data model 29	М
higher-layer triggered events 29	IVI
initialization 29	Message processing
message processing	client
A-SQM resource message 31	A-SQM resource message 31
message construction 29	message construction 29
message data upload processing 30 other local events 32	message data upload processing 30
overview 29	proxy 35
sequencing rules	server 33
message construction 29	Message Response message 20
message data upload processing 30	Message Upload Data Contents message 9
processing A-SQM resource message 31	Messages
timer events 32	Adaptive Software Quality Metrics (A-SQM)
timers 29	
	Manifest message / I
uniers 29	Manifest message 21 Message Response message 20
	Message Response message 20
D D	Message Response message 20 Message Upload Data Contents message 9
D	Message Response message 20 Message Upload Data Contents message 9 Namespaces message 9
D Data model - abstract	Message Response message 20 Message Upload Data Contents message 9 Namespaces message 9 SQM Session message 9
Data model - abstract client 29	Message Response message 20 Message Upload Data Contents message 9 Namespaces message 9
Data model - abstract client 29 proxy 35	Message Response message 20 Message Upload Data Contents message 9 Namespaces message 9 SQM Session message 9
Data model - abstract client 29 proxy 35 server 32	Message Response message 20 Message Upload Data Contents message 9 Namespaces message 9 SQM Session message 9 transport 9
Data model - abstract client 29 proxy 35	Message Response message 20 Message Upload Data Contents message 9 Namespaces message 9 SQM Session message 9 transport 9
Data model - abstract client 29 proxy 35 server 32	Message Response message 20 Message Upload Data Contents message 9 Namespaces message 9 SQM Session message 9 transport 9
Data model - abstract client 29 proxy 35 server 32 Directory service schema elements 28	Message Response message 20 Message Upload Data Contents message 9 Namespaces message 9 SQM Session message 9 transport 9 N Namespaces message 9
Data model - abstract client 29 proxy 35 server 32 Directory service schema elements 28	Message Response message 20 Message Upload Data Contents message 9 Namespaces message 9 SQM Session message 9 transport 9 N Namespaces message 9
Data model - abstract client 29 proxy 35 server 32 Directory service schema elements 28 E Elements - directory service schema 28 Examples	Message Response message 20 Message Upload Data Contents message 9 Namespaces message 9 SQM Session message 9 transport 9 N Namespaces message 9 Normative references 7
Data model - abstract client 29 proxy 35 server 32 Directory service schema elements 28 E Elements - directory service schema 28	Message Response message 20 Message Upload Data Contents message 9 Namespaces message 9 SQM Session message 9 transport 9 N Namespaces message 9 Normative references 7
Data model - abstract client 29 proxy 35 server 32 Directory service schema elements 28 E Elements - directory service schema 28 Examples section header 40 upload 37	Message Response message 20 Message Upload Data Contents message 9 Namespaces message 9 SQM Session message 9 transport 9 N Namespaces message 9 Normative references 7 O Other local events client 32
Data model - abstract client 29 proxy 35 server 32 Directory service schema elements 28 E Elements - directory service schema 28 Examples section header 40	Message Response message 20 Message Upload Data Contents message 9 Namespaces message 9 SQM Session message 9 transport 9 N Namespaces message 9 Normative references 7 O Other local events client 32 proxy 36
Data model - abstract client 29 proxy 35 server 32 Directory service schema elements 28 E Elements - directory service schema 28 Examples section header 40 upload 37	Message Response message 20 Message Upload Data Contents message 9 Namespaces message 9 SQM Session message 9 transport 9 N Namespaces message 9 Normative references 7 O Other local events client 32 proxy 36 server 34
Data model - abstract client 29 proxy 35 server 32 Directory service schema elements 28 E Elements - directory service schema 28 Examples section header 40 upload 37	Message Response message 20 Message Upload Data Contents message 9 Namespaces message 9 SQM Session message 9 transport 9 N Namespaces message 9 Normative references 7 O Other local events client 32 proxy 36
Data model - abstract client 29 proxy 35 server 32 Directory service schema elements 28 E Elements - directory service schema 28 Examples section header 40 upload 37 Examples header 38 F	Message Response message 20 Message Upload Data Contents message 9 Namespaces message 9 SQM Session message 9 transport 9 N Namespaces message 9 Normative references 7 O Other local events client 32 proxy 36 server 34 Overview (synopsis) 7
Data model - abstract client 29 proxy 35 server 32 Directory service schema elements 28 E Elements - directory service schema 28 Examples section header 40 upload 37 Examples header 38	Message Response message 20 Message Upload Data Contents message 9 Namespaces message 9 SQM Session message 9 transport 9 N Namespaces message 9 Normative references 7 O Other local events client 32 proxy 36 server 34
Data model - abstract client 29 proxy 35 server 32 Directory service schema elements 28 E Elements - directory service schema 28 Examples section header 40 upload 37 Examples header 38 F Fields - vendor-extensible 8	Message Response message 20 Message Upload Data Contents message 9 Namespaces message 9 SQM Session message 9 transport 9 N Namespaces message 9 Normative references 7 O Other local events client 32 proxy 36 server 34 Overview (synopsis) 7 P
Data model - abstract client 29 proxy 35 server 32 Directory service schema elements 28 E Elements - directory service schema 28 Examples section header 40 upload 37 Examples header 38 F	Message Response message 20 Message Upload Data Contents message 9 Namespaces message 9 SQM Session message 9 transport 9 N Namespaces message 9 Normative references 7 O Other local events client 32 proxy 36 server 34 Overview (synopsis) 7 P Parameters - security index 41
Data model - abstract client 29 proxy 35 server 32 Directory service schema elements 28 E Elements - directory service schema 28 Examples section header 40 upload 37 Examples header 38 F Fields - vendor-extensible 8 G	Message Response message 20 Message Upload Data Contents message 9 Namespaces message 9 SQM Session message 9 transport 9 N Namespaces message 9 Normative references 7 O Other local events client 32 proxy 36 server 34 Overview (synopsis) 7 P Parameters - security index 41 Preconditions 8
Data model - abstract client 29 proxy 35 server 32 Directory service schema elements 28 E Elements - directory service schema 28 Examples section header 40 upload 37 Examples header 38 F Fields - vendor-extensible 8	Message Response message 20 Message Upload Data Contents message 9 Namespaces message 9 SQM Session message 9 transport 9 N Namespaces message 9 Normative references 7 O Other local events client 32 proxy 36 server 34 Overview (synopsis) 7 P Parameters - security index 41 Preconditions 8 Prerequisites 8
Data model - abstract client 29 proxy 35 server 32 Directory service schema elements 28 E Elements - directory service schema 28 Examples section header 40 upload 37 Examples header 38 F Fields - vendor-extensible 8 G Glossary 6	Message Response message 20 Message Upload Data Contents message 9 Namespaces message 9 SQM Session message 9 transport 9 N Namespaces message 9 Normative references 7 O Other local events client 32 proxy 36 server 34 Overview (synopsis) 7 P Parameters - security index 41 Preconditions 8 Prerequisites 8 Product behavior 42
Data model - abstract client 29 proxy 35 server 32 Directory service schema elements 28 E Elements - directory service schema 28 Examples section header 40 upload 37 Examples header 38 F Fields - vendor-extensible 8 G	Message Response message 20 Message Upload Data Contents message 9 Namespaces message 9 SQM Session message 9 transport 9 N Namespaces message 9 Normative references 7 O Other local events client 32 proxy 36 server 34 Overview (synopsis) 7 P Parameters - security index 41 Preconditions 8 Prerequisites 8 Product behavior 42 Proxy
Data model - abstract client 29 proxy 35 server 32 Directory service schema elements 28 E Elements - directory service schema 28 Examples section header 40 upload 37 Examples header 38 F Fields - vendor-extensible 8 G Glossary 6 H	Message Response message 20 Message Upload Data Contents message 9 Namespaces message 9 SQM Session message 9 transport 9 N Namespaces message 9 Normative references 7 O Other local events client 32 proxy 36 server 34 Overview (synopsis) 7 P Parameters - security index 41 Preconditions 8 Prerequisites 8 Product behavior 42 Proxy abstract data model 35
Data model - abstract client 29 proxy 35 server 32 Directory service schema elements 28 E Elements - directory service schema 28 Examples section header 40 upload 37 Examples header 38 F Fields - vendor-extensible 8 G Glossary 6	Message Response message 20 Message Upload Data Contents message 9 Namespaces message 9 SQM Session message 9 transport 9 N Namespaces message 9 Normative references 7 O Other local events client 32 proxy 36 server 34 Overview (synopsis) 7 P Parameters - security index 41 Preconditions 8 Prerequisites 8 Product behavior 42 Proxy

Release: Monday, July 22, 2013

```
initialization 35
  message processing 35
  other local events 36
  overview 34
  sequencing rules 35
  timer events 36
  timers 35
R
References
  informative 7
  normative 7
Relationship to other protocols 8
S
Schema elements - directory service 28
Section header example 40
Security
  implementer considerations 41
  parameter index 41
Sequencing rules
  client
    message construction 29
    message data upload processing 30
    processing A-SOM resource message 31
  proxy 35
  server 33
Server
  abstract data model 32
  higher-layer triggered events 33
  initialization 33
  message processing 33
  other local events 34
  overview 32
  sequencing rules 33
  timer events 34
  timers 32
SQM Session message 9
Standards assignments 8
Т
Timer events
  client 32
  proxy 36
  server 34
Timers
  client 29
  proxy 35
  server 32
Tracking changes 45
Transport 9
Triggered events - higher-layer
  client 29
  proxy 35
  server 33
U
Upload example 37
```

```
V
Vendor-extensible fields 8
Versioning 8
```

48 / 48

[MS-SQMCS] - v20130722Software Quality Metrics (SQM) Client-to-Service Version 1 Protocol Copyright © 2013 Microsoft Corporation.

Release: Monday, July 22, 2013