# [MS-SNID-Diff]:

# **Server Network Information Discovery Protocol**

## **Intellectual Property Rights Notice for Open Specifications Documentation**

- **Technical Documentation.** Microsoft publishes Open Specifications documentation ("this documentation") for protocols, file formats, data portability, computer languages, and standards support. Additionally, overview documents cover inter-protocol relationships and interactions.
- **Copyrights**. This documentation is covered by Microsoft copyrights. Regardless of any other terms that are contained in the terms of use for the Microsoft website that hosts this documentation, you can make copies of it in order to develop implementations of the technologies that are described in this documentation and can distribute portions of it in your implementations that use these technologies or in your documentation as necessary to properly document the implementation. You can also distribute in your implementation, with or without modification, any schemas, IDLs, or code samples that are included in the documentation. This permission also applies to any documents that are referenced in the Open Specifications documentation.
- No Trade Secrets. Microsoft does not claim any trade secret rights in this documentation.
- Patents. Microsoft has patents that might cover your implementations of the technologies described in the Open Specifications documentation. Neither this notice nor Microsoft's delivery of this documentation grants any licenses under those patents or any other Microsoft patents. However, a given Open Specifications document might be covered by the Microsoft Open Specifications Promise or the Microsoft Community Promise. If you would prefer a written license, or if the technologies described in this documentation are not covered by the Open Specifications Promise or Community Promise, as applicable, patent licenses are available by contacting iplq@microsoft.com.
- **License Programs**. To see all of the protocols in scope under a specific license program and the associated patents, visit the <u>Patent Map</u>.
- **Trademarks**. The names of companies and products contained in this documentation might be covered by trademarks or similar intellectual property rights. This notice does not grant any licenses under those rights. For a list of Microsoft trademarks, visit <a href="https://www.microsoft.com/trademarks">www.microsoft.com/trademarks</a>.
- **Fictitious Names**. The example companies, organizations, products, domain names, email addresses, logos, people, places, and events that are depicted in this documentation are fictitious. No association with any real company, organization, product, domain name, email address, logo, person, place, or event is intended or should be inferred.

**Reservation of Rights**. All other rights are reserved, and this notice does not grant any rights other than as specifically described above, whether by implication, estoppel, or otherwise.

**Tools**. The Open Specifications documentation does not require the use of Microsoft programming tools or programming environments in order for you to develop an implementation. If you have access to Microsoft programming tools and environments, you are free to take advantage of them. Certain Open Specifications documents are intended for use in conjunction with publicly available standards specifications and network programming art and, as such, assume that the reader either is familiar with the aforementioned material or has immediate access to it.

**Support.** For questions and support, please contact <u>dochelp@microsoft.com</u>.

# **Revision Summary**

Date	Revision History	Revision Class	Comments
8/8/2013	1.0	New	Released new document.
11/14/2013	2.0	Major	Updated and revised the technical content.
2/13/2014	2.0	None	No changes to the meaning, language, or formatting of the technical content.
5/15/2014	2.0	None	No changes to the meaning, language, or formatting of the technical content.
6/30/2015	2.0	None	No changes to the meaning, language, or formatting of the technical content.
7/14/2016	2.0	None	No changes to the meaning, language, or formatting of the technical content.
6/1/2017	2.0	None	No changes to the meaning, language, or formatting of the technical content.
9/12/2018	3.0	Major	Significantly changed the technical content.
4/7/2021	4.0	Major	Significantly changed the technical content.
4/23/2024	5.0	Major	Significantly changed the technical content.

# **Table of Contents**

		duction	
	1.1	Glossary	
	1.2	References	
	1.2.1	(Updated Section) Normative References	. 5
	1.2.2	(Updated Section) Informative References	. 5
	1.3	Overview	. 5
	1.4	Relationship to Other Protocols	. 5
	1.5	Prerequisites/Preconditions	
	1.6	Applicability Statement	
	1.7	Versioning and Capability Negotiation	
	1.8	Vendor-Extensible Fields	
	1.9	Standards Assignments	
		-	
2	Mess	ages	. 7
:	2.1	Transport	. 7
:	2.2	Message Syntax	
	2.2.1		
	2.2	.1.1 Id Enumeration	
	2.2.2	Structures	
		.2.1 Network Information Discovery Request	
		.2.2 SOCKADDR_STORAGE	
		.2.2.2.1 SOCKADDR_IN	
		.2.2.2.2 SOCKADDR_IN6	
		.2.3 Network Information Discovery Response	. c
	2.2.3		
	2.2.3	· ·	
	2.2.4 2.3	Directory Service Schema Elements	
•		·	
3		ocol Details	
:	3.1	Client Details	
	3.1.1		
	3.1.2	Timers	11
	3.1.3	Initialization	11
	3.1.4	Higher-Layer Triggered Events	11
	3.1.5	Message Processing Events and Sequencing Rules	
	3.1.6	Timer Events	
	3.1.7		
	3.2	Server Details	
	3.2.1	Abstract Data Model	
	3.2.2		
	3.2.3	Initialization	
	3.2.4	Higher-Layer Triggered Events	
	3.2.5	Message Processing Events and Sequencing Rules	
	3.2.6	Timer Events	
	3.2.7		
4	Proto	ocol Examples1	13
5	Saarr	rity	1 /
_		Security Considerations for Implementers	
	5.1		
	5.2	Index of Security Parameters	
6	(Upd	ated Section) Appendix A: Product Behavior	15
7	Chan	ge Tracking1	16
8	Inde	<b>x</b>	17

## 1 Introduction

The Server Network Information Discovery Protocol is used by protocol clients to discover protocol servers within a UDP broadcast/multicast boundary on the same network. It enables protocol clients to get the server's NetBIOS name, IP address, and networking configuration information.

Sections 1.5, 1.8, 1.9, 2, and 3 of this specification are normative. All other sections and examples in this specification are informative.

## 1.1 Glossary

This document uses the following terms:

- **broadcast**: A style of resource location or data transmission in which a client makes a request to all parties on a network simultaneously (a one-to-many communication). Also, a mode of resource location that does not use a name service.
- **Domain Name System (DNS)**: A hierarchical, distributed database that contains mappings of domain names to various types of data, such as IP addresses. DNS enables the location of computers and services by user-friendly names, and it also enables the discovery of other information stored in the database.
- **Internet Protocol version 4 (IPv4)**: An Internet protocol that has 32-bit source and destination addresses. IPv4 is the predecessor of IPv6.
- **Internet Protocol version 6 (IPv6)**: A revised version of the Internet Protocol (IP) designed to address growth on the Internet. Improvements include a 128-bit IP address size, expanded routing capabilities, and support for authentication and privacy.
- **multicast**: Allows a host to send data to only those destinations that specifically request to receive the data. In this way, multicasting differs from sending broadcast data, because broadcast data is sent to all hosts. multicasting saves network bandwidth because multicast data is received only by those hosts that request the data, and the data travels over any link only once. multicasting saves server bandwidth because a server has to send only one multicast message per network instead of one unicast message per receiver.
- **NetBIOS name**: A 16-byte address that is used to identify a NetBIOS resource on the network. For more information, see [RFC1001] and [RFC1002].
- **scope**: A range of IP addresses and associated configuration options that are allocated to DHCP clients in a specific subnet.
- **Unicode string**: A Unicode 8-bit string is an ordered sequence of 8-bit units, a Unicode 16-bit string is an ordered sequence of 16-bit code units, and a Unicode 32-bit string is an ordered sequence of 32-bit code units. In some cases, it could be acceptable not to terminate with a terminating null character. Unless otherwise specified, all Unicode strings follow the UTF-16LE encoding scheme with no Byte Order Mark (BOM).
- **User Datagram Protocol (UDP)**: The connectionless protocol within TCP/IP that corresponds to the transport layer in the ISO/OSI reference model.
- MAY, SHOULD, MUST, SHOULD NOT, MUST NOT: These terms (in all caps) are used as defined in [RFC2119]. All statements of optional behavior use either MAY, SHOULD, or SHOULD NOT.

#### 1.2 References

Links to a document in the Microsoft Open Specifications library point to the correct section in the most recently published version of the referenced document. However, because individual documents

in the library are not updated at the same time, the section numbers in the documents may not match. You can confirm the correct section numbering by checking the Errata.

## 1.2.1 (Updated Section) Normative References

We conduct frequent surveys of the normative references to assure their continued availability. If you have any issue with finding a normative reference, please contact dochelp@microsoft.com. We will assist you in finding the relevant information.

[RFC2119] Bradner, S., "Key words for use in RFCs to Indicate Requirement Levels", BCP 14, RFC 2119, March 1997, http://www.rfc-editor.org/rfcinfo/rfc2119.txt

[RFC768] Postel, J., "User Datagram Protocol", STD 6, RFC 768, August 1980, httphttps://www.rfc-editor.org/rfcinfo/rfc768.txt

## 1.2.2 (Updated Section) Informative References

[RFC1001] Network Working Group, "Protocol Standard for a NetBIOS Service on a TCP/UDP Transport: Concepts and Methods", RFC 1001, March 1987, <a href="https://www.ietfrfc-editor.org/rfcinfo">httphttps</a>://www.ietfrfc-editor.org/rfcinfo</a>/rfc1001<a href="https://www.ietfrfc-editor.org/rfcinfo">httphttps</a>://www.ietfrfc-editor.org/rfcinfo</a>

[RFC1002] Network Working Group, "Protocol Standard for a NetBIOS Service on a TCP/UDP Transport: Detailed Specifications", STD 19, RFC 1002, March 1987, <a href="https://www.rfc-editor.org/rfcinfo/rfc1002">https://www.rfc-editor.org/rfcinfo/rfc1002</a>, txt

#### 1.3 Overview

The Server Network Information Discovery Protocol defines a pair of request and response messages by which a protocol client can locate protocol servers within the broadcast /multicast scope. The protocol client can get network information from the servers, such as NetBIOS name (see [RFC1001] and [RFC1002]), Internet Protocol version 4 (IPv4), and Internet Protocol version 6 (IPv6) addresses. The protocol transports messages over User Datagram Protocol (UDP) as specified in [RFC768]. A protocol client sends a UDP package to the IPv4 broadcast address and the IPv6 link-local scope multicast address using UDP. Protocol servers reply to the protocol client with a UDP package containing its NetBIOS name and Domain Name System (DNS) configuration of the protocol server.

#### 1.4 Relationship to Other Protocols

The protocol relies on User Datagram Protocol (UDP) as specified in [RFC768].

### 1.5 Prerequisites/Preconditions

The protocol server allows the incoming UDP package from port 8912 in the firewall.

## 1.6 Applicability Statement

The protocol server and client are connected to the same subnet with IPv4 broadcast support or IPv6 link-local scope multicast support.

## 1.7 Versioning and Capability Negotiation

The protocol version specifies the interoperability capability of the protocol on different Windows operating systems. See section 6 for detailed product behaviors of protocol versions and corresponding supported operating system. Protocol servers and clients with different protocol versions are not able to negotiate with each other.

## 1.8 Vendor-Extensible Fields

None.

## 1.9 Standards Assignments

Parameter	Value	Reference
UDP port	8912	http://www.iana.org/assignments/service-names-port-numbers/service-names-port-numbers.xml

## 2 Messages

## 2.1 Transport

The protocol transports messages over UDP as specified in [RFC768]. A protocol client MUST send one UDP package to the broadcast (IPv4) address and multicast (IPv6 link-local scope all nodes) address using UDP port 8912. Protocol servers MUST reply to the protocol client with a UDP package containing its NetBIOS name and DNS configuration of the protocol server as specified later in this section.

### 2.2 Message Syntax

#### 2.2.1 Enumerations

#### 2.2.1.1 Id Enumeration

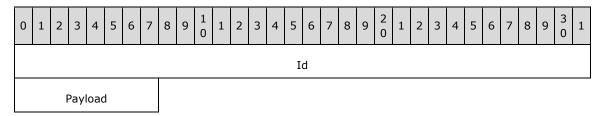
The **Id** enumeration is used to distinguish the Network Information Discovery request and Network Information Discovery response package types.

Field/Value	Description
RequestIdentifier 0x00000000	Indicates that the package is a Network Information Discovery request from the protocol client to the protocol server.
ResponseIdentifier 0xFFFFFFFF	Indicates that the package is a Network Information Discovery response from the protocol server to the protocol client.

#### 2.2.2 Structures

#### 2.2.2.1 Network Information Discovery Request

The package from protocol clients MUST set the **Id** field to **RequestIdentifier** and SHOULD include a single byte payload of any value.



**Id (4 bytes):** A message identifier to specify the package type of Network Information Discovery Request. The value MUST be **RequestIdentifier**, defined in 2.2.1.1.

**Payload (1 byte):** A package payload that contains the value.

#### 2.2.2.2 SOCKADDR\_STORAGE

**SOCKADDR\_STORAGE** is a 128-byte structure that is formatted as follows.

O	1	2	3	4	5	6	7	8	9	1	1	2	3	4	5	6	7	8	9	2	1	2	3	4	5	6	7	8	9	3	1
							Fan	nily													В	uffe	er (v	/ari	able	e)					
													Res	serv	ed	(va	riat	ole)													

**Family (2 bytes):** The address family of the socket. This field MUST contain one of the following values.

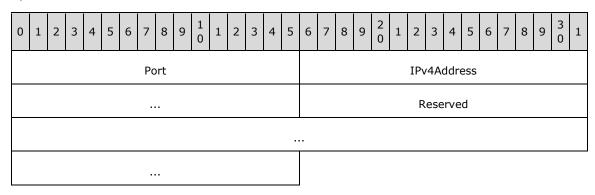
Value	Meaning
InterNetwork 0x0002	When set, this indicates an IPv4 address in the socket.
InterNetworkV6 0x0017	When set, this indicates an IPv6 address in the socket.

**Buffer (variable):** A variable-length buffer that contains the socket address information. If the value of the **Family** field is 0x0002, this field MUST be interpreted as SOCKADDR\_IN (section 2.2.2.2.1). Otherwise, if the value of the **Family** field is 0x0017, this field MUST be interpreted as SOCKADDR\_IN6 (section 2.2.2.2.2).

**Reserved (variable):** The remaining bytes within the size of the **SOCKADDR\_STORAGE** structure (128 bytes) MUST NOT be used and MUST be reserved. The server SHOULD set this to zero, and the client MUST ignore it on receipt.

## **2.2.2.2.1 SOCKADDR\_IN**

**SOCKADDR\_IN** is a 14-byte structure formatted as follows. All fields in this structure are in network byte order.



**Port (2 bytes):** This field MUST NOT be used and MUST be reserved. The server SHOULD set this field to zero, and the client MUST ignore it on receipt.

IPv4Address (4 bytes): The IPv4 address.

**Reserved (8 bytes):** This field MUST NOT be used and MUST be reserved. The server SHOULD set this field to zero, and the client MUST ignore it on receipt.

## 2.2.2.2.2 **SOCKADDR\_IN6**

**SOCKADDR\_IN6** is a 26-byte structure formatted as follows. All fields in this structure are in network byte order.

0	1	2	3	4	5	6	7	8	9	1	1	2	3	4	5	6	7	8	9	2	1	2	3	4	5	6	7	8	9	3	1
	Port														FlowInfo																
		IPv6Address (16 bytes)														IPv6Address (16 bytes)															
																ScopeId															
															·																

**Port (2 bytes):** This field MUST NOT be used and MUST be reserved. The server SHOULD set this field to zero, and the client MUST ignore it on receipt.

**FlowInfo (4 bytes):** The server SHOULD set this field to zero, and the client MUST ignore it on receipt.


IPv6Address (16 bytes): IPv6 address.

**ScopeId (4 bytes):** The server SHOULD set this field to zero, and the client MUST ignore it on receipt.

### 2.2.2.3 Network Information Discovery Response

The package from protocol servers MUST set all fields with the format described in this section. There is no alignment requirement for fields after the variable **SERVER\_NAME**, but all fields after that variable are presented in a specific structure with fixed size.

0	1	2	3	4	5	6	7	8	9	1 0	1	2	3	4	5	6	7	8	9	2	1	2	3	4	5	6	7	8	9	3	1
															I	d															
												SE	RVE	ER_	NAI	ΛE (	(vai	riab	le)												
														٧	ERS	SIO	N														
													LO	WE	ST_	VE	RSI	ON													
													I	Pv4	_DI	NS_	NUI	М													
											IΡ\	/4_	DN:	S_A	DD	RES	SS (	var	iabl	le)											



- **Id (4 bytes):** Message identifier to specify the package type of Network Information Discovery Response. The value MUST be **ResponseIdentifier**, defined in section 2.2.1.1.
- **SERVER\_NAME** (variable): The protocol server's NetBIOS name in a null-terminated Unicode string.
- **VERSION (4 bytes):** The current version of the protocol package. The protocol server MUST set this field to the corresponding protocol version it is using. The value for this field MUST be 256 or 512. If the field is set to 256, all fields starting from **IPv4\_DNS\_NUM** are ignored by the protocol client.
- **LOWEST\_VERSION (4 bytes):** The lowest version of the protocol package that the protocol server supports. The value of this field MUST be 256 or 512.
- **IPv4\_DNS\_NUM (4 bytes):** The number of elements stored in **IPv4\_DNS\_ADDRESS**. This field is set to a value greater than or equal to 0x00000000 if the following IP address fields are used. It is set to 0xFFFFFFFF to ignore all following fields in the message.
- **IPv4\_DNS\_ADDRESS (variable):** A list of IP addresses stored in the **SOCKADDR\_STORAGE** structure, 128 bytes each. The total number MUST be equal to **IPv4\_DNS\_NUM**.
- **IPv6\_DNS\_NUM (4 bytes):** The number of elements stored in **IPv6\_DNS\_ADDRESS**. The value MUST be greater than or equal to 0x00000000.
- **IPv6\_DNS\_ADDRESS (variable):** A list of IP addresses stored in the **SOCKADDR\_STORAGE** structure, 128 bytes each. The total number MUST be equal to **IPv6\_DNS\_NUM**.

#### 2.2.3 Namespaces

None.

### 2.2.4 Messages

Message	Description							
Network information discovery request	The UDP broadcast packages are sent from protocol clients to discover protocol servers within the broadcast scope.							
Network information discovery response	The UDP packages are sent from protocol servers to protocol clients to respond to the discovery package and to carry the protocol server network information.							

#### 2.3 Directory Service Schema Elements

None.

## 3 Protocol Details

#### 3.1 Client Details

#### 3.1.1 Abstract Data Model

None.

#### **3.1.2 Timers**

None.

#### 3.1.3 Initialization

None.

## 3.1.4 Higher-Layer Triggered Events

None.

#### 3.1.5 Message Processing Events and Sequencing Rules

The protocol client creates a socket on a randomly selected port and sends a Network Information Discovery Request with an Id (section 2.2.1.1) defined and a payload to the IPv4 broadcast address and IPv6 link-local all nodes multicast address.

The protocol client then listens to the same port waiting for the Network Information Discovery Response.

#### 3.1.6 Timer Events

None.

#### 3.1.7 Other Local Events

None.

#### 3.2 Server Details

#### 3.2.1 Abstract Data Model

None.

## **3.2.2 Timers**

None.

## 3.2.3 Initialization

The protocol server creates a UDP socket that listens to port 8912 when the protocol is started.

## 3.2.4 Higher-Layer Triggered Events

None.

## 3.2.5 Message Processing Events and Sequencing Rules

When the server receives a UDP Network Information Discovery request package from port 8912, it checks the **Id** in the package. If the **Id** is not a correct request **Id** as defined in section 2.2.1.1, the package is ignored. If the **Id** is the correct request **Id** as defined in section 2.2.1.1, the server finds the NetBIOS name and all DNS addresses on its network adapters and then sets the corresponding fields of the Network Information Discovery response package.

### 3.2.6 Timer Events

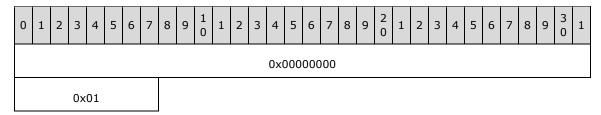
None.

### 3.2.7 Other Local Events

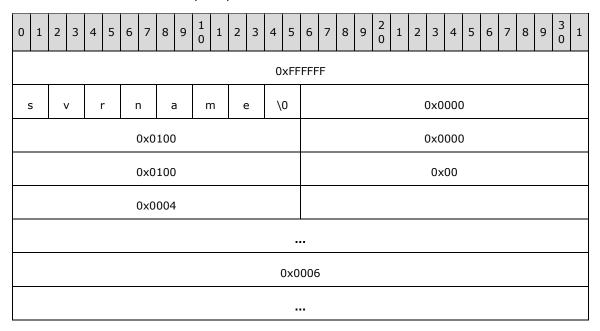
None.

# 4 Protocol Examples

Network Information Discovery Request



Network Information Discovery Response



The example response package's **IPv4\_DNS\_ADDRESS** field contains four elements of the **SOCKADDR\_STORAGE** structure, and the **IPv6\_DNS\_ADDRESS** field contains six elements of **SOCKADDR\_STORAGE** structure.

# **5** Security

## **5.1** Security Considerations for Implementers

None.

# **5.2 Index of Security Parameters**

None.

## 6 (Updated Section) Appendix A: Product Behavior

The information in this specification is applicable to the following Microsoft products or supplemental software. References to product versions include updates to those products.

- Windows Home Server 2011 server software
- Windows Small Business Server 2011 Essentials
- Windows Server 2012 operating system
- Windows Server 2012 R2 operating system
- Windows Server 2016 operating system
- Windows Server 2019 operating system
- Windows Server 2022 operating system

#### Windows Server 2025 operating system

Exceptions, if any, are noted in this section. If an update version, service pack or Knowledge Base (KB) number appears with a product name, the behavior changed in that update. The new behavior also applies to subsequent updates unless otherwise specified. If a product edition appears with the product version, behavior is different in that product edition.

Unless otherwise specified, any statement of optional behavior in this specification that is prescribed using the terms "SHOULD" or "SHOULD NOT" implies product behavior in accordance with the SHOULD or SHOULD NOT prescription. Unless otherwise specified, the term "MAY" implies that the product does not follow the prescription.

## 7 Change Tracking

This section identifies changes that were made to this document since the last release. Changes are classified as Major, Minor, or None.

The revision class **Major** means that the technical content in the document was significantly revised. Major changes affect protocol interoperability or implementation. Examples of major changes are:

- A document revision that incorporates changes to interoperability requirements.
- A document revision that captures changes to protocol functionality.

The revision class **Minor** means that the meaning of the technical content was clarified. Minor changes do not affect protocol interoperability or implementation. Examples of minor changes are updates to clarify ambiguity at the sentence, paragraph, or table level.

The revision class **None** means that no new technical changes were introduced. Minor editorial and formatting changes may have been made, but the relevant technical content is identical to the last released version.

The changes made to this document are listed in the following table. For more information, please contact dochelp@microsoft.com.

Section	Description	Revision class
6 Appendix A: Product Behavior	Added Windows Server 2025 to the list of applicable products.	Major

## 8 Index

#### Α

```
Abstract data model 11
  client 11
  server 11
Applicability 5
C
Capability negotiation 5
Change tracking 16
Client
  abstract data model 11
  higher-layer triggered events 11
  initialization 11
  message processing 11
  other local events 11
  sequencing rules 11
  timer events 11
  timers 11
D
Data model - abstract
  client 11
  server 11
Directory service schema elements 10
Elements - directory service schema 10
Examples - overview 13
F
Fields - vendor-extensible 6
G
Glossary 4
Higher-layer triggered events 12
  client 11
  server 12
Ι
Id enumeration 7
Implementer - security considerations 14
Index of security parameters 14
Informative references 5
Initialization 11
  client 11
  server 11
Introduction 4
```

Local events 12

#### М

Message processing 12 client 11 server 12 Messages Messages 10 Namespaces 10 network information discovery request 10 network information discovery response 10 transport 7 Messages message 10 Ν Namespaces 10 Namespaces message 10 Network information discovery request 10 Network Information Discovery Request packet 7 Network information discovery response 10 Normative references 5 0 Other local events client 11 server 12 Overview (synopsis) 5 Ρ packet 9 Parameters - security index 14 Preconditions 5 Prerequisites 5 Product behavior 15 Protocol example network information discovery request 13 network information discovery response 13 R References 4 informative 5 normative 5 Relationship to other protocols 5 Schema elements - directory service 10 Security implementer considerations 14 parameter index 14 Sequencing rules client 11 server 12 Server abstract data model 11 higher-layer triggered events 12 initialization 11 message processing 12 other local events 12 sequencing rules 12

timer events 12

timers 11 SOCKADDR\_IN packet 8 SOCKADDR\_IN6 packet 9 SOCKADDR\_STORAGE packet 7 Standards assignments 6

### Т

Timer events 12
client 11
server 12
Timers 11
client 11
server 11
Tracking changes 16
Transport 7
Triggered events - higher-layer
client 11
server 12

### V

Vendor-extensible fields 6 Versioning 5