[MS-RTPME-Diff]:

Real-Time Transport Protocol (RTP/RTCP): Microsoft Extensions

Intellectual Property Rights Notice for Open Specifications Documentation

- Technical Documentation. Microsoft publishes Open Specifications documentation ("this documentation") for protocols, file formats, data portability, computer languages, and standards support. Additionally, overview documents cover inter-protocol relationships and interactions.
- Copyrights. This documentation is covered by Microsoft copyrights. Regardless of any other terms that are contained in the terms of use for the Microsoft website that hosts this documentation, you can make copies of it in order to develop implementations of the technologies that are described in this documentation and can distribute portions of it in your implementations that use these technologies or in your documentation as necessary to properly document the implementation. You can also distribute in your implementation, with or without modification, any schemas, IDLs, or code samples that are included in the Open Specifications documentation.
- **No Trade Secrets**. Microsoft does not claim any trade secret rights in this documentation.
- Patents. Microsoft has patents that might cover your implementations of the technologies described in the Open Specifications documentation. Neither this notice nor Microsoft's delivery of this documentation grants any licenses under those patents or any other Microsoft patents. However, a given Open Specifications document might be covered by the Microsoft <u>Open</u> <u>Specifications Promise</u> or the <u>Microsoft Community Promise</u>. If you would prefer a written license, or if the technologies described in this documentation are not covered by the Open Specifications Promise or Community Promise, as applicable, patent licenses are available by contacting ipla@microsoft.com.
- License Programs. To see all of the protocols in scope under a specific license program and the associated patents, visit the Patent Map.
- Trademarks. The names of companies and products contained in this documentation might be covered by trademarks or similar intellectual property rights. This notice does not grant any licenses under those rights. For a list of Microsoft trademarks, visit -www.microsoft.com/trademarks.
- Fictitious Names. The example companies, organizations, products, domain names, email addresses, logos, people, places, and events that are depicted in this documentation are fictitious. No association with any real company, organization, product, domain name, email address, logo, person, place, or event is intended or should be inferred.

Reservation of Rights. All other rights are reserved, and this notice does not grant any rights other than as specifically described above, whether by implication, estoppel, or otherwise.

Tools. The Open Specifications documentation does not require the use of Microsoft programming tools or programming environments in order for you to develop an implementation. If you have access to Microsoft programming tools and environments, you are free to take advantage of them. Certain Open Specifications documents are intended for use in conjunction with publicly available standards specifications and network programming art and, as such, assume that the reader either is familiar with the aforementioned material or has immediate access to it.

Support. For questions and support, please contact dochelp@microsoft.com.

Revision Summary

Date	Revision History	Revision Class	Comments
4/8/2008	0.1	New	Version 0.1 release
6/20/2008	1.0	Major	Updated and revised the technical content.
7/25/2008	1.0.1	Editorial	Changed language and formatting in the technical content.
8/29/2008	1.0.2	Editorial	Changed language and formatting in the technical content.
10/24/2008	1.0.3	Editorial	Changed language and formatting in the technical content.
12/5/2008	1.1	Minor	Clarified the meaning of the technical content.
1/16/2009	1.2	Minor	Clarified the meaning of the technical content.
2/27/2009	1.3	Minor	Clarified the meaning of the technical content.
4/10/2009	1.3.1	Editorial	Changed language and formatting in the technical content.
5/22/2009	1.3.2	Editorial	Changed language and formatting in the technical content.
7/2/2009	1.3.3	Editorial	Changed language and formatting in the technical content.
8/14/2009	1.3.4	Editorial	Changed language and formatting in the technical content.
9/25/2009	1.4	Minor	Clarified the meaning of the technical content.
11/6/2009	1.4.1	Editorial	Changed language and formatting in the technical content.
12/18/2009	1.4.2	Editorial	Changed language and formatting in the technical content.
1/29/2010	1.4.3	Editorial	Changed language and formatting in the technical content.
3/12/2010	1.4.4	Editorial	Changed language and formatting in the technical content.
4/23/2010	1.4.5	Editorial	Changed language and formatting in the technical content.
6/4/2010	1.4.6	Editorial	Changed language and formatting in the technical content.
7/16/2010	1.4.6	None	No changes to the meaning, language, or formatting of the technical content.
8/27/2010	1.4.6	None	No changes to the meaning, language, or formatting of the technical content.
10/8/2010	1.4.6	None	No changes to the meaning, language, or formatting of the technical content.
11/19/2010	1.5	Minor	Clarified the meaning of the technical content.
1/7/2011	1.5	None	No changes to the meaning, language, or formatting of the technical content.
2/11/2011	1.5	None	No changes to the meaning, language, or formatting of the technical content.
3/25/2011	1.5	None	No changes to the meaning, language, or formatting of the technical content.
5/6/2011	1.5	None	No changes to the meaning, language, or formatting of the

Date	Revision History	Revision Class	Comments
			technical content.
6/17/2011	1.6	Minor	Clarified the meaning of the technical content.
9/23/2011	1.6	None	No changes to the meaning, language, or formatting of the technical content.
12/16/2011	1.6	None	No changes to the meaning, language, or formatting of the technical content.
3/30/2012	1.6	None	No changes to the meaning, language, or formatting of the technical content.
7/12/2012	1.6	None	No changes to the meaning, language, or formatting of the technical content.
10/25/2012	1.6	None	No changes to the meaning, language, or formatting of the technical content.
1/31/2013	1.6	None	No changes to the meaning, language, or formatting of the technical content.
8/8/2013	1.6	None	No changes to the meaning, language, or formatting of the technical content.
11/14/2013	1.6	None	No changes to the meaning, language, or formatting of the technical content.
2/13/2014	1.6	None	No changes to the meaning, language, or formatting of the technical content.
5/15/2014	1.6	None	No changes to the meaning, language, or formatting of the technical content.
6/30/2015	1.6	None	No changes to the meaning, language, or formatting of the technical content.
10/16/2015	1.6	None	No changes to the meaning, language, or formatting of the technical content.
7/14/2016	1.6	None	No changes to the meaning, language, or formatting of the technical content.
<u>6/1/2017</u>	<u>1.6</u>	None	No changes to the meaning, language, or formatting of the technical content.

Table of Contents

1 Intr	oduction	.6
1.1	Glossary	. 6
1.2	References	
1.2.1		
1.2.2	Informative References	. 9
1.3	Overview	
1.4	Relationship to Other Protocols	
1.5	Prerequisites/Preconditions	
1.6	Applicability Statement	11
1.7	Versioning and Capability Negotiation	
1.8	Vendor-Extensible Fields	
1.9	Standards Assignments	11
2 Mes	sages	12
2.1	Transport	
2.1.1		
2.2	Message Syntax	
2.2.1		
2.2.2		
2.2.3		
2.2.4		
2.2.5		
2.2.6		
2.2.7	RTCP Profile-Specific Extension	14
2.2	2.7.1 RTCP Profile-Specific Extension for Estimated Bandwidth	14
3 Prot	ocol Details	16
3.1	RTP Details	
3.1.1	Abstract Data Model	16
3.1.1 3.1.2	Abstract Data Model Timers	16 16
3.1.1 3.1.2 3.1.3	Abstract Data Model Timers Initialization	16 16 16
3.1.1 3.1.2 3.1.3 3.1.4	Abstract Data Model Timers Initialization Higher-Layer Triggered Events	16 16 16 17
3.1.1 3.1.2 3.1.3 3.1.4 3.1.4	Abstract Data Model Timers Initialization Higher-Layer Triggered Events Message Processing Events and Sequencing Rules	16 16 16 17 17
3.1.1 3.1.2 3.1.2 3.1.4 3.1.4 3.1.5 3.1.6	Abstract Data Model Timers Initialization Higher-Layer Triggered Events Message Processing Events and Sequencing Rules Timer Events	16 16 17 17 17
3.1.1 3.1.2 3.1.3 3.1.4 3.1.4	Abstract Data Model Timers Initialization Higher-Layer Triggered Events Message Processing Events and Sequencing Rules Timer Events Other Local Events	16 16 17 17 17 17
3.1.1 3.1.2 3.1.2 3.1.4 3.1.4 3.1.6 3.1.7	Abstract Data Model Timers Initialization Higher-Layer Triggered Events Message Processing Events and Sequencing Rules Timer Events. Other Local Events. RTCP Details.	16 16 17 17 17 17
3.1.1 3.1.2 3.1.2 3.1.4 3.1.5 3.1.6 3.1.7 3.2	Abstract Data Model Timers Initialization Higher-Layer Triggered Events Message Processing Events and Sequencing Rules Timer Events Other Local Events. RTCP Details. Abstract Data Model	16 16 17 17 17 17 17
3.1.1 3.1.2 3.1.2 3.1.4 3.1.5 3.1.6 3.1.7 3.2 3.2	Abstract Data Model Timers Initialization Higher-Layer Triggered Events Message Processing Events and Sequencing Rules Timer Events Other Local Events RTCP Details Abstract Data Model Timers	16 16 17 17 17 17 17 18 18
3.1.1 3.1.2 3.1.2 3.1.4 3.1.5 3.1.6 3.1.7 3.2 3.2 3.2.1 3.2.2	Abstract Data Model Timers Initialization Higher-Layer Triggered Events Message Processing Events and Sequencing Rules Timer Events Other Local Events RTCP Details. Abstract Data Model Timers Initialization	16 16 17 17 17 17 17 18 18 18
3.1.1 3.1.2 3.1.2 3.1.4 3.1.5 3.1.6 3.1.7 3.2 3.2 3.2.1 3.2.2 3.2.2	Abstract Data Model Timers Initialization Higher-Layer Triggered Events Message Processing Events and Sequencing Rules Timer Events Other Local Events RTCP Details Abstract Data Model Timers Initialization Higher-Layer Triggered Events	16 16 17 17 17 17 17 18 18 18 19
3.1.1 3.1.2 3.1.2 3.1.4 3.1.5 3.1.6 3.1.7 3.2 3.2.1 3.2.2 3.2.2 3.2.2 3.2.2	Abstract Data Model Timers Initialization Higher-Layer Triggered Events Message Processing Events and Sequencing Rules Timer Events Other Local Events RTCP Details Abstract Data Model Timers Initialization Higher-Layer Triggered Events Message Processing Events and Sequencing Rules	16 16 17 17 17 17 17 17 18 18 18 19
3.1.1 3.1.2 3.1.2 3.1.4 3.1.4 3.1.4 3.1.6 3.1.7 3.2 3.2.1 3.2.2 3.2.2 3.2.2 3.2.2 3.2.2 3.2.2	Abstract Data Model Timers Initialization Higher-Layer Triggered Events Message Processing Events and Sequencing Rules Timer Events Other Local Events RTCP Details Abstract Data Model Timers Initialization Higher-Layer Triggered Events Message Processing Events and Sequencing Rules Timer Events	16 16 17 17 17 17 17 17 18 18 18 19 19
3.1.1 3.1.2 3.1.2 3.1.4 3.1.5 3.1.6 3.1.7 3.2 3.2.1 3.2.2 3.2.2 3.2.6 3.2.7	Abstract Data Model Timers Initialization Higher-Layer Triggered Events Message Processing Events and Sequencing Rules Timer Events. Other Local Events. RTCP Details. Abstract Data Model Timers Initialization Higher-Layer Triggered Events Message Processing Events and Sequencing Rules Timer Events. Other Local Events.	16 16 17 17 17 17 17 17 18 18 18 19 19 19 20
3.1.1 3.1.2 3.1.2 3.1.4 3.1.5 3.1.6 3.1.7 3.2 3.2.1 3.2.2 3.2.2 3.2.2 3.2.4 3.2.5 3.2.6 3.2.7 4 Prot	Abstract Data Model Timers Initialization Higher-Layer Triggered Events Message Processing Events and Sequencing Rules Timer Events. Other Local Events. RTCP Details. Abstract Data Model Timers Initialization Higher-Layer Triggered Events Message Processing Events and Sequencing Rules Timer Events. Other Local Events.	16 16 17 17 17 17 17 17 18 18 18 19 19 20 21
3.1.1 3.1.2 3.1.2 3.1.4 3.1.5 3.1.6 3.1.7 3.2 3.2.1 3.2.2 3.2.2 3.2.2 3.2.2 3.2.4 3.2.5 3.2.6 3.2.7 4 Prot 4.1	Abstract Data Model Timers Initialization Higher-Layer Triggered Events Message Processing Events and Sequencing Rules Timer Events Other Local Events RTCP Details Abstract Data Model Timers Initialization Higher-Layer Triggered Events Message Processing Events and Sequencing Rules Timer Events Other Local Events SSRC Change Throttling	16 16 17 17 17 17 17 17 18 18 19 19 20 21 21
3.1.1 3.1.2 3.1.2 3.1.4 3.1.5 3.1.6 3.1.7 3.2 3.2.1 3.2.2 3.2.2 3.2.4 3.2.5 3.2.6 3.2.7 4 Prot 4.1 4.2	Abstract Data Model Timers Initialization Higher-Layer Triggered Events Message Processing Events and Sequencing Rules Timer Events Other Local Events Abstract Data Model Timers Initialization Higher-Layer Triggered Events Message Processing Events and Sequencing Rules Timer Events Other Local Events Other Local Events SSRC Change Throttling Bandwidth Estimation	16 16 17 17 17 17 17 17 17 17 18 18 19 19 20 20 21 21 21
3.1.1 3.1.2 3.1.2 3.1.4 3.1.5 3.1.6 3.1.7 3.2 3.2.1 3.2.2 3.2.2 3.2.6 3.2.7 4 Prot 4.1 4.2 4.3	Abstract Data Model Timers Initialization Higher-Layer Triggered Events Message Processing Events and Sequencing Rules Timer Events. Other Local Events. RTCP Details. Abstract Data Model. Timers Initialization. Higher-Layer Triggered Events Message Processing Events and Sequencing Rules Timer Events. Other Local Events. SSRC Change Throttling. Bandwidth Estimation Key Derivation.	16 16 17 17 17 17 17 18 18 18 19 19 20 21 21 21 21 22
3.1.1 3.1.2 3.1.2 3.1.4 3.1.5 3.1.6 3.1.7 3.2 3.2.1 3.2.2 3.2.2 3.2.6 3.2.7 4 Prot 4.1 4.2 4.3	Abstract Data Model Timers Initialization Higher-Layer Triggered Events Message Processing Events and Sequencing Rules Timer Events Other Local Events RTCP Details Abstract Data Model Timers Initialization Higher-Layer Triggered Events Message Processing Events and Sequencing Rules Timer Events Other Local Events Other Local Events SSRC Change Throttling Bandwidth Estimation Key Derivation	16 16 17 17 17 17 17 17 18 18 18 19 19 20 21 21 21 22 22 24
3.1.1 3.1.2 3.1.2 3.1.4 3.1.5 3.1.6 3.1.7 3.2 3.2.7 3.2.7 3.2.7 4.1 4.2 4.3 5 Secu 5.1	Abstract Data Model Timers Initialization Higher-Layer Triggered Events Message Processing Events and Sequencing Rules Timer Events Other Local Events RTCP Details Abstract Data Model Timers Initialization Higher-Layer Triggered Events Message Processing Events and Sequencing Rules Timer Events Other Local Events SSRC Change Throttling Bandwidth Estimation Key Derivation Security Considerations for Implementers	16 16 17 17 17 17 17 17 17 17 17 17 17 17 17
3.1.1 3.1.2 3.1.2 3.1.4 3.1.5 3.1.6 3.1.7 3.2 3.2.7 3.2.7 3.2.7 3.2.7 3.2.7 3.2.7 3.2.7 3.2.7 4.1 4.2 4.3 5 Secu	Abstract Data Model Timers Initialization Higher-Layer Triggered Events Message Processing Events and Sequencing Rules Timer Events Other Local Events RTCP Details Abstract Data Model Timers Initialization Higher-Layer Triggered Events Message Processing Events and Sequencing Rules Timer Events Other Local Events Other Local Events SSRC Change Throttling Bandwidth Estimation Key Derivation	16 16 17 17 17 17 17 17 17 17 17 17 17 17 17
3.1.1 3.1.2 3.1.2 3.1.4 3.1.5 3.1.6 3.1.7 3.2 3.2.1 3.2.2 3.2.2 3.2.2 3.2.2 3.2.4 3.2.2 3.2.4 3.2.2 3.2.4 3.2.5 3.2.6 3.2.7 4 Prot 4.1 4.2 4.3 5 Secu 5.1 5.2	Abstract Data Model Timers Initialization Higher-Layer Triggered Events Message Processing Events and Sequencing Rules Timer Events. Other Local Events. RTCP Details Abstract Data Model. Timers Initialization Higher-Layer Triggered Events Message Processing Events and Sequencing Rules Timer Events. Other Local Events. Other Local Events. SSRC Change Throttling. Bandwidth Estimation Key Derivation. Inity. Security Considerations for Implementers Index of Security Parameters	16 16 17 17 17 17 17 17 17 17 17 17 18 18 19 19 20 21 21 22 24 24 24
3.1.1 3.1.2 3.1.2 3.1.4 3.1.2 3.1.4 3.1.5 3.1.6 3.1.7 3.2 3.2.7 4.1 5.2 6 App	Abstract Data Model Timers Initialization Higher-Layer Triggered Events Message Processing Events and Sequencing Rules Timer Events. Other Local Events. RTCP Details. Abstract Data Model. Timers Initialization Higher-Layer Triggered Events Message Processing Events and Sequencing Rules Timer Events. Other Local Events. SSRC Change Throttling. Bandwidth Estimation Key Derivation Security Considerations for Implementers	16 16 17 17 17 17 17 17 17 17 18 18 18 19 19 20 21 21 22 22 24 24 24 24 24 24 24 25

1 Introduction

This document specifies the Real-Time Transport Protocol (RTP/RTCP) Microsoft Extensions (RTPME), a set of extensions to the base Real-Time Transport Protocol (RTP) specified in [RFC3550]. RTP is a set of network transport functions suitable for applications transmitting real-time data, such as audio and video, across multimedia endpoints.

Sections 1.5, 1.8, 1.9, 2, and 3 of this specification are normative. All other sections and examples in this specification are informative.

1.1 Glossary

This document uses the following terms:

- **base64 encoding**: A binary-to-text encoding scheme whereby an arbitrary sequence of bytes is converted to a sequence of printable ASCII characters, as described in [RFC4648].
- **cipher block chaining (CBC)**: A method of encrypting multiple blocks of plaintext with a block cipher such that each ciphertext block is dependent on all previously processed plaintext blocks. In the CBC mode of operation, the first block of plaintext is XOR'd with an Initialization Vector (IV). Each subsequent block of plaintext is XOR'd with the previously generated ciphertext block before encryption with the underlying block cipher. To prevent certain attacks, the IV must be unpredictable, and no IV should be used more than once with the same key. CBC is specified in [SP800-38A] section 6.2.
- **codec**: An algorithm that is used to convert media between digital formats, especially between raw media data and a format that is more suitable for a specific purpose. Encoding converts the raw data to a digital format. Decoding reverses the process.
- **conference**: A Real-Time Transport Protocol (RTP) session that includes more than one participant.
- **connectionless protocol**: A transport protocol that enables endpoints (5) to communicate without a previous connection arrangement and that treats each packet independently as a datagram. Examples of connectionless protocols are Internet Protocol (IP) and User Datagram Protocol (UDP).
- **connection-oriented transport protocol**: A transport protocol that enables endpoints (5) to communicate after first establishing a connection and that treats each packet according to the connection state. An example of a connection-oriented transport protocol is Transmission Control Protocol (TCP).
- **contributing source (CSRC)**: A source of a stream of RTP packets that has contributed to the combined stream produced by an RTP mixer. The mixer inserts a list of the synchronization source (SSRC) identifiers of the sources that contributed to the generation of a particular packet into the RTP header of that packet. This list is called the CSRC list. An example application is audio conferencing where a mixer indicates all the talkers whose speech was combined to produce the outgoing packet, allowing the receiver to indicate the current talker, even though all the audio packets contain the same SSRC identifier (that of the mixer). See [RFC3550] section 3.
- **Data Encryption Standard (DES)**: A specification for encryption of computer data that uses a 56-bit key developed by IBM and adopted by the U.S. government as a standard in 1976. For more information see [FIPS46-3].
- **datagram**: A style of communication offered by a network transport protocol where each message is contained within a single network packet. In this style, there is no requirement for establishing a session prior to communication, as opposed to a connection-oriented style.

- **Dual Tone Multiple Frequency (DTMF)**: The signaling system used in telephony systems, in which each digit is associated with two specific frequencies. Most commonly associated with telephone touch-tone keypads.
- **dual-tone multi-frequency (DTMF)**: In telephony systems, a signaling system in which each digit is associated with two specific frequencies. This system typically is associated with touch-tone keypads for telephones.
- **encryption**: In cryptography, the process of obscuring information to make it unreadable without special knowledge.
- **forward error correction (FEC)**: A process in which a sender uses redundancy to enable a receiver to recover from packet loss.
- jitter: A variation in a network delay that is perceived by the receiver of each packet.
- **MD5**: A one-way, 128-bit hashing scheme that was developed by RSA Data Security, Inc., as described in [RFC1321].
- **message digest algorithm 5 (MD5)**: A cryptographic hash function that generates 128 bits of hash value as specified in [RFC1321].
- **multimedia session**: A set of concurrent RTP sessions among a common group of participants. For example, a video conference (which is a multimedia session) can contain an audio RTP session and a video RTP session. See [RFC3550] section 3.
- **non-RTP means**: Protocols and mechanisms that might be needed in addition to RTP to provide a usable service. In particular, for multimedia conferences, a control protocol can distribute multicast addresses and keys for encryption, negotiate the encryption algorithm to be used, and define dynamic mappings between RTP payload type values and the payload formats they represent for formats that do not have a predefined payload type value. Examples of such protocols include the Session Initiation Protocol (SIP) ([RFC3261]), ITU Recommendation H.323, and applications using SDP ([RFC2327]), such as RTSP ([RFC2326]). For simple applications, electronic mail or a conference database can also be used. See [RFC3550] section 3.
- **packetization time (P-time)**: The amount, in milliseconds, of audio data that is sent in a single Real-Time Transport Protocol (RTP) packet.
- **participant**: A user who is participating in a conference or peer-to-peer call, or the object that is used to represent that user.
- **port**: The abstraction that transport protocols use to distinguish among multiple destinations within a given host computer. TCP/IP protocols identify ports by using small positive integers. The transport selectors (TSEL) used by the OSI transport layer are equivalent to ports. RTP depends upon the lower-layer protocol to provide some mechanism such as ports to multiplex the RTP and RTCP packets of a session. For more information, see [RFC3550] section 3.
- **Real-Time Transport Protocol (RTP)**: A network transport protocol that provides end-to-end transport functions that are suitable for applications that transmit real-time data, such as audio and video, as described in [RFC3550].
- **RTCP packet**: A control packet consisting of a fixed header part similar to that of RTP packets, followed by structured elements that vary depending upon the RTCP packet type. Typically, multiple RTCP packets are sent together as a compound RTCP packet in a single packet of the underlying protocol; this is enabled by the length field in the fixed header of each RTCP packet. See [RFC3550] section 3.
- **RTP packet**: A data packet consisting of the fixed RTP header, a possibly empty list of contributing sources, and the payload data. Some underlying protocols may require an encapsulation of the RTP packet to be defined. Typically one packet of the underlying protocol contains a single RTP

packet, but several RTP packets can be contained if permitted by the encapsulation method. See [RFC3550] section 3.

- **RTP payload**: The data transported by RTP in a packet, for example audio samples or compressed video data. For more information, see [RFC3550] section 3.
- **RTP session**: An association among a set of participants who are communicating by using the Real-Time Transport Protocol (RTP), as described in [RFC3550]. Each RTP session maintains a full, separate space of Synchronization Source (SSRC) identifiers.
- **Session Description Protocol (SDP)**: A protocol that is used for session announcement, session invitation, and other forms of multimedia session initiation. For more information see [MS-SDP] and [RFC3264].
- **Session Initiation Protocol (SIP)**: An application-layer control (signaling) protocol for creating, modifying, and terminating sessions with one or more participants. SIP is defined in [RFC3261].
- **silence suppression**: A mechanism for conserving bandwidth by detecting silence in the audio input and not sending packets that contain only silence.
- **stream**: A flow of data from one host to another host. May also be used to reference the flowing data.
- **streaming**: The act of transferring content from a sender to a receiver.
- **synchronization source (SSRC)**: The source of a stream of RTP packets, identified by a 32-bit numeric SSRC identifier carried in the RTP header so as not to be dependent upon the network address. All packets from a synchronization source form part of the same timing and sequence number space, so a receiver groups packets by synchronization source for playback. Examples of synchronization sources include the sender of a stream of packets derived from a signal source such as a microphone or a camera, or an RTP mixer. A synchronization source may change its data format (for example, audio encoding) over time. The SSRC identifier is a randomly chosen value meant to be globally unique within a particular RTP session. A participant need not use the same SSRC identifier for all the RTP sessions in a multimedia session; the binding of the SSRC identifiers is provided through RTCP. If a participant generates multiple streams in one RTP session, for example from separate video cameras, each MUST be identified as a different SSRC. See [RFC3550] section 3.
- **Synchronization Source (SSRC)**: A 32-bit identifier that uniquely identifies a media stream in a Real-Time Transport Protocol (RTP) session. An SSRC value is part of an RTP packet header, as described in [RFC3550].
- **throttling**: The enforcement of a limit in the frequency where an action can occur.
- **Unicode string**: A Unicode 8-bit string is an ordered sequence of 8-bit units, a Unicode 16-bit string is an ordered sequence of 16-bit code units, and a Unicode 32-bit string is an ordered sequence of 32-bit code units. In some cases, it could be acceptable not to terminate with a terminating null character. Unless otherwise specified, all Unicode strings follow the UTF-16LE encoding scheme with no Byte Order Mark (BOM).
- **User Datagram Protocol (UDP)**: The connectionless protocol within TCP/IP that corresponds to the transport layer in the ISO/OSI reference model.
- **UTF-8**: A byte-oriented standard for encoding Unicode characters, defined in the Unicode standard. Unless specified otherwise, this term refers to the UTF-8 encoding form specified in [UNICODE5.0.0/2007] section 3.9.
- **video encapsulation**: A mechanism for transporting video payload and metadata in Real-Time Transport Protocol (RTP) packets.

video frame: A single still image that is shown as part of a quick succession of images in a video.

MAY, SHOULD, MUST, SHOULD NOT, MUST NOT: These terms (in all caps) are used as defined in [RFC2119]. All statements of optional behavior use either MAY, SHOULD, or SHOULD NOT.

1.2 References

Links to a document in the Microsoft Open Specifications library point to the correct section in the most recently published version of the referenced document. However, because individual documents in the library are not updated at the same time, the section numbers in the documents may not match. You can confirm the correct section numbering by checking the Errata.

1.2.1 Normative References

We conduct frequent surveys of the normative references to assure their continued availability. If you have any issue with finding a normative reference, please contact dochelp@microsoft.com. We will assist you in finding the relevant information.

[FIPS46-3] FIPS PUBS, "Data Encryption Standard (DES)", FIPS PUB 46-3, October 1999, http://csrc.nist.gov/publications/fips/fips46-3/fips46-3.pdf

[RFC2119] Bradner, S., "Key words for use in RFCs to Indicate Requirement Levels", BCP 14, RFC 2119, March 1997, http://www.rfc-editor.org/rfc/rfc2119.txt

[RFC3550] Schulzrinne, H., Casner, S., Frederick, R., and Jacobson, V., "RTP: A Transport Protocol for Real-Time Applications", STD 64, RFC 3550, July 2003, http://www.ietf.org/rfc/rfc3550.txt

[RFC3551] Schulzrinne, H., and Casner, S., "RTP Profile for Audio and Video Conferences with Minimal Control", STD 65, RFC 3551, July 2003, http://www.ietf.org/rfc/rfc3551.txt

[RFC4733] Schulzrinne, H., and Taylor, T., "RTP Payload for DTMF Digits, Telephony Tones and Telephony Signals", RFC 4733, December 2006, http://www.ietf.org/rfc/rfc4733.txt

1.2.2 Informative References

[H323] ITU-T, "Packet-based multimedia communications systems", Recommendation H.323, June 2006, http://www.itu.int/rec/T-REC-H.323-200606-S/en

[MS-H245] Microsoft Corporation, "H.245 Protocol: Microsoft Extensions".

[MS-H26XPF] Microsoft Corporation, "Real-Time Transport Protocol (RTP/RTCP): H.261 and H.263 Video Streams Extensions".

[MS-RTPDT] Microsoft Corporation, "Real-Time Transport Protocol (RTP/RTCP): DTMF Digits, Telephony Tones and Telephony Signals Data Extensions".

[MS-RTPRAD] Microsoft Corporation, "Real-Time Transport Protocol (RTP/RTCP): Redundant Audio Data Extensions".

[MS-SDP] Microsoft Corporation, "Session Description Protocol (SDP) Extensions".

[MS-SIP] Microsoft Corporation, "Session Initiation Protocol Extensions".

1.3 Overview

The Real-Time Transport Protocol (RTP) [RFC3550] provides end-to-end delivery services for data with real-time characteristics. The Audio/Video (AV) profile, specified in the companion document [RFC3551], defines the AV-specific interpretations of profile-dependent fields.

RTPME specifies extensions to RTP as specified in [RFC3550] and [RFC3551]. RTP extensions define packet formats to convey additional information and behavioral changes to enhance host security. These extensions include the following:

- Synchronization Source (SSRC): RTPME limits the reception of RTP and RTCP packets from one SSRC of a participant at any given time in a unicast communication session. This limit prevents mixing of audio from multiple participants. In a multicast communication session, this protocol is capable of receiving RTP and RTCP packets from multiple participants at any given time in a multicast communication session.
- Bandwidth estimation: Microsoft has defined a new mechanism to estimate and communicate the bandwidth on a channel. One host sends a "RTCP Packet Pair". The other host can use the time interval between the "RTCP probe packet" and the "RTCP compound packet" of the same "RTCP Packet Pair" to estimate the bandwidth. When the receiver reaches a statistical average, this estimation is then communicated back through a Real-Time Transport Control Protocol (RTCP) profile extension.

1.4 Relationship to Other Protocols

RTPME sessions are usually initiated through an application layer control protocol such as Session Initiation Protocol (SIP) [MS-SIP] or H.323 [H323]. RTP transport parameters (protocol, IP, port) for sessions established through SIP are usually communicated through a multimedia session description protocol such as Session Description Protocol (SDP) Extensions [MS-SDP] or H.245 protocol [MS-H245]. Hosts communicate using UDP. RTP and RTCP packets can be encrypted and/or authenticated through the default algorithm Data Encryption Standard (DES) in cipher block chaining (CBC) mode as specified in [RFC3550]. For audio communications, RTP supports a redundancy mechanism for forward error correction (FEC) [MS-RTPRAD], as well as a mechanism for communicating Dual Tone Multiple Frequency (DTMF) [MS-RTPDT] events. Negotiation for these and other payload properties (including supported codecs, sampling rates, and dynamic payload type mappings) can also be done through SDP. For video communications, because data for a single frame can sometimes span more than one RTP packet, various video encapsulation methods can be used, such as H.261 and H.263 [MS-H26XPF].

The following figure illustrates this hierarchy between protocols. SIP, H.323, and SDP are not represented in this figure because they are parallel to RTP.

AUDIO	Payload	DTMF Events	VIDEO Payload								
(no redundancy)	FEC	DTMF over RTP	Video encapsulation								
MS-RTP											
Transport											

Figure 1: Hierarchy of the RTP protocol

1.5 Prerequisites/Preconditions

In order to establish an RTPME protocol session, the whole negotiation for transport (protocol, address, and port), payload (codec, payload type mapping, sampling rate, bit rate, and video

resolution), and encryption (protocol, algorithm, and key) parameters takes place by non-RTP means (such as SIP, H.323, or SDP).

1.6 Applicability Statement

This protocol is intended only to be a streaming protocol, carrying just the payload and the minimum of metadata needed for real-time rendering. Even RTCP is (intentionally) limited in negotiation and session control capabilities. Except for these few exceptions, all capability negotiation, session establishment, and session control is supposed to be done by non-RTP means, that is, through some other protocol (usually SIP, H.323, or SDP).

This protocol is a best effort protocol and, when run over unreliable transport, does not provide reliable transmission of every packet. Redundancy mechanisms, such as the one specified in [MS-RTPRAD], can reduce the impact of packet loss but not eliminate it.

This protocol is extremely time-sensitive, especially for voice communications. This means that the quality of the experience is very dependent upon the quality of the underlying network. Issues such as long delays, jitter, and high packet loss will all negatively affect the end-user experience. This means that the choice of protocol (connectionless or connection-oriented) and connection path (direct or through an intermediate host) affects the users' experience.

1.7 Versioning and Capability Negotiation

This protocol has the following versioning and capability negotiation constraints:

- Supported Transports: RTP is transport-agnostic and can be implemented over any connectionless
 or connection-oriented transport protocol. UDP is the most common transport protocol and is the
 only transport protocol specified in this document.
- Protocol Versions: The version of the RTP protocol is explicitly indicated on the V field of every RTP packet. Only version 2 of the RTP protocol is specified in this document.
- Capability Negotiation: Capability negotiation is done by non-RTP means, usually through a higher-level application layer protocol such as SIP, H.323, and SDP.

1.8 Vendor-Extensible Fields

The standard method for selecting codecs in the RTPME protocol is through payload types. [RFC3551] provides a default mapping for audio and video codecs that includes a range from hexadecimal 0x60 to 0x7F to be used for dynamic codec mapping. For each RTPME protocol session using a dynamically mapped codec, a mapping between a number inside this range and a specific codec MUST be negotiated through non-RTP means (for example, through SDP). Although there are no reserved or assigned numbers within this dynamic payload type range, some codecs are typically mapped to specific payload types. Some examples of dynamic payload type conventions can be found in section 2.2.1 of this document.

1.9 Standards Assignments

None.

2 Messages

2.1 Transport

RTPME MUST be supported over UDP using IPv4 only. When running over connectionless protocols such as UDP, each RTP packet MUST be transported in exactly one datagram. The total size of a single RTP packet (including all transport, network, and link-layer headers) MUST NOT exceed 1,500 bytes.

2.1.1 Confidentiality

RTPME uses the default Data Encryption Standard (DES) algorithm in CBC mode as specified in [RFC3550] section 9.1. Other encryption algorithms specified in [RFC3550] are not supported by RTPME. Encryption MAY be negotiated for an RTP session through Session Description Protocol (SDP) Extensions [MS-SDP]. When encrypted, both header and payload MUST be encrypted with the same encryption key for all RTP and RTCP packets.

RTPME MUST pad RTP/RTCP header and payload to a multiple of 8 bytes for DES CBC mode input. Padding for DES CBC mode MUST NOT change the value of the \mathbf{P} bit in RTP header.

RTPME MUST NOT support partial RTCP encryption which segregates compound RTCP packets.

2.2 Message Syntax

The section specifies syntax of the messages before encryption is applied to them.

2.2.1 RTP Packets

The syntax of the RTP header is as specified in [RFC3550]. The fields of the fixed RTP header have their usual meaning (specified in [RFC3550] and [RFC3551]) with the following additional notes.

Marker bit (M): In audio streams, if silence suppression is enabled, the Marker bit (M) SHOULD be one for the first packet of a talk spurt and zero for all other packets; failure to do so can result in reduced audio quality at the receiving end. If silence suppression is disabled, the Marker bit MAY be one for the first packet in the stream but SHOULD be zero for all other packets. In video streams, the Marker bit MUST be one for the last packet of each video frame and zero for all other packets.

Payload type (PT): The Payload type field identifies the format of the RTP payload and determines its interpretation by the application. Codecs that are not assigned to static payload types MUST be assigned to a payload type within the dynamic range (that is, between 0x60 and 0x7F). Additionally, DTMF payloads MUST use the same payload type for the send and receive directions. Codecs with payload type numbers on the static range MUST be used as specified in the following table; codecs with payload types on the dynamic range MAY use a different payload type number but MUST be used with the clock rate, packetization time (P-time), and number of channels as specified in the following table.

Payload type	Codec	Clock rate	P-times	Channels				
0x00	G.711 µ-Law	8000	20	1				
0x03	GSM 6.10	8000	40	1				
0x04	G.723.1	8000	30, 60, 90	1				

Audio:

Payload type	Codec	Clock rate	P-times	Channels
0x05	DVI4	8000	20	1
0x06	DVI4	16000	20	1
0x08	G.711 A-Law	8000	20	1
0x 6F	Siren	16000	20, 40	1
0x 70	G.722.1	16000	20	1

Video:

Payload type	Codec	Clock rate
0x1F	H.261	90000
0x22	H.263	90000

- **Synchronization Source (SSRC):** The **SSRC** field identifies the synchronization source. This identifier SHOULD be chosen randomly but MUST not be zero. The loop detection and collision resolution algorithms from [RFC3550] section 8.2 MAY be used. Regardless of loops or collisions, the **SSRC** SHOULD not be changed within 2 seconds of the start of the stream or a previous SSRC change, in order to prevent packets from being ignored by the throttling algorithm described in section 3.1.
- **CSRC list:** The **CSRC list** identifies the contributing sources (CSRC) for the payload contained in this packet, as defined by [RFC3550] section 5.1.

2.2.2 RTCP Compound Packets

Real-time Transport Control Protocol (RTCP) compound packets are a concatenation of simple RTCP packets, as specified in [RFC3550]. However, RTCP Source Description (SDES), RTCP Goodbye (BYE) ([RFC3550] section 6.6), RTCP Sender Report (SR), and RTCP Receiver Report (RR) ([RFC3550] section 6.4.2) MAY also be sent as simple packets (that is, only one RTCP packet, instead of a concatenation of two or more). Accordingly, this extension modifies the RTCP validation algorithm in [RFC3550] section A.2; it MUST accept simple RTCP SDES, RTCP BYE, RTCP SR, and RTCP RR packets. RTCP compound packets MAY carry one or more of the RTCP profile-specific extensions (section 2.2.7).

2.2.3 RTCP Probe Packet

The RTCP probe packet MUST be a simple (noncompound) SR packet with zero report blocks. This packet is used as the first packet of an RTCP packet pair for bandwidth estimation purposes.

2.2.4 RTCP Packet Pair

The RTCP packet pair is formed by an RTCP probe packet and an RTCP compound packet, which are sent back to back for bandwidth estimation purposes.

2.2.5 RTCP Sender Report (SR)

The syntax of the RTCP Sender Report is as specified in [RFC3550] section 6.4.1, with the following additional note.

Sender's packet count: The packet and octet counts SHOULD NOT include packet duplicates intentionally sent (for example, the retransmission of DTMF end packets specified in [RFC4733] section 2.5.1.4).

2.2.6 RTCP SDES

The RTCP SDES packets are as specified in [RFC3550] section 6.5, with the following exceptions:

- All text is null-terminated.
- The SDES PRIV is encoded the same way as SDES NAME; that is, the structure defined in [RFC3550] section 6.5.8 MUST NOT be used.

2.2.7 RTCP Profile-Specific Extension

The profile-specific extension is appended to the SR or RR reports and is used to carry additional information not contained in the SR or RR reports. It is a block of data that immediately follows the SR or RR report packets. As with the rest of the RTP and RTCP fields, all integer fields on profile-specific extensions are in network order (most significant byte first). If a profile-specific extension is not used, it still MUST be parsed correctly by the receiver, even if it is ignored.

0	1	2	3	4	5	6	7	8	9	1 0	1	2	3	4	5	6	7	8	9	2 0	1	2	3	4	5	6	7	8	9	3 0	1
	Туре									Length																					
	ExtensionInfo (variable)																														

The common header for such extensions is defined as follows.

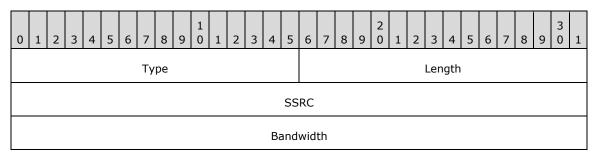
Type (2 bytes): The extension type.

Length (2 bytes): The extension length in bytes, including this header.

ExtensionInfo (variable): This field depends on the extension type.

2.2.7.1 RTCP Profile-Specific Extension for Estimated Bandwidth

The format of this extension is as follows:



Type (2 bytes): The extension type. This field MUST be set to 0x0001.

Length (2 bytes): The extension length in bytes, including this header. This field MUST be set to 0x000C.

SSRC (4 bytes): The SSRC for which the bandwidth estimated is being reported.

Bandwidth (4 bytes): A 32-bit signed integer. This is the estimated bandwidth in bits per second. A value of 0xFFFFFFD (-3) means that this host does not yet have enough measurements to generate a bandwidth estimate.

3 Protocol Details

3.1 RTP Details

The Synchronization Source (SSRC) throttling mechanism is used in unicast communication modes. SSRC throttling works by means of two states – "Active mode" and "Inactive mode". An RTP session starts in the Inactive mode. In the Inactive mode, the first RTP or RTCP packet received from a participant causes the RTP session to exit the Inactive mode and enter the Active mode. When the RTP session is in Active mode, only packets from the participant's SSRC are accepted. Packets with different SSRCs are dropped. The RTP session exits the Active mode and enters the Inactive mode when either an RTCP BYE is received from the participant or the participant times out.

This implies that the RTP session will accept RTP and RTCP packet from one SSRC only at any time. As long as the active SSRC continues to stream and does not time out and does not send an RTCP BYE, it will prevent any other SSRC from being accepted by the RTP session.

The timeout algorithm in [RFC3550] section 6.3.5 MUST be used to determine when a participant times out.

3.1.1 Abstract Data Model

This section describes a conceptual model of possible data organization that an implementation maintains to participate in this protocol. The described organization is provided to facilitate the explanation of how the protocol behaves. This protocol does not mandate that implementations adhere to this model as long as their external behavior is consistent with that described in this document.

SSRC throttling extension variable (per session):

LastGoodSSRC: Stores the SSRC to be accepted as valid (that is, the current SSRC for the stream).

3.1.2 Timers

The RTPME protocol has the following RTP-related timer, in addition to those specified in [RFC3550] and [RFC3551].

Participant timeout timer: This timer (or the timeout algorithm in [RFC3550] section 6.3.5) MUST be used to time out inactive participants. This timer MUST be set to 50 seconds. There MUST be one participant timeout timer per participant.

3.1.3 Initialization

LastGoodSSRC must be initialized to zero when the RTP session is created.

For RTPME, the encryption key MUST be derived as follows:

- 1. During negotiation, the encryption key phrase MUST be in base64-encoded format in the SDP as specified in [MS-SDP].
- 2. The key phrase MUST be base64 decoded into a Unicode string.
- 3. This Unicode string MUST be converted into a UTF-8 code point string.
- 4. This UTF-8 code point string MUST be hashed using the message digest algorithm 5 (MD5) algorithm.
- 5. The DES CBC key is the first 56 bits from output of the hash.

3.1.4 Higher-Layer Triggered Events

RTPME has no additional RTP-related higher-layer triggered events beyond those specified in [RFC3550] and [RFC3551].

3.1.5 Message Processing Events and Sequencing Rules

RTPME processes RTP-related packets as specified in [RFC3550] and [RFC3551], with the following additional notes:

- For every received RTP packet, the participant timeout timer of the participant respective to its SSRC MUST be restarted.
- The following actions SHOULD be executed on receipt of every RTP packet.

```
IF LastGoodSSRC != 0 THEN
IF SSRC != LastGoodSSRC THEN
Drop Packet
ENDIF
ELSE
LastGoodSSRC = SSRC
ENDIF
```

3.1.6 Timer Events

RTPME has the following RTP-related timer event processing rules, in addition to those specified in [RFC3550] and [RFC3551]:

Participant timeout timer expires: The receiver MUST delete the respective participant object and reset the **LastGoodSSRC** to zero.

3.1.7 Other Local Events

RTPME has no additional local RTP-related events, beyond those specified in [RFC3550] and [RFC3551].

3.2 RTCP Details

RTCP packets SHOULD be sent on every RTP session. Failure to do so can result in loss of functionality on the remote end because channel statistics such as loss rate and jitter will not be communicated. Failure to transmit RTCP packets can also cause the termination of the session by time out assuming silence suppression is enabled and there is a long period of silence. See section 3.1 or [RFC3550] section 6.3.5.

The bandwidth estimation works as follows: One host sends a pair of packets to another host, back to back. The receiver calculates the bandwidth on the link, based on the reception times and packet sizes. The receiver then combines multiple measurements to arrive at a bandwidth estimate that is communicated back to the sender through an extension to the RTCP report.

In order to accelerate bandwidth estimation, the session starts in a "normal" RTCP sending rate. Once enough RTCP packet pairs have been sent, or the receiver has successfully estimated the bandwidth, the session changes to the "fast" RTCP sending rate. A high-level overview of this behavior is illustrated in the following diagram. Detailed specifications of the states, transitions and actions are given in sections 3.2.1 to 3.2.7.

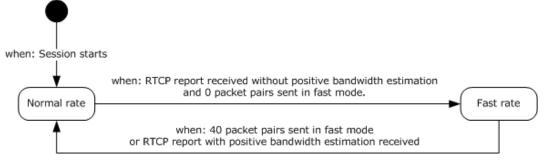


Figure 2: Bandwidth estimation

RTCP packet pairs SHOULD be sent as specified in this document. If packet pairs are not sent, the receiver MAY never send a bandwidth estimate back. Bandwidth estimates SHOULD be sent through the profile extension; failure to do so can result in reduced functionality on the remote end for features that need a bandwidth estimate. RTCP packet pairs MUST be correctly received and parsed but MAY not be used by the bandwidth calculation algorithm.

3.2.1 Abstract Data Model

This section describes a conceptual model of possible data organization that an implementation maintains to participate in this protocol. The described organization is provided to facilitate the explanation of how the protocol behaves. This protocol does not mandate that implementations adhere to this model as long as their external behavior is consistent with that described in this document.

- **RTCPSendingRate:** Defines the rate at which RTCP reports are sent. Reports are sent either at a fast rate or at the normal rate. The fast rate uses a fixed time interval (defined by the Fast RTCP sending timer). The normal rate uses a random time interval based on a value that scales with the number of **SSRCs** in the conference, as defined in [RFC3550] section 6.2.
- **FastRTCPPacketPairCount:** Keeps track of how many packet pairs have been sent at the fast RTCP send rate.

ReceivingRTCPPacketPairs: Indicates whether or not RTCP packet pairs have been received.

3.2.2 Timers

RTPME has the following RTCP-related timers, in addition to those specified in [RFC3550] and [RFC3551]:

- **RTCP Send timer:** When the RTCP send rate is "normal", its next value is computed as specified in [RFC3550] section 6.2. When RTCP send rate is fast, its next value MUST be set to 250 milliseconds. This timer is started each time an RTCP compound packet is sent and is used to schedule the sending of the next RTCP packet pairs.
- **RTCP Bye timer:** This timer MUST be set to 2 seconds; it is started when an RTCP BYE is received. There MUST be one timer per participant.

3.2.3 Initialization

RTPME has the following RTCP-related initialization requirements, in addition to those specified in [RFC3550] and [RFC3551].

RTCPSendingRate: Initialized to "normal" when the protocol starts.

FastRTCPPacketPairCount: Initialized to zero when the protocol starts.

ReceivingRTCPPacketPairs: Initialized to "false" when the protocol starts.

Encryption initialization is the same as specified in section 3.1.3.

3.2.4 Higher-Layer Triggered Events

RTPME has the following RTCP-related higher-layer triggered events, in addition to those specified in [RFC3550] and [RFC3551].

Application wishes to leave the RTP session: RTCP BYE packet MAY be sent immediately. When the BYE packet is sent immediately, the algorithm described in [RFC3550] section 6.3.7 is not used.

3.2.5 Message Processing Events and Sequencing Rules

RTPME processes RTCP-related packets as specified in [RFC3550] and [RFC3551], with the following additional notes.

The following rules apply to every RTCP packet:

• The participant timeout timer (section 3.1.2) corresponding to the packet's SSRC MUST be restarted.

The following rules apply to specific types of RTCP packets:

RTCP Probe Packet: Its arrival time is recorded and the packet is discarded.

RTCP Compound Packet: The following rules apply:

- If there is a record of a previous RTCP probe packet, **ReceivingRTCPPacketPairs** is set to "true" and an arrival time gap is computed as the difference between the arrival time of this packet and the probe packet, the packet length of the RTCP compound packet includes all headers up to the network layer. For example, if the transport mechanism is UDP the RTCP Compound Packet will include RTP, UDP, and IP headers. These two values are used to compute the bandwidth perceived by these two packets while traversing the path from their source up to their destination, as the RTCP compound packet length divided by the arrival time gap. The process of estimating bandwidth from individual calculations is implementation-specific.
- If FastRTCPPacketPairCount is zero and RTCPSendingRate is "normal", RTCPSendingRate is set to "fast", and the RTCP send timer MUST be set to 250 milliseconds. If the received packet has a profile specific extension with a positive bandwidth report, and RTCPSendingRate is "fast", that variable is set to "normal".

RTCP APP Packet: This packet is ignored.

RTCP BYE: The SSRC from which this packet was sent is designated as having sent an RTCP BYE and its RTCP bye timer is started.

3.2.6 Timer Events

RTPME has the following RTCP-related timer event processing rules, in addition to those specified in [RFC3550] and [RFC3551].

RTCP Send timer expires: A new RTCP probe and a new RTCP Compound packet are prepared and sent to the network destination. Both packets MUST be sent back to back, that is, the second one immediately after the first one. Restart the timer. If the **RTCPSendingRate** is "normal", compute a new value for this timer according to [RFC3550] Section 6.2. If the RTCPSendingRate is "fast", set the timer to 250 milliseconds, increment **FastRTCPPacketPairCount** by 1, and if that counter reaches 40, set **RTCPSendingRate** to "normal". If a report is being sent in the compound packet

and a bandwidth measurement (by RTCP packet pairs or any other method) was done in the last 30 seconds, a bandwidth estimation profile extension SHOULD be attached to each report. If the bandwidth estimate has not converged, the profile extension SHOULD send 0xfffffffd as bandwidth (see section 2.2.7.1). The sender MAY stop sending RTCP probe packets (that is, begin sending only RTCP Compound packets) if it determines that the receiver does not support processing of these packets.

RTCP Bye timer expires: The information associated with the SSRC that started this timer is deleted. If any packet from the same SSRC arrives after the timer has expired, this SSRC will be treated as a new participant.

3.2.7 Other Local Events

None.

4 Protocol Examples

In the following examples, only the fields relevant to the extension exemplified are shown. **Synchronization Source (SSRC)** are shown as 1, 2, 3, and 1000, and sequence numbers are shown starting from 1 for illustrative purposes. Real SSRCs are random, and sequence numbers start at a random value, as specified in section 2.1.1.

4.1 SSRC Change Throttling

The next diagram represents a flow of messages from the sender to the receiver.

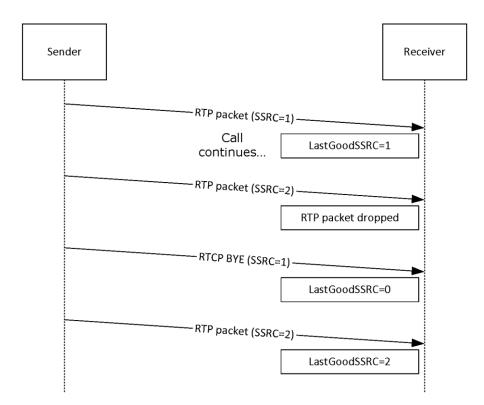


Figure 3: Flow of messages from sender to receiver

At the first **SSRC** change (from SSRC=1 to SSRC=2), RTP packets with SSRC=2 are dropped. When an RTPC BYE is received for SSRC=1, SSRC=2 becomes the new **LastGoodSSRC**. Packets with SSRC=2 are rendered.

4.2 Bandwidth Estimation

The next diagram represents an exchange of messages between two hosts.

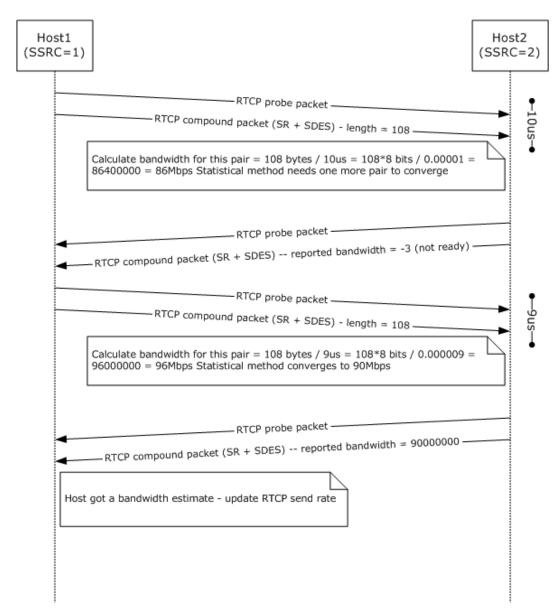


Figure 4: Exchange of messages between two hosts

On receipt of the first RTCP packet pair, Host2 would normally be able to calculate the bandwidth from the initial packet pair; however, its particular statistical method needs a second pair to converge. Host2 sends 0xFFFFFFD to Host1 in the bandwidth report to indicate that the estimation is not ready. After Host2 receives a second RTCP packet pair, Host2 calculates the bandwidth again. Because Host2's statistical method produces a result, Host2 sends that result back to Host1 on the next bandwidth report.

4.3 Key Derivation

Input from SDP [MS-SDP]:

k=base64:vzSywNPIJig9m/MkxCoVv1mSNAlPdKgf3cASr9lXvhrXXbnCfW5R45/YntIT

The Unicode string after base64 decoding:

```
\xbf4\xb2\xc0\xd3\xc8&(=\u203a\xf3$\xc4*\x15\xbfY\u20194\tot\xa8\x1f\xdd\x
c0\x12\xaf\xd9W\xbe\x1a\xd7]\xb9\xc2}nQ\xe3\u0178\xd8\u017e\xd2\x13
```

The UTF-8 string after being converted to UTF-8 code point:

```
\xc2\xbf4\xc2\xb2\xc3\x80\xc3\x93\xc3\x8&(=\xe2\x80\xba\xc3\xb3$\xc3\x84
*\x15\xc2\xbfY\xe2\x80\x994\t0t\xc2\xa8\x1f\xc3\x9d\xc3\x80\x12\xc2\xaf\xc
3\x99W\xc2\xbe\x1a\xc3\x97]\xc2\xb9\xc3\x82}nQ\xc3\xa3\xc5\xb8\xc3\x98\xc5
\xbe\xc3\x92\x13
```

Output:

DES CBC key is the first 56 bits of the 128-bit MD5 hash result. Note that according to [FIPS46-3], the parity bit is added for each 7 bits at the most significant position to form an 8-byte key. The following is the key with the parity bit.

01CE0B5B75DF401F

5 Security

5.1 Security Considerations for Implementers

There are no additional security considerations for RTPME beyond those specified in [RFC3550] and [RFC3551].

5.2 Index of Security Parameters

There are no additional security considerations for RTPME beyond those specified in [RFC3550] and [RFC3551].

6 Appendix A: Product Behavior

The information in this specification is applicable to the following Microsoft products or supplemental software. References to product versions include released service packs.

- Windows 2000 operating system
- Windows XP operating system
- Windows Server 2003 operating system

Exceptions, if any, are noted below. If a service pack or Quick Fix Engineering (QFE) number appears with the product version, behavior changed in that service pack or QFE. The new behavior also applies to subsequent service packs of the product unless otherwise specified. If a product edition appears with the product version, behavior is different in that product edition.

Unless otherwise specified, any statement of optional behavior in this specification that is prescribed using the terms "SHOULD" or "SHOULD NOT" implies product behavior in accordance with the SHOULD or SHOULD NOT prescription. Unless otherwise specified, the term "MAY" implies that the product does not follow the prescription.

7 Change Tracking

No table of changes is available. The document is either new or has had no changes since its last release.

8 Index

A

Abstract data model RTCP 18 RTP 16 Applicability 11

В

Bandwidth estimation example 21

С

Capability negotiation 11 Change tracking 26 Confidentiality 12

D

Data model - abstract RTCP 18 RTP 16

Е

```
Examples
bandwidth estimation 21
key derivation 22
overview 21
SSRC change throttling 21
```

F

Fields - vendor-extensible 11

G

Glossary 6

Н

Higher-layer triggered events RTCP 19 RTP 17

I

Implementer - security considerations 24 Index of security parameters 24 Informative references 9 Initialization RTCP 18 RTP 16 Introduction 6

Κ

Key derivation example 22

L

Local events RTCP 20 RTP 17

Μ

Message processing RTCP 19 RTP 17 Messages confidentiality 12 RTCP Compound Packets 13 RTCP Packet Pair 13 RTCP Probe Packet 13 RTCP Profile-Specific Extension 14 RTCP SDES 14 RTCP Sender Report (SR) 13 RTP Packets 12 syntax 12 transport 12

Ν

Normative references 9

0

Overview (synopsis) 10

Ρ

Packets RTCP compound 13 pair 13 probe 13 RTP 12 Parameters - security index 24 Preconditions 10 Prerequisites 10 Product behavior 25

R

References 9 informative 9 normative 9 Relationship to other protocols 10 Report - RTCP - sender 13 RTCP abstract data model 18 compound packets 13 higher-layer triggered events 19 initialization 18 local events 20 message processing 19 overview 17 packet pair 13 probe packets 13 SDES 14 sender report 13 sequencing rules 19 timer events 19 timers 18

RTCP Compound Packets message 13 RTCP Packet Pair message 13 RTCP Probe Packet message 13 RTCP Profile-Specific Extension message 14 RTCP SDES message 14 RTCP Sender Report (SR) message 13 rtcp_estimated_bandwidth packet 14 rtcp_extension_header packet 14 RTP abstract data model 16 higher-layer triggered events 17 initialization 16 local events 17 message processing 17 overview 16 packets 12 sequencing rules 17 timer events 17 timers 16 RTP Packets message 12

S

SDES - RTCP 14 Security implementer considerations 24 parameter index 24 Sequencing rules RTCP 19 RTP 17 SSRC change throttling example 21 Standards assignments 11 Syntax 12

т

Timer events RTCP 19 RTP 17 Timers RTCP 18 RTP 16 Tracking changes 26 Transport 12 Triggered events - higher-layer RTCP 19 RTP 17

V

Vendor-extensible fields 11 Versioning 11