[MS-RDPECLIP]:

Remote Desktop Protocol: Clipboard Virtual Channel Extension

Intellectual Property Rights Notice for Open Specifications Documentation

- **Technical Documentation.** Microsoft publishes Open Specifications documentation ("this documentation") for protocols, file formats, data portability, computer languages, and standards support. Additionally, overview documents cover inter-protocol relationships and interactions.
- **Copyrights**. This documentation is covered by Microsoft copyrights. Regardless of any other terms that are contained in the terms of use for the Microsoft website that hosts this documentation, you can make copies of it in order to develop implementations of the technologies that are described in this documentation and can distribute portions of it in your implementations that use these technologies or in your documentation as necessary to properly document the implementation. You can also distribute in your implementation, with or without modification, any schemas, IDLs, or code samples that are included in the documentation. This permission also applies to any documents that are referenced in the Open Specifications documentation.
- No Trade Secrets. Microsoft does not claim any trade secret rights in this documentation.
- Patents. Microsoft has patents that might cover your implementations of the technologies described in the Open Specifications documentation. Neither this notice nor Microsoft's delivery of this documentation grants any licenses under those patents or any other Microsoft patents. However, a given Open Specifications document might be covered by the Microsoft Open Specifications Promise or the Microsoft Community Promise. If you would prefer a written license, or if the technologies described in this documentation are not covered by the Open Specifications Promise or Community Promise, as applicable, patent licenses are available by contacting iplq@microsoft.com.
- **License Programs**. To see all of the protocols in scope under a specific license program and the associated patents, visit the <u>Patent Map</u>.
- **Trademarks**. The names of companies and products contained in this documentation might be covered by trademarks or similar intellectual property rights. This notice does not grant any licenses under those rights. For a list of Microsoft trademarks, visit www.microsoft.com/trademarks.
- **Fictitious Names**. The example companies, organizations, products, domain names, email addresses, logos, people, places, and events that are depicted in this documentation are fictitious. No association with any real company, organization, product, domain name, email address, logo, person, place, or event is intended or should be inferred.

Reservation of Rights. All other rights are reserved, and this notice does not grant any rights other than as specifically described above, whether by implication, estoppel, or otherwise.

Tools. The Open Specifications documentation does not require the use of Microsoft programming tools or programming environments in order for you to develop an implementation. If you have access to Microsoft programming tools and environments, you are free to take advantage of them. Certain Open Specifications documents are intended for use in conjunction with publicly available standards specifications and network programming art and, as such, assume that the reader either is familiar with the aforementioned material or has immediate access to it.

Support. For questions and support, please contact <u>dochelp@microsoft.com</u>.

Revision Summary

Date	Revision History	Revision Class	Comments
4/3/2007	0.01	New	Version 0.01 release
7/3/2007	1.0	Major	MLonghorn+90
7/20/2007	1.0.1	Editorial	Changed language and formatting in the technical content.
8/10/2007	1.0.2	Editorial	Changed language and formatting in the technical content.
9/28/2007	1.0.3	Editorial	Changed language and formatting in the technical content.
10/23/2007	1.0.4	Editorial	Changed language and formatting in the technical content.
11/30/2007	2.0	Major	Updated and revised the technical content.
1/25/2008	3.0	Major	Updated and revised the technical content.
3/14/2008	4.0	Major	Updated and revised the technical content.
5/16/2008	4.0.1	Editorial	Changed language and formatting in the technical content.
6/20/2008	4.0.2	Editorial	Changed language and formatting in the technical content.
7/25/2008	4.0.3	Editorial	Changed language and formatting in the technical content.
8/29/2008	4.0.4	Editorial	Changed language and formatting in the technical content.
10/24/2008	4.0.5	Editorial	Changed language and formatting in the technical content.
12/5/2008	4.0.6	Editorial	Changed language and formatting in the technical content.
1/16/2009	4.0.7	Editorial	Changed language and formatting in the technical content.
2/27/2009	4.0.8	Editorial	Changed language and formatting in the technical content.
4/10/2009	4.0.9	Editorial	Changed language and formatting in the technical content.
5/22/2009	4.0.10	Editorial	Changed language and formatting in the technical content.
7/2/2009	5.0	Major	Updated and revised the technical content.
8/14/2009	5.0.1	Editorial	Changed language and formatting in the technical content.
9/25/2009	5.1	Minor	Clarified the meaning of the technical content.
11/6/2009	6.0	Major	Updated and revised the technical content.
12/18/2009	7.0	Major	Updated and revised the technical content.
1/29/2010	8.0	Major	Updated and revised the technical content.
3/12/2010	8.0.1	Editorial	Changed language and formatting in the technical content.
4/23/2010	8.0.2	Editorial	Changed language and formatting in the technical content.
6/4/2010	8.1	Minor	Clarified the meaning of the technical content.
7/16/2010	8.1	None	No changes to the meaning, language, or formatting of the technical content.
8/27/2010	8.1	None	No changes to the meaning, language, or formatting of the

Date	Revision History	Revision Class	Comments
			technical content.
10/8/2010	8.1	None	No changes to the meaning, language, or formatting of the technical content.
11/19/2010	8.1	None	No changes to the meaning, language, or formatting of the technical content.
1/7/2011	8.1	None	No changes to the meaning, language, or formatting of the technical content.
2/11/2011	8.1	None	No changes to the meaning, language, or formatting of the technical content.
3/25/2011	8.1	None	No changes to the meaning, language, or formatting of the technical content.
5/6/2011	8.1	None	No changes to the meaning, language, or formatting of the technical content.
6/17/2011	8.2	Minor	Clarified the meaning of the technical content.
9/23/2011	8.2	None	No changes to the meaning, language, or formatting of the technical content.
12/16/2011	9.0	Major	Updated and revised the technical content.
3/30/2012	9.0	None	No changes to the meaning, language, or formatting of the technical content.
7/12/2012	9.0	None	No changes to the meaning, language, or formatting of the technical content.
10/25/2012	9.0	None	No changes to the meaning, language, or formatting of the technical content.
1/31/2013	9.0	None	No changes to the meaning, language, or formatting of the technical content.
8/8/2013	9.0	None	No changes to the meaning, language, or formatting of the technical content.
11/14/2013	9.0	None	No changes to the meaning, language, or formatting of the technical content.
2/13/2014	9.0	None	No changes to the meaning, language, or formatting of the technical content.
5/15/2014	9.0	None	No changes to the meaning, language, or formatting of the technical content.
6/30/2015	10.0	Major	Significantly changed the technical content.
9/8/2015	10.0.1	Editorial	Changed language and formatting in the technical content.
10/16/2015	10.0.2	Editorial	Changed language and formatting in the technical content.
7/14/2016	10.0.3	Editorial	Changed language and formatting in the technical content.
6/1/2017	10.0.3	None	No changes to the meaning, language, or formatting of the technical content.

Date	Revision History	Revision Class	Comments
9/15/2017	11.0	Major	Significantly changed the technical content.
12/1/2017	11.0	None	No changes to the meaning, language, or formatting of the technical content.
3/16/2018	12.0	Major	Significantly changed the technical content.
9/12/2018	13.0	Major	Significantly changed the technical content.

Table of Contents

1	Introduction	
	1.1 Glossary	
	1.2 References	
	1.2.1 Normative References	
	1.2.2 Informative References	
	1.3 Overview	
	1.3.1 Clipboard Basics	. 9
	1.3.1.1 Data Types	10
	1.3.1.1.1 Generic	10
	1.3.1.1.2 Palette	10
	1.3.1.1.3 Metafile	10
	1.3.1.1.4 File List	10
	1.3.1.1.5 File Stream	10
	1.3.1.2 Clipboard Format	11
	1.3.1.3 Monitoring Clipboard Updates	11
	1.3.1.4 Delayed Rendering of Clipboard Data	12
	1.3.2 Clipboard Redirection Virtual Channel Protocol	12
	1.3.2.1 Initialization Sequence	
	1.3.2.2 Data Transfer Sequences	
	1.3.2.2.1 Copy Sequence	
	1.3.2.2.2 Locking and Unlocking Clipboard Data	14
	1.3.2.2.3 Paste Sequence	14
	1.3.2.3 Interacting with Local Clipboard and Applications	14
	1.4 Relationship to Other Protocols	16
	1.5 Prerequisites/Preconditions	
	1.6 Applicability Statement	
	1.7 Versioning and Capability Negotiation	16
		16
	1.8 Vendor-Extensible Fields	
_	1.8 Vendor-Extensible Fields	17
2	1.8 Vendor-Extensible Fields	17 18
2	1.8 Vendor-Extensible Fields	17 18 18
2	1.8 Vendor-Extensible Fields 1.9 Standards Assignments Messages 2.1 Transport 2.2 Message Syntax	17 18 18 18
2	1.8 Vendor-Extensible Fields 1.9 Standards Assignments Messages 2.1 Transport 2.2 Message Syntax 2.2.1 Clipboard PDU Header (CLIPRDR_HEADER)	17 18 18 18 18
2	1.8 Vendor-Extensible Fields 1.9 Standards Assignments Messages 2.1 Transport 2.2 Message Syntax 2.2.1 Clipboard PDU Header (CLIPRDR_HEADER) 2.2.2 Initialization Sequence	17 18 18 18 18
2	1.8 Vendor-Extensible Fields 1.9 Standards Assignments Messages 2.1 Transport 2.2 Message Syntax 2.2.1 Clipboard PDU Header (CLIPRDR_HEADER) 2.2.2 Initialization Sequence 2.2.2.1 Clipboard Capabilities PDU (CLIPRDR_CAPS)	17 18 18 18 19
2	1.8 Vendor-Extensible Fields 1.9 Standards Assignments Messages 2.1 Transport 2.2 Message Syntax 2.2.1 Clipboard PDU Header (CLIPRDR_HEADER) 2.2.2 Initialization Sequence 2.2.2.1 Clipboard Capabilities PDU (CLIPRDR_CAPS) 2.2.2.1.1 Capability Set (CLIPRDR_CAPS_SET)	17 18 18 18 19 19
2	1.8 Vendor-Extensible Fields 1.9 Standards Assignments Messages 2.1 Transport 2.2 Message Syntax 2.2.1 Clipboard PDU Header (CLIPRDR_HEADER) 2.2.2 Initialization Sequence 2.2.2.1 Clipboard Capabilities PDU (CLIPRDR_CAPS) 2.2.2.1.1 Capability Set (CLIPRDR_CAPS_SET) 2.2.2.1.1 General Capability Set (CLIPRDR_GENERAL_CAPABILITY)	17 18 18 18 19 19 20 20
2	1.8 Vendor-Extensible Fields 1.9 Standards Assignments Messages 2.1 Transport 2.2 Message Syntax 2.2.1 Clipboard PDU Header (CLIPRDR_HEADER) 2.2.2 Initialization Sequence 2.2.2.1 Clipboard Capabilities PDU (CLIPRDR_CAPS) 2.2.2.1.1 Capability Set (CLIPRDR_CAPS) 2.2.2.1.1 General Capability Set (CLIPRDR_GENERAL_CAPABILITY) 2.2.2.2.2 Server Monitor Ready PDU (CLIPRDR_MONITOR_READY)	17 18 18 18 19 19 20 21
2	1.8 Vendor-Extensible Fields 1.9 Standards Assignments Messages 2.1 Transport 2.2 Message Syntax 2.2.1 Clipboard PDU Header (CLIPRDR_HEADER) 2.2.2 Initialization Sequence 2.2.2.1 Clipboard Capabilities PDU (CLIPRDR_CAPS) 2.2.2.1 Clipboard Capability Set (CLIPRDR_CAPS) 2.2.2.1.1 Capability Set (CLIPRDR_CAPS_SET) 2.2.2.1.1.1 General Capability Set (CLIPRDR_GENERAL_CAPABILITY) 2.2.2.2 Server Monitor Ready PDU (CLIPRDR_MONITOR_READY) 2.2.2.3 Client Temporary Directory PDU (CLIPRDR_TEMP_DIRECTORY)	17 18 18 18 19 19 20 21 22
2	1.8 Vendor-Extensible Fields 1.9 Standards Assignments Messages 2.1 Transport 2.2 Message Syntax 2.2.1 Clipboard PDU Header (CLIPRDR_HEADER) 2.2.2 Initialization Sequence 2.2.2.1 Clipboard Capabilities PDU (CLIPRDR_CAPS) 2.2.2.1 Clipboard Capabilities PDU (CLIPRDR_CAPS) 2.2.2.1.1 Capability Set (CLIPRDR_CAPS_SET) 2.2.2.1.1 General Capability Set (CLIPRDR_GENERAL_CAPABILITY) 2.2.2.2 Server Monitor Ready PDU (CLIPRDR_MONITOR_READY) 2.2.2.3 Client Temporary Directory PDU (CLIPRDR_TEMP_DIRECTORY) 2.2.3 Copy Sequence	17 18 18 18 19 20 21 22 22
2	1.8 Vendor-Extensible Fields 1.9 Standards Assignments. Messages	17 18 18 18 19 20 21 22 22 22
2	1.8 Vendor-Extensible Fields 1.9 Standards Assignments. Messages	17 18 18 18 19 20 21 22 22 22 23
2	1.8 Vendor-Extensible Fields 1.9 Standards Assignments. Messages. 2.1 Transport 2.2 Message Syntax 2.2.1 Clipboard PDU Header (CLIPRDR_HEADER) 2.2.2 Initialization Sequence 2.2.2.1 Clipboard Capabilities PDU (CLIPRDR_CAPS) 2.2.2.1.1 Capability Set (CLIPRDR_CAPS_SET) 2.2.2.1.1 General Capability Set (CLIPRDR_GENERAL_CAPABILITY) 2.2.2.2 Server Monitor Ready PDU (CLIPRDR_MONITOR_READY) 2.2.2.3 Client Temporary Directory PDU (CLIPRDR_TEMP_DIRECTORY) 2.2.3 Copy Sequence 2.2.3.1 Format List PDU (CLIPRDR_FORMAT_LIST) 2.2.3.1.1 Short Format Names (CLIPRDR_SHORT_FORMAT_NAMES) 2.2.3.1.1.1 Short Format Name (CLIPRDR_SHORT_FORMAT_NAMES)	17 18 18 18 19 20 21 22 22 22 23
2	1.8 Vendor-Extensible Fields 1.9 Standards Assignments. Messages	17 18 18 18 19 20 21 22 22 23 23
2	1.8 Vendor-Extensible Fields 1.9 Standards Assignments Messages 2.1 Transport 2.2 Message Syntax 2.2.1 Clipboard PDU Header (CLIPRDR_HEADER) 2.2.2 Initialization Sequence 2.2.2.1 Clipboard Capabilities PDU (CLIPRDR_CAPS) 2.2.2.1 Clapboard Capabilities PDU (CLIPRDR_CAPS) 2.2.2.1.1 Capability Set (CLIPRDR_CAPS_SET) 2.2.2.1.1.1 General Capability Set (CLIPRDR_GENERAL_CAPABILITY) 2.2.2.2 Server Monitor Ready PDU (CLIPRDR_MONITOR_READY) 2.2.2.3 Client Temporary Directory PDU (CLIPRDR_TEMP_DIRECTORY) 2.2.3 Copy Sequence 2.2.3.1 Format List PDU (CLIPRDR_FORMAT_LIST) 2.2.3.1.1 Short Format Names (CLIPRDR_SHORT_FORMAT_NAMES) 2.2.3.1.2 Long Format Names (CLIPRDR_LONG_FORMAT_NAMES) 2.2.3.1.2 Long Format Names (CLIPRDR_LONG_FORMAT_NAMES)	17 18 18 18 19 20 21 22 23 23 24
2	1.8 Vendor-Extensible Fields 1.9 Standards Assignments	17 18 18 18 19 20 21 22 22 23 23 24 24
2	1.8 Vendor-Extensible Fields 1.9 Standards Assignments	17 18 18 18 19 20 21 22 23 23 24 25
2	1.8 Vendor-Extensible Fields 1.9 Standards Assignments	17 18 18 18 19 20 21 22 23 24 25 25
2	1.8 Vendor-Extensible Fields 1.9 Standards Assignments	17 18 18 18 19 20 22 22 23 24 24 25 25 25
2	1.8 Vendor-Extensible Fields 1.9 Standards Assignments Messages	17 18 18 18 19 20 22 22 23 24 24 25 26 26
2	1.8 Vendor-Extensible Fields 1.9 Standards Assignments Messages	17 18 18 18 19 20 21 22 23 24 25 26 26 26
2	1.8 Vendor-Extensible Fields 1.9 Standards Assignments Messages 2.1 Transport 2.2 Message Syntax 2.2.1 Clipboard PDU Header (CLIPRDR_HEADER) 2.2.2 Initialization Sequence 2.2.2.1 Clipboard Capabilities PDU (CLIPRDR_CAPS) 2.2.2.1.1 Capability Set (CLIPRDR_CAPS_SET) 2.2.2.1.1 General Capability Set (CLIPRDR_GENERAL_CAPABILITY) 2.2.2.2 Server Monitor Ready PDU (CLIPRDR_MONITOR_READY) 2.2.2.3 Client Temporary Directory PDU (CLIPRDR_TEMP_DIRECTORY) 2.2.3 Copy Sequence 2.2.3.1 Format List PDU (CLIPRDR_FORMAT_LIST) 2.2.3.1.1 Short Format Names (CLIPRDR_SHORT_FORMAT_NAMES) 2.2.3.1.1.1 Short Format Name (CLIPRDR_SHORT_FORMAT_NAMES) 2.2.3.1.2 Long Format Names (CLIPRDR_LONG_FORMAT_NAMES) 2.2.3.1.2.1 Long Format Name (CLIPRDR_LONG_FORMAT_NAME) 2.2.3.1.2.1 Format Data Response PDU (CLIPRDR_FORMAT_DATA_REQUEST) 2.2.5.1 Format Data Response PDU (CLIPRDR_FORMAT_DATA_RESPONSE)	17 18 18 18 18 19 20 21 22 22 23 24 25 26 26 26
2	1.8 Vendor-Extensible Fields 1.9 Standards Assignments Messages	17 18 18 18 18 19 19 20 12 22 22 23 24 25 26 26 26 26

2.2.5.2.2.1 Palette Entry (PALETTEENTRY)	
2.2.5.2.3 Packed File List (CLIPRDR_FILELIST)	28
2.2.5.2.3.1 File Descriptor (CLIPRDR_FILEDESCRIPTOR)	29
2.2.5.3 File Contents Request PDU (CLIPRDR_FILECONTENTS_REQUEST)	30
2.2.5.4 File Contents Response PDU (CLIPRDR_FILECONTENTS_RESPONSE)	32
3 Protocol Details	33
3.1 Common Details	
3.1.1 Abstract Data Model	33
3.1.1.1 Clipboard Format ID Map	
3.1.1.2 File List	
3.1.1.3 Direct File Access	
3.1.2 Timers	
3.1.3 Initialization	
3.1.4 Higher-Layer Triggered Events	
3.1.4.1 Local Clipboard Update	
3.1.4.2 Local Paste Operation	
3.1.5 Processing Events and Sequencing Rules	
3.1.5.1 Processing a Clipboard PDU	
3.1.5.2 Copy Sequence	JJ
3.1.5.2.2 Processing a Format List PDU	
3.1.5.2.3 Sending a Format List Response PDU	
3.1.5.2.4 Processing a Format List Response PDU	
3.1.5.3 Locking and Unlocking Clipboard Data	
3.1.5.3.1 Sending a Lock Clipboard Data PDU	
3.1.5.3.2 Processing a Lock Clipboard Data PDU	36
3.1.5.3.3 Sending an Unlock Clipboard Data PDU	
3.1.5.3.4 Processing a Unlock Clipboard Data PDU	36
3.1.5.4 Paste Sequence	
3.1.5.4.1 Sending a Format Data Request PDU	
3.1.5.4.2 Processing a Format Data Request PDU	
3.1.5.4.3 Sending a Format Data Response PDU	
3.1.5.4.4 Processing a Format Data Response PDU	
3.1.5.4.5 Sending a File Contents Request PDU	
3.1.5.4.6 Processing a File Contents Request PDU	
3.1.5.4.7 Sending a File Contents Response PDU	38
3.1.5.4.8 Processing a File Contents Response PDO	
3.1.7 Other Local Events	
3.2 Client Details	
3.2.1 Abstract Data Model	
3.2.1.1 Server Capabilities	
3.2.2 Timers	
3.2.3 Initialization	
3.2.4 Higher-Layer Triggered Events	
3.2.5 Processing Events and Sequencing Rules	
3.2.5.1 Initialization Sequence	40
3.2.5.1.1 Processing a Server Clipboard Capabilities PDU	
3.2.5.1.2 Processing a Monitor Ready PDU	40
3.2.5.1.3 Sending a Client Clipboard Capabilities PDU	
3.2.5.1.4 Sending a Temporary Directory PDU	
3.2.6 Timer Events	
3.2.7 Other Local Events	
3.3 Server Details	
3.3.1 Abstract Data Model	
3.3.1.1 Client Capabilities	
J.J.I.Z Client remporary Directory	41

	3	Initialization Higher-Layer Triggered Events Processing Events and Sequencing Rules 5.5.1 Initialization Sequence 5.3.5.1.1 Sending a Server Clipboard Capabilities PDU	41 41 41 41
	_	S.3.5.1.2 Sending a Monitor Ready PDU	
		3.3.5.1.4 Processing a Temporary Directory PDU	
	3.3.6		
	3.3.7		
4	Prot	ocol Examples	43
-	4.1	Annotated Initialization Sequence	
	4.1.1		
	4.1.2	· · · · · · · · · · · · · · · · · · ·	
	4.1.3		
	4.1.4		
	4.1.5		
	4.1.6		
	4.2	Annotated Copy Sequence	
	4.2.1	· · · ·	
	4.2.2		
	4.3	Locking and Unlocking Clipboard Data	
	4.3.1		
	4.3.2		
	4.4	Annotated Paste Sequence	
	4.4.1		
	4.4.2	· · · · · · · · · · · · · · · · · · ·	
	4.4.3	•	
		3.1 Requesting the Size of a File	
		3.2 Requesting the Contents of a File	
	4.4.4		
		4.4.1 Sending the Size of a File	
		4.4.2 Sending the Contents of a File	
	4.4.5		
	4.4.6		
	4.5	Retrieving a File List	
	4.5.1		
	4.5.2		
	4.5.3	·	
	4.5.4		
_		·	
5		Considerations for Implementars	
	5.1	Security Considerations for Implementers	
	5.2	Index of Security Parameters	
6	Appe	endix A: Product Behavior	80
7	Char	nge Tracking	ጸ1
<i>.</i>			

1 Introduction

The goal of the Remote Desktop Protocol: Clipboard Virtual Channel Extension is to allow users to seamlessly transfer data, via the system clipboard, between applications that are running on different computers. To accomplish this objective, the Remote Desktop Protocol: Clipboard Virtual Channel Extension specifies how to keep two distinct system clipboards in sync so that at any given time, the data available to an application on one computer (via its local clipboard) is identical to the data available to another application on a remote computer (via its local clipboard).

Sections 1.5, 1.8, 1.9, 2, and 3 of this specification are normative. All other sections and examples in this specification are informative.

1.1 Glossary

This document uses the following terms:

client: A computer on which the remote procedure call (RPC) client is executing.

endpoint: A network-specific address of a remote procedure call (RPC) server process for remote procedure calls. The actual name and type of the endpoint depends on the RPC protocol sequence that is being used. For example, for RPC over TCP (RPC Protocol Sequence ncacn_ip_tcp), an endpoint might be TCP port 1025. For RPC over Server Message Block (RPC Protocol Sequence ncacn_np), an endpoint might be the name of a named pipe. For more information, see [C706].

little-endian: Multiple-byte values that are byte-ordered with the least significant byte stored in the memory location with the lowest address.

peer: The entity being authenticated by the authenticator.

protocol data unit (PDU): Information that is delivered as a unit among peer entities of a network and that may contain control information, address information, or data. For more information on remote procedure call (RPC)-specific PDUs, see [C706] section 12.

server: A computer on which the remote procedure call (RPC) server is executing.

Unicode: A character encoding standard developed by the Unicode Consortium that represents almost all of the written languages of the world. The **Unicode** standard [UNICODE5.0.0/2007] provides three forms (UTF-8, UTF-16, and UTF-32) and seven schemes (UTF-8, UTF-16, UTF-16 BE, UTF-16 LE, UTF-32, UTF-32 LE, and UTF-32 BE).

virtual channel: A transport used for communication between a client and a server component over a main data connection, in 1600-byte chunks, as specified in Static Virtual Channels in [MS-RDPBCGR].

MAY, SHOULD, MUST, SHOULD NOT, MUST NOT: These terms (in all caps) are used as defined in [RFC2119]. All statements of optional behavior use either MAY, SHOULD, or SHOULD NOT.

1.2 References

Links to a document in the Microsoft Open Specifications library point to the correct section in the most recently published version of the referenced document. However, because individual documents in the library are not updated at the same time, the section numbers in the documents may not match. You can confirm the correct section numbering by checking the <u>Errata</u>.

1.2.1 Normative References

We conduct frequent surveys of the normative references to assure their continued availability. If you have any issue with finding a normative reference, please contact dochelp@microsoft.com. We will assist you in finding the relevant information.

[MS-RDPBCGR] Microsoft Corporation, "Remote Desktop Protocol: Basic Connectivity and Graphics Remoting".

[MS-WMF] Microsoft Corporation, "Windows Metafile Format".

[RFC2119] Bradner, S., "Key words for use in RFCs to Indicate Requirement Levels", BCP 14, RFC 2119, March 1997, http://www.rfc-editor.org/rfc/rfc2119.txt

1.2.2 Informative References

[MSDN-SHELLCLIP] Microsoft Corporation, "Shell Clipboard Formats", http://msdn.microsoft.com/en-us/library/bb776902.aspx

1.3 Overview

This section describes the fundamentals of the system clipboard and gives a high-level overview of the operation of the Remote Desktop Protocol: Clipboard Virtual Channel Extension.

1.3.1 Clipboard Basics

The system clipboard provided by modern operating systems allows users to transfer data of various formats between applications that are running on the same computer.

To copy data from one application to another, a user first places a selection of data onto the clipboard. This is called a "copy operation". The user then switches to another application and, after having navigated to an appropriate location within this application, the data is extracted from the clipboard and inserted into the target location. This is called a "paste" operation.

The copy and paste operations are two distinct actions and form the basis for clipboard manipulation. The copy operation always takes place before the paste operation to guarantee that the correct data is transferred. The passage of time between the copy and paste operations does not affect the outcome of the transfer of data.

System clipboards are not limited to holding one particular format of data at a given time. Instead, they provide the ability to store data of various formats simultaneously. For example, assume that a user has copied some text to the clipboard. The application that places the text onto the clipboard can place multiple formats of that text onto the clipboard, such as **Unicode**, ASCII 8, or a graphical image representation. This flexibility enables a wide spectrum of applications to extract data from the clipboard. For example, some applications might be able to manipulate only ASCII 8 text. By allowing both Unicode and ASCII 8 formats to coexist on the clipboard, ASCII 8-only applications can obtain text from applications that natively manipulate Unicode characters, but are flexible enough to place data onto the clipboard in a wider array of formats.

Basic programmatic access to the clipboard provided by an operating system usually ensures that any application has the ability to do the following:

- Place data onto the clipboard.
- Extract data from the clipboard.
- Enumerate the data formats available on the clipboard.

Register to receive notifications when the system clipboard is updated.

Applications that leverage operating system-supplied clipboard functionality can share data seamlessly, provided that the data is of the appropriate format. Of course, if an application does not make use of system-supplied clipboard functionality, its ability to exchange data with other applications is constrained and limited to ad-hoc or proprietary mechanisms.

1.3.1.1 Data Types

Data placed onto the clipboard can conform to any format, and any application can use this data as long as it is able to correctly interpret the format. The type of data that can be transferred by using the Remote Desktop Protocol: Clipboard Virtual Channel Extension is divided into five categories:

- Generic data (section 1.3.1.1.1)
- Palette data (section 1.3.1.1.2)
- Metafile data (section 1.3.1.1.3)
- File List data (section 1.3.1.1.4)
- File Stream data (section 1.3.1.1.5)

These five classes of data are the only data formats manipulated by the Remote Desktop Protocol: Clipboard Virtual Channel Extension.

1.3.1.1.1 Generic

Generic data is not manipulated or re-encoded by the Remote Desktop Protocol: Clipboard Virtual Channel Extension. It is treated as opaque and passed from one **virtual channel endpoint** to another without any modification.

1.3.1.1.2 Palette

Palette data contains a predefined set of mappings from a given index to a red, green, and blue (RGB) triplet. Each triplet represents a color in the additive RGB color space. Palette data to be transferred between **virtual channel endpoints** is specially encoded for transport on the wire by the Remote Desktop Protocol: Clipboard Virtual Channel Extension.

1.3.1.1.3 Metafile

A Windows metafile (as specified in [MS-WMF] section 2) is a collection of structures that can store an image in an application-independent format. The stored image can be recreated by processing the metafile structures. Also called a vector image, a metafile contains a sequence of drawing commands and settings. The commands and settings recorded in a metafile object can be rendered on a display, output by a printer or plotter, stored in memory, or saved to a file or stream. Metafile data to be transferred between virtual channel endpoints is specially encoded and decoded for transport on the wire by the Remote Desktop Protocol: Clipboard Virtual Channel Extension.

1.3.1.1.4 File List

A File List contains a list of files to be transferred.

1.3.1.1.5 File Stream

A File Stream encapsulates the contents of a file that resides on some form of long-term storage. The Remote Desktop Protocol: Clipboard Virtual Channel Extension provides the ability to transfer selected chunks of a file between virtual channel endpoints, as opposed to having to transfer the entire file

image. A File Stream can also be part of a larger collection of streams, where each stream can be referenced independently (for example, when transferring a group of files).

1.3.1.2 Clipboard Format

All data copied to a system clipboard has to conform to a format specification, known as a Clipboard Format. Each Clipboard Format is identified by a unique numeric format ID. This format ID is used to tag the data on the clipboard so that any application enumerating the contents of the clipboard is able to determine the format of the data without having to extract and analyze it.

A textual name can also be associated with each Clipboard Format. This format name is required when the Clipboard Format ID that identifies the format is not constant across computer systems. For example, the Clipboard Format name for "XYZ Drawing Image" can be identified by the Clipboard Format ID "0x1234" on one system, but "0x4321" on another.

Some formats can be implicit to an operating system and hence be represented by a hard-coded numeric Clipboard Format ID that is constant across all computers running that operating system. In this case, a Clipboard Format name is not required because the well-known Clipboard Format ID can always be used to uniquely identify the type.

It is the responsibility of the operating system to assign unique Clipboard Format IDs and to manage the associated Clipboard Format names of data that can be placed on the system clipboard.

Within the context of the Remote Desktop Protocol: Clipboard Virtual Channel Extension, the $\frac{\text{Palette (section 1.3.1.1.2)}}{\text{Palette (section 1.3.1.1.2)}}$ and $\frac{\text{Metafile (section 1.3.1.1.3)}}{\text{Metafile (section 1.3.1.1.3)}}$ format types use the following hard-coded Clipboard Format IDs.

Format name	Format ID
Palette (section 1.3.1.1.2)	9
Metafile (section 1.3.1.1.3)	3

When referring to palette or metafile data within the context of the Remote Desktop Protocol: Clipboard Virtual Channel Extension **PDUs**, these Clipboard Format IDs are always used.

Within the context of the Remote Desktop Protocol: Clipboard Virtual Channel Extension, the File List format type uses the following hard-coded Clipboard Format name.

Format name	Format Name	
File List (section 1.3.1.1.4)	"FileGroupDescriptorW"	

When referring to File List data within the context of the Remote Desktop Protocol: Clipboard Virtual Channel Extension PDUs, this Clipboard Format name is always used.

1.3.1.3 Monitoring Clipboard Updates

To be able to keep two independent system clipboards in sync, it is necessary to monitor both in order to detect when one of them has been updated with new <u>Clipboard Formats (section 1.3.1.2)</u>. This monitoring can be carried out by polling the contents of both clipboards on a regular basis to determine if the contents have been updated. A more efficient mechanism than polling is to register for update notifications when the clipboard is changed; however, the ability to register for update notifications might not be available on all operating systems.

1.3.1.4 Delayed Rendering of Clipboard Data

Delayed rendering is a data transfer principle that makes it possible to keep two clipboards in sync while minimizing the network bandwidth required for communication. The underlying premise of delayed rendering is that data needs to be provided only when requested. When a copy operation takes place, the actual data associated with the <u>Clipboard Format (section 1.3.1.2)</u> is not copied onto the remote clipboard. Only the format ID that represents the Clipboard Format is placed on the clipboard. The data associated with the Clipboard Format is sent only if a paste operation is executed. The Remote Desktop Protocol: Clipboard Virtual Channel Extension requires that the system clipboard support delayed rendering of data to ensure the efficiency of clipboard synchronization.

1.3.2 Clipboard Redirection Virtual Channel Protocol

The Remote Desktop Protocol: Clipboard Virtual Channel Extension is divided into two distinct sequences:

- Initialization Sequence (section 1.3.2.1)
- Data Transfer Sequence (section 1.3.2.2)

During the Initialization Sequence, the connection is set up and capabilities and settings exchanged. The transfer of <u>Clipboard Format</u> IDs, names, and data takes place during the Data Transfer Sequence.

1.3.2.1 Initialization Sequence

The goal of the Initialization Sequence is to establish the **client** and the **server** capabilities, exchange settings, and synchronize the initial state of the client and server clipboards.

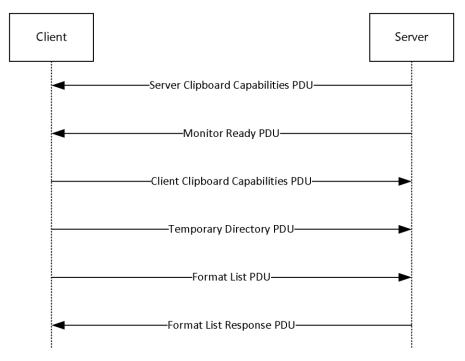


Figure 1: Clipboard Redirection Initialization Sequence

 The server sends a <u>Clipboard Capabilities PDU</u> to the client to advertise the capabilities that it supports.

- 2. The server sends a Monitor Ready PDU to the client.
- 3. Upon receiving the Monitor Ready PDU, the client transmits its capabilities to the server by using a Clipboard Capabilities PDU.
- 4. The client sends the <u>Temporary Directory PDU</u> to inform the server of a location on the client file system that can be used to deposit files being copied to the client. To make use of this location, the server has to be able to access it directly. At this point, the client and the server capability negotiation is complete.
- 5. The final stage of the Initialization Sequence involves synchronizing the <u>Clipboard Formats</u> on the server clipboard with the client. This is accomplished by effectively mimicking a copy operation on the client by forcing it to send a <u>Format List PDU</u>.
- 6. The server responds with a Format List Response PDU.

1.3.2.2 Data Transfer Sequences

The goal of the Data Transfer Sequences is to perform a copy or paste operation. The diagram that follows presents a possible data transfer sequence.

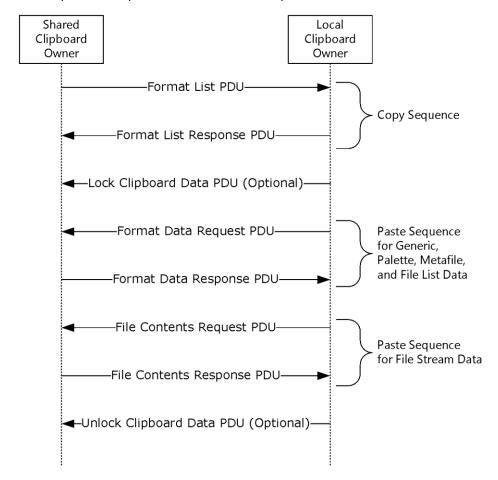


Figure 2: Data transfer using the shared clipboard

1. The sequence of messages for a copy operation is the same for all format types, as specified in section <u>1.3.2.2.1</u>.

2. However, the messages exchanged to transfer File Stream data during a paste operation differs from those used to transfer other format data, as specified in section 1.3.2.2.3.

1.3.2.2.1 Copy Sequence

The goal of the Copy Sequence is to synchronize the list of available formats across the client and the server clipboards.

The Format List PDU is sent by the Remote Desktop Protocol: Clipboard Virtual Channel Extension **virtual channel endpoint** on which the local clipboard has been updated. This endpoint is called the "Shared Clipboard Owner." The Format List PDU contains a list of the updated formats that are available on the clipboard of the Shared Owner. The recipient of the Format List PDU has to update its local system clipboard with IDs of the <u>Clipboard Formats</u> that are available on the Shared Owner, and then send the <u>Format List Response PDU</u> in response. The sender of the Format List Response PDU is called the "Local Clipboard Owner." The format data is delay rendered, as specified in section <u>1.3.1.4</u>.

1.3.2.2.2 Locking and Unlocking Clipboard Data

The <u>Lock Clipboard Data PDU</u> can be sent at any point in time by a Local Clipboard Owner after the clipboard capabilities and temporary directory have been exchanged in the Clipboard Initialization Sequence. The purpose of this PDU is to request that the Shared Clipboard Owner retain all File Stream data on the clipboard until the <u>Unlock Clipboard Data PDU</u> is received.

1.3.2.2.3 Paste Sequence

The goal of the Paste Sequence is to transfer the data for a single format from the Shared Clipboard Owner to the Local Clipboard Owner.

The <u>Format Data Request PDU</u> is sent by the Local Clipboard Owner in response to a paste operation. This **PDU** contains the Clipboard Format ID, relative to the Shared Clipboard Owner's system, of the data that is required to complete the paste operation on the Local Clipboard Owner. The Shared Clipboard Owner retrieves the requested data from its local system clipboard and sends it to the Local Clipboard Owner in a <u>Format Data Response PDU</u>.

The <u>File Contents Request PDU</u> and <u>File Contents Response PDU</u> are used to implement the transfer of files. The Local Clipboard Owner first requests the list of files available from the clipboard. Upon receipt of this list, the Local Clipboard Owner can request the contents of a file listed therein by sending a File Contents Request PDU to the Shared Clipboard Owner. The resultant file contents data is transmitted by the Shared Clipboard Owner to the Local Clipboard Owner by using a File Contents Response PDU.

1.3.2.3 Interacting with Local Clipboard and Applications

The following diagram and accompanying explanation illustrate how an application, the system clipboards, and the Remote Desktop Protocol: Clipboard Virtual Channel Extension endpoints interact during a copy-and-paste operation.

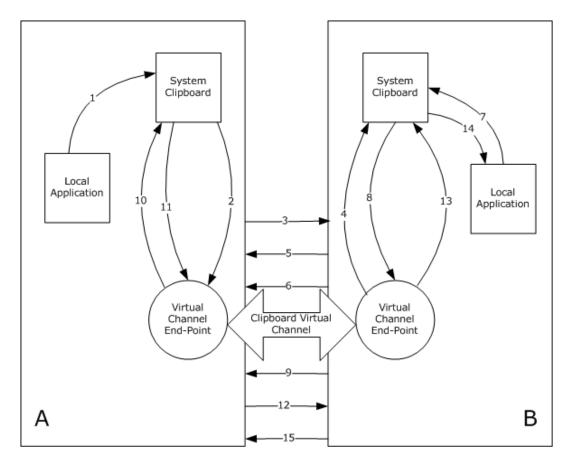


Figure 3: Interaction of applications, the system clipboards, and virtual channel endpoints

The copy phase is performed in steps 1 through 5 and the paste phase is performed in steps 6 through 15:

- 1. Local Application A copies data to System Clipboard A.
- 2. Virtual Channel Endpoint A is notified of the clipboard update.
- 3. A list of formats on System Clipboard A are sent to Virtual Channel Endpoint B in a Format List PDU.
- 4. Virtual Channel Endpoint B updates System Clipboard B.
- 5. Virtual Channel Endpoint B confirms success of System Clipboard B update in a Format List Response PDU.
- 6. Virtual Channel Endpoint B sends the optional <u>Lock Clipboard Data PDU</u> to request that any File Stream data on System Clipboard A remain accessible until the <u>Unlock Clipboard Data PDU</u> is sent.
- 7. Local Application B requests data from System Clipboard B.
- 8. System Clipboard B requests delay-rendered data from Virtual Channel Endpoint B.
- 9. Virtual Channel Endpoint B sends a request for data of requested type using a <u>Format Data</u> <u>Request PDU</u> or <u>File Contents Request PDU</u>.
- 10. Virtual Channel Endpoint A requests data from System Clipboard A.
- 11. System Clipboard A returns data to Virtual Channel Endpoint A.

- 12. Data is sent to Virtual Channel Endpoint B using a <u>Format Data Response PDU</u> or <u>File Contents</u> Response PDU.
- 13. Virtual Channel Endpoint B supplies System Clipboard B with data.
- 14. System Clipboard B supplies Application B with data.
- 15. Virtual Channel Endpoint B sends the optional Unlock Clipboard Data PDU.

1.4 Relationship to Other Protocols

The Remote Desktop Protocol: Clipboard Virtual Channel Extension is embedded in a static **virtual channel** transport, as specified in [MS-RDPBCGR] sections 1.3.3, 2.2.6 and 3.1.5.2.

1.5 Prerequisites/Preconditions

The Remote Desktop Protocol: Clipboard Virtual Channel Extension operates only after the static **virtual channel** transport (as specified in [MS-RDPBCGR] sections 1.3.3, 2.2.6 and 3.1.5.2) is fully established and the Confirm Active PDU ([MS-RDPBCGR] section 2.2.1.13.2) has been transmitted from the client to the server. If the static virtual channel transport is terminated, no other communication over the Remote Desktop Protocol: Clipboard Virtual Channel Extension occurs.

1.6 Applicability Statement

The Remote Desktop Protocol: Clipboard Virtual Channel Extension is designed to be run within the context of a Remote Desktop Protocol virtual channel established between a client and server. This protocol is applicable when bidirectional data transfer between the local client clipboard and the clipboard in the remote session (hosted on the server) is required.

1.7 Versioning and Capability Negotiation

The Remote Desktop Protocol: Clipboard Virtual Channel Extension is capability-based. The client and the server exchange capabilities during the protocol <u>Initialization Sequence (section 1.3.2.1)</u> by using the <u>Clipboard Capabilities PDU</u>. Capability sets are packaged in a combined capability set structure. This structure contains a count of the number of capability sets, followed by the contents of the individual capability sets.

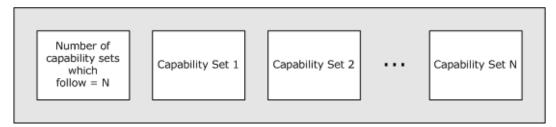


Figure 4: Combined capability set structure

After the capabilities have been received and stored, the client and the server do not send **PDUs** or data formats that cannot be processed by the **peer**.

1.8 Vendor-Extensible Fields

None.

1 (a	Stan	darde	Assiar	ments
T-:	9	Stan	aaras	ASSIGI	ıments

None.

2 Messages

2.1 Transport

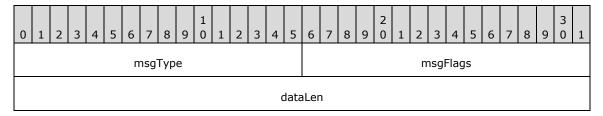
The Remote Desktop Protocol: Clipboard Virtual Channel Extension is designed to operate over a static **virtual channel**, as specified in [MS-RDPBCGR] sections 1.3.3, 2.2.6 and 3.1.5.2. The virtual channel name is "CLIPRDR". The Remote Desktop Protocol layer manages the creation, setup, and transmission of data over the virtual channel.

2.2 Message Syntax

The following sections contain Remote Desktop Protocol: Desktop Composition Virtual Channel Extension message syntax.

2.2.1 Clipboard PDU Header (CLIPRDR_HEADER)

The CLIPRDR_HEADER structure is present in all clipboard **PDUs**. It is used to identify the PDU type, specify the length of the PDU, and convey message flags.



msgType (2 bytes): An unsigned, 16-bit integer that specifies the type of the clipboard PDU that follows the dataLen field.

Value	Meaning
CB_MONITOR_READY 0x0001	Monitor Ready PDU
CB_FORMAT_LIST 0x0002	Format List PDU
CB_FORMAT_LIST_RESPONSE 0x0003	Format List Response PDU
CB_FORMAT_DATA_REQUEST 0x0004	Format Data Request PDU
CB_FORMAT_DATA_RESPONSE 0x0005	Format Data Response PDU
CB_TEMP_DIRECTORY 0x0006	Temporary Directory PDU
CB_CLIP_CAPS 0x0007	Clipboard Capabilities PDU
CB_FILECONTENTS_REQUEST 0x0008	File Contents Request PDU

Value	Meaning
CB_FILECONTENTS_RESPONSE 0x0009	File Contents Response PDU
CB_LOCK_CLIPDATA 0x000A	Lock Clipboard Data PDU
CB_UNLOCK_CLIPDATA 0x000B	Unlock Clipboard Data PDU

msgFlags (2 bytes): An unsigned, 16-bit integer that indicates message flags.

Value	Meaning
CB_RESPONSE_OK 0x0001	Used by the Format List Response PDU, Format Data Response PDU, and File Contents Response PDU to indicate that the associated request Format List PDU, Format Data Request PDU, and File Contents Request PDU were processed successfully.
CB_RESPONSE_FAIL 0x0002	Used by the Format List Response PDU, Format Data Response PDU, and File Contents Response PDU to indicate that the associated Format List PDU, Format Data Request PDU, and File Contents Request PDU were not processed successfully.
CB_ASCII_NAMES 0x0004	Used by the <u>Short Format Name</u> variant of the Format List Response PDU to indicate that the format names are in ASCII 8.

dataLen (4 bytes): An unsigned, 32-bit integer that specifies the size, in bytes, of the data which follows the Clipboard PDU Header.<1>

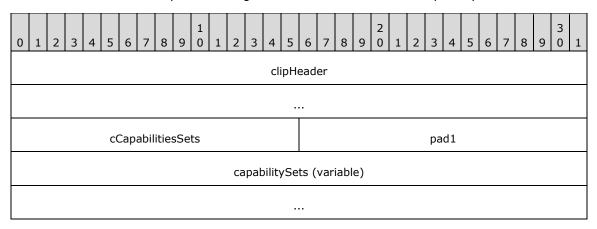
2.2.2 Initialization Sequence

The following sections contain Remote Desktop Protocol: Desktop Composition Virtual Channel Extension message syntax for the <u>Initialization Sequence (section 1.3.2.1)</u>.

2.2.2.1 Clipboard Capabilities PDU (CLIPRDR_CAPS)

The Clipboard Capabilities PDU is an optional **PDU** used to exchange capability information. It is first sent from the **server** to the **client**. Upon receipt of the <u>Monitor Ready PDU</u>, the client sends the Clipboard Capabilities PDU to the server.


If this PDU is not sent by a Remote Desktop Protocol: Clipboard Virtual Channel Extension **endpoint**, it is assumed that the endpoint is using the default values for each capability field.



- **clipHeader (8 bytes):** A <u>Clipboard PDU Header</u>. The **msgType** field of the Clipboard PDU Header MUST be set to CB_CLIP_CAPS (0x0007), while the **msgFlags** field MUST be set to 0x0000.
- **cCapabilitiesSets (2 bytes):** An unsigned, 16-bit integer that specifies the number of CLIPRDR CAPS SETs, present in the **capabilitySets** field.
- pad1 (2 bytes): An unsigned, 16-bit integer used for padding. Values in this field are ignored.
- **capabilitySets (variable):** A variable-sized array of capability sets, each conforming in structure to the CLIPRDR_CAPS_SET.

2.2.2.1.1 Capability Set (CLIPRDR_CAPS_SET)

The CLIPRDR_CAPS_SET structure is used to wrap capability set data and to specify the type and size of this data exchanged between the client and the server. All capability sets conform to this basic structure.



capabilitySetType (2 bytes): An unsigned, 16-bit integer used as a type identifier of the capability set.

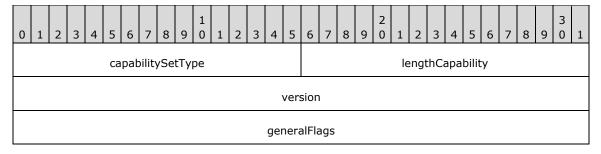
Value	Meaning
CB_CAPSTYPE_GENERAL	General Capability Set
0x0001	

lengthCapability (2 bytes): An unsigned, 16-bit integer that specifies the combined length, in bytes, of the **capabilitySetType**, **capabilityData** and **lengthCapability** fields.

capabilityData (variable): Capability set data specified by the type given in the **capabilitySetType** field. This field is a variable number of bytes.

2.2.2.1.1.1 General Capability Set (CLIPRDR_GENERAL_CAPABILITY)

The CLIPRDR_GENERAL_CAPABILITY structure is used to advertise general clipboard settings.



capabilitySetType (2 bytes): An unsigned 16-bit integer that specifies the type of the capability set. This field MUST be set to CB_CAPSTYPE_GENERAL (0x0001).

lengthCapability (2 bytes): An unsigned, 16-bit integer that specifies the length, in bytes, of the **capabilitySetType**, **capability data** and **lengthCapability** fields.

version (4 bytes): An unsigned, 32-bit integer that specifies the Remote Desktop Protocol: Clipboard Virtual Channel Extension version number. This field is for informational purposes and MUST NOT be used to make protocol capability decisions. The actual features supported are specified in the **generalFlags** field.

Value	Meaning
CB_CAPS_VERSION_1 0x00000001	Version 1
CB_CAPS_VERSION_2 0x00000002	Version 2

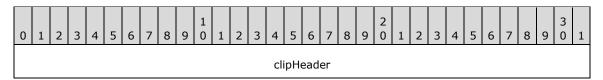
generalFlags (4 bytes): An unsigned, 32-bit integer that specifies the general capability flags.

Value	Meaning
CB_USE_LONG_FORMAT_NAMES 0x000000002	The <u>Long Format Name</u> variant of the <u>Format List PDU</u> is supported for exchanging updated format names. If this flag is not set, the <u>Short Format Name</u> variant MUST be used. If this flag is set by both protocol endpoints, then the Long Format Name variant MUST be used.
CB_STREAM_FILECLIP_ENABLED 0x00000004	File copy and paste using stream-based operations are supported using the <u>File Contents Request PDU</u> and <u>File Contents Response PDU</u> .
CB_FILECLIP_NO_FILE_PATHS 0x00000008	Indicates that any description of files to copy and paste MUST NOT include the source path of the files.
CB_CAN_LOCK_CLIPDATA 0x00000010	Locking and unlocking of File Stream data on the clipboard is supported using the Lock Clipboard Data PDU and Unlock Clipboard Data PDU.
CB_HUGE_FILE_SUPPORT_ENABLED 0x00000020	Indicates support for transferring files that are larger than 4,294,967,295 bytes in size. If this flag is not set, then only files of size less than or equal to 4,294,967,295 bytes can be exchanged using the File Contents Request PDU and File Contents Response PDU .

If the General Capability Set is not present in the <u>Clipboard Capabilities PDU</u>, then the default set of general capabilities MUST be assumed. By definition the default set does not specify any flags in the **generalFlags** field, that is the **generalFlags** field is set to 0x00000000.

2.2.2.2 Server Monitor Ready PDU (CLIPRDR_MONITOR_READY)

The Monitor Ready PDU is sent from the server to the client to indicate that the server is initialized and ready. This **PDU** is transmitted by the server after it has sent the <u>Clipboard Capabilities PDU</u> to the client.

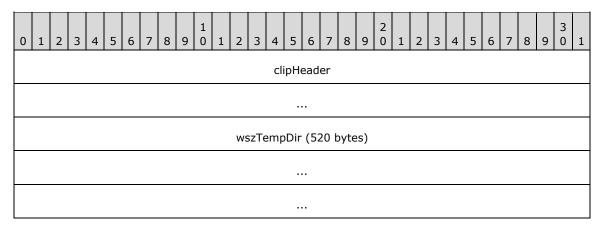




clipHeader (8 bytes): A <u>Clipboard PDU Header</u>. The **msgType** field of the Clipboard PDU Header MUST be set to CB MONITOR READY (0x0001), while the **msgFlags** field MUST be set to 0x0000.

2.2.2.3 Client Temporary Directory PDU (CLIPRDR_TEMP_DIRECTORY)

The Temporary Directory PDU is an optional **PDU** sent from the client to the server. This PDU informs the server of a location on the client file system that MUST be used to deposit files being copied to the client. The location MUST be accessible by the server to be useful. Section <u>3.1.1.3</u> specifies how direct file access impacts file copy and paste. This PDU is sent by the client after receiving the <u>Monitor Ready PDU</u>.



clipHeader (8 bytes): A <u>Clipboard PDU Header</u>. The msgType field of the Clipboard PDU Header MUST be set to CB_TEMP_DIRECTORY (0x0006), while the msgFlags field MUST be set to 0x0000.

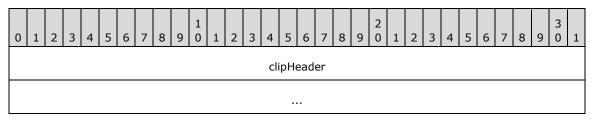
wszTempDir (520 bytes): A 520-byte block that contains a null-terminated string that represents the directory on the client that MUST be used to store temporary clipboard related information. The supplied path MUST be absolute and relative to the local client system, for example, "c:\temp\clipdata". Any space not used in this field SHOULD be filled with null characters.

2.2.3 Copy Sequence

The following sections contain Remote Desktop Protocol: Desktop Composition Virtual Channel Extension message syntax for the Copy Sequence (section 1.3.2.2.1).

2.2.3.1 Format List PDU (CLIPRDR_FORMAT_LIST)

The Format List PDU is sent by either the client or the server when its local system clipboard is updated with new clipboard data. This **PDU** contains the <u>Clipboard Format</u> ID and name pairs of the new Clipboard Formats on the clipboard.






clipHeader (8 bytes): A <u>Clipboard PDU Header</u>. The **msgType** field of the Clipboard PDU Header MUST be set to CB_FORMAT_LIST (0x0002), while the **msgFlags** field MUST be set to 0x0000 or CB ASCII NAMES (0x0004) depending on the type of data present in the **formatListData** field.

formatListData (variable): An array consisting solely of either Short Format Names or Long Format Names or Long Format Names or Long Format Names (0x00000002) flag in the generalFlags field of the General Capability Set (section 2.2.2.1.1.1). Each array holds a list of the Clipboard Format ID and name pairs available on the local system clipboard of the sender. If Short Format Names are being used, and the embedded Clipboard Format names are in ASCII 8 format, then the mass-regions field of the ClipHeader must contain the CB ASCII NAMES (0x0004) flag.

2.2.3.1.1 Short Format Names (CLIPRDR_SHORT_FORMAT_NAMES)

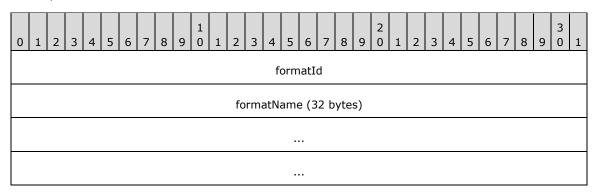
The CLIPRDR_SHORT_FORMAT_NAMES structure holds a collection of CLIPRDR_SHORT_FORMAT_NAME structures.



shortFormatNames (variable): An array of CLIPRDR_SHORT_FORMAT_NAME structures.

2.2.3.1.1.1 Short Format Name (CLIPRDR_SHORT_FORMAT_NAME)

The CLIPRDR_SHORT_FORMAT_NAME structure holds a <u>Clipboard Format</u> ID and Clipboard Format name pair.

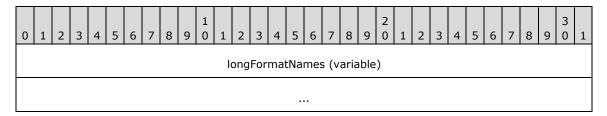


formatId (4 bytes): An unsigned, 32-bit integer specifying the Clipboard Format ID.

formatName (32 bytes): A 32-byte block containing the null-terminated name assigned to the Clipboard Format (32 ASCII 8 characters or 16 **Unicode** characters). If the name does not fit, it MUST be truncated. Not all Clipboard Formats have a name, and in that case the **formatName** field MUST contain only zeros.

2.2.3.1.2 Long Format Names (CLIPRDR_LONG_FORMAT_NAMES)

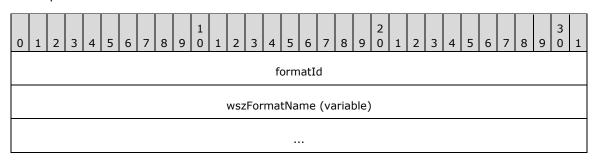
The CLIPRDR_LONG_FORMAT_NAMES structure holds a collection of <u>CLIPRDR_LONG_FORMAT_NAME</u> structures.



longFormatNames (variable): An array of CLIPRDR_LONG_FORMAT_NAME structures.

2.2.3.1.2.1 Long Format Name (CLIPRDR_LONG_FORMAT_NAME)

The CLIPRDR_LONG_FORMAT_NAME structure holds a <u>Clipboard Format</u> ID and a Clipboard Format name pair.

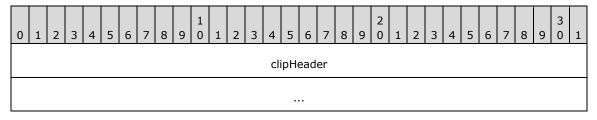


formatId (4 bytes): An unsigned, 32-bit integer that specifies the Clipboard Format ID.

wszFormatName (variable): A variable length null-terminated Unicode string name that contains the Clipboard Format name. Not all Clipboard Formats have a name; in such cases, the formatName field MUST consist of a single Unicode null character.

2.2.3.2 Format List Response PDU (FORMAT_LIST_RESPONSE)

The Format List Response PDU is sent as a reply to the <u>Format List PDU</u>. It is used to indicate whether processing of the Format List PDU was successful.

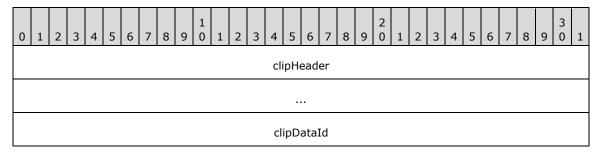


clipHeader (8 bytes): A <u>Clipboard PDU Header</u>. The msgType field of the Clipboard PDU Header MUST be set to CB_FORMAT_LIST_RESPONSE (0x0003). The CB_RESPONSE_OK (0x0001) or CB_RESPONSE_FAIL (0x0002) flag MUST be set in the msgFlags field of the Clipboard PDU Header.

2.2.4 Locking and Unlocking Clipboard Data

2.2.4.1 Lock Clipboard Data PDU (CLIPRDR_LOCK_CLIPDATA)

The Lock Clipboard Data PDU can be sent at any point in time after the clipboard capabilities and temporary directory have been exchanged in the Clipboard Initialization Sequence (section 1.3.2.1) by a Local Clipboard Owner (section 1.3.2.2.1). The purpose of this PDU is to request that the Shared Clipboard Owner (section 1.3.2.2.1) retain all File Stream (section 1.3.1.1.5) data on the clipboard until the Unlock Clipboard Data PDU (section 2.2.4.2) is received. This ensures that File Stream data can be requested by the Local Owner in a subsequent File Contents Paste Sequence (section 1.3.2.2.3) by using the File Contents Request PDU (section 2.2.5.3) even when the Shared Owner clipboard has changed and the File Stream data is no longer available.

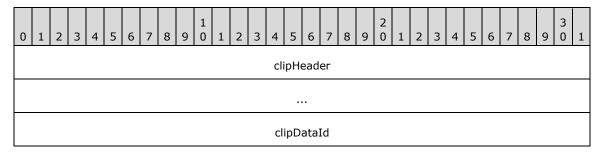


clipHeader (8 bytes): A <u>Clipboard PDU Header</u>. The **msgType** field of the Clipboard PDU Header MUST be set to CB LOCK CLIPDATA (0x000A), while the **msgFlags** field MUST be set to 0x0000.

clipDataId (4 bytes): An unsigned, 32-bit integer that is used to tag File Stream data on the Shared Owner clipboard so that it can be requested in a subsequent File Contents Request PDU (section 2.2.5.3).

2.2.4.2 Unlock Clipboard Data PDU (CLIPRDR_UNLOCK_CLIPDATA)

The Unlock Clipboard Data PDU can be sent at any point in time after the Clipboard Initialization Sequence (section $\underline{1.3.2.1}$) by a Local Clipboard Owner (section $\underline{1.3.2.2.1}$). The purpose of this PDU is to notify the Shared Clipboard Owner (section $\underline{1.3.2.2.1}$) that File Stream data that was locked in response to the Lock Clipboard Data PDU (section $\underline{2.2.4.1}$) can be released.



clipHeader (8 bytes): A <u>Clipboard PDU Header</u>. The **msgType** field of the Clipboard PDU Header MUST be set to CB_UNLOCK_CLIPDATA (0x000B), while the **msgFlags** field MUST be set to 0x0000.

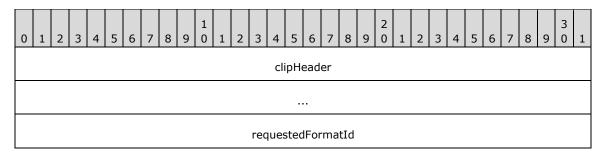
clipDataId (4 bytes): An unsigned, 32-bit integer that identifies the File Stream data that was locked by the Lock Clipboard Data PDU (section 2.2.4.1) and can now be released.

2.2.5 Paste Sequence

The following sections contain Remote Desktop Protocol: Desktop Composition Virtual Channel Extension message syntax for the <u>Paste Sequence (section 1.3.2.2.3)</u>.

2.2.5.1 Format Data Request PDU (CLIPRDR_FORMAT_DATA_REQUEST)

The Format Data Request PDU is sent by the recipient of the <u>Format List PDU</u>. It is used to request the data for one of the formats that was listed in the Format List PDU.

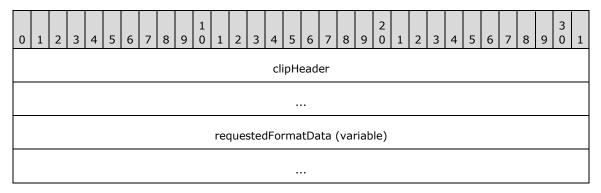


clipHeader (8 bytes): A <u>Clipboard PDU Header</u>. The **msgType** field of the Clipboard PDU Header MUST be set to CB_FORMAT_DATA_REQUEST (0x0004), while the **msgFlags** field MUST be set to 0x0000.

requestedFormatId (4 bytes): An unsigned, 32-bit integer that specifies the <u>Clipboard Format</u> ID of the clipboard data. The Clipboard Format ID MUST be one listed previously in the Format List PDU.

2.2.5.2 Format Data Response PDU (CLIPRDR_FORMAT_DATA_RESPONSE)

The Format Data Response PDU is sent as a reply to the <u>Format Data Request PDU</u>. It is used to indicate whether processing of the Format Data Request PDU was successful. If the processing was successful, the Format Data Response PDU includes the contents of the requested clipboard data.

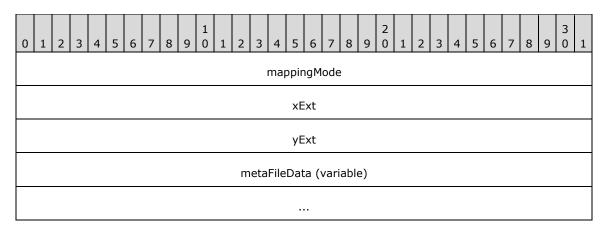


clipHeader (8 bytes): A <u>Clipboard PDU Header</u>. The msgType field of the Clipboard PDU Header MUST be set to CB_FORMAT_DATA_RESPONSE (0x0005). The CB_RESPONSE_OK (0x0001) or CB_RESPONSE_FAIL (0x0002) flag MUST be set in the msgFlags field of the Clipboard PDU Header structure.

requestedFormatData (variable): Variable length clipboard format data. The contents of this field MUST be one of the following types: generic, Packed Palette Payload, or Packed Palette Payload.

2.2.5.2.1 Packed Metafile Payload (CLIPRDR_MFPICT)

The CLIPRDR_MFPICT structure is used to transfer a Windows metafile. The Windows metafile format is specified in [MS-WMF] section 2.



mappingMode (4 bytes): An unsigned, 32-bit integer specifying the mapping mode in which the picture is drawn.

Value	Meaning
MM_TEXT 0x00000001	Each logical unit is mapped to one device pixel. Positive x is to the right; positive y is down.
MM_LOMETRIC 0x00000002	Each logical unit is mapped to 0.1 millimeter. Positive x is to the right; positive y is up.
MM_HIMETRIC 0x00000003	Each logical unit is mapped to 0.01 millimeter. Positive x is to the right; positive y is up.
MM_LOENGLISH 0x00000004	Each logical unit is mapped to 0.01 inch. Positive x is to the right; positive y is up.
MM_HIENGLISH 0x00000005	Each logical unit is mapped to 0.001 inch. Positive x is to the right; positive y is up.
MM_TWIPS 0x00000006	Each logical unit is mapped to $1/20$ of a printer's point ($1/1440$ of an inch), also called a twip. Positive x is to the right; positive y is up.
MM_ISOTROPIC 0x00000007	Logical units are mapped to arbitrary units with equally scaled axes; one unit along the x-axis is equal to one unit along the y-axis.
MM_ANISOTROPIC 0x00000008	Logical units are mapped to arbitrary units with arbitrarily scaled axes.

For MM_ISOTROPIC and MM_ANISOTROPIC modes, which can be scaled, the **xExt** and **yExt** fields contain an optional suggested size in MM_HIMETRIC units. For MM_ANISOTROPIC pictures, **xExt** and **yExt** SHOULD be zero when no suggested size is given. For MM_ISOTROPIC pictures, an aspect ratio MUST be supplied even when no suggested size is given. If a suggested size is given, the aspect ratio is implied by the size. To give an aspect ratio without implying a suggested size, the **xExt** and **yExt** fields are set to negative values whose ratio is the appropriate aspect ratio. The magnitude of the negative **xExt** and **yExt** values is ignored; only the ratio is used.


xExt (4 bytes): An unsigned, 32-bit integer that specifies the width of the rectangle within which the picture is drawn, except in the MM_ISOTROPIC and MM_ANISOTROPIC modes. The coordinates are in units that correspond to the mapping mode.

yExt (4 bytes): An unsigned, 32-bit integer that specifies the height of the rectangle within which the picture is drawn, except in the MM_ISOTROPIC and MM_ANISOTROPIC modes. The coordinates are in units that correspond to the mapping mode.

metaFileData (variable): The variable sized contents of the metafile as specified in [MS-WMF] section 2.

2.2.5.2.2 Packed Palette Payload (CLIPRDR_PALETTE)

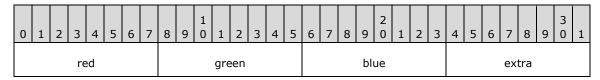
The CLIPRDR_PALETTE structure is used to transfer palette format data.



paletteEntriesData (variable): A variable sized array of PALETTEENTRY structures.

2.2.5.2.2.1 **Palette Entry (PALETTEENTRY)**

The PALETTEENTRY structure contains a single palette entry that specifies the red, green, and blue components for a given color index, in addition to any application-specific information related to the entry.



red (1 byte): An unsigned, 8-bit red color component.


green (1 byte): An unsigned, 8-bit green color component.

blue (1 byte): An unsigned, 8-bit blue color component.

extra (1 byte): This field MAY be used to convey application-specific palette information. Some applications use this field to specify how the palette entry is used.

2.2.5.2.3 Packed File List (CLIPRDR_FILELIST)

The CLIPRDR_FILELIST structure is used to describe a list of files, each file in the list being represented by a File Descriptor (section 2.2.5.2.3.1).




cItems (4 bytes): An unsigned 32-bit integer that specifies the number of entries in the fileDescriptorArray field.

fileDescriptorArray (variable): An array of File Descriptors (section 2.2.5.2.3.1). The number of elements in the array is specified by the **cItems** field.

2.2.5.2.3.1 File Descriptor (CLIPRDR_FILEDESCRIPTOR)

The CLIPRDR_FILEDESCRIPTOR structure describes the properties of a file.



flags (4 bytes): An unsigned 32-bit integer that specifies which fields contain valid data and the usage of progress UI during a copy operation.

Value	Meaning
FD_ATTRIBUTES 0x00000004	The fileAttributes field contains valid data.
FD_FILESIZE 0x00000040	The fileSizeHigh and fileSizeLow fields contain valid data.
FD_WRITESTIME 0x00000020	The lastWriteTime field contains valid data.

Value	Meaning
FD_SHOWPROGRESSUI 0x00004000	A progress indicator SHOULD be shown when copying the file.

reserved1 (32 bytes): An array of 32 bytes. This field MUST be initialized with zeros when sent and MUST be ignored on receipt.

fileAttributes (4 bytes): An unsigned 32-bit integer that specifies file attribute flags.

Value	Meaning
FILE_ATTRIBUTE_READONLY 0x000000001	A file that is read-only. Applications can read the file, but cannot write to it or delete it.
FILE_ATTRIBUTE_HIDDEN 0x00000002	The file or directory is hidden. It is not included in an ordinary directory listing.
FILE_ATTRIBUTE_SYSTEM 0x00000004	A file or directory that the operating system uses a part of, or uses exclusively.
FILE_ATTRIBUTE_DIRECTORY 0x00000010	Identifies a directory.
FILE_ATTRIBUTE_ARCHIVE 0x000000020	A file or directory that is an archive file or directory. Applications typically use this attribute to mark files for backup or removal.
FILE_ATTRIBUTE_NORMAL 0x00000080	A file that does not have other attributes set. This attribute is valid only when used alone.

reserved2 (16 bytes): An array of 16 bytes. This field MUST be initialized with zeros when sent and MUST be ignored on receipt.

lastWriteTime (8 bytes): An unsigned 64-bit integer that specifies the number of 100-nanoseconds intervals that have elapsed since 1 January 1601 to the time of the last write operation on the file.

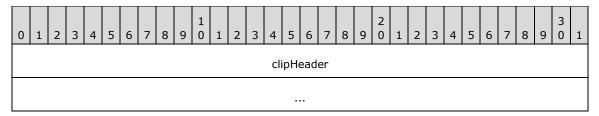
fileSizeHigh (4 bytes): An unsigned 32-bit integer that contains the most significant 4 bytes of the file size.

fileSizeLow (4 bytes): An unsigned 32-bit integer that contains the least significant 4 bytes of the file size.

fileName (520 bytes): A null-terminated 260 character Unicode string that contains the name of the file.

2.2.5.3 File Contents Request PDU (CLIPRDR_FILECONTENTS_REQUEST)

The File Contents Request PDU is sent by the recipient of the Format List PDU. It is used to request either the size of a remote file copied to the clipboard or a portion of the data in the file.



streamId
lindex
dwFlags
nPositionLow
nPositionHigh
cbRequested
clipDataId (optional)

- **clipHeader (8 bytes):** A <u>Clipboard PDU Header</u>. The **msgType** field of the Clipboard PDU Header MUST be set to CB_FILECONTENTS_REQUEST (0x0008), while the **msgFlags** field MUST be set to 0x0000.
- **streamId (4 bytes):** An unsigned, 32-bit format ID used to associate the File Contents Request PDU with the corresponding <u>File Contents Response PDU</u>. The File Contents Response PDU is sent as a reply and contains an identical value in the **streamId** field.
- **lindex (4 bytes):** A signed, 32-bit integer that specifies the numeric ID of the remote file that is the target of the File Contents Request PDU. This field is used as an index that identifies a particular file in a <u>File List</u>. This File List SHOULD have been obtained as clipboard data in a prior <u>Format Data Reguest PDU</u> and <u>Format Data Response PDU</u> exchange.
- **dwFlags (4 bytes):** An unsigned, 32-bit integer that specifies the type of operation to be performed by the recipient.

Value	Meaning
FILECONTENTS_SIZE 0x00000001	A request for the size of the file identified by the lindex field. The size MUST be returned as a 64-bit, unsigned integer. The cbRequested field MUST be set to 0x00000008 and both the nPositionLow and nPositionHigh fields MUST be set to 0x00000000.
FILECONTENTS_RANGE 0x00000002	A request for the data present in the file identified by the lindex field. The data to be retrieved is extracted starting from the offset given by the nPositionLow and nPositionHigh fields. The maximum number of bytes to extract is specified by the cbRequested field.

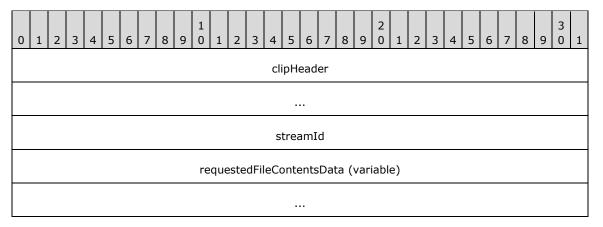
The FILECONTENTS SIZE and FILECONTENTS RANGE flags MUST NOT be set at the same time.

- nPositionLow (4 bytes): An unsigned, 32-bit integer that specifies the low bytes of the offset into the remote file, identified by the **lindex** field, from where the data needs to be extracted to satisfy a FILECONTENTS_RANGE operation. This field SHOULD be set to a value less than 2,147,483,648 unless the recipient of the FILECONTENTS_RANGE operation has specified support for huge files by setting the CB_HUGE_FILE_SUPPORT_ENABLED (0x00000020) flag in the **General Capability**Set (section 2.2.2.1.1.1) of the **Clipboard Capabilities PDU** (section 2.2.2.1).<2>
- **nPositionHigh (4 bytes):** An unsigned, 32-bit integer that specifies the high bytes of the offset into the remote file, identified by the **lindex** field, from where the data needs to be extracted to satisfy a FILECONTENTS_RANGE operation. This field SHOULD be set to zero unless the recipient of the FILECONTENTS_RANGE operation has specified support for huge files by setting the

- CB_HUGE_FILE_SUPPORT_ENABLED (0x00000020) flag in the **General Capability Set** (section 2.2.2.1.1.1) of the **Clipboard Capabilities PDU** (section 2.2.2.1).
- **cbRequested (4 bytes):** An unsigned, 32-bit integer that specifies the size, in bytes, of the data to retrieve. For a FILECONTENTS_SIZE operation, this field MUST be set to 0x00000008. In the case of a FILECONTENTS_RANGE operation, this field contains the maximum number of bytes to read from the remote file.
- **clipDataId (4 bytes):** An optional unsigned, 32-bit integer that identifies File Stream data which was tagged in a prior Lock Clipboard Data PDU (section <u>2.2.4.1</u>).

2.2.5.4 File Contents Response PDU (CLIPRDR_FILECONTENTS_RESPONSE)

The File Contents Response PDU is sent as a reply to the <u>File Contents Request PDU</u>. It is used to indicate whether processing of the File Contents Request PDU was successful. If the processing was successful, the File Contents Response PDU includes either a file size or extracted file data, based on the operation requested in the corresponding File Contents Request PDU.



- **clipHeader (8 bytes):** A <u>Clipboard PDU Header</u>. The **msgType** field of the Clipboard PDU Header MUST be set to CB_FILECONTENTS_RESPONSE (0x0009). The CB_RESPONSE_OK (0x0001) or CB_RESPONSE_FAIL (0x0002) flag MUST be set in the **msgFlags** field of the Clipboard PDU Header.
- **streamId (4 bytes):** An unsigned, 32-bit numeric ID used to associate the File Contents Response PDU with the corresponding File Contents Request PDU. The File Contents Request PDU that triggered the response MUST contain an identical value in the **streamId** field.
- **requestedFileContentsData (variable):** This field contains a variable number of bytes. If the response is to a FILECONTENTS_SIZE (0x0000001) operation, the **requestedFileContentsData** field holds a 64-bit, unsigned integer containing the size of the file. In the case of a FILECONTENTS_RANGE (0x00000002) operation, the **requestedFileContentsData** field contains a byte-stream of data extracted from the file.

3 Protocol Details

3.1 Common Details

3.1.1 Abstract Data Model

3.1.1.1 Clipboard Format ID Map

The Clipboard Format ID Map is used to translate local <u>Clipboard Format</u> IDs to remote Clipboard Format IDs.

For example, assume that on System A, the Clipboard Format with a format name of "Format X" maps to the format ID 0x00001111; and on System B, the format ID corresponding to the format name "Format X" might be 0x00002222:

On System A, the format map entry for "Format X" would appear as follows:

Format X: Local ID 0x00001111 maps to Remote ID 0x00002222

On System B, the format map entry for "Format X" would appear as follows:

Format X: Local ID 0x00002222 maps to Remote ID 0x00001111

The Clipboard Format ID Map is cleared and initialized whenever a <u>Format List PDU</u> is processed (section 3.1.5.2.2).

3.1.1.2 File List

When a collection of files is copied to the system clipboard, accompanying metadata containing the list of files, called the "file list," is also placed onto the clipboard using a generic, operating system-defined format. This list contains information about each file on the clipboard, such as the file name, size, and access permissions. Applications can examine the file list to enumerate the list of files available on the system clipboard.

When a paste operation is initiated to obtain the contents of a file on the clipboard, the index of the file in the file list, along with a description of the file chunks required, is sent to the system clipboard. The system clipboard responds by returning the file contents data that was requested.

The usage of the file list is best illustrated with a practical example:

- 1. Assume that a user copies two files to the clipboard so that the associated file list on the clipboard appears as follows (notice that the exact location of the files is not specified in the file list):
 - temp\file1.txt (20 bytes)
 - temp\file2.txt (10 bytes)
- 2. Next, assume that the user decides to paste the first 15 bytes of file1.txt into a target application that can accept file data. In this case, the target application examines the file list on the clipboard and issues a request for the first 15 bytes of the file in the file list at Index 1 (the system clipboard MUST be contacted because the exact location of the file on the local file system is not necessarily advertised in the file list). The system clipboard responds with the appropriate data.<3>

3.1.1.3 Direct File Access

If the **client** or **server** has direct access to the local file system of the **peer**, a <u>File List</u> that uses absolute paths (as opposed to relative paths) MAY be used to point directly to the source files, thus bypassing having to contact the system clipboard for the actual file contents.

For example:

- 1. Assume that the server is able to view the client files via a network share such that the client file c:\temp\file1.txt is accessible as: \\client-files\c\temp\file1.txt.
- 2. Next, assume that a File List (which contains the files c:\temp\file1.txt and c:\temp\file2.txt) is copied to the client's local clipboard. Then, when transmitting the data in the File List to the server, the client MAY modify the File List contents as follows:
 - \client-files\c\temp\file1.txt (20 bytes)
 - \\client-files\c\temp\file2.txt (10 bytes)

Thus the server merely needs to retrieve the File List and directly access any of the files therein via the mapped network share to perform a file paste operation.

If direct access to the local file system of the peer endpoint is not possible, then file copy and paste using direct access MUST NOT be attempted. To enforce this condition, any attempt to request a File List with a Format Data Request PDU (section 2.2.5.1) MUST fail and the resulting Format Data Response PDU (section 2.2.5.2) MUST contain the CB_RESPONSE_FAIL (0x0002) flag.

3.1.2 Timers

None.

3.1.3 Initialization

The static **virtual channel** MUST be established, using the parameters specified in section <u>2.1</u>, before protocol operation can commence.

3.1.4 Higher-Layer Triggered Events

This section contains details about the higher-layer triggered events.

3.1.4.1 Local Clipboard Update

When the local system clipboard is updated, the client or the server associated with the clipboard MUST send the <u>Format List PDU (section 3.1.5.2.1)</u> to ensure that the formats available on the remote clipboards are kept in sync.

3.1.4.2 Local Paste Operation

When a local application requests data from the clipboard, and that data resides on the clipboard of a remote computer, the local computer MUST send the <u>Format Data Request PDU</u> or the <u>File Contents Request PDU</u>, depending on the type of data requested.

3.1.5 Processing Events and Sequencing Rules

3.1.5.1 Processing a Clipboard PDU

All clipboard PDUs are prefaced by the Clipboard PDU Header structure.

When processing a clipboard PDU, the **msgType** field in the header MUST first be examined to determine if the PDU is within the subset of expected messages. If the PDU is not expected, it SHOULD be ignored.

After determining that the PDU is in the correct sequence, the **dataLen** field MUST be examined to make sure that it is consistent with the amount of data read from the "CLIPRDR" static **virtual channel**. If this is not the case, the connection SHOULD be dropped.

3.1.5.2 Copy Sequence

3.1.5.2.1 Sending a Format List PDU

The fields of the Format List PDU are specified in section 2.2.3.1.

To construct the Format List PDU, the sender MUST enumerate all of the formats that are currently available from the local system clipboard, and for each format:

- Obtain the format ID associated with the Clipboard Format.
- Determine if the Clipboard Format has a corresponding format name.

The Format List PDU MUST be populated with this data. The usage of the Short Format Names structure or Long Format Names structure MUST be based on the capabilities specified by the General Capability Set. If short format names in ASCII 8 format are being used, the CB_ASCII_NAMES flag MUST be set in the msgFlags field of the clipHeader field. Unicode names MUST always be used with the long format names.

3.1.5.2.2 Processing a Format List PDU

The fields of the Format List PDU are specified in section 2.2.3.1.

The **clipHeader** field MUST be processed as specified in section <u>3.1.5.1</u>. If the **PDU** is valid, the format types present in the PDU MUST be extracted, processed, and placed on the local system clipboard.

For each <u>Clipboard Format</u> listed in the Format List PDU, the recipient of the PDU MUST do the following:

- Store the mapping of the remote Clipboard Format ID to the local Clipboard Format ID in the <u>Clipboard Format ID Map</u>. The remote format ID is specified in the **formatId** field of the <u>Short Format Name</u> structure and the <u>Long Format Name</u> structure.
- Update the local system clipboard by registering the local Clipboard Format ID as an available format for transfer. The system clipboard MUST support delayed rendering (as specified in section 1.3.1.4) for this step to be possible.

If the PDU was processed successfully and the local system clipboard was updated with all the received Clipboard Formats, the recipient MUST send a <u>Format List Response PDU</u> indicating success, as specified in section <u>3.1.5.2.3</u>. If the PDU could not be processed, or the local clipboard could not be updated, a Format List Response PDU indicating failure MUST be sent, as specified in section 3.1.5.2.3.

3.1.5.2.3 Sending a Format List Response PDU

The fields of the Format List Response PDU are specified in section 2.2.3.2.

The Format List Response PDU is sent to indicate the success or failure of processing the <u>Format List PDU</u>, as specified in section <u>3.1.5.2.2</u>. On success, the **msgFlags** field of the **clipHeader** field MUST contain the CB_RESPONSE_OK flag. On failure, it MUST contain the CB_RESPONSE_FAIL flag.

3.1.5.2.4 Processing a Format List Response PDU

The fields of the Format List Response PDU are specified in section 2.2.3.2.

The **clipHeader** field MUST be processed as specified in section 3.1.5.1. If the **PDU** is valid, the response code MUST be extracted from the **msgFlags** field of the **clipHeader** field.

If the response code indicates that the associated <u>Format List PDU</u> was processed successfully, then the recipient MUST be prepared to receive and process a <u>Format Data Request PDU</u> or a <u>File Contents Request PDU</u> with a request for format or file data, respectively.

If the response code indicates that processing of the Format List PDU was unsuccessful, then the recipient MUST respond to any subsequent Format Data Request PDUs or File Contents Request PDUs by sending a Format Data Response or File Contents Response indicating failure (sections $\underline{3.1.5.4.3}$ and $\underline{3.1.5.4.7}$).

3.1.5.3 Locking and Unlocking Clipboard Data

3.1.5.3.1 Sending a Lock Clipboard Data PDU

The fields of the Lock Clipboard Data PDU are specified in section 2.2.4.1.

It is permissible to send the Lock Clipboard Data at any point in time after the clipboard capabilities and temporary directory have been exchanged in the Clipboard Initialization Sequence (section 1.3.2.1) has completed. The sender MUST be the Local Clipboard Owner (section 1.3.2.1).

The **clipDataId** field MUST contain an unsigned integer value that will serve as an identifier to uniquely tag any File Stream data (section $\underline{1.3.1.1.5}$) on the clipboard of the Shared Clipboard Owner (section 1.3.2.1).

3.1.5.3.2 Processing a Lock Clipboard Data PDU

The fields of the Lock Clipboard Data PDU are specified in section 2.2.4.1.

The **clipHeader** field MUST be processed as specified in section 3.1.5.1. If the PDU is valid and there is File Stream data (section 1.3.1.1.5) on the clipboard, then the File Stream data MUST be stored so that any subsequent File Contents Request PDU (section 2.2.5.3) can be serviced, even if the data is no longer available on the clipboard. The File Stream data MUST be stored until an Unlock Clipboard Data PDU (section 2.2.4.2) is received.

3.1.5.3.3 Sending an Unlock Clipboard Data PDU

The fields of the Unlock Clipboard Data PDU are specified in section 2.2.4.2.

It is permissible to send the Unlock Clipboard Data at any point in time after the Clipboard Initialization Sequence (section $\underline{1.3.2.1}$) has completed. The **clipDataId** field MUST contain an ID that was previously sent in a Lock Clipboard Data PDU (section $\underline{2.2.4.1}$), but has not been sent in an Unlock Clipboard Data PDU.

3.1.5.3.4 Processing a Unlock Clipboard Data PDU

The fields of the Unlock Clipboard Data PDU are specified in section 2.2.4.2.

The **clipHeader** field MUST be processed as specified in section 3.1.5.1. If the PDU is valid then the File Stream data that was stored and associated with the ID in the **clipDataId** field (section 3.1.5.3.2) MUST be released. If there is no File Stream data associated with the ID, then the PDU MUST be ignored.

3.1.5.4 Paste Sequence

3.1.5.4.1 Sending a Format Data Request PDU

The fields of the Format Data Request PDU are specified in section 2.2.5.1.

The Clipboard Format ID of the clipboard data MUST be specified in the **requestedFormatId** field.

- If Palette data is being requested, the **requestedFormatId** field MUST be set to 9.
- If Metafile data is being requested, the requestedFormatId field MUST be set to 3.
- If a File List is being requested, the Clipboard Format ID Map MUST be used to map the local Clipboard Format ID for the "FileGroupDescriptorW" Clipboard Format name to the remote Clipboard Format ID. The requestedFormatId field MUST then be populated with that value.

For all other formats the Clipboard Format ID Map MUST be used to map the local Clipboard Format ID of the requested clipboard data to the equivalent value on the remote system and then the **requestedFormatId** field MUST be populated with that value.

3.1.5.4.2 Processing a Format Data Request PDU

The fields of the Format Data Request PDU are specified in section 2.2.5.1.

The **clipHeader** field MUST be processed as specified in section 3.1.5.1. If the **PDU** is valid, the requested <u>clipboard Format</u> ID MUST be extracted from the PDU and the clipboard data retrieved from the local clipboard. The retrieved clipboard data MUST then be encoded appropriately, depending on the type:

- Metafile data MUST be encoded using the <u>Packed Metafile Payload</u> structure.
- Palette data MUST be encoded using the Packed Palette Payload structure.
- File List data MUST be encoded using the Packed File List structure.
- If the clipboard data is not a metafile, palette, or file list, it is left unchanged.

The clipboard data MUST then be sent to the remote computer by using a <u>Format Data Response PDU</u>, as specified in section 3.1.5.4.3.

3.1.5.4.3 Sending a Format Data Response PDU

The fields of the Format Data Response PDU are specified in section 2.2.5.2.

The Format Data Response PDU is sent in response to the <u>Format Data Request PDU</u>. During the processing of the <u>Format Data Request PDU (section 3.1.5.4.2)</u>, the requested format data is retrieved from the local clipboard.

If there is format data to send, it MUST be copied into the **requestedFormatData** field and the **clipHeader** field MUST contain the CB_RESPONSE_OK (0x0001) flag. If the requested format data could not be retrieved or the sender received an unsuccessful Format List Response PDU (section 3.1.5.2.4), then the **clipHeader** field MUST contain the CB_RESPONSE_FAIL (0x0002) flag and the **requestedFormatData** field MUST contain no data (zero-length).

3.1.5.4.4 Processing a Format Data Response PDU

The fields of the Format Data Response PDU are specified in section 2.2.5.2.

The **clipHeader** field MUST be processed as specified in section <u>3.1.5.1</u>. If the **PDU** is valid, the attached data MUST be extracted if the **msgFlags** indicate success:

- Metafile data MUST be decoded using the <u>Packed Metafile Payload</u> structure.
- Palette data MUST be decoded using the <u>Packed Palette Payload</u> structure.
- File List data MUST be decoded using the Packed File List structure.
- If the data is not a metafile, palette, or file list, it does not need to be decoded.

The processed clipboard data MUST be returned to the system clipboard so that the paste operation can be completed.

3.1.5.4.5 Sending a File Contents Request PDU

The fields of the File Contents Request PDU are specified in section 2.2.5.3.

Prior to requesting any file contents data, the sender of the File Contents Request PDU MUST determine the appropriate index (specified in the **lindex** field) to identify the file on the remote clipboard. This index can be obtained through a <u>File List</u>, which is transferred via the <u>Format Data Response PDU</u>.

Knowledge of the size of a file on the remote clipboard, identified by a particular index value, is a prerequisite to requesting the actual contents of the file by using the File Contents Request PDU. The size, in bytes, of a particular file can be obtained from the File List associated with the file, or the File Contents Request PDU can be used to request the size by setting the FILECONTENTS_SIZE (0x00000001) flag on the **dwFlags** field and populating the **PDU** fields.

If the size of a file on the remote clipboard is known, the File Contents Request PDU MUST be used to obtain the file contents at a particular offset by setting the FILECONTENTS_RANGE (0x00000002) flag on the **dwFlags** field and populating the PDU fields. The specified range MUST be within the bounds of the file size.

3.1.5.4.6 Processing a File Contents Request PDU

The fields of the Format Data Response PDU are specified in section 2.2.5.2.

The **clipHeader** field MUST be processed as specified in section <u>3.1.5.1</u>. If the **PDU** is valid, the data requested for the file (specified by the **lindex** field) MUST be returned to the sender. If the **clipDataId** field is present, then the locked File Stream data associated with the ID MUST be used to service the request.

The recipient of the <u>File Contents Request PDU</u> MUST perform a lookup using the **lindex** field to find the file that is the target of the request. The lookup most likely involves accessing the <u>File List</u> with which the current transaction is associated and using it to obtain the file information and contents.

After the file information has been acquired, the size or contents MUST be sent to the Remote Desktop Protocol: Clipboard Virtual Channel Extension **endpoint** by using the <u>File Contents Response PDU</u>, and sent as specified in section 3.1.5.4.7. If the request cannot be satisfied, a File Contents Response PDU that contains the CB_RESPONSE_FAIL (0x0002) flag MUST be sent; otherwise, the CB_RESPONSE_OK (0x0001) flag MUST be specified.

3.1.5.4.7 Sending a File Contents Response PDU

The fields of the File Contents Response PDU are specified in section 2.2.5.4.

If there is response data to send, the data MUST be copied into the **requestedFileContentsData** field and the **clipHeader** field MUST contain the CB_RESPONSE_OK (0x0001) flag. If the requested file data could not be retrieved or the sender received an unsuccessful Format List Response PDU (section 3.1.5.2.4), then the **clipHeader** field MUST contain the CB_RESPONSE_FAIL (0x0002) flag and the **requestedFileContentsData** field MUST contain no data (zero-length).

3.1.5.4.8 Processing a File Contents Response PDU

The fields of the File Contents Response PDU are specified in section 2.2.5.4.

The **clipHeader** field MUST be processed as specified in section <u>3.1.5.1</u>. If the **PDU** is valid and contains file contents data, the bytes MUST be extracted from the PDU and returned to the clipboard to satisfy the paste operation. If the PDU contains the size of the file, it MUST be read from the **requestedFileContentsData** field as a 64-bit **little-endian** unsigned integer.

3.1.6 Timer Events

None.

3.1.7 Other Local Events

None.

3.2 Client Details

3.2.1 Abstract Data Model

3.2.1.1 Server Capabilities

The Server Capabilities store contains capability data received from the server in the <u>Clipboard</u> <u>Capabilities PDU</u>. The client MUST ensure that it does not violate any of the server capabilities when sending data.

If a Clipboard Capabilities PDU is not received from the server, it MUST be assumed that the server is using the default capability values as specified in section 2.2.2.1.

3.2.2 Timers

None.

3.2.3 Initialization

The static **virtual channel** MUST be established, using the parameters as specified in section 2.1, before protocol operation can commence.

3.2.4 Higher-Layer Triggered Events

None.

3.2.5 Processing Events and Sequencing Rules

3.2.5.1 Initialization Sequence

3.2.5.1.1 Processing a Server Clipboard Capabilities PDU

The fields of the Clipboard Capabilities PDU are as specified in section 2.2.2.1.

The **clipHeader** field MUST be processed as specified in section 3.1.5.1. If the **PDU** is valid, the capability data MUST be extracted and stored in the <u>Server Capabilities</u> store.

3.2.5.1.2 Processing a Monitor Ready PDU

The fields of the Monitor Ready PDU are as specified in section 2.2.2.2.

The **clipHeader** field MUST be processed as specified in section 3.1.5.1. If the **PDU** is valid, the client SHOULD do the following:

- 1. Send a <u>Clipboard Capabilities PDU</u> (as specified in section <u>3.2.5.1.3</u>) to the server if it received the capabilities from the server.
- 2. Send a <u>Temporary Directory PDU</u> (as specified in section <u>3.2.5.1.4</u>) to the server if it is necessary to inform the server of a location on the local client file system that MUST be used to deposit files being copied to the client.

After possibly sending the Clipboard Capabilities PDU and Temporary Directory PDU, the client MUST send a <u>Format List PDU</u> to the server, as specified in section 3.1.5.2.1. This ensures that the **peer** system clipboards are in sync.

3.2.5.1.3 Sending a Client Clipboard Capabilities PDU

The fields of the Clipboard Capabilities PDU are as specified in section 2.2.2.1.

The client MUST initialize the **generalFlags** field of the General Capability Set (section <u>2.2.2.1.1.1</u>) and indicate whether it supports the following features:

- Long format names
- File copy and paste using stream-based operations
- The removal of path data from the description of files to copy and paste
- Locking and unlocking clipboard data

If the <u>Server Capabilities</u> store indicates that the server does not support a particular feature, then the client SHOULD NOT indicate support for that feature.

3.2.5.1.4 Sending a Temporary Directory PDU

The fields of the Temporary Directory PDU are specified in section 2.2.2.3.

Prior to sending the Temporary Directory PDU, the client MUST ensure that the location specified is accessible to the server. If this location is inaccessible or becomes inaccessible at a later time, all server-to-client file copies using direct file (section 3.1.1.3) access MUST fail.

3.2.6 Timer Events

None.

3.2.7 Other Local Events

None.

3.3 Server Details

3.3.1 Abstract Data Model

3.3.1.1 Client Capabilities

The Client Capabilities store contains capability data received from the <u>client</u> in the <u>Clipboard</u> <u>Capabilities PDU</u>. The **server** MUST ensure that it does not violate any of the client capabilities when sending data.

If a Clipboard Capabilities PDU is not received from the client, it MUST be assumed that the client is using the default capability values as specified in section 2.2.2.1.

3.3.1.2 Client Temporary Directory

The Client Temporary Directory store holds the path to a location on the client file system that MUST be used to deposit files being copied to the client. This information is received when processing the <u>Temporary Directory PDU</u>, as specified in section <u>3.3.5.1.4</u>. If the Temporary Directory PDU is not received from the client, the server MUST NOT copy files to the client using direct file access techniques (section <u>3.1.1.3</u>).

3.3.2 Timers

None.

3.3.3 Initialization

The static **virtual channel** MUST be established, using the parameters as specified in section 2.1, before protocol operation can commence.

3.3.4 Higher-Layer Triggered Events

None.

3.3.5 Processing Events and Sequencing Rules

3.3.5.1 Initialization Sequence

3.3.5.1.1 Sending a Server Clipboard Capabilities PDU

The fields of the Clipboard Capabilities PDU are as specified in section 2.2.2.1.

The server MUST initialize the **generalFlags** field of the General Capability Set (section 2.2.2.1.1.1) and indicate whether it supports the following features:

- Long format names
- File copy and paste using stream-based operations
- The removal of path data from the description of files to copy and paste

Locking and unlocking clipboard data

After sending the Clipboard Capabilities PDU, the server MUST send the Monitor Ready PDU to the client, as specified in section 3.3.5.1.2.

3.3.5.1.2 Sending a Monitor Ready PDU

The fields of the Monitor Ready PDU are specified in section 2.2.2.2.

After sending the Monitor Ready PDU, the server MUST be prepared to start processing clipboard updates contained in <u>Format List PDUs</u>, which it receives from the client, as specified in section <u>3.1.5.2.2</u>. The server MUST still be prepared to receive and process the client <u>Clipboard Capabilities PDU</u> (as specified in section <u>3.3.5.1.3</u>) and <u>Temporary Directory PDU</u>, as specified in section <u>3.3.5.1.4</u>.

3.3.5.1.3 Processing a Client Clipboard Capabilities PDU

The fields of the Clipboard Capabilities PDU are specified in section 2.2.2.1.

The **clipHeader** field MUST be processed as specified in section 3.1.5.1. If the **PDU** is valid, the capability data MUST be extracted and stored in the <u>Client Capabilities</u> store as specified in 3.3.1.1.

3.3.5.1.4 Processing a Temporary Directory PDU

The fields of the Temporary Directory PDU are specified in section 2.2.2.3.

The **clipHeader** field MUST be processed as specified in section <u>3.1.5.1</u>. If the **PDU** is valid, the temporary directory path MUST be extracted and stored in the <u>Client Temporary Directory</u> store (section <u>3.3.1.2</u>).

3.3.6 Timer Events

None.

3.3.7 Other Local Events

None.

4 Protocol Examples

4.1 Annotated Initialization Sequence

The following is an annotated dump of an <u>Initialization Sequence (section 1.3.2.1)</u>.

4.1.1 Server Clipboard Capabilities PDU

The following is an annotated dump of a server-to-client Clipboard Capabilities PDU (section 2.2.2.1).

```
00000000 07 00 00 00 10 00 00 01 00 00 01 00 00 01 00 0c 00 ......
00000010 02 00 00 00 0e 00 00 00
07 00 -> CLIPRDR HEADER::msgType = CB CLIP CAPS (7)
00 00 -> CLIPRDR HEADER::msgFlags = 0
10 00 00 00 -> CLIPRDR HEADER::dataLen = 0x10 = 16 bytes
01 00 -> CLIPRDR CAPS::cCapabilitiesSets = 1
00 00 -> CLIPRDR CAPS::pad1
01 00 -> CLIPRDR CAPS SET::capabilitySetType = CB CAPSTYPE GENERAL (1)
Oc 00 -> CLIPRDR CAPS SET::lengthCapability = 0x0c = 12 bytes
02 00 00 00 -> CLIPRDR GENERAL CAPABILITY::version = CB CAPS VERSION 2 (2)
0e 00 00 00 -> CLIPRDR GENERAL CAPABILITY::capabilityFlags = 0x0000000e
0x0e
= 0x02
 0x04 |
  0×08
= CB USE LONG FORMAT NAMES
 CB STREAM FILECLIP ENABLED |
  CB FILECLIP NO FILE PATHS
```

4.1.2 Server Monitor Ready PDU

The following is an annotated dump of a Monitor Ready PDU (section 2.2.2.2).

```
00000000 01 00 00 00 00 00 00 .......

01 00 -> CLIPRDR_HEADER::msgType = CB_MONITOR_READY (1)

00 00 -> CLIPRDR HEADER::msgFlags = 0

00 00 00 00 -> CLIPRDR HEADER::dataLen = 0 bytes
```

4.1.3 Client Clipboard Capabilities PDU

The following is an annotated dump of a client-to-server Clipboard Capabilities PDU (section 2.2.2.1).

```
02 00 00 00 -> CLIPRDR_GENERAL_CAPABILITY::version = CB_CAPS_VERSION_2 (2)
0e 00 00 00 -> CLIPRDR_GENERAL_CAPABILITY::capabilityFlags = 0x0000000e
0x0e
= 0x02 |
0x04 |
0x08
= CB_USE_LONG_FORMAT_NAMES |
CB_STREAM_FILECLIP_ENABLED |
CB_FILECLIP_NO_FILE_PATHS
```

4.1.4 Client Temporary Directory PDU

The following is an annotated dump of a <u>Temporary Directory PDU (section 2.2.2.3)</u>.

```
00000010 4f 00 43 00 55 00 4d 00 45 00 7e 00 31 00 5c 00 O.C.U.M.E.~.1.\.
00000020 45 00 4c 00 54 00 4f 00 4e 00 53 00 7e 00 31 00 E.L.T.O.N.S.~.1.
00000030 2e 00 4e 00 54 00 44 00 5c 00 4c 00 4f 00 43 00
                        ..N.T.D.\.L.O.C.
00000040 41 00 4c 00 53 00 7e 00 31 00 5c 00 54 00 65 00
                        A.L.S.~.1.\.T.e.
00000050 6d 00 70 00 5c 00 63 00 64 00 65 00 70 00 6f 00
                        m.p.\.c.d.e.p.o.
00000060 74 00 73 00 6c 00 68 00 72 00 64 00 70 00 5f 00
                        t.s.l.h.r.d.p. .
00000070 31 00 5c 00 5f 00 54 00 53 00 41 00 42 00 44 00
                        1.\._.T.S.A.B.D.
00000080 2e 00 74 00 6d 00 70 00 00 00 00 00 00 00 00 00
                        ..t.m.p.....
. . . . . . . . . . . . . . . .
. . . . . . . . . . . . . . . .
06 00 -> CLIPRDR HEADER::msgType = CB TEMP DIRECTORY (6)
00 00 -> CLIPRDR HEADER::msgFlags = 0
08 02 00 00 -> CLIPRDR HEADER::dataLen = 0x208 = 520 bytes
43 00 3a 00 5c 00 44 00 4f 00 43 00 55 00 4d 00
45 00 7e 00 31 00 5c 00 45 00 4c 00 54 00 4f 00
4e 00 53 00 7e 00 31 00 2e 00 4e 00 54 00 44 00
5c 00 4c 00 4f 00 43 00 41 00 4c 00 53 00 7e 00
31 00 5c 00 54 00 65 00 6d 00 70 00 5c 00 63 00
64 00 65 00 70 00 6f 00 74 00 73 00 6c 00 68 00
72 00 64 00 70 00 5f 00 31 00 5c 00 5f 00 54 00
53 00 41 00 42 00 44 00 2e 00 74 00 6d 00 70 00
```

```
00 00 00 00 00 00 00 00 -> CLIPRDR TEMP DIRECTORY::wszTempDir =
"c:\docume~1\eltons~1.ntd\locals~1\Temp\cdepotslhrdp 1\ TSABD.tmp"
```

4.1.5 Format List PDU

The following is an annotated dump of a Format List PDU (section 2.2.3.1).

4.1.6 Format List Response PDU

The following is an annotated dump of a Format List Response PDU (section 2.2.3.2).

```
00000000 03 00 01 00 00 00 00 00 ......

03 00 -> CLIPRDR HEADER::msgType = CB FORMAT LIST RESPONSE (3)

01 00 -> CLIPRDR_HEADER::msgFlags = 0x0001 = CB_RESPONSE_OK

00 00 00 00 -> CLIPRDR HEADER::dataLen = 0 bytes
```

4.2 Annotated Copy Sequence

The following is an annotated dump of a <a>Copy Sequence (section 1.3.2.2.1).

4.2.1 Format List PDU

The following is an annotated dump of a Format List PDU (section 2.2.3.1).

```
00000010 63 00 68 00 20 00 54 00 65 00 78 00 74 00 20 00 c.h. .T.e.x.t. .
00000020 46 00 6f 00 72 00 6d 00 61 00 74 00 00 00 45 cl F.o.r.m.a.t...E.
00000030 00 00 52 00 69 00 63 00 68 00 20 00 54 00 65 00 ..R.i.c.h. .T.e.
00000040 78 00 74 00 20 00 46 00 6f 00 72 00 6d 00 6l 00 x.t. .F.o.r.m.a.
00000050 74 00 20 00 57 00 69 00 74 00 68 00 6f 00 75 00 t. .W.i.t.h.o.u.
00000060 74 00 20 00 4f 00 62 00 6a 00 65 00 63 00 74 00 t. .o.b.j.e.c.t.
00000070 73 00 00 00 43 c1 00 00 52 00 54 00 46 00 20 00 s...C...R.T.F. .
00000080 41 00 73 00 20 00 54 00 65 00 78 00 74 00 00 00 A.s. T.e.x.t...
00000090 01 00 00 00 00 0d 00 00 00 00 04 c0 00 00
000000a0 4e 00 61 00 74 00 69 00 76 00 65 00 00 00 0e c0 N.a.t.i.v.e....
000000b0 00 00 4f 00 62 00 6a 00 65 00 63 00 74 00 20 00
                                                         ..O.b.j.e.c.t. .
000000c0 44 00 65 00 73 00 63 00 72 00 69 00 70 00 74 00 D.e.s.c.r.i.p.t.
000000d0 6f 00 72 00 00 00 03 00 00 00 00 10 00 00 00 o.r....
000000e0 00 00 07 00 00 00 00 00
                                                         . . . . . . . .
02 00 -> CLIPRDR HEADER::msgType = CB FORMAT LIST (2)
00 00 -> CLIPRDR HEADER::msgFlags = 0
e0 00 00 00 -> CLIPRDR HEADER::dataLen = 0xe0 = 224 bytes
8a c0 00 00 -> CLIPRDR LONG FORMAT NAME::formatId = 0xc08a = 49290
52 \ 00 \ 69 \ 00 \ 63 \ 00 \ 68 \ 00 \ 20 \ 00 \ 54 \ 00 \ 65 \ 00 \ 78 \ 00
74 00 20 00 46 00 6f 00 72 00 6d 00 61 00 74 00
00 00 -> CLIPRDR LONG FORMAT NAME::formatName = "Rich Text Format"
45 cl 00 00 -> CLIPRDR LONG FORMAT NAME::formatId = 0xc145 = 49477
52 00 69 00 63 00 68 00 20 00 54 00 65 00 78 00
74 00 20 00 46 00 6f 00 72 00 6d 00 61 00 74 00
20 00 57 00 69 00 74 00 68 00 6f 00 75 00 74 00
20 00 4f 00 62 00 6a 00 65 00 63 00 74 00 73 00
00 00 -> CLIPRDR LONG FORMAT NAME::formatName = "Rich Text Format Without Objects"
43 cl 00 00 -> CLIPRDR LONG FORMAT NAME::formatId = 0xc143 = 49475
52\ 00\ 54\ 00\ 46\ 00\ 20\ 00\ 41\ 00\ 73\ 00\ 20\ 00\ 54\ 00
65 00 78 00 74 00 00 00 -> CLIPRDR LONG FORMAT NAME::formatName = "RTF As Text"
01 00 00 00 -> CLIPRDR LONG FORMAT NAME::formatId = 1
00 00 -> CLIPRDR_LONG_FORMAT_NAME::formatName = ""
0d 00 00 00 -> CLIPRDR LONG FORMAT NAME::formatId = 0x0d = 13
00 00 -> CLIPRDR LONG FORMAT NAME::formatName = ""
04 c0 00 00 -> CLIPRDR LONG FORMAT NAME::formatId = 0xc004 = 49156
4e 00 61 00 74 00 69 00 76 00 65 00 00 00 -> "Native"
0e c0 00 00 -> CLIPRDR LONG FORMAT NAME::formatId = 0xc00e = 49166
4f 00 62 00 6a 00 65 00 63 00 74 00 20 00 44 00
65 00 73 00 63 00 72 00 69 00 70 00 74 00 6f 00
72 00 00 00 -> CLIPRDR LONG FORMAT NAME::formatName = "Object Descriptor"
03 00 00 00 -> CLIPRDR LONG FORMAT NAME::formatId = 3
00 00 -> CLIPRDR_LONG_FORMAT_NAME::formatName = ""
10 00 00 00 -> CLIPRDR LONG FORMAT NAME::formatid = 16
00 00 -> CLIPRDR LONG FORMAT NAME::formatName = ""
07 00 00 00 -> CLIPRDR LONG FORMAT NAME::formatId = 7
00 00 -> CLIPRDR LONG FORMAT NAME::formatName = ""
```

4.2.2 Format List Response PDU

The following is an annotated dump of a Format List Response PDU (section 2.2.3.2).

4.3 Locking and Unlocking Clipboard Data

4.3.1 Lock Clipboard Data PDU

The following is an annotated dump of a Lock Clipboard Data Request PDU (section 2.2.4.1).

4.3.2 Unlock Clipboard Data PDU

The following is an annotated dump of an Unlock Clipboard Data Request PDU (section 2.2.4.2).

4.4 Annotated Paste Sequence

The following is an annotated dump of a Paste Sequence (section 1.3.2.2.3).

4.4.1 Format Data Request PDU

The following is an annotated dump of a Format Data Request PDU (section 2.2.5.1).

4.4.2 Format Data Response PDU

The following is an annotated dump of a Format Data Response PDU (section 2.2.5.2).

```
00000010 05 00 01 00 18 00 00 00 68 00 65 00 6c 00 6c 00 .....h.e.l.l. 00000020 6f 00 20 00 77 00 6f 00 72 00 6c 00 64 00 00 00 o. .w.o.r.l.d...
```

```
05 00 -> CLIPRDR_HEADER::msgType = CB_FORMAT_DATA_RESPONSE (5)
01 00 -> CLIPRDR_HEADER::msgFlags = 0x0001 = CB_RESPONSE_OK
18 00 00 00 -> CLIPRDR_HEADER::dataLen = 0x18 = 24 bytes

68 00 65 00 6c 00 6c 00 6f 00 20 00 77 00 6f 00
72 00 6c 00 64 00 00 00 -> CLIPRDR_FORMAT_DATA_RESPONSE::requestedFormatData
```

4.4.3 File Contents Request PDU

4.4.3.1 Requesting the Size of a File

The following is an annotated dump of a File Contents Request PDU (section 2.2.5.3).

4.4.3.2 Requesting the Contents of a File

The following is an annotated dump of a File Contents Request PDU (section 2.2.5.3).

4.4.4 File Contents Response PDU

4.4.4.1 Sending the Size of a File

The following is an annotated dump of a File Contents Response PDU (section 2.2.5.4).

```
0c 00 00 00 -> CLIPRDR_HEADER::dataLen = 12 bytes
02 00 00 00 -> CLIPRDR_FILECONTENTS_RESPONSE::streamId = 2
2c 00 00 00 00 00 00 00 -> CLIPRDR_FILECONTENTS_RESPONSE::requestedFileContentsData = 44
bytes
```

4.4.4.2 Sending the Contents of a File

The following is an annotated dump of a File Contents Response PDU (section 2.2.5.4).

```
00000000 09 00 01 00 30 00 00 02 00 00 54 68 65 20 ....0....The
00000010 71 75 69 63 6b 20 62 72 6f 77 6e 20 66 6f 78 20 quick brown fox
00000020 6a 75 6d 70 73 20 6f 76 65 72 20 74 68 65 20 6c jumps over the 1
0000030 61 7a 79 20 64 6f 67 2e azy dog.

09 00 -> CLIPRDR_HEADER::msgType = CB_FILECONTENTS_RESPONSE (9)
01 00 -> CLIPRDR_HEADER::msgFlags = 0x0001 = CB_RESPONSE_OK
30 00 00 00 -> CLIPRDR_HEADER::dataLen = 48 bytes

02 00 00 00 -> CLIPRDR_FILECONTENTS_RESPONSE::streamId = 2

54 68 65 20 71 75 69 63 6b 20 62 72 6f 77 6e 20
66 6f 78 20 6a 75 6d 70 73 20 6f 76 65 72 20 74
68 65 20 6c 61 7a 79 20 64 6f 67 2e ->
CLIPRDR_FILECONTENTS_RESPONSE::requestedFileContentsData
```

4.4.5 Metafile Data Contained in a Format Data Response PDU

The following is an annotated dump of a <u>Format Data Response PDU (section 2.2.5.2)</u> that contains a Windows metafile (<u>[MS-WMF]</u> section 2) wrapped in a <u>Packed Metafile Payload (section 2.2.5.2.1)</u> structure.

```
00000010 a7 01 00 00 01 00 09 00 00 03 07 05 00 00 01 00 ......
000000020 e1 02 00 00 00 00 04 00 00 00 03 01 08 00 05 00 .......
00000030 00 00 0c 02 f0 ff 15 00 05 00 00 00 0b 02 00 00 ......
00000040 00 00 05 02 00 00 f7 00 00 03 00 01 00 00 00 00 .......
00000070 00 40 40 00 00 80 ff 00 00 40 80 00 ff 00 .@e.......
00000080 80 40 00 00 ff ff ff 00 c0 c0 c0 00 ff 00 00 .0.....
000000a0 ff 00 ff 00 ff ff 80 00 00 ff 80 00 80 ff ff 00 ......
```

000001 0	0.0	0.0	0.0	0.0	0.0	0.0	0.0	0.0	0.0	00	0.0	0.0	0.0	0.0	00	0.0	
000001e0							00						00				• • • • • • • • • • • • • • • • • • • •
000001f0	00	00	00	00	00	00	00	00	00	00	00	00	00	00	00	00	• • • • • • • • • • • • • • • • • • • •
00000200	00	00	00	00	00	00	00	00	00	00	00	00	00	00	00	00	• • • • • • • • • • • • • • • • • • • •
	00	00	00	00	00	00	00	00	00	00	00	00	00	00	00	00	• • • • • • • • • • • • • • • • • • • •
00000220	00	00	00	00	00	00	00	00	00	00	00	00	00	00	00	00	
00000230	00	00	00	00	00	00	00	00	00	00	00	00	00	00	00	00	
00000240	00	00	00	00	00	00	00	00	00	00	00	00	00	00	00	00	
00000230	00	00	00	00	00	00	00	00	00	00	00	00	00	00	00	00	
	00	00	00	00	00	00	00	00	00	00	00	00	00	00	00	00	
00000270	00	00	00	00	00	00	00	00	00	00	00	00	00	00	00	00	
00000200	00	00	00	00	00	00	00	00	00	00	00	00	00	00	00	00	
00000230	00	0.0	0.0	00	00	0.0	00	00	00	00	00	00	00	00	00	00	
000002b0		0.0	0.0	00	00	00	0.0	00	00	00	00	00	00	00	00	00	
	00	0.0	0.0	00	00	00	0.0	00	00	00	00	00	00	00	00	00	
000002d0		00	00	00	00	00	00	00	00	00	00	00	00	00	00	00	
000002e0	00	0.0	0.0	00	00	00	0.0	00	00	00	00	00	00	00	00	00	
000002f0		00	0.0	00	00	00	00	00	00	00	00	00	00		00	00	
	00	0.0	0.0	0.0	0.0	0.0	0.0	00	00	00	00	00	00	00	00	00	
00000310	00	00	00	00	00	00	00	00	00	00	00	00	00	00	00	00	
00000320	00	00	00	00	00	00	00	00	00	00	00	00	00	00	00	00	
00000330	00	00	00	00	00	00	00	00	00	00	00	00	00	00	00	00	
00000340	00	00	00	00	00	00	00	00	00	00	00	00	00	00	00	00	
00000350	00	00	00	00	00	00	00	00	00	00	00	00	00	00	00	00	
00000360	00	00	00	00	00	00	00	00	00	00	00	00	00	00	00	00	• • • • • • • • • • • • • • • • • • • •
	00	00	00	00	00	00	00	00	00	00	00	00	00			00	• • • • • • • • • • • • • • • • • • • •
00000380	00	00	00	00	00	00	00	00	00	00	00	00	00	00	00	00	• • • • • • • • • • • • • • • • • • • •
00000390	00	00	00	00	00	00	00	00	00	00	00	00	00	00	00	00	• • • • • • • • • • • • • • • • • • • •
000003a0	00	00	00	00	00	00	00	00	00	00	00	00	00	00	00	00	• • • • • • • • • • • • • • • • • • • •
000003b0 000003c0	00	00	00	00	00	00	00	00	00	00	00	00	00	00	00	00	
00000360	00	00	00	00	00	00	00	00	00	00	00	00	00	00	00	00	
000003a0	00	00	00	00	00	00	00	00	00	00	00	00	00	00	00	00	
000003E0	00	0.0	0.0	00	00	00	00	00	00	00	00	00	00	00	00	00	
00000400	00	0.0	0.0	00	00	00	0.0	00	00	00	00	00	00	00	00	00	
00000410	00	0.0	0.0	00	00	00	0.0	00	00	00	00	00	00	00	00	00	
00000420	00	00	00	00	00	00	00	00	00	00	00	00	00	00	00	00	
00000430	00	00	00	00	00	00	00	00	00	00	00	00	00	00	00	00	
00000440	00	00	00	00	00	00	00	00	00	00	00	00	04	00	00	00	
00000450	34	02	00	00	03	00	00	00	35	00	e1	02	00	00	41	0b	45A.
00000460	20	00	CC	00	10	00	15	00	00	00	00	00	f0		15	00	
	00	00	00	00	28	00	00	00	15	00	00	00	10	00		00	(
00000480	01	00	08	00	00	00	00	00	80	01	00	00	00	00	00	00	• • • • • • • • • • • • • • • • • • • •
00000490	00	00	00	00	00	00	00	00	00	00	00	00	00	00	00	00	• • • • • • • • • • • • • • • • • • • •
000004a0	80	80	80	00	00	00	80	00	00	80	80	00	00	80	00	00	
000004b0 000004c0	80 40	80 40	00	00	80 ff	00	00	00	80	00 40	00	00	40 ff	00	80	00	
00000460	00	40	80	00		ff			c0	c0	c0	00	00		ff		. @
000004d0													ff				
000001E0																	
00000500																	
00000510		00		00		00							00				
00000520	00	00	00														
00000530	00	00	00	00	00	00	00	00	00	00	00	00	00	00	00	00	
00000540	00	00	00	00	00	00	00	00	00	00	00	00	00	00	00	00	
00000550	00	00	00	00	00	00	00	00	00	00	00	00	00	00	00	00	
00000560																	
00000570																	
00000580																	
00000590																	• • • • • • • • • • • • • • • • • • • •
000005a0																	• • • • • • • • • • • • • • • • • • • •
000005b0																	• • • • • • • • • • • • • • • • • • • •
000005c0																	• • • • • • • • • • • • • • • • • • • •
000005d0 000005e0																	
000005E0																	
00000310																	
00000610																	

```
00000a20 00 00
05 00 -> CLIPRDR HEADER::msgType = CB FORMAT DATA RESPONSE (5)
01 00 -> CLIPRDR HEADER::msgFlags = 0x0001 = CB RESPONSE OK
1a 0a 00 00 -> CLIPRDR HEADER::dataLen = 0xa1a = 2586 bytes
```

```
08 00 00 00 -> CLIPRDR MFPICT::mappingMode = MM ANISOTROPIC (0x00000008)
2c 02 00 00 -> CLIPRDR MFPICT::xExt = 0x22c = 556
a7 01 00 00 -> CLIPRDR MFPICT::yExt = 0x1a7 = 423
01 00 09 00 00 03 07 05 00 00 01 00 e1 02 00 00
00 00 04 00 00 00 03 01 08 00 05 00 00 00 0c 02
f0 ff 15 00 05 00 00 00 0b 02 00 00 00 05 02
00 00 f7 00 00 03 00 01 00 00 00 00 80 80 80 00
00 00 80 00 80 00 80 00 80 80 40 00 00 40 40 00
00 80 ff 00 00 40 80 00 80 00 ff 00 80 40 00 00
ff ff ff 00 c0 c0 c0 00 ff 00 00 00 ff ff 00 00
00 ff 00 00 00 ff ff 00 00 00 ff 00 ff 00 ff 00
ff ff 80 00 00 ff 80 00 80 ff ff 00 80 80 ff 00
ff 00 80 00 ff 80 40 00 00 00 00 00 00 00 00
```

```
Oe 0e 0e 0e 0e 00 00 00 03 00 00 00 00 -> CLIPRDR MFPICT::metaFileData
```

4.4.6 Palette Data Contained in a Format Data Response PDU

The following is an annotated dump of a <u>Format Data Response PDU (section 2.2.5.2)</u> that contains a 216-color palette wrapped in a <u>Packed Palette Payload (section 2.2.5.2.2)</u> structure.

```
00000000 05 00 01 00 60 03 00 00 00 00 00 33 00 00 00 ....`.....3...
00000010 66 00 00 00 99 00 00 00 cc 00 00 00 ff 00 00 00 f......
00000020 00 33 00 00 33 33 00 00 66 33 00 00 99 33 00 00 .3..33..f3...3..
00000030 cc 33 00 00 ff 33 00 00 00 66 00 00 33 66 00 00 .3...3...f..3f..
00000040 66 66 00 00 99 66 00 00 cc 66 00 00 ff 66 00 00 ff...f...f...
00000050 00 99 00 00 33 99 00 00 66 99 00 00 99 99 00 00 ....3...f.....
00000070 66 cc 00 00 99 cc 00 00 cc cc 00 00 ff cc 00 00 f.....
00000080 00 ff 00 00 33 ff 00 00 66 ff 00 00 99 ff 00 00 ....3...f.....
000000a0 66 00 33 00 99 00 33 00 cc 00 33 00 ff 00 33 00 f.3...3...3...
000000b0 00 33 33 00 33 33 00 66 33 33 00 99 33 33 00 .33.333.f33..33.
000000c0 cc 33 33 00 ff 33 33 00 00 66 33 00 33 66 33 00 .33..33..f3.3f3.
000000d0 66 66 33 00 99 66 33 00 cc 66 33 00 ff 66 33 00 ff3..f3..f3.
000000e0 00 99 33 00 33 99 33 00 66 99 33 00 99 99 33 00 ..3.3.3.f.3...3.
000000f0 cc 99 33 00 ff 99 33 00 00 cc 33 00 33 cc 33 00 ..3...3...3.3.
00000100 66 cc 33 00 99 cc 33 00 cc cc 33 00 ff cc 33 00 f.3...3...3...
00000110 00 ff 33 00 33 ff 33 00 66 ff 33 00 99 ff 33 00 ..3.3.f.3...3.
00000120 cc ff 33 00 ff ff 33 00 00 00 66 00 33 00 66 00 ..3...f.3.f.
00000130 66 00 66 00 99 00 66 00 cc 00 66 00 ff 00 66 00 f.f...f...f...f.
00000140 00 33 66 00 33 33 66 00 66 33 66 00 99 33 66 00 .3f.33f.f3f..3f.
00000150 cc 33 66 00 ff 33 66 00 00 66 66 00 33 66 66 00 .3f..3f..ff.3ff.
00000160 66 66 66 00 99 66 66 00 cc 66 66 00 ff 66 66 00 fff..ff..ff..
00000170 00 99 66 00 33 99 66 00 66 99 66 00 99 99 66 00 ..f.3.f.f.f...f.
00000180 cc 99 66 00 ff 99 66 00 00 cc 66 00 33 cc 66 00 ..f...f...f.3.f.
00000190 66 cc 66 00 99 cc 66 00 cc cc 66 00 ff cc 66 00 f.f...f...f...f.
000001a0 00 ff 66 00 33 ff 66 00 66 ff 66 00 99 ff 66 00 ..f.3.f.f.f..f.
000001b0 cc ff 66 00 ff ff 66 00 00 00 99 00 33 00 99 00 ..f...f....3...
000001c0 66 00 99 00 99 00 99 00 cc 00 99 00 ff 00 99 00 f.....
000001d0 00 33 99 00 33 33 99 00 66 33 99 00 99 33 99 00 .3..33..f3...3..
000001e0 cc 33 99 00 ff 33 99 00 00 66 99 00 33 66 99 00 .3...3...f..3f..
000001f0 66 66 99 00 99 66 99 00 cc 66 99 00 ff 66 99 00 ff...f...f...
00000200 00 99 99 00 33 99 99 00 66 99 99 00 99 99 99 00 ....3...f.....
```

```
00000210 cc 99 99 00 ff 99 99 00 00 cc 99 00 33 cc 99 00 .....3...
00000220 66 cc 99 00 99 cc 99 00 cc cc 99 00 ff cc 99 00 f.....
00000230 00 ff 99 00 33 ff 99 00 66 ff 99 00 99 ff 99 00 ....3...f.....
00000250 66 00 cc 00 99 00 cc 00 cc 00 cc 00 ff 00 cc 00 f.....
00000260 00 33 cc 00 33 33 cc 00 66 33 cc 00 99 33 cc 00 .3..33..f3...3..
00000270 cc 33 cc 00 ff 33 cc 00 00 66 cc 00 33 66 cc 00 .3...3...f..3f..
00000280 66 66 cc 00 99 66 cc 00 cc 66 cc 00 ff 66 cc 00 ff...f...f...
00000290 00 99 cc 00 33 99 cc 00 66 99 cc 00 99 99 cc 00 ....3...f.....
000002b0 66 cc cc 00 99 cc cc 00 cc cc cc 00 ff cc cc 00 f......
000002c0 00 ff cc 00 33 ff cc 00 66 ff cc 00 99 ff cc 00 ....3...f.....
000002e0 66 00 ff 00 99 00 ff 00 cc 00 ff 00 ff 00 ff 00 f.....
000002f0 00 33 ff 00 33 33 ff 00 66 33 ff 00 99 33 ff 00 .3..33..f3...3..
00000300 cc 33 ff 00 ff 33 ff 00 00 66 ff 00 33 66 ff 00 .3...3...f..3f..
00000310 66 66 ff 00 99 66 ff 00 cc 66 ff 00 ff 66 ff 00 ff...f...f..
00000320 00 99 ff 00 33 99 ff 00 66 99 ff 00 99 99 ff 00 ....3...f.....
00000340 66 cc ff 00 99 cc ff 00 cc cc ff 00 ff cc ff 00 f.....
00000350 00 ff ff 00 33 ff ff 00 66 ff ff 00 99 ff ff 00 ....3...f.....
00000360 cc ff ff 00 ff ff ff 00
05 00 -> CLIPRDR HEADER::msgType = CB FORMAT DATA RESPONSE (5)
01 00 -> CLIPRDR HEADER::msgFlags = 0x0001 = CB RESPONSE OK
60 03 00 00 -> CLIPRDR HEADER::dataLen = 0x360 = 864 bytes
00 00 00 00 -> CLIPRDR PALETTE::paletteEntriesData[0] = 0x00000000
PALETTEENTRY::red = 0 \times 0.0
PALETTEENTRY::green = 0x00
PALETTEENTRY::blue = 0x00
PALETTEENTRY::extra = 0x00
33 00 00 00 -> CLIPRDR PALETTE::paletteEntriesData[1] = 0x00000033
PALETTEENTRY::red = 0x33
PALETTEENTRY::green = 0x00
PALETTEENTRY::blue = 0x00
PALETTEENTRY::extra = 0x00
66 00 00 00 -> CLIPRDR PALETTE::paletteEntriesData[2] = 0x00000066
PALETTEENTRY::red = 0x66
PALETTEENTRY::green = 0x00
PALETTEENTRY::blue = 0x00
PALETTEENTRY::extra = 0x00
99 00 00 00 -> CLIPRDR PALETTE::paletteEntriesData[3] = 0x00000099
PALETTEENTRY::red = 0 \times 99
PALETTEENTRY::green = 0x00
PALETTEENTRY::blue = 0x00
PALETTEENTRY::extra = 0x00
cc 00 00 00 -> CLIPRDR PALETTE::paletteEntriesData[4] = 0x000000cc
PALETTEENTRY::red = 0xcc
PALETTEENTRY::green = 0x00
PALETTEENTRY::blue = 0x00
PALETTEENTRY::extra = 0x00
ff 00 00 00 -> CLIPRDR PALETTE::paletteEntriesData[5] = 0x0000000ff
PALETTEENTRY::red = 0xff
PALETTEENTRY::green = 0x00
PALETTEENTRY::blue = 0x00
PALETTEENTRY::extra = 0x00
00 33 00 00 -> CLIPRDR PALETTE::paletteEntriesData[6] = 0x00003300
PALETTEENTRY::red = 0x00
PALETTEENTRY::green = 0x33
PALETTEENTRY::blue = 0x00
PALETTEENTRY::extra = 0x00
```

```
33 33 00 00 -> CLIPRDR PALETTE::paletteEntriesData[7] = 0x00003333
PALETTEENTRY::red = 0x33
PALETTEENTRY::green = 0x33
PALETTEENTRY::blue = 0x00
PALETTEENTRY::extra = 0x00
66 33 00 00 -> CLIPRDR PALETTE::paletteEntriesData[8] = 0x00003366
PALETTEENTRY::red = 0 \times \overline{66}
PALETTEENTRY:: green = 0x33
PALETTEENTRY::blue = 0x00
PALETTEENTRY::extra = 0x00
99 33 00 00 -> CLIPRDR PALETTE::paletteEntriesData[9] = 0x00003399
PALETTEENTRY::red = 0 \times 99
PALETTEENTRY::green = 0x33
PALETTEENTRY::blue = 0x00
PALETTEENTRY::extra = 0x00
cc 33 00 00 -> CLIPRDR PALETTE::paletteEntriesData[10] = 0x000033cc
PALETTEENTRY::red = 0xcc
PALETTEENTRY::green = 0x33
PALETTEENTRY::blue = 0x00
PALETTEENTRY::extra = 0x00
ff 33 00 00 -> CLIPRDR PALETTE::paletteEntriesData[11] = 0x000033ff
PALETTEENTRY::red = 0xff
PALETTEENTRY::green = 0x33
PALETTEENTRY::blue = 0x00
PALETTEENTRY::extra = 0x00
00 66 00 00 -> CLIPRDR PALETTE::paletteEntriesData[12] = 0x00006600
PALETTEENTRY::red = 0x00
PALETTEENTRY::green = 0x66
PALETTEENTRY::blue = 0x00
PALETTEENTRY::extra = 0x00
33 66 00 00 -> CLIPRDR PALETTE::paletteEntriesData[13] = 0x00006633
PALETTEENTRY::red = 0x33
PALETTEENTRY::green = 0x66
PALETTEENTRY::blue = 0x00
PALETTEENTRY::extra = 0x00
66 66 00 00 -> CLIPRDR PALETTE::paletteEntriesData[14] = 0x00006666
PALETTEENTRY::red = 0x66
PALETTEENTRY::green = 0x66
PALETTEENTRY::blue = 0x00
PALETTEENTRY::extra = 0x00
99 66 00 00 -> CLIPRDR PALETTE::paletteEntriesData[15] = 0x00006699
PALETTEENTRY::red = 0x99
PALETTEENTRY::green = 0x66
PALETTEENTRY::blue = 0x00
PALETTEENTRY::extra = 0x00
cc 66 00 00 -> CLIPRDR PALETTE::paletteEntriesData[16] = 0x000066cc
PALETTEENTRY::red = 0xcc
PALETTEENTRY::green = 0x66
PALETTEENTRY::blue = 0 \times 00
PALETTEENTRY::extra = 0x00
ff 66 00 00 -> CLIPRDR PALETTE::paletteEntriesData[17] = 0x000066ff
PALETTEENTRY::red = 0xff
PALETTEENTRY::green = 0x66
PALETTEENTRY::blue = 0x00
PALETTEENTRY::extra = 0x00
00 99 00 00 -> CLIPRDR PALETTE::paletteEntriesData[18] = 0x00009900
PALETTEENTRY::red = 0x00
```

```
PALETTEENTRY::green = 0x99
PALETTEENTRY::blue = 0x00
PALETTEENTRY::extra = 0x00
33 99 00 00 -> CLIPRDR PALETTE::paletteEntriesData[19] = 0x00009933
PALETTEENTRY::red = 0x33
PALETTEENTRY::green = 0x99
PALETTEENTRY::blue = 0x00
PALETTEENTRY::extra = 0x00
66 99 00 00 -> CLIPRDR PALETTE::paletteEntriesData[20] = 0x00009966
PALETTEENTRY::red = 0x66
PALETTEENTRY::green = 0x99
PALETTEENTRY::blue = 0x00
PALETTEENTRY::extra = 0x00
99 99 00 00 -> CLIPRDR PALETTE::paletteEntriesData[21] = 0x00009999
PALETTEENTRY::red = 0x99
PALETTEENTRY::green = 0x99
PALETTEENTRY::blue = 0x00
PALETTEENTRY::extra = 0x00
cc 99 00 00 -> CLIPRDR PALETTE::paletteEntriesData[22] = 0x000099cc
PALETTEENTRY::red = 0xcc
PALETTEENTRY::green = 0x99
PALETTEENTRY::blue = 0x00
PALETTEENTRY::extra = 0x00
ff 99 00 00 -> CLIPRDR PALETTE::paletteEntriesData[23] = 0x000099ff
PALETTEENTRY::red = 0xff
PALETTEENTRY::green = 0x99
PALETTEENTRY::blue = 0x00
PALETTEENTRY::extra = 0x00
00 cc 00 00 -> CLIPRDR PALETTE::paletteEntriesData[24] = 0x0000cc00
PALETTEENTRY::red = 0 \times \overline{00}
PALETTEENTRY::green = 0xcc
PALETTEENTRY::blue = 0x00
PALETTEENTRY::extra = 0x00
33 cc 00 00 -> CLIPRDR PALETTE::paletteEntriesData[25] = 0x0000cc33
PALETTEENTRY::red = 0x33
PALETTEENTRY::green = 0xcc
PALETTEENTRY::blue = 0x00
PALETTEENTRY::extra = 0x00
66 cc 00 00 -> CLIPRDR PALETTE::paletteEntriesData[26] = 0x0000cc66
PALETTEENTRY::red = 0 \times \overline{66}
PALETTEENTRY::green = 0xcc
PALETTEENTRY::blue = 0x00
PALETTEENTRY::extra = 0x00
99 cc 00 00 -> CLIPRDR PALETTE::paletteEntriesData[27] = 0x0000cc99
PALETTEENTRY::red = 0x99
PALETTEENTRY::green = 0xcc
PALETTEENTRY::blue = 0x00
PALETTEENTRY::extra = 0x00
cc cc 00 00 -> CLIPRDR PALETTE::paletteEntriesData[28] = 0x0000cccc
PALETTEENTRY::red = 0xcc
PALETTEENTRY::green = 0xcc
PALETTEENTRY::blue = 0x00
PALETTEENTRY::extra = 0x00
ff cc 00 00 -> CLIPRDR PALETTE::paletteEntriesData[29] = 0x0000ccff
PALETTEENTRY::red = 0xff
PALETTEENTRY::green = 0xcc
PALETTEENTRY::blue = 0x00
PALETTEENTRY::extra = 0x00
```

```
00 ff 00 00 -> CLIPRDR PALETTE::paletteEntriesData[30] = 0x0000ff00
PALETTEENTRY::red = 0x00
PALETTEENTRY::green = 0xff
PALETTEENTRY::blue = 0x00
PALETTEENTRY::extra = 0x00
33 ff 00 00 -> CLIPRDR PALETTE::paletteEntriesData[31] = 0x0000ff33
PALETTEENTRY::red = 0x\overline{3}
PALETTEENTRY::green = 0xff
PALETTEENTRY::blue = 0x00
PALETTEENTRY::extra = 0x00
66 ff 00 00 -> CLIPRDR PALETTE::paletteEntriesData[32] = 0x0000ff66
PALETTEENTRY::red = 0 \times \overline{66}
PALETTEENTRY::green = 0xff
PALETTEENTRY::blue = 0x00
PALETTEENTRY::extra = 0x00
99 ff 00 00 -> CLIPRDR PALETTE::paletteEntriesData[33] = 0x0000ff99
PALETTEENTRY::red = 0 \times 99
PALETTEENTRY::green = 0xff
PALETTEENTRY::blue = 0x00
PALETTEENTRY::extra = 0x00
cc ff 00 00 -> CLIPRDR PALETTE::paletteEntriesData[34] = 0x0000ffcc
PALETTEENTRY::red = 0xcc
PALETTEENTRY::green = 0xff
PALETTEENTRY::blue = 0x00
PALETTEENTRY::extra = 0x00
ff ff 00 00 -> CLIPRDR PALETTE::paletteEntriesData[35] = 0x0000ffff
PALETTEENTRY::red = 0xff
PALETTEENTRY::green = 0xff
PALETTEENTRY::blue = 0x00
PALETTEENTRY::extra = 0x00
00 00 33 00 \rightarrow CLIPRDR PALETTE::paletteEntriesData[36] = 0x00330000
PALETTEENTRY::red = 0 \times 00
PALETTEENTRY::green = 0x00
PALETTEENTRY::blue = 0x33
PALETTEENTRY::extra = 0x00
33 00 33 00 -> CLIPRDR PALETTE::paletteEntriesData[37] = 0x00330033
PALETTEENTRY::red = 0x33
PALETTEENTRY::green = 0x00
PALETTEENTRY::blue = 0x33
PALETTEENTRY::extra = 0x00
66 00 33 00 -> CLIPRDR PALETTE::paletteEntriesData[38] = 0x00330066
PALETTEENTRY::red = 0x66
PALETTEENTRY::green = 0x00
PALETTEENTRY::blue = 0x33
PALETTEENTRY::extra = 0x00
99 00 33 00 -> CLIPRDR PALETTE::paletteEntriesData[39] = 0x00330099
PALETTEENTRY::red = 0 \times 99
PALETTEENTRY::green = 0x00
PALETTEENTRY::blue = 0x33
PALETTEENTRY::extra = 0x00
cc 00 33 00 -> CLIPRDR PALETTE::paletteEntriesData[40] = 0x003300cc
PALETTEENTRY::red = 0xcc
PALETTEENTRY::green = 0x00
PALETTEENTRY::blue = 0x33
PALETTEENTRY::extra = 0x00
ff 00 33 00 -> CLIPRDR PALETTE::paletteEntriesData[41] = 0x003300ff
PALETTEENTRY::red = 0xff
```

```
PALETTEENTRY::green = 0x00
PALETTEENTRY::blue = 0x33
PALETTEENTRY::extra = 0x00
00 33 33 00 -> CLIPRDR PALETTE::paletteEntriesData[42] = 0x003333300
PALETTEENTRY::red = 0 \times 00
PALETTEENTRY::green = 0x33
PALETTEENTRY::blue = 0x33
PALETTEENTRY::extra = 0x00
33 33 00 -> CLIPRDR PALETTE::paletteEntriesData[43] = 0x00333333
PALETTEENTRY::red = 0x33
PALETTEENTRY::green = 0x33
PALETTEENTRY::blue = 0x33
PALETTEENTRY::extra = 0x00
66 33 33 00 -> CLIPRDR PALETTE::paletteEntriesData[44] = 0x003333366
PALETTEENTRY::red = 0x66
PALETTEENTRY::green = 0x33
PALETTEENTRY::blue = 0x33
PALETTEENTRY::extra = 0x00
99 33 33 00 \rightarrow CLIPRDR PALETTE::paletteEntriesData[45] = 0x003333399
PALETTEENTRY::red = 0x99
PALETTEENTRY::green = 0x33
PALETTEENTRY::blue = 0x33
PALETTEENTRY::extra = 0x00
cc 33 33 00 -> CLIPRDR PALETTE::paletteEntriesData[46] = 0x0033333cc
PALETTEENTRY::red = 0xcc
PALETTEENTRY::green = 0x33
PALETTEENTRY::blue = 0x33
PALETTEENTRY::extra = 0x00
ff 33 33 00 -> CLIPRDR PALETTE::paletteEntriesData[47] = 0x003333ff
PALETTEENTRY::red = 0xff
PALETTEENTRY::green = 0x33
PALETTEENTRY::blue = 0x33
PALETTEENTRY::extra = 0x00
00 66 33 00 -> CLIPRDR PALETTE::paletteEntriesData[48] = 0x00336600
PALETTEENTRY::red = 0x00
PALETTEENTRY::green = 0x66
PALETTEENTRY::blue = 0x33
PALETTEENTRY::extra = 0x00
33 66 33 00 -> CLIPRDR PALETTE::paletteEntriesData[49] = 0x00336633
PALETTEENTRY::red = 0x\overline{3}3
PALETTEENTRY::green = 0x66
PALETTEENTRY::blue = 0x33
PALETTEENTRY::extra = 0x00
66 66 33 00 -> CLIPRDR PALETTE::paletteEntriesData[50] = 0x00336666
PALETTEENTRY::red = 0x66
PALETTEENTRY::green = 0x66
PALETTEENTRY::blue = 0x33
PALETTEENTRY::extra = 0x00
99 66 33 00 -> CLIPRDR PALETTE::paletteEntriesData[51] = 0x00336699
PALETTEENTRY::red = 0x99
PALETTEENTRY::green = 0x66
PALETTEENTRY::blue = 0x33
PALETTEENTRY::extra = 0x00
cc 66 33 00 -> CLIPRDR PALETTE::paletteEntriesData[52] = 0x003366cc
PALETTEENTRY::red = 0xcc
PALETTEENTRY::green = 0x66
PALETTEENTRY::blue = 0x33
PALETTEENTRY::extra = 0x00
```

```
ff 66 33 00 -> CLIPRDR PALETTE::paletteEntriesData[53] = 0x003366ff
PALETTEENTRY::red = 0xff
PALETTEENTRY::green = 0x66
PALETTEENTRY::blue = 0x33
PALETTEENTRY::extra = 0x00
00 99 33 00 -> CLIPRDR PALETTE::paletteEntriesData[54] = 0x00339900
PALETTEENTRY::red = 0 \times \overline{00}
PALETTEENTRY::green = 0x99
PALETTEENTRY::blue = 0x33
PALETTEENTRY::extra = 0x00
33 99 33 00 -> CLIPRDR PALETTE::paletteEntriesData[55] = 0x00339933
PALETTEENTRY::red = 0x\overline{3}
PALETTEENTRY::green = 0x99
PALETTEENTRY::blue = 0x33
PALETTEENTRY::extra = 0x00
66 99 33 00 \rightarrow CLIPRDR PALETTE::paletteEntriesData[56] = 0x00339966
PALETTEENTRY::red = 0 \times 66
PALETTEENTRY::green = 0x99
PALETTEENTRY::blue = 0x33
PALETTEENTRY::extra = 0x00
99 99 33 00 -> CLIPRDR PALETTE::paletteEntriesData[57] = 0x00339999
PALETTEENTRY::red = 0 \times 99
PALETTEENTRY::green = 0x99
PALETTEENTRY::blue = 0x33
PALETTEENTRY::extra = 0x00
cc 99 33 00 -> CLIPRDR PALETTE::paletteEntriesData[58] = 0x003399cc
PALETTEENTRY::red = 0xcc
PALETTEENTRY::green = 0x99
PALETTEENTRY::blue = 0x33
PALETTEENTRY::extra = 0x00
ff 99 33 00 -> CLIPRDR PALETTE::paletteEntriesData[59] = 0x003399ff
PALETTEENTRY::red = 0xff
PALETTEENTRY::green = 0x99
PALETTEENTRY::blue = 0x33
PALETTEENTRY::extra = 0x00
00 cc 33 00 -> CLIPRDR PALETTE::paletteEntriesData[60] = 0x0033cc00
PALETTEENTRY::red = 0 \times 00
PALETTEENTRY::green = 0xcc
PALETTEENTRY::blue = 0x33
PALETTEENTRY::extra = 0x00
33 cc 33 00 -> CLIPRDR PALETTE::paletteEntriesData[61] = 0x0033cc33
PALETTEENTRY::red = 0x33
PALETTEENTRY::green = 0xcc
PALETTEENTRY::blue = 0x33
PALETTEENTRY::extra = 0x00
66 cc 33 00 -> CLIPRDR PALETTE::paletteEntriesData[62] = 0x0033cc66
PALETTEENTRY::red = 0x66
PALETTEENTRY::green = 0xcc
PALETTEENTRY::blue = 0x33
PALETTEENTRY::extra = 0x00
99 cc 33 00 -> CLIPRDR PALETTE::paletteEntriesData[63] = 0x0033cc99
PALETTEENTRY::red = 0x99
PALETTEENTRY::green = 0xcc
PALETTEENTRY::blue = 0x33
PALETTEENTRY::extra = 0x00
cc cc 33 00 -> CLIPRDR PALETTE::paletteEntriesData[64] = 0x0033cccc
PALETTEENTRY::red = 0xcc
```

```
PALETTEENTRY::green = 0xcc
PALETTEENTRY::blue = 0x33
PALETTEENTRY::extra = 0x00
ff cc 33 00 -> CLIPRDR PALETTE::paletteEntriesData[65] = 0x0033ccff
PALETTEENTRY::red = 0xff
PALETTEENTRY::green = 0xcc
PALETTEENTRY::blue = 0x33
PALETTEENTRY::extra = 0x00
00 ff 33 00 -> CLIPRDR PALETTE::paletteEntriesData[66] = 0x0033ff00
PALETTEENTRY::red = 0x00
PALETTEENTRY::green = 0xff
PALETTEENTRY::blue = 0x33
PALETTEENTRY::extra = 0x00
33 ff 33 00 -> CLIPRDR PALETTE::paletteEntriesData[67] = 0x0033ff33
PALETTEENTRY::red = 0x33
PALETTEENTRY::green = 0xff
PALETTEENTRY::blue = 0x33
PALETTEENTRY::extra = 0x00
66 ff 33 00 -> CLIPRDR PALETTE::paletteEntriesData[68] = 0x0033ff66
PALETTEENTRY::red = 0x66
PALETTEENTRY::green = 0xff
PALETTEENTRY::blue = 0x33
PALETTEENTRY::extra = 0x00
99 ff 33 00 -> CLIPRDR PALETTE::paletteEntriesData[69] = 0x0033ff99
PALETTEENTRY::red = 0x99
PALETTEENTRY::green = 0xff
PALETTEENTRY::blue = 0x33
PALETTEENTRY::extra = 0x00
cc ff 33 00 -> CLIPRDR PALETTE::paletteEntriesData[70] = 0 \times 0033ffcc
PALETTEENTRY::red = 0xcc
PALETTEENTRY::green = 0xff
PALETTEENTRY::blue = 0x33
PALETTEENTRY::extra = 0x00
ff ff 33 00 -> CLIPRDR PALETTE::paletteEntriesData[71] = 0x0033ffff
PALETTEENTRY::red = 0xff
PALETTEENTRY::green = 0xff
PALETTEENTRY::blue = 0x33
PALETTEENTRY::extra = 0x00
00 00 66 00 -> CLIPRDR PALETTE::paletteEntriesData[72] = 0x00660000
PALETTEENTRY::red = 0 \times 00
PALETTEENTRY::green = 0x00
PALETTEENTRY::blue = 0x66
PALETTEENTRY::extra = 0x00
33 00 66 00 -> CLIPRDR PALETTE::paletteEntriesData[73] = 0x00660033
PALETTEENTRY::red = 0x33
PALETTEENTRY::green = 0x00
PALETTEENTRY::blue = 0x66
PALETTEENTRY::extra = 0x00
66 00 66 00 -> CLIPRDR PALETTE::paletteEntriesData[74] = 0x00660066
PALETTEENTRY::red = 0x66
PALETTEENTRY::green = 0x00
PALETTEENTRY::blue = 0x66
PALETTEENTRY::extra = 0x00
99 00 66 00 -> CLIPRDR PALETTE::paletteEntriesData[75] = 0x00660099
PALETTEENTRY::red = 0x99
PALETTEENTRY::green = 0x00
PALETTEENTRY::blue = 0x66
PALETTEENTRY::extra = 0x00
```

```
cc 00 66 00 -> CLIPRDR PALETTE::paletteEntriesData[76] = 0x006600cc
PALETTEENTRY::red = 0xcc
PALETTEENTRY::green = 0x00
PALETTEENTRY::blue = 0x66
PALETTEENTRY::extra = 0x00
ff 00 66 00 -> CLIPRDR PALETTE::paletteEntriesData[77] = 0x006600ff
PALETTEENTRY::red = 0xff
PALETTEENTRY::green = 0x00
PALETTEENTRY::blue = 0x66
PALETTEENTRY::extra = 0x00
00 33 66 00 -> CLIPRDR PALETTE::paletteEntriesData[78] = 0x00663300
PALETTEENTRY::red = 0 \times \overline{00}
PALETTEENTRY::green = 0x33
PALETTEENTRY::blue = 0x66
PALETTEENTRY::extra = 0x00
33 33 66 00 \rightarrow CLIPRDR PALETTE::paletteEntriesData[79] = 0x00663333
PALETTEENTRY: red = 0x\overline{3}
PALETTEENTRY::green = 0x33
PALETTEENTRY::blue = 0x66
PALETTEENTRY::extra = 0x00
66 33 66 00 -> CLIPRDR PALETTE::paletteEntriesData[80] = 0x00663366
PALETTEENTRY::red = 0x\overline{6}6
PALETTEENTRY::green = 0x33
PALETTEENTRY::blue = 0x66
PALETTEENTRY::extra = 0x00
99 33 66 00 -> CLIPRDR PALETTE::paletteEntriesData[81] = 0x00663399
PALETTEENTRY::red = 0x99
PALETTEENTRY::green = 0x33
PALETTEENTRY::blue = 0x66
PALETTEENTRY::extra = 0x00
cc 33 66 00 -> CLIPRDR PALETTE::paletteEntriesData[82] = 0x006633cc
PALETTEENTRY::red = 0xcc
PALETTEENTRY::green = 0x33
PALETTEENTRY::blue = 0x66
PALETTEENTRY::extra = 0x00
ff 33 66 00 -> CLIPRDR PALETTE::paletteEntriesData[83] = 0x006633ff
PALETTEENTRY::red = 0xff
PALETTEENTRY::green = 0x33
PALETTEENTRY::blue = 0x66
PALETTEENTRY::extra = 0x00
00 66 66 00 -> CLIPRDR PALETTE::paletteEntriesData[84] = 0x00666600
PALETTEENTRY::red = 0x00
PALETTEENTRY::green = 0x66
PALETTEENTRY::blue = 0x66
PALETTEENTRY::extra = 0x00
33 66 66 00 -> CLIPRDR PALETTE::paletteEntriesData[85] = 0x00666633
PALETTEENTRY::red = 0x33
PALETTEENTRY::green = 0x66
PALETTEENTRY::blue = 0x66
PALETTEENTRY::extra = 0x00
66 66 66 00 -> CLIPRDR PALETTE::paletteEntriesData[86] = 0x00666666
PALETTEENTRY::red = 0x66
PALETTEENTRY::green = 0x66
PALETTEENTRY::blue = 0x66
PALETTEENTRY::extra = 0x00
99 66 66 00 -> CLIPRDR PALETTE::paletteEntriesData[87] = 0x00666699
PALETTEENTRY::red = 0x99
```

```
PALETTEENTRY::green = 0x66
PALETTEENTRY::blue = 0x66
PALETTEENTRY::extra = 0x00
cc 66 66 00 -> CLIPRDR PALETTE::paletteEntriesData[88] = 0x006666cc
PALETTEENTRY::red = 0xcc
PALETTEENTRY::green = 0x66
PALETTEENTRY::blue = 0x66
PALETTEENTRY::extra = 0x00
ff 66 66 00 -> CLIPRDR PALETTE::paletteEntriesData[89] = 0x006666ff
PALETTEENTRY::red = 0xff
PALETTEENTRY::green = 0x66
PALETTEENTRY::blue = 0x66
PALETTEENTRY::extra = 0x00
00 99 66 00 -> CLIPRDR PALETTE::paletteEntriesData[90] = 0x00669900
PALETTEENTRY::red = 0x00
PALETTEENTRY::green = 0x99
PALETTEENTRY::blue = 0x66
PALETTEENTRY::extra = 0x00
33 99 66 00 \rightarrow CLIPRDR PALETTE::paletteEntriesData[91] = 0x00669933
PALETTEENTRY::red = 0x33
PALETTEENTRY::green = 0x99
PALETTEENTRY::blue = 0x66
PALETTEENTRY::extra = 0x00
66 99 66 00 -> CLIPRDR PALETTE::paletteEntriesData[92] = 0x00669966
PALETTEENTRY::red = 0x66
PALETTEENTRY::green = 0x99
PALETTEENTRY::blue = 0x66
PALETTEENTRY::extra = 0x00
99 99 66 00 -> CLIPRDR PALETTE::paletteEntriesData[93] = 0x00669999
PALETTEENTRY::red = 0 \times 99
PALETTEENTRY::green = 0x99
PALETTEENTRY::blue = 0x66
PALETTEENTRY::extra = 0x00
cc 99 66 00 -> CLIPRDR PALETTE::paletteEntriesData[94] = 0x006699cc
PALETTEENTRY::red = 0xcc
PALETTEENTRY::green = 0x99
PALETTEENTRY::blue = 0x66
PALETTEENTRY::extra = 0x00
ff 99 66 00 -> CLIPRDR PALETTE::paletteEntriesData[95] = 0x006699ff
PALETTEENTRY::red = 0xff
PALETTEENTRY::green = 0x99
PALETTEENTRY::blue = 0x66
PALETTEENTRY::extra = 0x00
00 cc 66 00 -> CLIPRDR PALETTE::paletteEntriesData[96] = 0x0066cc00
PALETTEENTRY::red = 0x00
PALETTEENTRY::green = 0xcc
PALETTEENTRY::blue = 0x66
PALETTEENTRY::extra = 0x00
33 cc 66 00 -> CLIPRDR PALETTE::paletteEntriesData[97] = 0x0066cc33
PALETTEENTRY::red = 0x33
PALETTEENTRY::green = 0xcc
PALETTEENTRY::blue = 0x66
PALETTEENTRY::extra = 0x00
66 cc 66 00 -> CLIPRDR PALETTE::paletteEntriesData[98] = 0x0066cc66
PALETTEENTRY::red = 0x66
PALETTEENTRY::green = 0xcc
PALETTEENTRY::blue = 0x66
PALETTEENTRY::extra = 0x00
```

```
99 cc 66 00 -> CLIPRDR PALETTE::paletteEntriesData[99] = 0x0066cc99
PALETTEENTRY::red = 0x99
PALETTEENTRY::green = 0xcc
PALETTEENTRY::blue = 0x66
PALETTEENTRY::extra = 0x00
cc cc 66 00 -> CLIPRDR PALETTE::paletteEntriesData[100] = 0x0066cccc
PALETTEENTRY::red = 0xcc
PALETTEENTRY:: green = 0xcc
PALETTEENTRY::blue = 0x66
PALETTEENTRY::extra = 0x00
ff cc 66 00 -> CLIPRDR PALETTE::paletteEntriesData[101] = 0x0066ccff
PALETTEENTRY::red = 0xff
PALETTEENTRY::green = 0xcc
PALETTEENTRY::blue = 0x66
PALETTEENTRY::extra = 0x00
00 ff 66 00 -> CLIPRDR PALETTE::paletteEntriesData[102] = 0x0066ff00
PALETTEENTRY::red = 0 \times 0.0
PALETTEENTRY::green = 0xff
PALETTEENTRY::blue = 0x66
PALETTEENTRY::extra = 0x00
33 ff 66 00 -> CLIPRDR PALETTE::paletteEntriesData[103] = 0x0066ff33
PALETTEENTRY::red = 0x\overline{3}3
PALETTEENTRY::green = 0xff
PALETTEENTRY::blue = 0x66
PALETTEENTRY::extra = 0x00
66 ff 66 00 -> CLIPRDR PALETTE::paletteEntriesData[104] = 0x0066ff66
PALETTEENTRY::red = 0x66
PALETTEENTRY::green = 0xff
PALETTEENTRY::blue = 0x66
PALETTEENTRY::extra = 0x00
99 ff 66 00 -> CLIPRDR PALETTE::paletteEntriesData[105] = 0x0066ff99
PALETTEENTRY::red = 0x99
PALETTEENTRY::green = 0xff
PALETTEENTRY::blue = 0x66
PALETTEENTRY::extra = 0x00
cc ff 66 00 -> CLIPRDR PALETTE::paletteEntriesData[106] = 0x0066ffcc
PALETTEENTRY::red = 0xcc
PALETTEENTRY::green = 0xff
PALETTEENTRY::blue = 0x66
PALETTEENTRY::extra = 0x00
ff ff 66 00 -> CLIPRDR PALETTE::paletteEntriesData[107] = 0x0066ffff
PALETTEENTRY::red = 0xff
PALETTEENTRY::green = 0xff
PALETTEENTRY::blue = 0x66
PALETTEENTRY::extra = 0x00
00 00 99 00 -> CLIPRDR PALETTE::paletteEntriesData[108] = 0x00990000
PALETTEENTRY::red = 0 \times 00
PALETTEENTRY::green = 0x00
PALETTEENTRY::blue = 0x99
PALETTEENTRY::extra = 0x00
33 00 99 00 -> CLIPRDR PALETTE::paletteEntriesData[109] = 0x00990033
PALETTEENTRY::red = 0x33
PALETTEENTRY::green = 0x00
PALETTEENTRY::blue = 0x99
PALETTEENTRY::extra = 0x00
66 00 99 00 -> CLIPRDR PALETTE::paletteEntriesData[110] = 0x00990066
PALETTEENTRY::red = 0x66
```

```
PALETTEENTRY::green = 0x00
PALETTEENTRY::blue = 0x99
PALETTEENTRY::extra = 0x00
99 00 99 00 -> CLIPRDR PALETTE::paletteEntriesData[111] = 0x00990099
PALETTEENTRY::red = 0 \times 99
PALETTEENTRY::green = 0x00
PALETTEENTRY::blue = 0x99
PALETTEENTRY::extra = 0x00
cc 00 99 00 -> CLIPRDR PALETTE::paletteEntriesData[112] = 0x009900cc
PALETTEENTRY::red = 0xcc
PALETTEENTRY::green = 0x00
PALETTEENTRY::blue = 0x99
PALETTEENTRY::extra = 0x00
ff 00 99 00 -> CLIPRDR PALETTE::paletteEntriesData[113] = 0x009900ff
PALETTEENTRY::red = 0xff
PALETTEENTRY:: green = 0x00
PALETTEENTRY::blue = 0x99
PALETTEENTRY::extra = 0x00
00 33 99 00 -> CLIPRDR PALETTE::paletteEntriesData[114] = 0x00993300
PALETTEENTRY::red = 0x00
PALETTEENTRY::green = 0x33
PALETTEENTRY::blue = 0x99
PALETTEENTRY::extra = 0x00
33 33 99 00 -> CLIPRDR PALETTE::paletteEntriesData[115] = 0x00993333
PALETTEENTRY::red = 0x33
PALETTEENTRY::green = 0x33
PALETTEENTRY::blue = 0x99
PALETTEENTRY::extra = 0x00
66 33 99 00 -> CLIPRDR PALETTE::paletteEntriesData[116] = 0x00993366
PALETTEENTRY::red = 0 \times \overline{66}
PALETTEENTRY::green = 0x33
PALETTEENTRY::blue = 0x99
PALETTEENTRY::extra = 0x00
99 33 99 00 -> CLIPRDR PALETTE::paletteEntriesData[117] = 0x00993399
PALETTEENTRY::red = 0x99
PALETTEENTRY::green = 0x33
PALETTEENTRY::blue = 0x99
PALETTEENTRY::extra = 0x00
cc 33 99 00 -> CLIPRDR PALETTE::paletteEntriesData[118] = 0x009933cc
PALETTEENTRY::red = 0xcc
PALETTEENTRY::green = 0x33
PALETTEENTRY::blue = 0x99
PALETTEENTRY::extra = 0x00
ff 33 99 00 -> CLIPRDR PALETTE::paletteEntriesData[119] = 0x009933ff
PALETTEENTRY::red = 0xff
PALETTEENTRY::green = 0x33
PALETTEENTRY::blue = 0x99
PALETTEENTRY::extra = 0x00
00 66 99 00 -> CLIPRDR PALETTE::paletteEntriesData[120] = 0x00996600
PALETTEENTRY::red = 0 \times 00
PALETTEENTRY::green = 0x66
PALETTEENTRY::blue = 0x99
PALETTEENTRY::extra = 0x00
33 66 99 00 -> CLIPRDR PALETTE::paletteEntriesData[121] = 0x00996633
PALETTEENTRY::red = 0x33
PALETTEENTRY::green = 0x66
PALETTEENTRY::blue = 0x99
PALETTEENTRY::extra = 0x00
```

```
66 66 99 00 -> CLIPRDR PALETTE::paletteEntriesData[122] = 0x00996666
PALETTEENTRY::red = 0x66
PALETTEENTRY::green = 0x66
PALETTEENTRY::blue = 0x99
PALETTEENTRY::extra = 0x00
99 66 99 00 -> CLIPRDR PALETTE::paletteEntriesData[123] = 0x00996699
PALETTEENTRY::red = 0 \times 99
PALETTEENTRY:: green = 0x66
PALETTEENTRY::blue = 0x99
PALETTEENTRY::extra = 0x00
cc 66 99 00 -> CLIPRDR PALETTE::paletteEntriesData[124] = 0x009966cc
PALETTEENTRY::red = 0xcc
PALETTEENTRY::green = 0x66
PALETTEENTRY::blue = 0x99
PALETTEENTRY::extra = 0x00
ff 66 99 00 -> CLIPRDR PALETTE::paletteEntriesData[125] = 0x009966ff
PALETTEENTRY::red = 0xff
PALETTEENTRY::green = 0x66
PALETTEENTRY::blue = 0x99
PALETTEENTRY::extra = 0x00
00 99 99 00 -> CLIPRDR PALETTE::paletteEntriesData[126] = 0x00999900
PALETTEENTRY::red = 0 \times \overline{00}
PALETTEENTRY::green = 0x99
PALETTEENTRY::blue = 0x99
PALETTEENTRY::extra = 0x00
33 99 99 00 -> CLIPRDR PALETTE::paletteEntriesData[127] = 0x00999933
PALETTEENTRY::red = 0x33
PALETTEENTRY::green = 0x99
PALETTEENTRY::blue = 0x99
PALETTEENTRY::extra = 0x00
66 99 99 00 -> CLIPRDR PALETTE::paletteEntriesData[128] = 0x00999966
PALETTEENTRY::red = 0x\overline{6}6
PALETTEENTRY::green = 0x99
PALETTEENTRY::blue = 0x99
PALETTEENTRY::extra = 0x00
99 99 00 -> CLIPRDR PALETTE::paletteEntriesData[129] = 0x00999999
PALETTEENTRY::red = 0x99
PALETTEENTRY::green = 0x99
PALETTEENTRY::blue = 0x99
PALETTEENTRY::extra = 0x00
cc 99 99 00 -> CLIPRDR PALETTE::paletteEntriesData[130] = 0x009999cc
PALETTEENTRY::red = 0xcc
PALETTEENTRY::green = 0x99
PALETTEENTRY::blue = 0x99
PALETTEENTRY::extra = 0x00
ff 99 99 00 -> CLIPRDR PALETTE::paletteEntriesData[131] = 0x009999ff
PALETTEENTRY::red = 0xff
PALETTEENTRY::green = 0x99
PALETTEENTRY::blue = 0x99
PALETTEENTRY::extra = 0x00
00 cc 99 00 -> CLIPRDR PALETTE::paletteEntriesData[132] = 0x0099cc00
PALETTEENTRY::red = 0x00
PALETTEENTRY::green = 0xcc
PALETTEENTRY::blue = 0x99
PALETTEENTRY::extra = 0x00
33 cc 99 00 -> CLIPRDR PALETTE::paletteEntriesData[133] = 0x0099cc33
PALETTEENTRY::red = 0x33
```

```
PALETTEENTRY::green = 0xcc
PALETTEENTRY::blue = 0x99
PALETTEENTRY::extra = 0x00
66 cc 99 00 -> CLIPRDR PALETTE::paletteEntriesData[134] = 0x0099cc66
PALETTEENTRY::red = 0 \times 66
PALETTEENTRY::green = 0xcc
PALETTEENTRY::blue = 0x99
PALETTEENTRY::extra = 0x00
99 cc 99 00 -> CLIPRDR PALETTE::paletteEntriesData[135] = 0x0099cc99
PALETTEENTRY::red = 0x99
PALETTEENTRY::green = 0xcc
PALETTEENTRY::blue = 0x99
PALETTEENTRY::extra = 0x00
cc cc 99 00 -> CLIPRDR PALETTE::paletteEntriesData[136] = 0x0099cccc
PALETTEENTRY::red = 0xcc
PALETTEENTRY::green = 0xcc
PALETTEENTRY::blue = 0x99
PALETTEENTRY::extra = 0x00
ff cc 99 00 -> CLIPRDR PALETTE::paletteEntriesData[137] = 0x0099ccff
PALETTEENTRY::red = 0xff
PALETTEENTRY::green = 0xcc
PALETTEENTRY::blue = 0x99
PALETTEENTRY::extra = 0x00
00 ff 99 00 -> CLIPRDR PALETTE::paletteEntriesData[138] = 0x0099ff00
PALETTEENTRY::red = 0 \times 0.0
PALETTEENTRY::green = 0xff
PALETTEENTRY::blue = 0x99
PALETTEENTRY::extra = 0x00
33 ff 99 00 -> CLIPRDR PALETTE::paletteEntriesData[139] = 0x0099ff33
PALETTEENTRY::red = 0x\overline{3}3
PALETTEENTRY::green = 0xff
PALETTEENTRY::blue = 0x99
PALETTEENTRY::extra = 0x00
66 ff 99 00 -> CLIPRDR PALETTE::paletteEntriesData[140] = 0x0099ff66
PALETTEENTRY::red = 0x66
PALETTEENTRY::green = 0xff
PALETTEENTRY::blue = 0x99
PALETTEENTRY::extra = 0x00
99 ff 99 00 -> CLIPRDR PALETTE::paletteEntriesData[141] = 0x0099ff99
PALETTEENTRY::red = 0 \times 99
PALETTEENTRY::green = 0xff
PALETTEENTRY::blue = 0x99
PALETTEENTRY::extra = 0x00
cc ff 99 00 -> CLIPRDR PALETTE::paletteEntriesData[142] = 0x0099ffcc
PALETTEENTRY::red = 0xcc
PALETTEENTRY::green = 0xff
PALETTEENTRY::blue = 0x99
PALETTEENTRY::extra = 0x00
ff ff 99 00 -> CLIPRDR PALETTE::paletteEntriesData[143] = 0x0099ffff
PALETTEENTRY::red = 0xff
PALETTEENTRY::green = 0xff
PALETTEENTRY::blue = 0x99
PALETTEENTRY::extra = 0x00
00 00 cc 00 -> CLIPRDR PALETTE::paletteEntriesData[144] = 0x00cc0000
PALETTEENTRY::red = 0x00
PALETTEENTRY::green = 0x00
PALETTEENTRY::blue = 0xcc
PALETTEENTRY::extra = 0x00
```

```
33 00 cc 00 -> CLIPRDR PALETTE::paletteEntriesData[145] = 0x00cc0033
PALETTEENTRY::red = 0x33
PALETTEENTRY::green = 0x00
PALETTEENTRY::blue = 0xcc
PALETTEENTRY::extra = 0x00
66 00 cc 00 -> CLIPRDR PALETTE::paletteEntriesData[146] = 0x00cc0066
PALETTEENTRY::red = 0 \times \overline{66}
PALETTEENTRY:: green = 0 \times 00
PALETTEENTRY::blue = 0xcc
PALETTEENTRY::extra = 0x00
99 00 cc 00 -> CLIPRDR PALETTE::paletteEntriesData[147] = 0x00cc0099
PALETTEENTRY::red = 0 \times 99
PALETTEENTRY::green = 0x00
PALETTEENTRY::blue = 0xcc
PALETTEENTRY::extra = 0x00
cc 00 cc 00 -> CLIPRDR PALETTE::paletteEntriesData[148] = 0x00cc00cc
PALETTEENTRY::red = 0xcc
PALETTEENTRY::green = 0x00
PALETTEENTRY::blue = 0xcc
PALETTEENTRY::extra = 0x00
ff 00 cc 00 -> CLIPRDR PALETTE::paletteEntriesData[149] = 0x00cc00ff
PALETTEENTRY::red = 0xff
PALETTEENTRY::green = 0x00
PALETTEENTRY::blue = 0xcc
PALETTEENTRY::extra = 0x00
00 33 cc 00 -> CLIPRDR PALETTE::paletteEntriesData[150] = 0x00cc3300
PALETTEENTRY::red = 0x00
PALETTEENTRY::green = 0x33
PALETTEENTRY::blue = 0xcc
PALETTEENTRY::extra = 0x00
33 33 cc 00 -> CLIPRDR PALETTE::paletteEntriesData[151] = 0x00cc3333
PALETTEENTRY::red = 0x33
PALETTEENTRY::green = 0x33
PALETTEENTRY::blue = 0xcc
PALETTEENTRY::extra = 0x00
66 33 cc 00 -> CLIPRDR PALETTE::paletteEntriesData[152] = 0x00cc3366
PALETTEENTRY::red = 0x66
PALETTEENTRY::green = 0x33
PALETTEENTRY::blue = 0xcc
PALETTEENTRY::extra = 0x00
99 33 cc 00 -> CLIPRDR PALETTE::paletteEntriesData[153] = 0x00cc3399
PALETTEENTRY::red = 0x99
PALETTEENTRY::green = 0x33
PALETTEENTRY::blue = 0xcc
PALETTEENTRY::extra = 0x00
cc 33 cc 00 -> CLIPRDR PALETTE::paletteEntriesData[154] = 0x00cc33cc
PALETTEENTRY::red = 0xcc
PALETTEENTRY::green = 0x33
PALETTEENTRY::blue = 0xcc
PALETTEENTRY::extra = 0x00
ff 33 cc 00 -> CLIPRDR PALETTE::paletteEntriesData[155] = 0x00cc33ff
PALETTEENTRY::red = 0xff
PALETTEENTRY::green = 0x33
PALETTEENTRY::blue = 0xcc
PALETTEENTRY::extra = 0x00
00 66 cc 00 -> CLIPRDR PALETTE::paletteEntriesData[156] = 0x00cc6600
PALETTEENTRY::red = 0x00
```

```
PALETTEENTRY::green = 0x66
PALETTEENTRY::blue = 0xcc
PALETTEENTRY::extra = 0x00
33 66 cc 00 -> CLIPRDR PALETTE::paletteEntriesData[157] = 0x00cc6633
PALETTEENTRY::red = 0x33
PALETTEENTRY::green = 0x66
PALETTEENTRY::blue = 0xcc
PALETTEENTRY::extra = 0x00
66 66 cc 00 -> CLIPRDR PALETTE::paletteEntriesData[158] = 0x00cc6666
PALETTEENTRY::red = 0x66
PALETTEENTRY::green = 0x66
PALETTEENTRY::blue = 0xcc
PALETTEENTRY::extra = 0x00
99 66 cc 00 -> CLIPRDR PALETTE::paletteEntriesData[159] = 0x00cc6699
PALETTEENTRY::red = 0x99
PALETTEENTRY:: green = 0x66
PALETTEENTRY::blue = 0xcc
PALETTEENTRY::extra = 0x00
cc 66 cc 00 -> CLIPRDR PALETTE::paletteEntriesData[160] = 0x00cc66cc
PALETTEENTRY::red = 0xcc
PALETTEENTRY::green = 0x66
PALETTEENTRY::blue = 0xcc
PALETTEENTRY::extra = 0x00
ff 66 cc 00 -> CLIPRDR PALETTE::paletteEntriesData[161] = 0x00cc66ff
PALETTEENTRY::red = 0xff
PALETTEENTRY::green = 0x66
PALETTEENTRY::blue = 0xcc
PALETTEENTRY::extra = 0x00
00 99 cc 00 -> CLIPRDR PALETTE::paletteEntriesData[162] = 0x00cc9900
PALETTEENTRY::red = 0 \times \overline{00}
PALETTEENTRY::green = 0x99
PALETTEENTRY::blue = 0xcc
PALETTEENTRY::extra = 0x00
33 99 cc 00 -> CLIPRDR PALETTE::paletteEntriesData[163] = 0x00cc9933
PALETTEENTRY::red = 0x33
PALETTEENTRY::green = 0x99
PALETTEENTRY::blue = 0xcc
PALETTEENTRY::extra = 0x00
66 99 cc 00 -> CLIPRDR PALETTE::paletteEntriesData[164] = 0x00cc9966
PALETTEENTRY::red = 0 \times \overline{66}
PALETTEENTRY::green = 0x99
PALETTEENTRY::blue = 0xcc
PALETTEENTRY::extra = 0x00
99 99 cc 00 -> CLIPRDR PALETTE::paletteEntriesData[165] = 0x00cc9999
PALETTEENTRY::red = 0x99
PALETTEENTRY::green = 0x99
PALETTEENTRY::blue = 0xcc
PALETTEENTRY::extra = 0x00
cc 99 cc 00 -> CLIPRDR PALETTE::paletteEntriesData[166] = 0x00cc99cc
PALETTEENTRY::red = 0xcc
PALETTEENTRY::green = 0x99
PALETTEENTRY::blue = 0xcc
PALETTEENTRY::extra = 0x00
ff 99 cc 00 -> CLIPRDR PALETTE::paletteEntriesData[167] = 0x00cc99ff
PALETTEENTRY::red = 0xff
PALETTEENTRY::green = 0x99
PALETTEENTRY::blue = 0xcc
PALETTEENTRY::extra = 0x00
```

```
00 cc cc 00 -> CLIPRDR PALETTE::paletteEntriesData[168] = 0x00cccc00
PALETTEENTRY::red = 0x00
PALETTEENTRY::green = 0xcc
PALETTEENTRY::blue = 0xcc
PALETTEENTRY::extra = 0x00
33 cc cc 00 -> CLIPRDR PALETTE::paletteEntriesData[169] = 0x00cccc33
PALETTEENTRY::red = 0x\overline{3}
PALETTEENTRY::green = 0xcc
PALETTEENTRY::blue = 0xcc
PALETTEENTRY::extra = 0x00
66 cc cc 00 -> CLIPRDR PALETTE::paletteEntriesData[170] = 0x00cccc66
PALETTEENTRY::red = 0 \times \overline{66}
PALETTEENTRY::green = 0xcc
PALETTEENTRY::blue = 0xcc
PALETTEENTRY::extra = 0x00
99 cc cc 00 -> CLIPRDR PALETTE::paletteEntriesData[171] = 0x00cccc99
PALETTEENTRY::red = 0 \times 99
PALETTEENTRY::green = 0xcc
PALETTEENTRY::blue = 0xcc
PALETTEENTRY::extra = 0x00
cc cc cc 00 -> CLIPRDR PALETTE::paletteEntriesData[172] = 0x00ccccc
PALETTEENTRY::red = 0xcc
PALETTEENTRY::green = 0xcc
PALETTEENTRY::blue = 0xcc
PALETTEENTRY::extra = 0x00
ff cc cc 00 -> CLIPRDR PALETTE::paletteEntriesData[173] = 0x00ccccff
PALETTEENTRY::red = 0xff
PALETTEENTRY::green = 0xcc
PALETTEENTRY::blue = 0xcc
PALETTEENTRY::extra = 0x00
00 ff cc 00 -> CLIPRDR PALETTE::paletteEntriesData[174] = 0x00ccff00
PALETTEENTRY::red = 0 \times 00
PALETTEENTRY::green = 0xff
PALETTEENTRY::blue = 0xcc
PALETTEENTRY::extra = 0x00
33 ff cc 00 -> CLIPRDR PALETTE::paletteEntriesData[175] = 0x00ccff33
PALETTEENTRY::red = 0x33
PALETTEENTRY::green = 0xff
PALETTEENTRY::blue = 0xcc
PALETTEENTRY::extra = 0x00
66 ff cc 00 -> CLIPRDR PALETTE::paletteEntriesData[176] = 0x00ccff66
PALETTEENTRY::red = 0x66
PALETTEENTRY::green = 0xff
PALETTEENTRY::blue = 0xcc
PALETTEENTRY::extra = 0x00
99 ff cc 00 -> CLIPRDR PALETTE::paletteEntriesData[177] = 0x00ccff99
PALETTEENTRY::red = 0 \times 99
PALETTEENTRY::green = 0xff
PALETTEENTRY::blue = 0xcc
PALETTEENTRY::extra = 0x00
cc ff cc 00 -> CLIPRDR PALETTE::paletteEntriesData[178] = 0x00ccffcc
PALETTEENTRY::red = 0xcc
PALETTEENTRY::green = 0xff
PALETTEENTRY::blue = 0xcc
PALETTEENTRY::extra = 0x00
ff ff cc 00 -> CLIPRDR PALETTE::paletteEntriesData[179] = 0x00ccffff
PALETTEENTRY::red = 0xff
```

```
PALETTEENTRY::green = 0xff
PALETTEENTRY::blue = 0xcc
PALETTEENTRY::extra = 0x00
00 00 ff 00 -> CLIPRDR PALETTE::paletteEntriesData[180] = 0x00ff0000
PALETTEENTRY::red = 0 \times 00
PALETTEENTRY::green = 0x00
PALETTEENTRY::blue = 0xff
PALETTEENTRY::extra = 0x00
33 00 ff 00 -> CLIPRDR PALETTE::paletteEntriesData[181] = 0x00ff0033
PALETTEENTRY::red = 0x33
PALETTEENTRY::green = 0x00
PALETTEENTRY::blue = 0xff
PALETTEENTRY::extra = 0x00
66 00 ff 00 -> CLIPRDR PALETTE::paletteEntriesData[182] = 0x00ff0066
PALETTEENTRY::red = 0x66
PALETTEENTRY:: green = 0 \times 00
PALETTEENTRY::blue = 0xff
PALETTEENTRY::extra = 0x00
99 00 ff 00 -> CLIPRDR PALETTE::paletteEntriesData[183] = 0x00ff0099
PALETTEENTRY::red = 0x99
PALETTEENTRY::green = 0x00
PALETTEENTRY::blue = 0xff
PALETTEENTRY::extra = 0x00
cc 00 ff 00 -> CLIPRDR PALETTE::paletteEntriesData[184] = 0x00ff00cc
PALETTEENTRY::red = 0xcc
PALETTEENTRY::green = 0x00
PALETTEENTRY::blue = 0xff
PALETTEENTRY::extra = 0x00
ff 00 ff 00 -> CLIPRDR PALETTE::paletteEntriesData[185] = 0x00ff00ff
PALETTEENTRY::red = 0xff
PALETTEENTRY::green = 0x00
PALETTEENTRY::blue = 0xff
PALETTEENTRY::extra = 0x00
00 33 ff 00 -> CLIPRDR PALETTE::paletteEntriesData[186] = 0x00ff3300
PALETTEENTRY::red = 0x00
PALETTEENTRY::green = 0x33
PALETTEENTRY::blue = 0xff
PALETTEENTRY::extra = 0x00
33 33 ff 00 -> CLIPRDR PALETTE::paletteEntriesData[187] = 0x00ff3333
PALETTEENTRY::red = 0x33
PALETTEENTRY::green = 0x33
PALETTEENTRY::blue = 0xff
PALETTEENTRY::extra = 0x00
66 33 ff 00 -> CLIPRDR PALETTE::paletteEntriesData[188] = 0x00ff3366
PALETTEENTRY::red = 0x66
PALETTEENTRY::green = 0x33
PALETTEENTRY::blue = 0xff
PALETTEENTRY::extra = 0x00
99 33 ff 00 -> CLIPRDR PALETTE::paletteEntriesData[189] = 0x00ff3399
PALETTEENTRY::red = 0x99
PALETTEENTRY::green = 0x33
PALETTEENTRY::blue = 0xff
PALETTEENTRY::extra = 0x00
cc 33 ff 00 -> CLIPRDR PALETTE::paletteEntriesData[190] = 0x00ff33cc
PALETTEENTRY::red = 0xcc
PALETTEENTRY::green = 0x33
PALETTEENTRY::blue = 0xff
PALETTEENTRY::extra = 0x00
```

```
ff 33 ff 00 -> CLIPRDR PALETTE::paletteEntriesData[191] = 0x00ff33ff
PALETTEENTRY::red = 0xff
PALETTEENTRY::green = 0x33
PALETTEENTRY::blue = 0xff
PALETTEENTRY::extra = 0x00
00 66 ff 00 -> CLIPRDR PALETTE::paletteEntriesData[192] = 0x00ff6600
PALETTEENTRY::red = 0 \times \overline{00}
PALETTEENTRY:: green = 0x66
PALETTEENTRY::blue = 0xff
PALETTEENTRY::extra = 0x00
33 66 ff 00 -> CLIPRDR PALETTE::paletteEntriesData[193] = 0x00ff6633
PALETTEENTRY::red = 0x\overline{3}3
PALETTEENTRY::green = 0x66
PALETTEENTRY::blue = 0xff
PALETTEENTRY::extra = 0x00
66 66 ff 00 -> CLIPRDR PALETTE::paletteEntriesData[194] = 0x00ff6666
PALETTEENTRY::red = 0 \times 66
PALETTEENTRY::green = 0x66
PALETTEENTRY::blue = 0xff
PALETTEENTRY::extra = 0x00
99 66 ff 00 -> CLIPRDR PALETTE::paletteEntriesData[195] = 0x00ff6699
PALETTEENTRY::red = 0 \times 99
PALETTEENTRY::green = 0x66
PALETTEENTRY::blue = 0xff
PALETTEENTRY::extra = 0x00
cc 66 ff 00 -> CLIPRDR PALETTE::paletteEntriesData[196] = 0x00ff66cc
PALETTEENTRY::red = 0xcc
PALETTEENTRY::green = 0x66
PALETTEENTRY::blue = 0xff
PALETTEENTRY::extra = 0x00
ff 66 ff 00 -> CLIPRDR PALETTE::paletteEntriesData[197] = 0x00ff66ff
PALETTEENTRY::red = 0xff
PALETTEENTRY::green = 0x66
PALETTEENTRY::blue = 0xff
PALETTEENTRY::extra = 0x00
00 99 ff 00 -> CLIPRDR PALETTE::paletteEntriesData[198] = 0x00ff9900
PALETTEENTRY::red = 0x00
PALETTEENTRY::green = 0x99
PALETTEENTRY::blue = 0xff
PALETTEENTRY::extra = 0x00
33 99 ff 00 -> CLIPRDR PALETTE::paletteEntriesData[199] = 0x00ff9933
PALETTEENTRY::red = 0x33
PALETTEENTRY::green = 0x99
PALETTEENTRY::blue = 0xff
PALETTEENTRY::extra = 0x00
66 99 ff 00 -> CLIPRDR PALETTE::paletteEntriesData[200] = 0x00ff9966
PALETTEENTRY::red = 0x66
PALETTEENTRY::green = 0x99
PALETTEENTRY::blue = 0xff
PALETTEENTRY::extra = 0x00
99 99 ff 00 -> CLIPRDR PALETTE::paletteEntriesData[201] = 0x00ff9999
PALETTEENTRY::red = 0x99
PALETTEENTRY::green = 0x99
PALETTEENTRY::blue = 0xff
PALETTEENTRY::extra = 0x00
cc 99 ff 00 -> CLIPRDR PALETTE::paletteEntriesData[202] = 0x00ff99cc
PALETTEENTRY::red = 0xcc
```

```
PALETTEENTRY::green = 0x99
PALETTEENTRY::blue = 0xff
PALETTEENTRY::extra = 0x00
ff 99 ff 00 -> CLIPRDR PALETTE::paletteEntriesData[203] = 0x00ff99ff
PALETTEENTRY::red = 0xff
PALETTEENTRY::green = 0x99
PALETTEENTRY::blue = 0xff
PALETTEENTRY::extra = 0x00
00 cc ff 00 -> CLIPRDR PALETTE::paletteEntriesData[204] = 0x00ffcc00
PALETTEENTRY::red = 0x00
PALETTEENTRY::green = 0xcc
PALETTEENTRY::blue = 0xff
PALETTEENTRY::extra = 0x00
33 cc ff 00 -> CLIPRDR PALETTE::paletteEntriesData[205] = 0x00ffcc33
PALETTEENTRY::red = 0x33
PALETTEENTRY:: green = 0xcc
PALETTEENTRY::blue = 0xff
PALETTEENTRY::extra = 0x00
66 cc ff 00 -> CLIPRDR PALETTE::paletteEntriesData[206] = 0x00ffcc66
PALETTEENTRY::red = 0x66
PALETTEENTRY::green = 0xcc
PALETTEENTRY::blue = 0xff
PALETTEENTRY::extra = 0x00
99 cc ff 00 -> CLIPRDR PALETTE::paletteEntriesData[207] = 0x00ffcc99
PALETTEENTRY::red = 0x99
PALETTEENTRY::green = 0xcc
PALETTEENTRY::blue = 0xff
PALETTEENTRY::extra = 0x00
cc cc ff 00 -> CLIPRDR PALETTE::paletteEntriesData[208] = 0x00ffcccc
PALETTEENTRY::red = 0xcc
PALETTEENTRY::green = 0xcc
PALETTEENTRY::blue = 0xff
PALETTEENTRY::extra = 0x00
ff cc ff 00 -> CLIPRDR PALETTE::paletteEntriesData[209] = 0x00ffccff
PALETTEENTRY::red = 0xff
PALETTEENTRY::green = 0xcc
PALETTEENTRY::blue = 0xff
PALETTEENTRY::extra = 0x00
00 ff ff 00 -> CLIPRDR PALETTE::paletteEntriesData[210] = 0x00ffff00
PALETTEENTRY::red = 0 \times \overline{00}
PALETTEENTRY::green = 0xff
PALETTEENTRY::blue = 0xff
PALETTEENTRY::extra = 0x00
33 ff ff 00 -> CLIPRDR PALETTE::paletteEntriesData[211] = 0x00ffff33
PALETTEENTRY::red = 0x33
PALETTEENTRY::green = 0xff
PALETTEENTRY::blue = 0xff
PALETTEENTRY::extra = 0x00
66 ff ff 00 -> CLIPRDR PALETTE::paletteEntriesData[212] = 0x00ffff66
PALETTEENTRY::red = 0x66
PALETTEENTRY::green = 0xff
PALETTEENTRY::blue = 0xff
PALETTEENTRY::extra = 0x00
99 ff ff 00 -> CLIPRDR PALETTE::paletteEntriesData[213] = 0x00ffff99
PALETTEENTRY::red = 0x99
PALETTEENTRY::green = 0xff
PALETTEENTRY::blue = 0xff
PALETTEENTRY::extra = 0x00
```

```
cc ff ff 00 -> CLIPRDR_PALETTE::paletteEntriesData[214] = 0x00ffffcc
PALETTEENTRY::red = 0xcc
PALETTEENTRY::green = 0xff
PALETTEENTRY::blue = 0xff
PALETTEENTRY::extra = 0x00

ff ff ff 00 -> CLIPRDR_PALETTE::paletteEntriesData[215] = 0x00ffffff
PALETTEENTRY::red = 0xff
PALETTEENTRY::green = 0xff
PALETTEENTRY::blue = 0xff
PALETTEENTRY::blue = 0xff
PALETTEENTRY::extra = 0x00
```

4.5 Retrieving a File List

The following is an annotated dump that shows the sequence of messages involved in obtaining a File List.

4.5.1 Format List PDU

The following is an annotated dump of a <u>Format List PDU (section 2.2.3.1)</u>. This format list advertises the fact that File List data is available from the peer (the FileGroupDescriptorW format is a File List).

```
00000000 02 00 00 02 2e 00 00 00 79 c0 00 00 46 00 69 00 ....z...y...F.i.
00000010 6c 00 65 00 47 00 72 00 6f 00 75 00 70 00 44 00 l.e.G.r.o.u.p.D.
00000020 65 00 73 00 63 00 72 00 69 00 70 00 74 00 6f 00 e.s.c.r.i.p.t.o.
00000030 72 00 57 00 00 00 r.W...

02 00 -> CLIPRDR_HEADER::msgType = CB_FORMAT_LIST (2)
00 00 -> CLIPRDR_HEADER::msgFlags = 0
7a 00 00 00 -> CLIPRDR_HEADER::dataLen = 0x2e = 46 bytes

79 c0 00 00 -> CLIPRDR_LONG_FORMAT_NAME::formatId = 0xc079 = 49273
46 00 69 00 6c 00 65 00 47 00 72 00 6f 00 75 00
70 00 44 00 65 00 73 00 63 00 72 00 69 00 70 00
74 00 6f 00 72 00 57 00 00 00 ->
CLIPRDR_LONG_FORMAT_NAME::formatName = "FileGroupDescriptorW"
```

4.5.2 Format List Response PDU

The following is an annotated dump of a Format List Response PDU (section 2.2.3.2).

```
00000000 03 00 01 00 00 00 00 00 .......

03 00 -> CLIPRDR HEADER::msgType = CB FORMAT LIST RESPONSE (3)

01 00 -> CLIPRDR_HEADER::msgFlags = 0x0001 = CB_RESPONSE_OK

00 00 00 00 -> CLIPRDR HEADER::dataLen = 0 bytes
```

4.5.3 Format Data Request PDU

The following is an annotated dump of a <u>Format Data Request PDU (section 2.2.5.1)</u>. The format being requested is the File List that was advertised in section <u>4.5.1</u> (the advertised ID in the Format List PDU was 49273).

```
04 00 00 00 -> CLIPRDR_HEADER::dataLen = 4 bytes

79 c0 00 00 -> CLIPRDR FORMAT DATA REQUEST::requestedFormatId = 0xc079 = 49273
```

4.5.4 Format Data Response PDU

The following is an annotated dump of a <u>Format Data Response PDU (section 2.2.5.1)</u> sent in response to the File List format request in section <u>4.5.2</u>.

```
00000000 05 00 01 00 a4 04 00 00 02 00 00 64 40 00 00 .....de..
00000040 00 00 00 00 08 5d 30 2c f3 55 ca 01 00 00 00 .....]0,.U.....
00000050 2c 00 00 00 46 00 69 00 6c 00 65 00 31 00 2e 00 ,...F.i.l.e.1...
00000060 74 00 78 00 74 00 00 00 00 00 00 00 00 00 00 t.x.t.....
00000250 00 00 00 00 00 00 00 00 00 00 00 00 64 40 00 00 ......de..
00000290 00 00 00 00 08 5d 30 2c f3 55 ca 01 00 00 00 00 .....]0,.U.....
000002a0 0a 00 00 00 46 00 69 00 6c 00 65 00 32 00 2e 00 ,...F.i.l.e.2...
000002b0 74 00 78 00 74 00 00 00 00 00 00 00 00 00 00 t.x.t.....
```

```
000004a0 00 00 00 00 00 00 00 00 00 00 00
05 00 -> CLIPRDR HEADER::msgType = CB FORMAT DATA RESPONSE (5)
01 00 -> CLIPRDR HEADER::msgFlags = 0x0001 = CB RESPONSE OK
a4 04 00 00 \rightarrow CLIPRDR HEADER::dataLen = 0x4a4 = 1188 bytes
02 00 00 00 -> CLIPRDR FILELIST::cItems = 2
64 40 00 00 -> CLIPRDR FILEDESCRIPTOR::flags = 0x00004064
0x00004064
= 0 \times 000000004
0x00000040 |
0x00000020 I
0x00004000
= FD ATTRIBUTES |
FD FILESIZE |
FD WRITESTIME |
FD PROGRESSUI
20 00 00 00 -> CLIPRDR FILEDESCRIPTOR::fileAttributes = 0x00000020 = FILE ATTRIBUTE ARCHIVE
08 5d 30 2c f3 55 ca 01 -> CLIPRDR FILEDESCRIPTOR::lastWriteTime
0x01ca55f32c305d09
= 129,010,042,240,261,385 100-nanoseconds intervals since 1 January 1601
= 25 October 2009, 21:17
00 00 00 00 -> CLIPRDR FILEDESCRIPTOR::fileSizeHigh = 0 bytes
2c 00 00 00 -> CLIPRDR FILEDESCRIPTOR::fileSizeLow = 44 bytes
46 00 69 00 6c 00 65 00 31 00 2e 00 74 00 78 00
```

```
CLIPRDR FILEDESCRIPTOR::cFileName = "File1.txt"
64 40 00 00 -> CLIPRDR FILEDESCRIPTOR::flags = 0x00004064
0x00004064
= 0 \times 000000004
0x00000040 |
0×00000020 I
0x00004000
= FD ATTRIBUTES |
FD FILESIZE |
FD WRITESTIME |
FD PROGRESSUI
20 00 00 00 -> CLIPROR FILEDESCRIPTOR::fileAttributes = 0x00000020 = FILE ATTRIBUTE ARCHIVE
08 5d 30 2c f3 55 ca 01 -> CLIPRDR FILEDESCRIPTOR::lastWriteTime
0x01ca55f32c305d09
= 129,010,042,240,261,385 100-nanoseconds intervals since 1 January 1601
= 25 October 2009, 21:17
00 00 00 00 -> CLIPRDR FILEDESCRIPTOR::fileSizeHigh = 0 bytes
0a 00 00 00 -> CLIPRDR FILEDESCRIPTOR::fileSizeLow = 10 bytes
46 00 69 00 6c 00 65 00 32 00 2e 00 74 00 78 00
```

5 Security

The following sections specify security considerations for implementers of the Remote Desktop Protocol: Clipboard Virtual Channel Extension.

5.1 Security Considerations for Implementers

There are no security considerations for protocol messages because all static **virtual channel** traffic is secured by the underlying core Remote Desktop Protocol. An overview of the implemented security-related mechanisms is as specified in [MS-RDPBCGR] section 5.

5.2 Index of Security Parameters

None.

6 Appendix A: Product Behavior

The information in this specification is applicable to the following Microsoft products or supplemental software. References to product versions include updates to those products.

- Windows 2000 Server operating system
- Windows XP operating system
- Windows Server 2003 operating system
- Windows Vista operating system
- Windows Server 2008 operating system
- Windows 7 operating system
- Windows Server 2008 R2 operating system
- Windows 8 operating system
- Windows Server 2012 operating system
- Windows 8.1 operating system
- Windows Server 2012 R2 operating system
- Windows 10 operating system
- Windows Server 2016 operating system
- Windows Server operating system
- Windows Server 2019 operating system

Exceptions, if any, are noted in this section. If an update version, service pack or Knowledge Base (KB) number appears with a product name, the behavior changed in that update. The new behavior also applies to subsequent updates unless otherwise specified. If a product edition appears with the product version, behavior is different in that product edition.

Unless otherwise specified, any statement of optional behavior in this specification that is prescribed using the terms "SHOULD" or "SHOULD NOT" implies product behavior in accordance with the SHOULD or SHOULD NOT prescription. Unless otherwise specified, the term "MAY" implies that the product does not follow the prescription.

<1> Section 2.2.1: The operating systems Windows Server 2003, Windows Vista, Windows Server 2008, Windows 7, Windows Server 2008 R2, Windows 8, Windows Server 2012, Windows 8.1, and Windows Server 2012 R2 append four bytes to the end of clipboard PDUs. These four bytes are not included in the PDU size specified by the **dataLen** field and can be ignored.

<2> Section 2.2.5.3: The operating systems Windows 10 v1803 operating system, Windows Server v1803 operating system, Windows 10 v1809 operating system, and Windows Server 2019 support values larger than 2,147,483,647 and less than or equal to 4,294,967,295 in the **nPositionLow** field irrespective of the advertised huge file support.

<3> Section 3.1.1.2: On Windows-based systems, the file list is encapsulated in a "File Group Descriptor" (for more information, see [MSDN-SHELLCLIP], "CFSTR_FILEDESCRIPTOR") generic data format. This format consists of an array of File Descriptors, each of which describes a single file in a collection. The Format Name of the File Group Descriptor format is "FileGroupDescriptorW" if the descriptor is in Unicode format; otherwise, it is "FileGroupDescriptor". The Clipboard Format ID is assigned dynamically and is not constant across computer systems.

7 Change Tracking

This section identifies changes that were made to this document since the last release. Changes are classified as Major, Minor, or None.

The revision class **Major** means that the technical content in the document was significantly revised. Major changes affect protocol interoperability or implementation. Examples of major changes are:

- A document revision that incorporates changes to interoperability requirements.
- A document revision that captures changes to protocol functionality.

The revision class **Minor** means that the meaning of the technical content was clarified. Minor changes do not affect protocol interoperability or implementation. Examples of minor changes are updates to clarify ambiguity at the sentence, paragraph, or table level.

The revision class **None** means that no new technical changes were introduced. Minor editorial and formatting changes may have been made, but the relevant technical content is identical to the last released version.

The changes made to this document are listed in the following table. For more information, please contact dochelp@microsoft.com.

Section	Description	Revision class
2.2.2.1.1.1 General Capability Set (CLIPRDR_GENERAL_CAPABILITY)	8620 : Updated to indicate the correct maximum file size value when flag is not set.	Major
2.2.5.3 File Contents Request PDU (CLIPRDR_FILECONTENTS_REQUEST)	8621 : Updated to indicate the correct maximum supported file size.	Major
6 Appendix A: Product Behavior	Added Windows Server 2019 to the list of applicable products and added Windows 10 v1809 operating system and Windows Server 2019 to the product behavior notes.	Major

8 Index

A	CLIPRDR LONG FORMAT NAMES 23 CLIPRDR LONG FORMAT NAMES packet 23
Abstract data model	CLIPRDR MFPICT 26
client (<u>section 3.1.1</u> 33, <u>section 3.2.1</u> 39)	CLIPRDR MFPICT packet 26
server (<u>section 3.1.1</u> 33, <u>section 3.3.1</u> 41)	CLIPRDR MONITOR READY 21
Annotated copy sequence examples 45	CLIPRDR MONITOR READY packet 21
Annotated initialization sequence examples 43	CLIPRDR PALETTE 28
Annotated paste sequence examples 47	CLIPRDR PALETTE packet 28
Applicability 16	CLIPRDR SHORT FORMAT NAME 23
	CLIPRDR SHORT FORMAT NAME packet 23
C	CLIPRDR SHORT FORMAT NAMES 23
	CLIPRDR SHORT FORMAT NAMES packet 23
Capability negotiation 16	CLIPRDR TEMP DIRECTORY 22
	CLIPRDR TEMP DIRECTORY packet 22
Change tracking 81	CLIPRDR UNLOCK CLIPDATA packet 25
Client	Copy Sequence (section 1.3.2.2.1 14, section 2.2.3
abstract data model (<u>section 3.1.1</u> 33, <u>section</u>	22, section 3.1.5.2 35, section 4.2 45)
<u>3.2.1</u> 39)	Copy Sequence message 22
higher-layer triggered events (section 3.1.4 34,	Copy Sequence message 22
<u>section 3.2.4</u> 39)	
initialization (section 3.1.3 34, section 3.2.3 39)	D
local events (section 3.1.7 39, section 3.2.7 41)	
message processing (<u>section 3.1.5</u> 35, <u>section</u>	Data model - abstract
3.2.5 40)	client (<u>section 3.1.1</u> 33, <u>section 3.2.1</u> 39)
other local events 41	server (<u>section 3.1.1</u> 33, <u>section 3.3.1</u> 41)
sequencing rules (section 3.1.5 35, section 3.2.5	Data types
40)	file stream 10
timer events (<u>section 3.1.6</u> 39, <u>section 3.2.6</u> 40)	generic 10
timers (section 3.1.2 34, section 3.2.2 39)	metafile 10
Client Capabilities store 41	overview 10
	palette 10
Client Clipboard Capabilities PDU example 43	
Client Tenenenno Dinestene DDH evenente 44	Dolayed rendering 12
Client Temporary Directory PDU example 44	Delayed rendering 12
Client Temporary Directory store 41	Delayed rendering 12 Direct file access 34
<u>Client Temporary Directory store</u> 41 <u>Clipboard basics</u> 9	<u>Direct file access</u> 34
<u>Client Temporary Directory store</u> 41 <u>Clipboard basics</u> 9 <u>Clipboard format</u> 11	
Client Temporary Directory store 41 Clipboard basics 9 Clipboard format 11 Clipboard Format ID Map 33	Direct file access 34 E
Client Temporary Directory store 41 Clipboard basics 9 Clipboard format 11 Clipboard Format ID Map 33 Clipboard PDU Header (CLIPRDR HEADER) message	Direct file access 34 E Examples
Client Temporary Directory store 41 Clipboard basics 9 Clipboard format 11 Clipboard Format ID Map 33 Clipboard PDU Header (CLIPRDR HEADER) message 18	Examples annotated copy sequence examples 45
Client Temporary Directory store 41 Clipboard basics 9 Clipboard format 11 Clipboard Format ID Map 33 Clipboard PDU Header (CLIPRDR HEADER) message 18 Clipboard Redirection Virtual Channel 12	Examples annotated copy sequence examples 45 annotated initialization sequence examples 43
Client Temporary Directory store 41 Clipboard basics 9 Clipboard format 11 Clipboard Format ID Map 33 Clipboard PDU Header (CLIPRDR HEADER) message 18 Clipboard Redirection Virtual Channel 12 CLIPRDR CAPS 19	Examples annotated copy sequence examples 45
Client Temporary Directory store 41 Clipboard basics 9 Clipboard format 11 Clipboard Format ID Map 33 Clipboard PDU Header (CLIPRDR HEADER) message 18 Clipboard Redirection Virtual Channel 12	Examples annotated copy sequence examples 45 annotated initialization sequence examples 43
Client Temporary Directory store 41 Clipboard basics 9 Clipboard format 11 Clipboard Format ID Map 33 Clipboard PDU Header (CLIPRDR HEADER) message 18 Clipboard Redirection Virtual Channel 12 CLIPRDR CAPS 19	Examples annotated copy sequence examples 45 annotated initialization sequence examples 43 annotated paste sequence examples 47
Client Temporary Directory store 41 Clipboard basics 9 Clipboard format 11 Clipboard Format ID Map 33 Clipboard PDU Header (CLIPRDR HEADER) message 18 Clipboard Redirection Virtual Channel 12 CLIPRDR CAPS 19 CLIPRDR CAPS packet 19 CLIPRDR CAPS SET 20	Examples annotated copy sequence examples 45 annotated initialization sequence examples 43 annotated paste sequence examples 47 client Clipboard Capabilities PDU example 43
Client Temporary Directory store 41 Clipboard basics 9 Clipboard format 11 Clipboard Format ID Map 33 Clipboard PDU Header (CLIPRDR HEADER) message 18 Clipboard Redirection Virtual Channel 12 CLIPRDR CAPS 19 CLIPRDR CAPS packet 19 CLIPRDR CAPS SET 20 CLIPRDR CAPS SET packet 20	Examples annotated copy sequence examples 45 annotated initialization sequence examples 43 annotated paste sequence examples 47 client Clipboard Capabilities PDU example 43 client Temporary Directory PDU example 44
Client Temporary Directory store 41 Clipboard basics 9 Clipboard format 11 Clipboard Format ID Map 33 Clipboard PDU Header (CLIPRDR HEADER) message 18 Clipboard Redirection Virtual Channel 12 CLIPRDR CAPS 19 CLIPRDR CAPS packet 19 CLIPRDR CAPS SET 20 CLIPRDR CAPS SET packet 20 CLIPRDR FILECONTENTS REQUEST 30	Examples annotated copy sequence examples 45 annotated initialization sequence examples 43 annotated paste sequence examples 47 client Clipboard Capabilities PDU example 43 client Temporary Directory PDU example 44 Format Data Request PDU example 47 Format Data Response PDU example 47
Client Temporary Directory store 41 Clipboard basics 9 Clipboard format 11 Clipboard Format ID Map 33 Clipboard PDU Header (CLIPRDR HEADER) message 18 Clipboard Redirection Virtual Channel 12 CLIPRDR CAPS 19 CLIPRDR CAPS packet 19 CLIPRDR CAPS SET 20 CLIPRDR CAPS SET 20 CLIPRDR CAPS SET packet 20 CLIPRDR FILECONTENTS REQUEST 30 CLIPRDR FILECONTENTS REQUEST packet 30	Examples annotated copy sequence examples 45 annotated initialization sequence examples 43 annotated paste sequence examples 47 client Clipboard Capabilities PDU example 43 client Temporary Directory PDU example 44 Format Data Request PDU example 47 Format Data Response PDU example 47 Format List PDU example (section 4.1.5 45,
Client Temporary Directory store 41 Clipboard basics 9 Clipboard format 11 Clipboard Format ID Map 33 Clipboard PDU Header (CLIPRDR HEADER) message 18 Clipboard Redirection Virtual Channel 12 CLIPRDR CAPS 19 CLIPRDR CAPS packet 19 CLIPRDR CAPS SET 20 CLIPRDR CAPS SET 20 CLIPRDR CAPS SET packet 20 CLIPRDR FILECONTENTS REQUEST 30 CLIPRDR FILECONTENTS REQUEST packet 30 CLIPRDR FILECONTENTS RESPONSE 32	Examples annotated copy sequence examples 45 annotated initialization sequence examples 43 annotated paste sequence examples 47 client Clipboard Capabilities PDU example 43 client Temporary Directory PDU example 44 Format Data Request PDU example 47 Format Data Response PDU example 47 Format List PDU example (section 4.1.5 45, section 4.2.1 46)
Client Temporary Directory store 41 Clipboard basics 9 Clipboard format 11 Clipboard Format ID Map 33 Clipboard PDU Header (CLIPRDR HEADER) message 18 Clipboard Redirection Virtual Channel 12 CLIPRDR CAPS 19 CLIPRDR CAPS packet 19 CLIPRDR CAPS SET 20 CLIPRDR CAPS SET 20 CLIPRDR CAPS SET 20 CLIPRDR CAPS SET packet 20 CLIPRDR FILECONTENTS REQUEST 30 CLIPRDR FILECONTENTS REQUEST packet 30 CLIPRDR FILECONTENTS RESPONSE 32 CLIPRDR FILECONTENTS RESPONSE packet 32	Examples annotated copy sequence examples 45 annotated initialization sequence examples 43 annotated paste sequence examples 47 client Clipboard Capabilities PDU example 43 client Temporary Directory PDU example 44 Format Data Request PDU example 47 Format Data Response PDU example 47 Format List PDU example (section 4.1.5 45, section 4.2.1 46) Format List Response PDU example (section 4.1.6
Client Temporary Directory store 41 Clipboard basics 9 Clipboard format 11 Clipboard Format ID Map 33 Clipboard PDU Header (CLIPRDR HEADER) message 18 Clipboard Redirection Virtual Channel 12 CLIPRDR CAPS 19 CLIPRDR CAPS packet 19 CLIPRDR CAPS SET 20 CLIPRDR CAPS SET 20 CLIPRDR CAPS SET packet 20 CLIPRDR FILECONTENTS REQUEST 30 CLIPRDR FILECONTENTS REQUEST packet 30 CLIPRDR FILECONTENTS RESPONSE 32 CLIPRDR FILECONTENTS RESPONSE packet 32 CLIPRDR FILECONTENTS RESPONSE packet 32 CLIPRDR FILECONTENTS RESPONSE packet 32 CLIPRDR FILECONTENTS RESPONSE 29	Examples annotated copy sequence examples 45 annotated initialization sequence examples 43 annotated paste sequence examples 47 client Clipboard Capabilities PDU example 43 client Temporary Directory PDU example 44 Format Data Request PDU example 47 Format Data Response PDU example 47 Format List PDU example (section 4.1.5 45, section 4.2.1 46) Format List Response PDU example (section 4.1.6 45, section 4.2.2 46)
Client Temporary Directory store 41 Clipboard basics 9 Clipboard format 11 Clipboard Format ID Map 33 Clipboard PDU Header (CLIPRDR HEADER) message 18 Clipboard Redirection Virtual Channel 12 CLIPRDR CAPS 19 CLIPRDR CAPS packet 19 CLIPRDR CAPS SET 20 CLIPRDR CAPS SET 20 CLIPRDR CAPS SET packet 20 CLIPRDR FILECONTENTS REQUEST 30 CLIPRDR FILECONTENTS REQUEST 30 CLIPRDR FILECONTENTS RESPONSE 32 CLIPRDR FILECONTENTS RESPONSE 32 CLIPRDR FILECONTENTS RESPONSE packet 32 CLIPRDR FILECONTENTS RESPONSE packet 32 CLIPRDR FILECONTENTS RESPONSE 29 CLIPRDR FILECONTENTS RESPONSE 29 CLIPRDR FILECONTENTS RESPONSE 29 CLIPRDR FILECONTENTS RESPONSE 29	E Examples annotated copy sequence examples 45 annotated initialization sequence examples 43 annotated paste sequence examples 47 client Clipboard Capabilities PDU example 43 client Temporary Directory PDU example 44 Format Data Request PDU example 47 Format Data Response PDU example 47 Format List PDU example (section 4.1.5 45, section 4.2.1 46) Format List Response PDU example (section 4.1.6 45, section 4.2.2 46) server Clipboard Capabilities PDU example 43
Client Temporary Directory store 41 Clipboard basics 9 Clipboard format 11 Clipboard Format ID Map 33 Clipboard PDU Header (CLIPRDR HEADER) message 18 Clipboard Redirection Virtual Channel 12 CLIPRDR CAPS 19 CLIPRDR CAPS packet 19 CLIPRDR CAPS SET 20 CLIPRDR CAPS SET 20 CLIPRDR CAPS SET packet 20 CLIPRDR FILECONTENTS REQUEST 30 CLIPRDR FILECONTENTS REQUEST 30 CLIPRDR FILECONTENTS RESPONSE 32 CLIPRDR FILECONTENTS RESPONSE 32 CLIPRDR FILECONTENTS RESPONSE packet 32 CLIPRDR FILECONTENTS RESPONSE 29 CLIPRDR FILELIST packet 28 CLIPRDR FILELIST packet 28 CLIPRDR FORMAT DATA REQUEST 26	Examples annotated copy sequence examples 45 annotated initialization sequence examples 43 annotated paste sequence examples 47 client Clipboard Capabilities PDU example 43 client Temporary Directory PDU example 44 Format Data Request PDU example 47 Format Data Response PDU example 47 Format List PDU example (section 4.1.5 45, section 4.2.1 46) Format List Response PDU example (section 4.1.6 45, section 4.2.2 46)
Client Temporary Directory store 41 Clipboard basics 9 Clipboard format 11 Clipboard Format ID Map 33 Clipboard PDU Header (CLIPRDR HEADER) message 18 Clipboard Redirection Virtual Channel 12 CLIPRDR CAPS 19 CLIPRDR CAPS packet 19 CLIPRDR CAPS SET 20 CLIPRDR CAPS SET 20 CLIPRDR CAPS SET packet 20 CLIPRDR FILECONTENTS REQUEST 30 CLIPRDR FILECONTENTS REQUEST 30 CLIPRDR FILECONTENTS RESPONSE 32 CLIPRDR FILECONTENTS RESPONSE 32 CLIPRDR FILECONTENTS RESPONSE packet 32 CLIPRDR FILECONTENTS RESPONSE packet 32 CLIPRDR FILECONTENTS RESPONSE 29 CLIPRDR FILELIST packet 28 CLIPRDR FORMAT DATA REQUEST packet 26	E Examples annotated copy sequence examples 45 annotated initialization sequence examples 43 annotated paste sequence examples 47 client Clipboard Capabilities PDU example 43 client Temporary Directory PDU example 44 Format Data Request PDU example 47 Format Data Response PDU example 47 Format List PDU example (section 4.1.5 45, section 4.2.1 46) Format List Response PDU example (section 4.1.6 45, section 4.2.2 46) server Clipboard Capabilities PDU example 43 server Monitor Ready PDU example 43
Client Temporary Directory store 41 Clipboard basics 9 Clipboard format 11 Clipboard Format ID Map 33 Clipboard PDU Header (CLIPRDR HEADER) message 18 Clipboard Redirection Virtual Channel 12 CLIPRDR CAPS 19 CLIPRDR CAPS packet 19 CLIPRDR CAPS SET 20 CLIPRDR CAPS SET 20 CLIPRDR CAPS SET packet 20 CLIPRDR FILECONTENTS REQUEST 30 CLIPRDR FILECONTENTS REQUEST 30 CLIPRDR FILECONTENTS RESPONSE 32 CLIPRDR FILECONTENTS RESPONSE 32 CLIPRDR FILECONTENTS RESPONSE packet 32 CLIPRDR FILECONTENTS RESPONSE 29 CLIPRDR FILELIST packet 28 CLIPRDR FORMAT DATA REQUEST packet 26 CLIPRDR FORMAT DATA REQUEST packet 26 CLIPRDR FORMAT DATA RESPONSE 26	E Examples annotated copy sequence examples 45 annotated initialization sequence examples 43 annotated paste sequence examples 47 client Clipboard Capabilities PDU example 43 client Temporary Directory PDU example 44 Format Data Request PDU example 47 Format Data Response PDU example 47 Format List PDU example (section 4.1.5 45, section 4.2.1 46) Format List Response PDU example (section 4.1.6 45, section 4.2.2 46) server Clipboard Capabilities PDU example 43
Client Temporary Directory store 41 Clipboard basics 9 Clipboard format 11 Clipboard Format ID Map 33 Clipboard PDU Header (CLIPRDR HEADER) message 18 Clipboard Redirection Virtual Channel 12 CLIPRDR CAPS 19 CLIPRDR CAPS packet 19 CLIPRDR CAPS SET 20 CLIPRDR CAPS SET 20 CLIPRDR FILECONTENTS REQUEST 30 CLIPRDR FILECONTENTS REQUEST packet 30 CLIPRDR FILECONTENTS RESPONSE 32 CLIPRDR FILECONTENTS RESPONSE 32 CLIPRDR FILECONTENTS RESPONSE packet 32 CLIPRDR FILECONTENTS RESPONSE packet 32 CLIPRDR FILECONTENTS RESPONSE packet 29 CLIPRDR FILELIST packet 28 CLIPRDR FORMAT DATA REQUEST packet 26 CLIPRDR FORMAT DATA RESPONSE 26 CLIPRDR FORMAT DATA RESPONSE 26 CLIPRDR FORMAT DATA RESPONSE 26	E Examples annotated copy sequence examples 45 annotated initialization sequence examples 43 annotated paste sequence examples 47 client Clipboard Capabilities PDU example 43 client Temporary Directory PDU example 44 Format Data Request PDU example 47 Format Data Response PDU example 47 Format List PDU example (section 4.1.5 45, section 4.2.1 46) Format List Response PDU example (section 4.1.6 45, section 4.2.2 46) server Clipboard Capabilities PDU example 43 server Monitor Ready PDU example 43
Client Temporary Directory store 41 Clipboard basics 9 Clipboard format 11 Clipboard Format ID Map 33 Clipboard PDU Header (CLIPRDR HEADER) message 18 Clipboard Redirection Virtual Channel 12 CLIPRDR CAPS 19 CLIPRDR CAPS packet 19 CLIPRDR CAPS SET 20 CLIPRDR CAPS SET 20 CLIPRDR FILECONTENTS REQUEST 30 CLIPRDR FILECONTENTS REQUEST packet 30 CLIPRDR FILECONTENTS RESPONSE 32 CLIPRDR FILECONTENTS RESPONSE 32 CLIPRDR FILECONTENTS RESPONSE packet 32 CLIPRDR FILECONTENTS RESPONSE packet 32 CLIPRDR FILECONTENTS RESPONSE packet 29 CLIPRDR FILELIST packet 28 CLIPRDR FORMAT DATA REQUEST packet 26 CLIPRDR FORMAT DATA RESPONSE packet 26	E Examples annotated copy sequence examples 45 annotated initialization sequence examples 43 annotated paste sequence examples 47 client Clipboard Capabilities PDU example 43 client Temporary Directory PDU example 44 Format Data Request PDU example 47 Format Data Response PDU example 47 Format List PDU example (section 4.1.5 45, section 4.2.1 46) Format List Response PDU example (section 4.1.6 45, section 4.2.2 46) server Clipboard Capabilities PDU example 43 server Monitor Ready PDU example 43
Client Temporary Directory store 41 Clipboard basics 9 Clipboard format 11 Clipboard Format ID Map 33 Clipboard PDU Header (CLIPRDR HEADER) message 18 Clipboard Redirection Virtual Channel 12 CLIPRDR CAPS 19 CLIPRDR CAPS packet 19 CLIPRDR CAPS SET 20 CLIPRDR CAPS SET packet 20 CLIPRDR FILECONTENTS REQUEST 30 CLIPRDR FILECONTENTS REQUEST packet 30 CLIPRDR FILECONTENTS RESPONSE 32 CLIPRDR FILECONTENTS RESPONSE 32 CLIPRDR FILECONTENTS RESPONSE packet 32 CLIPRDR FILECONTENTS RESPONSE packet 32 CLIPRDR FILECONTENTS RESPONSE packet 29 CLIPRDR FILELIST packet 28 CLIPRDR FORMAT DATA REQUEST 26 CLIPRDR FORMAT DATA REQUEST packet 26 CLIPRDR FORMAT DATA RESPONSE 26 CLIPRDR FORMAT DATA RESPONSE 26 CLIPRDR FORMAT DATA RESPONSE packet 26 CLIPRDR FORMAT DATA RESPONSE packet 26 CLIPRDR FORMAT DATA RESPONSE packet 26 CLIPRDR FORMAT LIST 22 CLIPRDR FORMAT LIST 22	E Examples annotated copy sequence examples 45 annotated initialization sequence examples 43 annotated paste sequence examples 47 client Clipboard Capabilities PDU example 43 client Temporary Directory PDU example 44 Format Data Request PDU example 47 Format Data Response PDU example 47 Format List PDU example (section 4.1.5 45, section 4.2.1 46) Format List Response PDU example (section 4.1.6 45, section 4.2.2 46) server Clipboard Capabilities PDU example 43 server Monitor Ready PDU example 43 F Fields - vendor-extensible 16 File List 33
Client Temporary Directory store 41 Clipboard basics 9 Clipboard format 11 Clipboard Format ID Map 33 Clipboard PDU Header (CLIPRDR HEADER) message 18 Clipboard Redirection Virtual Channel 12 CLIPRDR CAPS 19 CLIPRDR CAPS packet 19 CLIPRDR CAPS SET 20 CLIPRDR CAPS SET packet 20 CLIPRDR FILECONTENTS REQUEST 30 CLIPRDR FILECONTENTS REQUEST packet 30 CLIPRDR FILECONTENTS RESPONSE 32 CLIPRDR FILECONTENTS RESPONSE 32 CLIPRDR FILECONTENTS RESPONSE packet 32 CLIPRDR FILECONTENTS RESPONSE packet 32 CLIPRDR FILECONTENTS RESPONSE packet 32 CLIPRDR FILELIST packet 28 CLIPRDR FORMAT DATA REQUEST 26 CLIPRDR FORMAT DATA REQUEST packet 26 CLIPRDR FORMAT DATA RESPONSE 26 CLIPRDR FORMAT DATA RESPONSE packet 26 CLIPRDR FORMAT DATA RESPONSE packet 26 CLIPRDR FORMAT DATA RESPONSE packet 26 CLIPRDR FORMAT LIST 22 CLIPRDR FORMAT LIST 22 CLIPRDR FORMAT LIST packet 22 CLIPRDR GENERAL CAPABILITY 20	E Examples annotated copy sequence examples 45 annotated initialization sequence examples 43 annotated paste sequence examples 47 client Clipboard Capabilities PDU example 43 client Temporary Directory PDU example 44 Format Data Request PDU example 47 Format List PDU example (section 4.1.5 45, section 4.2.1 46) Format List Response PDU example (section 4.1.6 45, section 4.2.2 46) server Clipboard Capabilities PDU example 43 server Monitor Ready PDU example 43 F Fields - vendor-extensible 16 File List 33 File stream data types 10
Client Temporary Directory store 41 Clipboard basics 9 Clipboard format 11 Clipboard Format ID Map 33 Clipboard PDU Header (CLIPRDR HEADER) message 18 Clipboard Redirection Virtual Channel 12 CLIPRDR CAPS 19 CLIPRDR CAPS packet 19 CLIPRDR CAPS SET 20 CLIPRDR CAPS SET packet 20 CLIPRDR FILECONTENTS REQUEST 30 CLIPRDR FILECONTENTS REQUEST packet 30 CLIPRDR FILECONTENTS RESPONSE 32 CLIPRDR FILECONTENTS RESPONSE 32 CLIPRDR FILECONTENTS RESPONSE packet 32 CLIPRDR FILECONTENTS RESPONSE packet 32 CLIPRDR FILECONTENTS RESPONSE packet 29 CLIPRDR FILELIST packet 28 CLIPRDR FORMAT DATA REQUEST 26 CLIPRDR FORMAT DATA REQUEST packet 26 CLIPRDR FORMAT DATA RESPONSE 26 CLIPRDR FORMAT DATA RESPONSE packet 26 CLIPRDR FORMAT DATA RESPONSE packet 26 CLIPRDR FORMAT LIST 22 CLIPRDR FORMAT LIST 22 CLIPRDR FORMAT LIST 22 CLIPRDR GENERAL CAPABILITY 20 CLIPRDR GENERAL CAPABILITY packet 20	E Examples annotated copy sequence examples 45 annotated initialization sequence examples 43 annotated paste sequence examples 47 client Clipboard Capabilities PDU example 43 client Temporary Directory PDU example 44 Format Data Request PDU example 47 Format List PDU example (section 4.1.5 45, section 4.2.1 46) Format List Response PDU example (section 4.1.6 45, section 4.2.2 46) server Clipboard Capabilities PDU example 43 server Monitor Ready PDU example 43 F Fields - vendor-extensible 16 File List 33 File stream data types 10 Format Data Request PDU example 47
Client Temporary Directory store 41 Clipboard basics 9 Clipboard format 11 Clipboard Format ID Map 33 Clipboard PDU Header (CLIPRDR HEADER) message 18 Clipboard Redirection Virtual Channel 12 CLIPRDR CAPS 19 CLIPRDR CAPS packet 19 CLIPRDR CAPS SET 20 CLIPRDR CAPS SET packet 20 CLIPRDR FILECONTENTS REQUEST 30 CLIPRDR FILECONTENTS REQUEST packet 30 CLIPRDR FILECONTENTS RESPONSE 32 CLIPRDR FILECONTENTS RESPONSE 32 CLIPRDR FILECONTENTS RESPONSE packet 32 CLIPRDR FILECONTENTS RESPONSE packet 32 CLIPRDR FILECONTENTS RESPONSE packet 29 CLIPRDR FILELIST packet 28 CLIPRDR FORMAT DATA REQUEST 26 CLIPRDR FORMAT DATA REQUEST packet 26 CLIPRDR FORMAT DATA RESPONSE 26 CLIPRDR FORMAT DATA RESPONSE 26 CLIPRDR FORMAT DATA RESPONSE 26 CLIPRDR FORMAT LIST 22 CLIPRDR FORMAT LIST 22 CLIPRDR FORMAT LIST 22 CLIPRDR GENERAL CAPABILITY 20 CLIPRDR GENERAL CAPABILITY packet 20 CLIPRDR HEADER 18	E Examples annotated copy sequence examples 45 annotated initialization sequence examples 43 annotated paste sequence examples 47 client Clipboard Capabilities PDU example 43 client Temporary Directory PDU example 44 Format Data Request PDU example 47 Format List PDU example (section 4.1.5 45, section 4.2.1 46) Format List Response PDU example (section 4.1.6 45, section 4.2.2 46) server Clipboard Capabilities PDU example 43 server Monitor Ready PDU example 43 F Fields - vendor-extensible 16 File List 33 File stream data types 10
Client Temporary Directory store 41 Clipboard basics 9 Clipboard format 11 Clipboard Format ID Map 33 Clipboard PDU Header (CLIPRDR HEADER) message 18 Clipboard Redirection Virtual Channel 12 CLIPRDR CAPS 19 CLIPRDR CAPS packet 19 CLIPRDR CAPS SET 20 CLIPRDR CAPS SET packet 20 CLIPRDR FILECONTENTS REQUEST 30 CLIPRDR FILECONTENTS REQUEST packet 30 CLIPRDR FILECONTENTS RESPONSE 32 CLIPRDR FILECONTENTS RESPONSE 32 CLIPRDR FILECONTENTS RESPONSE packet 32 CLIPRDR FILELIST packet 28 CLIPRDR FILELIST packet 28 CLIPRDR FORMAT DATA REQUEST 26 CLIPRDR FORMAT DATA RESPONSE 26 CLIPRDR FORMAT DATA RESPONSE 26 CLIPRDR FORMAT DATA RESPONSE 26 CLIPRDR FORMAT LIST 22 CLIPRDR FORMAT LIST 22 CLIPRDR FORMAT LIST 22 CLIPRDR GENERAL CAPABILITY 20 CLIPRDR GENERAL CAPABILITY 20 CLIPRDR HEADER 18 CLIPRDR HEADER 18	E Examples annotated copy sequence examples 45 annotated initialization sequence examples 43 annotated paste sequence examples 47 client Clipboard Capabilities PDU example 43 client Temporary Directory PDU example 44 Format Data Request PDU example 47 Format List PDU example (section 4.1.5 45, section 4.2.1 46) Format List Response PDU example (section 4.1.6 45, section 4.2.2 46) server Clipboard Capabilities PDU example 43 server Monitor Ready PDU example 43 F Fields - vendor-extensible 16 File List 33 File stream data types 10 Format Data Request PDU example 47
Client Temporary Directory store 41 Clipboard basics 9 Clipboard format 11 Clipboard Format ID Map 33 Clipboard PDU Header (CLIPRDR HEADER) message 18 Clipboard Redirection Virtual Channel 12 CLIPRDR CAPS 19 CLIPRDR CAPS packet 19 CLIPRDR CAPS SET 20 CLIPRDR CAPS SET packet 20 CLIPRDR FILECONTENTS REQUEST 30 CLIPRDR FILECONTENTS REQUEST packet 30 CLIPRDR FILECONTENTS RESPONSE 32 CLIPRDR FILECONTENTS RESPONSE 32 CLIPRDR FILECONTENTS RESPONSE packet 32 CLIPRDR FILECONTENTS RESPONSE packet 32 CLIPRDR FILECONTENTS RESPONSE packet 29 CLIPRDR FILELIST packet 28 CLIPRDR FORMAT DATA REQUEST 26 CLIPRDR FORMAT DATA REQUEST packet 26 CLIPRDR FORMAT DATA RESPONSE 26 CLIPRDR FORMAT DATA RESPONSE 26 CLIPRDR FORMAT DATA RESPONSE 26 CLIPRDR FORMAT LIST 22 CLIPRDR FORMAT LIST 22 CLIPRDR FORMAT LIST 22 CLIPRDR GENERAL CAPABILITY 20 CLIPRDR GENERAL CAPABILITY packet 20 CLIPRDR HEADER 18	Examples annotated copy sequence examples 45 annotated initialization sequence examples 43 annotated paste sequence examples 47 client Clipboard Capabilities PDU example 43 client Temporary Directory PDU example 44 Format Data Request PDU example 47 Format List PDU example (section 4.1.5 45, section 4.2.1 46) Format List Response PDU example (section 4.1.6 45, section 4.2.2 46) server Clipboard Capabilities PDU example 43 server Monitor Ready PDU example 43 F Fields - vendor-extensible 16 File List 33 File stream data types 10 Format Data Request PDU example 47 Format Data Response PDU example 47 Format Data Response PDU example 47 Format Data Response PDU example 47 Format List PDU example (section 4.1.5 45, section
Client Temporary Directory store 41 Clipboard basics 9 Clipboard format 11 Clipboard Format ID Map 33 Clipboard PDU Header (CLIPRDR HEADER) message 18 Clipboard Redirection Virtual Channel 12 CLIPRDR CAPS 19 CLIPRDR CAPS packet 19 CLIPRDR CAPS SET 20 CLIPRDR CAPS SET 20 CLIPRDR CAPS SET packet 20 CLIPRDR FILECONTENTS REQUEST 30 CLIPRDR FILECONTENTS REQUEST packet 30 CLIPRDR FILECONTENTS RESPONSE 32 CLIPRDR FILECONTENTS RESPONSE 32 CLIPRDR FILECONTENTS RESPONSE packet 32 CLIPRDR FILECONTENTS RESPONSE packet 32 CLIPRDR FILELIST packet 28 CLIPRDR FORMAT DATA REQUEST 26 CLIPRDR FORMAT DATA REQUEST packet 26 CLIPRDR FORMAT DATA RESPONSE 26 CLIPRDR FORMAT DATA RESPONSE 26 CLIPRDR FORMAT LIST 22 CLIPRDR FORMAT LIST 22 CLIPRDR FORMAT LIST 22 CLIPRDR GENERAL CAPABILITY 20 CLIPRDR GENERAL CAPABILITY 20 CLIPRDR GENERAL CAPABILITY packet 20 CLIPRDR HEADER 18 CLIPRDR HEADER packet 18 CLIPRDR HEADER packet 18 CLIPRDR LOOK CLIPDATA packet 25 CLIPRDR LOOK CLIPDATA NAME 24	Examples annotated copy sequence examples 45 annotated initialization sequence examples 43 annotated paste sequence examples 47 client Clipboard Capabilities PDU example 43 client Temporary Directory PDU example 44 Format Data Request PDU example 47 Format List PDU example (section 4.1.5 45, section 4.2.1 46) Format List Response PDU example (section 4.1.6 45, section 4.2.2 46) server Clipboard Capabilities PDU example 43 server Monitor Ready PDU example 43 F Fields - vendor-extensible 16 File List 33 File stream data types 10 Format Data Request PDU example 47 Format Data Response PDU example 47 Format Data Response PDU example 47 Format List PDU example (section 4.1.5 45, section 4.2.1 46)
Client Temporary Directory store 41 Clipboard basics 9 Clipboard format 11 Clipboard Format ID Map 33 Clipboard PDU Header (CLIPRDR HEADER) message 18 Clipboard Redirection Virtual Channel 12 CLIPRDR CAPS 19 CLIPRDR CAPS packet 19 CLIPRDR CAPS SET 20 CLIPRDR CAPS SET packet 20 CLIPRDR FILECONTENTS REQUEST 30 CLIPRDR FILECONTENTS REQUEST packet 30 CLIPRDR FILECONTENTS RESPONSE 32 CLIPRDR FILECONTENTS RESPONSE 32 CLIPRDR FILECONTENTS RESPONSE packet 32 CLIPRDR FILELIST packet 28 CLIPRDR FILELIST packet 28 CLIPRDR FORMAT DATA REQUEST 26 CLIPRDR FORMAT DATA RESPONSE packet 26 CLIPRDR FORMAT LIST 22 CLIPRDR FORMAT LIST 22 CLIPRDR FORMAT LIST 22 CLIPRDR GENERAL CAPABILITY 20 CLIPRDR GENERAL CAPABILITY 20 CLIPRDR HEADER 18 CLIPRDR HEADER packet 18 CLIPRDR HEADER packet 18	Examples annotated copy sequence examples 45 annotated initialization sequence examples 43 annotated paste sequence examples 47 client Clipboard Capabilities PDU example 43 client Temporary Directory PDU example 44 Format Data Request PDU example 47 Format List PDU example (section 4.1.5 45, section 4.2.1 46) Format List Response PDU example (section 4.1.6 45, section 4.2.2 46) server Clipboard Capabilities PDU example 43 server Monitor Ready PDU example 43 F Fields - vendor-extensible 16 File List 33 File stream data types 10 Format Data Request PDU example 47 Format Data Response PDU example 47 Format Data Response PDU example 47 Format Data Response PDU example 47 Format List PDU example (section 4.1.5 45, section

FORMAT LIST RESPONSE 24	P
FORMAT LIST RESPONSE packet 24	
	Palette data types 10
G	PALETTEENTRY 28
	PALETTEENTRY packet 28
Generic data types 10	Parameters - security 79
Glossary 8	Parameters - security index 79
u	Paste Sequence (<u>section 1.3.2.2.3</u> 14, <u>section 2.2.5</u>
н	26, section 3.1.5.4 37, section 4.4 47) Paste Sequence message 26
Higher layer triggered events	Preconditions 16
Higher-layer triggered events client (section 3.1.4 34, section 3.2.4 39)	Prerequisites 16
server (section 3.1.4 34, section 3.3.4 41)	Processing a Client Clipboard Capabilities PDU 42
Server (<u>Section 3.1.4</u> 34, <u>Section 3.3.4</u> 41)	Processing a File Contents Request PDU 38
I	Processing a File Contents Response PDU 39
•	Processing a Format Data Request PDU 37
<u>Implementer - security considerations</u> 79	Processing a Format Data Response PDU 38
Index of security parameters 79	Processing a Monitor Ready PDU 40
Informative references 9	Processing a Server Clipboard Capabilities PDU 40
Initialization	Processing a Temporary Directory PDU 42
client (<u>section 3.1.3</u> 34, <u>section 3.2.3</u> 39)	Processing Clipboard PDU 35
server (section 3.1.3 34, section 3.3.3 41)	Processing Format List PDU 35
Initialization Sequence (section 1.3.2.1 12, section	Processing Format List Response PDU 36
2.2.2 19, section 3.2.5.1 40, section 3.3.5.1 41,	Product behavior 80
<u>section 4.1</u> 43)	_
<u>Initialization Sequence message</u> 19	R
Interacting with local Clipboard and applications 14	2.6
Introduction 8	References 8
	informative 9
L	normative 9
	Relationship to other protocols 16
<u>Local Clipboard update</u> 34	S
Local events	5
client (<u>section 3.1.7</u> 39, <u>section 3.2.7</u> 41)	Security
server (section 3.1.7 39, section 3.3.7 42) Local paste operation 34	implementer considerations 79
Local paste operation 34	overview 79
М	parameter index 79
11	parameters 79
Message processing	Sending a Client Clipboard Capabilities PDU 40
client (<u>section 3.1.5</u> 35, <u>section 3.2.5</u> 40)	Sending a File Contents Request PDU 38
server (<u>section 3.1.5</u> 35, <u>section 3.3.5</u> 41)	Sending a File Contents Response PDU 38
Messages	Sending a Format Data Request PDU 37
Clipboard PDU Header (CLIPRDR HEADER) 18	Sending a Format Data Response PDU 37
Copy Sequence 22	Sending a Monitor Ready PDU 42
Initialization Sequence 19	Sending a Server Clipboard Capabilities PDU 41
Paste Sequence 26	Sending a Temporary Directory PDU 40
syntax 18	Sending Format List PDU 35
transport 18	Sending Format List Response PDU 36
Metafile data types 10	Sequencing rules
Monitoring Clipboard updates 11	client (<u>section 3.1.5</u> 35, <u>section 3.2.5</u> 40)
	server (section 3.1.5 35, section 3.3.5 41) Server
N	abstract data model (<u>section 3.1.1</u> 33, <u>section</u>
	3.3.1 41)
Normative references 9	higher-layer triggered events (section 3.1.4 34,
	section 3.3.4 41)
0	initialization (section 3.1.3 34, section 3.3.3 41)
Other Level and Level	local events (<u>section 3.1.7</u> 39, <u>section 3.3.7</u> 42)
Other local events	message processing (section 3.1.5 35, section
client 41	3.3.5 41)
server 42	other local events 42
Overview (synonsis) 9	sequencing rules (section 3.1.5 35, section 3.3.5
Overview (synopsis) 9	41)
	timer events (<u>section 3.1.6</u> 39, <u>section 3.3.6</u> 42)

```
timers (section 3.1.2 34, section 3.3.2 41)
Server Capabilities store 39
Server Clipboard Capabilities PDU example 43
Server Monitor Ready PDU example 43
Standards assignments 17
Syntax - message 18

T

Timer events
client (section 3.1.6 39, section 3.2.6 40)
server (section 3.1.6 39, section 3.3.6 42)
Timers
client (section 3.1.2 34, section 3.2.2 39)
server (section 3.1.2 34, section 3.3.2 41)
Tracking changes 81
Transport 18
Transport - message 18
Triggered events - higher-layer
```

client (<u>section 3.1.4</u> 34, <u>section 3.2.4</u> 39) server (<u>section 3.1.4</u> 34, <u>section 3.3.4</u> 41)

V

<u>Vendor-extensible fields</u> 16 <u>Versioning</u> 16