# [MS-RDPEAI-Diff]:

# Remote Desktop Protocol: Audio Input Redirection Virtual Channel Extension

# **Intellectual Property Rights Notice for Open Specifications Documentation**

- **Technical Documentation.** Microsoft publishes Open Specifications documentation ("this documentation") for protocols, file formats, data portability, computer languages, and standards support. Additionally, overview documents cover inter-protocol relationships and interactions.
- **Copyrights**. This documentation is covered by Microsoft copyrights. Regardless of any other terms that are contained in the terms of use for the Microsoft website that hosts this documentation, you can make copies of it in order to develop implementations of the technologies that are described in this documentation and can distribute portions of it in your implementations that use these technologies or in your documentation as necessary to properly document the implementation. You can also distribute in your implementation, with or without modification, any schemas, IDLs, or code samples that are included in the documentation. This permission also applies to any documents that are referenced in the Open Specifications documentation.
- No Trade Secrets. Microsoft does not claim any trade secret rights in this documentation.
- Patents. Microsoft has patents that might cover your implementations of the technologies described in the Open Specifications documentation. Neither this notice nor Microsoft's delivery of this documentation grants any licenses under those patents or any other Microsoft patents. However, a given Open Specifications document might be covered by the Microsoft Open Specifications Promise or the Microsoft Community Promise. If you would prefer a written license, or if the technologies described in this documentation are not covered by the Open Specifications Promise or Community Promise, as applicable, patent licenses are available by contacting iplq@microsoft.com.
- License Programs. To see all of the protocols in scope under a specific license program and the
  associated patents, visit the Patent Map.
- **Trademarks**. The names of companies and products contained in this documentation might be covered by trademarks or similar intellectual property rights. This notice does not grant any licenses under those rights. For a list of Microsoft trademarks, visit <a href="https://www.microsoft.com/trademarks">www.microsoft.com/trademarks</a>.
- **Fictitious Names**. The example companies, organizations, products, domain names, email addresses, logos, people, places, and events that are depicted in this documentation are fictitious. No association with any real company, organization, product, domain name, email address, logo, person, place, or event is intended or should be inferred.

**Reservation of Rights**. All other rights are reserved, and this notice does not grant any rights other than as specifically described above, whether by implication, estoppel, or otherwise.

**Tools**. The Open Specifications documentation does not require the use of Microsoft programming tools or programming environments in order for you to develop an implementation. If you have access to Microsoft programming tools and environments, you are free to take advantage of them. Certain Open Specifications documents are intended for use in conjunction with publicly available standards specifications and network programming art and, as such, assume that the reader either is familiar with the aforementioned material or has immediate access to it.

**Support.** For questions and support, please contact <u>dochelp@microsoft.com</u>.

# **Revision Summary**

Date	Revision History	Revision Class	Comments									
12/5/2008	0.1	Major	Initial Availability									
1/16/2009	0.1.1	Editorial	Changed language and formatting in the technical content.									
2/27/2009	0.1.2	Editorial	Changed language and formatting in the technical content.									
4/10/2009 0.1.3		Editorial	Changed language and formatting in the technical content.									
5/22/2009	0.2	Minor	Clarified the meaning of the technical content.									
7/2/2009	0.2.1	Editorial	Changed language and formatting in the technical content.									
8/14/2009	0.2.2	Editorial	Changed language and formatting in the technical content.									
9/25/2009	1.0	Major	Updated and revised the technical content.									
11/6/2009	2.0	Major	Updated and revised the technical content.									
12/18/2009	2.0.1	Editorial	Changed language and formatting in the technical content.									
1/29/2010	3.0	Major	Updated and revised the technical content.									
3/12/2010	4.0	Major	Updated and revised the technical content.									
4/23/2010	4.0.1	Editorial	Changed language and formatting in the technical content.									
6/4/2010	4.1	Minor	Clarified the meaning of the technical content.									
7/16/2010	4.1	None	No changes to the meaning, language, or formatting of the technical content.									
8/27/2010	4.1	None	No changes to the meaning, language, or formatting of the technical content.									
10/8/2010	4.1	None	No changes to the meaning, language, or formatting of the technical content.									
11/19/2010	4.1	None	No changes to the meaning, language, or formatting of the technical content.									
1/7/2011	4.1	None	No changes to the meaning, language, or formatting of the technical content.									
2/11/2011	5.0	Major	Updated and revised the technical content.									
3/25/2011	5.0	None	No changes to the meaning, language, or formatting of the technical content.									
5/6/2011	5.0	None	No changes to the meaning, language, or formatting of the technical content.									
6/17/2011	5.1	Minor	Clarified the meaning of the technical content.									
9/23/2011	5.1	None	No changes to the meaning, language, or formatting of the technical content.									
12/16/2011	6.0	Major	Updated and revised the technical content.									
3/30/2012	7.0	Major	Updated and revised the technical content.									

Date	Revision History	Revision Class	Comments								
7/12/2012	8.0	Major	Updated and revised the technical content.								
10/25/2012	8.0	None	No changes to the meaning, language, or formatting of the technical content.								
1/31/2013	8.0	None	No changes to the meaning, language, or formatting of the technical content.								
8/8/2013	9.0	Major	Updated and revised the technical content.								
11/14/2013	9.0	None	No changes to the meaning, language, or formatting of the technical content.								
2/13/2014	9.0	None	No changes to the meaning, language, or formatting of the technical content.								
5/15/2014	10.0	Major	Updated and revised the technical content.								
6/30/2015 11.0		Major	Significantly changed the technical content.								
10/16/2015	11.0	None	No changes to the meaning, language, or formatting of the technical content.								
7/14/2016	11.0	None	No changes to the meaning, language, or formatting of the technical content.								
6/1/2017	11.0	None	No changes to the meaning, language, or formatting of the technical content.								
9/15/2017	12.0	Major	Significantly changed the technical content.								
9/12/2018	13.0	Major	Significantly changed the technical content.								
4/7/2021	14.0	Major	Significantly changed the technical content.								
6/25/2021	15.0	Major	Significantly changed the technical content.								
4/29/2022	16.0	Major	Significantly changed the technical content.								
4/23/2024	17.0	Major	Significantly changed the technical content.								

# **Table of Contents**

-		ction	
	1.1 (U	pdated Section) Glossary	. 7
	1.2 Re	ferences	
	1.2.1	(Updated Section) Normative References	. 8
	1.2.2	Informative References	. 8
	1.3 Ov	erview	
	1.3.1	Initialization Sequence	
	1.3.2	Data Transfer Sequence	
	1.3.3	Format Change Sequence	
		lationship to Other Protocols	
		erequisites/Preconditions	
		plicability Statement	
		rsioning and Capability Negotiation	
		ndor-Extensible Fields	
	1.9 St	andards Assignments	11
_	Massass	es1	
_		es ansport	
		ssage Syntax	
	2.2.1	SNDIN_PDU Header	
	2.2.2	Initialization Messages	
	2.2.2.		13
	2.2.2.		
	2.2.2.		
	2.2.	2.3.1 Extended Wave Format Structure (WAVEFORMAT_EXTENSIBLE)	15
	2.2.2.	Open Reply PDU (MSG_SNDIN_OPEN_REPLY)	17
	2.2.3	Data Transfer Messages 1	
	2.2.3.		
	2.2.3.		
	2.2.4	, – – ,	
	2.2.4 2.2.4.	Format Change Messages	18
	2.2.4.	Format Change Messages	18 18
3	2.2.4.	Format Change Messages	18 18 L <b>9</b>
3	2.2.4.	Format Change Messages	18 18 1 <b>9</b>
3	2.2.4. <b>Protoco</b> 3.1 Co 3.1.1	Format Change Messages	18 18 1 <b>9</b> 19
3	2.2.4. <b>Protoco</b> 3.1 Co	Format Change Messages	18 18 1 <b>9</b> 19
3	2.2.4. <b>Protoco</b> 3.1 Co 3.1.1	Format Change Messages	18 18 1 <b>9</b> 19
3	2.2.4.  Protoco 3.1 Co 3.1.1 3.1.2	Format Change Messages	18 18 19 19 19
3	2.2.4.  Protocc 3.1 Cc 3.1.1 3.1.2 3.1.3	Format Change Messages	18 19 19 19 19
3	2.2.4.  Protocc 3.1 Cc 3.1.1 3.1.2 3.1.3 3.1.4	Format Change Messages	18 19 19 19 19 19
3	2.2.4.  Protocc 3.1 Cc 3.1.1 3.1.2 3.1.3 3.1.4 3.1.4 3.1.5	Format Change Messages	18 18 19 19 19 19 19
3	2.2.4.  Protocc 3.1 Cc 3.1.1 3.1.2 3.1.3 3.1.4 3.1.4 3.1.5 3.1.5	Format Change Messages	18 19 19 19 19 19 19 20 20
3	2.2.4.  Protocc 3.1 Cc 3.1.1 3.1.2 3.1.3 3.1.4 3.1.4 3.1.5 3.1.5 3.1.5.	Format Change Messages	18 18 19 19 19 19 19 20 20
3	2.2.4.  Protoco 3.1 Co 3.1.1 3.1.2 3.1.3 3.1.4 3.1.4. 3.1.5 3.1.5. 3.1.5.	Format Change Messages	18 18 19 19 19 19 19 20 21 21
3	2.2.4.  Protoco 3.1 Co 3.1.1 3.1.2 3.1.3 3.1.4 3.1.5 3.1.5 3.1.5 3.1.7	Format Change Messages	18 18 19 19 19 19 19 20 21 21
3	2.2.4.  Protoco 3.1 Co 3.1.1 3.1.2 3.1.3 3.1.4 3.1.5 3.1.5 3.1.5 3.1.7 3.2 Cl	Format Change Messages	18 18 19 19 19 19 19 20 21 21 21
3	2.2.4.  Protoco 3.1 Co 3.1.1 3.1.2 3.1.3 3.1.4 3.1.5 3.1.5 3.1.5 3.1.7 3.2 Cl 3.2.1	Format Change Messages	18 18 19 19 19 19 19 20 21 21 21 21
3	2.2.4.  Protoco 3.1 Co 3.1.1 3.1.2 3.1.3 3.1.4 3.1.5 3.1.5 3.1.5 3.1.5 3.1.6 3.1.7 3.2 Cl 3.2.1 3.2.2	Format Change Messages  L Format Change PDU (MSG_SNDIN_FORMATCHANGE)  I Details  mmon Details  Abstract Data Model  Timers  Initialization  Higher-Layer Triggered Events  L Recording Audio  Message Processing Events and Sequencing Rules  L Protocol Initialization  2 Protocol Termination  Timer Events  Other Local Events  Abstract Data Model  Timers	18 18 19 19 19 19 19 20 21 21 21 21
3	2.2.4.  Protoco 3.1 Co 3.1.1 3.1.2 3.1.3 3.1.4 3.1.5 3.1.5 3.1.5 3.1.5 3.1.6 3.1.7 3.2 Cl 3.2.1 3.2.2 3.2.3	Format Change Messages  I Format Change PDU (MSG_SNDIN_FORMATCHANGE)  I Details  mmon Details  Abstract Data Model  Timers  Initialization  Higher-Layer Triggered Events  Recording Audio  Message Processing Events and Sequencing Rules  Protocol Initialization  2 Protocol Termination  Timer Events  Other Local Events  ent Details  Abstract Data Model  Timers  Initialization  Initialization  Initialization  Initialization  Initialization  Initialization	18 19 19 19 19 19 20 21 21 21 21 21
3	2.2.4.  Protoco 3.1 Co 3.1.1 3.1.2 3.1.3 3.1.4 3.1.5 3.1.5 3.1.5 3.1.5 3.1.6 3.1.7 3.2 Cl 3.2.1 3.2.2 3.2.3 3.2.4	Format Change Messages  I Format Change PDU (MSG_SNDIN_FORMATCHANGE)  I Details  mmon Details  Abstract Data Model  Timers  Initialization  Higher-Layer Triggered Events  I Recording Audio  Message Processing Events and Sequencing Rules  I Protocol Initialization  2 Protocol Termination  Timer Events  Other Local Events  ent Details  Abstract Data Model  Timers  Initialization  Abstract Data Model  Timers  Initialization  Initialization	18 19 19 19 19 19 20 21 21 21 21 21
3	2.2.4.  Protoco 3.1 Co 3.1.1 3.1.2 3.1.3 3.1.4 3.1.5 3.1.5 3.1.5 3.1.5 3.1.6 3.1.7 3.2 Cl 3.2.1 3.2.2 3.2.3 3.2.4 3.2.5	Format Change Messages  I Format Change PDU (MSG_SNDIN_FORMATCHANGE)  I Details  mmon Details  Abstract Data Model  Timers  Initialization  Higher-Layer Triggered Events  Recording Audio  Message Processing Events and Sequencing Rules  Protocol Initialization  Protocol Termination  Timer Events  Other Local Events  ent Details  Abstract Data Model  Timers  Initialization  Abstract Data Model  Timers  Initialization  Abstract Data Model  Timers  Initialization  Abstract Tata Model  Timers  Initialization  Higher-Layer Triggered Events  Message Processing Events and Sequencing Rules	18 19 19 19 19 19 20 21 21 21 21 21 21
3	2.2.4.  Protoco 3.1 Co 3.1.1 3.1.2 3.1.3 3.1.4 3.1.5 3.1.5 3.1.5 3.1.6 3.1.7 3.2 Cl 3.2.1 3.2.2 3.2.3 3.2.4 3.2.5 3.2.5	Format Change Messages  Format Change PDU (MSG_SNDIN_FORMATCHANGE)  I Details  Mmon Details  Abstract Data Model  Timers  Initialization  Higher-Layer Triggered Events  Message Processing Events and Sequencing Rules  Protocol Initialization  Timer Events  Other Local Events  Abstract Data Model  Timers  Initialization  Timer Events  Abstract Data Model  Timers  Initialization  Higher-Layer Triggered Events  Message Processing Events and Sequencing Rules	18 19 19 19 19 19 20 21 21 21 21 21 21
3	2.2.4.  Protoco 3.1 Co 3.1.1 3.1.2 3.1.3 3.1.4 3.1.5 3.1.5 3.1.5 3.1.6 3.1.7 3.2 Cl 3.2.1 3.2.2 3.2.3 3.2.4 3.2.5 3.2.5 3.2.5	Format Change Messages  I Format Change PDU (MSG_SNDIN_FORMATCHANGE)  I Details  mmon Details  Abstract Data Model.  Timers  Initialization.  Higher-Layer Triggered Events  Recording Audio.  Message Processing Events and Sequencing Rules  Protocol Initialization  Timer Events  Other Local Events.  ent Details  Abstract Data Model.  Timers  Initialization.  Higher-Layer Triggered Events  Message Processing Events and Sequencing Rules  Initialization Sequence.  Initialization Sequence.  Initialization Sequence.  Initialization Sequence.	18 19 19 19 19 19 20 21 21 21 21 21 21 21
3	2.2.4.  Protoco 3.1 Co 3.1.1 3.1.2 3.1.3 3.1.4 3.1.5 3.1.5 3.1.5 3.1.6 3.1.7 3.2 Cl 3.2.1 3.2.2 3.2.3 3.2.4 3.2.5 3.2.5 3.2.5 3.2.5 3.2.5	Format Change Messages  I Format Change PDU (MSG_SNDIN_FORMATCHANGE)  I Details  I Metails  I Metails  I Abstract Data Model  Timers  I Initialization  Higher-Layer Triggered Events  I Recording Audio  Message Processing Events and Sequencing Rules  I Protocol Initialization  Timer Events  Other Local Events  ent Details  Abstract Data Model  Timers  Initialization  Higher-Layer Triggered Events  Message Processing Events and Sequencing Rules  I Initialization Sequence  I Si.1.1 Processing a Version PDU	18 19 19 19 19 19 20 21 21 21 21 21 21 21
3	2.2.4.  Protoco 3.1 Co 3.1.1 3.1.2 3.1.3 3.1.4 3.1.5 3.1.5 3.1.5 3.1.6 3.1.7 3.2 Cl 3.2.1 3.2.2 3.2.3 3.2.4 3.2.5 3.2.5 3.2.5 3.2.5 3.2.5	Format Change Messages  I Format Change PDU (MSG_SNDIN_FORMATCHANGE)  I Details  mmon Details  Abstract Data Model.  Timers  Initialization.  Higher-Layer Triggered Events  Recording Audio.  Message Processing Events and Sequencing Rules  Protocol Initialization  Timer Events  Other Local Events.  ent Details  Abstract Data Model.  Timers  Initialization.  Higher-Layer Triggered Events  Message Processing Events and Sequencing Rules  Initialization Sequence.  Initialization Sequence.  Initialization Sequence.  Initialization Sequence.	18 19 19 19 19 19 20 21 21 21 21 21 21 21
3	2.2.4.  Protoco 3.1 Co 3.1.1 3.1.2 3.1.3 3.1.4 3.1.5 3.1.5 3.1.5 3.1.7 3.2 Cl 3.2.1 3.2.2 3.2.3 3.2.4 3.2.5 3.2.5 3.2.5 3.2.5 3.2.5 3.2.5 3.2.3 3.2.	Format Change Messages  I Format Change PDU (MSG_SNDIN_FORMATCHANGE)  I Details  I Metails  I Metails  I Abstract Data Model  Timers  I Initialization  Higher-Layer Triggered Events  I Recording Audio  Message Processing Events and Sequencing Rules  I Protocol Initialization  Timer Events  Other Local Events  ent Details  Abstract Data Model  Timers  Initialization  Higher-Layer Triggered Events  Message Processing Events and Sequencing Rules  I Initialization Sequence  I Si.1.1 Processing a Version PDU	18 19 19 19 19 19 20 21 21 21 21 21 21 21
3	2.2.4.  Protoco 3.1 Co 3.1.1 3.1.2 3.1.3 3.1.4 3.1.5 3.1.5 3.1.5 3.1.6 3.1.7 3.2 Cl 3.2.1 3.2.2 3.2.3 3.2.4 3.2.5 3.2.5 3.2.5 3.2.5 3.2.5 3.2.3 3.2.3 3.2.3	Format Change Messages	18 19 19 19 19 19 19 20 21 21 21 21 21 21 21 21 22 21
3	2.2.4.  Protoco 3.1 Co 3.1.1 3.1.2 3.1.3 3.1.4 3.1.5 3.1.5 3.1.5 3.1.6 3.1.7 3.2 Cl 3.2.1 3.2.2 3.2.3 3.2.4 3.2.5 3.2.5 3.2.5 3.2.5 3.2.5 3.2.5 3.2.3 3.2.3 3.2.3 3.2.3 3.2.3 3.2.3 3.2.3 3.2.3 3.2.3 3.2.3 3.2.3 3.2.3 3.2.3	Format Change Messages	18 19 19 19 19 19 19 19 19 19 19 19 19 19

		2.5.1.7 Sending a Format Change PDU	
		2.5.1.8 Sending an Open Reply PDU	
	3.2	5.2 Data Transfer Sequence	
		2.5.2.2 Sending a Data PDU	
	3.2		
		2.5.3.1 Processing a Format Change PDU	
		2.5.3.2 Sending a Format Change PDU	
	3.2.6	Timer Events	
	3.2.7	Other Local Events	
	3.3	Server Details	
	3.3.1	Abstract Data Model	23
	3.3.2	Timers	
	3.3.3	Initialization	
	3.3.4	Higher-Layer Triggered Events	24
	3.3.5	Message Processing Events and Sequencing Rules	
		5.1 Initialization Sequence	
		3.5.1.1 Sending a Version PDU	
		3.5.1.2 Processing a Version PDU	
		3.5.1.4 Processing an Incoming Data PDU	
		3.5.1.5 Processing a Sound Formats PDU	
		3.5.1.6 Sending an Open PDU	
		3.5.1.7 Processing a Format Change PDU	
		3.5.1.8 Processing an Open Reply PDU	
	3.3		
		3.5.2.1 Processing an Incoming Data PDU	25
		3.5.2.2 Processing a Data PDU	
	3.3		
		3.5.3.1 Sending a Format Change PDU	
		3.5.3.2 Processing a Format Change PDU	
	3.3.6 3.3.7	Termination	
	3.3.8	Other Local Events	
4		col Examples	
	4.1	Annotated Initialization Sequence	
	4.1.1	Server Version PDU	
	4.1.2 4.1.3	Client Version PDU	
	4.1.3	Incoming Data PDU	
	4.1.5	Client Sound Formats PDU	
	4.1.6	Open PDU	
	4.1.7	Format Change PDU	
	4.1.8	Open Reply PDU	
	4.2	Annotated Data Transfer Sequence	
	4.2.1	Incoming Data PDU	
	4.2.2	Data PDU	37
	4.3	Annotated Format Change Sequence	37
	4.3.1	Server Format Change PDU	
	4.3.2	Client Format Change PDU	37
5	Secu	ity3	38
_	5.1	Security Considerations for Implementers	<b>3</b> 8
	5.2	Index of Security Parameters	
_	(11	·	
6		ated Section) Appendix A: Product Behavior	
7	Chan	ge Tracking4	12

# 1 Introduction

The Remote Desktop Protocol: Audio Input Redirection Virtual Channel Extension seamlessly transfers audio data from a Remote Desktop Protocol client to a Remote Desktop Protocol server.

Sections 1.5, 1.8, 1.9, 2, and 3 of this specification are normative. All other sections and examples in this specification are informative.

# 1.1 (Updated Section) Glossary

This document uses the following terms:

- audio format: A data structure that is used to define waveform-audio data. The actual structure of individual formats is opaque to the underlying transport protocol. For more information, see [MSDN-AUDIOFORMAT].
- **dynamic virtual channel**: A transport used for lossless communication between an RDP client and a server component over a main data connection, as specified in [MS-RDPEDYC].
- **Dynamic Virtual Channel (DVC) Listener (or Listener)**: A named endpoint registered at the TS client during initialization of a DVC. DVC listeners are service providers to the applications that run on a TS server.
- **globally unique identifier (GUID)**: A term used interchangeably with universally unique identifier (UUID) in Microsoft protocol technical documents (TDs). Interchanging the usage of these terms does not imply or require a specific algorithm or mechanism to generate the value. Specifically, the use of this term does not imply or require that the algorithms described in [RFC4122] or [C706] must be used for generating the GUID. See also universally unique identifier (UUID).
- **HRESULT**: An integer value that indicates the result or status of an operation. A particular HRESULT can have different meanings depending on the protocol using it. See [MS-ERREF] section 2.1 and specific protocol documents for further details.
- **little-endian**: Multiple-byte values that are byte-ordered with the least significant byte stored in the memory location with the lowest address.
- protocol data unit (PDU): Information that is delivered as a unit among peer entities of a network and that maycan contain control information, address information, or data. For more information on remote procedure call (RPC)-specific PDUs, see [C706] section 12.
- Remote Desktop Protocol (RDP) client: The client that initiated a remote desktop connection.
- **Remote Desktop Protocol (RDP) server:** The server to which a client initiated a remote desktop connection.
- Wave Capture Device: A device that captures audio to the computer.
- MAY, SHOULD, MUST, SHOULD NOT, MUST NOT: These terms (in all caps) are used as defined in [RFC2119]. All statements of optional behavior use either MAY, SHOULD, or SHOULD NOT.

# 1.2 References

Links to a document in the Microsoft Open Specifications library point to the correct section in the most recently published version of the referenced document. However, because individual documents in the library are not updated at the same time, the section numbers in the documents may not match. You can confirm the correct section numbering by checking the Errata.

Copyright © 2024 Microsoft Corporation

# 1.2.1 (Updated Section) Normative References

We conduct frequent surveys of the normative references to assure their continued availability. If you have any issue with finding a normative reference, please contact dochelp@microsoft.com. We will assist you in finding the relevant information.

[MS-ERREF] Microsoft Corporation, "Windows Error Codes".

[MS-RDPBCGR] Microsoft Corporation, "Remote Desktop Protocol: Basic Connectivity and Graphics Remoting".

[MS-RDPEA] Microsoft Corporation, "Remote Desktop Protocol: Audio Output Virtual Channel Extension".

[MS-RDPEDYC] Microsoft Corporation, "Remote Desktop Protocol: Dynamic Channel Virtual Channel Extension".

[RFC2119] Bradner, S., "Key words for use in RFCs to Indicate Requirement Levels", BCP 14, RFC 2119, March 1997, https://www.rfc-editor.org/rfcinfo/rfc2119.html

[RFC2361] Fleischman, E., "WAVE and AVI Codec Registries", RFC 2361, June 1998, http://www.ietfrfc-editor.org/rfcinfo/rfc2361.txt

#### 1.2.2 Informative References

[ETSI-GSM] European Telecommunications Standards Organization, "GSM UMTS 3GPP Numbering Cross Reference", March 2008,

http://webapp.etsi.org/key/key.asp?GSMSpecPart1=06&GSMSpecPart2=10&Search=search

[MSDN-WAVEFMTEXT] Microsoft Corporation, "WAVEFORMATEXTENSIBLE", http://msdn.microsoft.com/en-us/library/ms713496.aspx

#### 1.3 Overview

This section provides a high-level overview of the operation of the Remote Desktop Protocol: Audio Input Redirection Virtual Channel Extension. The purpose of this protocol is to transfer audio data from a Remote Desktop Protocol (RDP) client to a Remote Desktop Protocol (RDP) server, hereinafter referred to as client and server, respectively. For example, an application running on a server can request to record audio data. This data will be transferred from the client to the server, allowing a server application to record from an audio device installed on the client.

The protocol is divided into three main sequences:

**Initialization sequence:** The server and client exchange versions and audio formats, and begin recording.

**Data transfer sequence:** The client sends audio data to the server.

**Format change sequence:** The server requests a new audio format, and the client confirms this request.

#### 1.3.1 Initialization Sequence

The initialization sequence has the following goals:

- 1. To establish the client and server protocol versions and capabilities.
- 2. To establish a list of audio formats supported by both the client and the server.

# 3. To begin recording audio data.

Initially, the server sends a Version PDU to the client within the already established dynamic virtual channel. The client will respond with its own Version PDU. Next, the server will send a Sound Formats PDU, which contains a list of the audio formats the server supports. The client sends its own Sound Formats PDU to the server, establishing the common list of audio formats. All audio data will be encoded using one of the formats in this list.

Once the audio formats have been exchanged, the server will indicate that it has requested to begin recording, by sending an Open PDU. The client will attempt to start recording from an attached audio capture device and return the result to the server in an Open Reply PDU. At this point, the client will begin sending audio data.

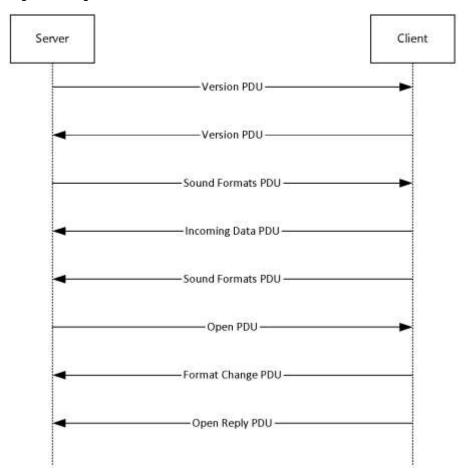


Figure 1: Initialization sequence

# 1.3.2 Data Transfer Sequence

The data transfer sequence simply transfers audio data from the client to the server. The client will encode captured audio data using the current audio format agreed on during either the initialization sequence or the format change sequence and send it to the server. The client first sends an Incoming Data PDU, which informs the server that the next packet will contain audio data. The client will then send the audio data in a Data PDU.




Figure 2: Data transfer sequence

#### 1.3.3 Format Change Sequence

The format change sequence provides a mechanism for the server to request that the client use a different format for encoding the audio data. The server initiates the sequence by sending a Format Change PDU, identifying the server's desired format out of the list that was agreed on during the initialization sequence. The client will then confirm this change of format by sending a Format Change PDU specifying the same format. From this point, the client will encode audio data using the new format.




Figure 3: Format change sequence

#### 1.4 Relationship to Other Protocols

The Remote Desktop Protocol: Audio Input Redirection Virtual Channel Extension is embedded in a dynamic virtual channel transport, as specified in [MS-RDPEDYC].

#### 1.5 Prerequisites/Preconditions

The Remote Desktop Protocol: Audio Input Redirection Virtual Channel Extension operates only after the dynamic virtual channel transport, as specified in [MS-RDPEDYC], is fully established. If the dynamic virtual channel transport is terminated, no other communication occurs over the Remote Desktop Protocol: Audio Input Redirection Virtual Channel Extension.

All multiple-byte fields within a message are assumed to contain data in little-endian byte ordering, unless otherwise specified.

# 1.6 Applicability Statement

The Remote Desktop Protocol: Audio Input Redirection Virtual Channel Extension is designed to run within the context of a Remote Desktop Protocol (RDP) dynamic virtual channel established between an RDP client and RDP server. The protocol is applicable when the client is required to record audio and transfer the recorded audio to the server.

# 1.7 Versioning and Capability Negotiation

The Remote Desktop Protocol: Audio Input Redirection Virtual Channel Extension is capability-based. The client and the server exchange capabilities during the protocol initialization sequence (as specified in section 3.2.5.1, and section 3.3.5.1). After the capabilities have been exchanged, the client and server do not send protocol data units (PDUs) or data formats that cannot be processed by the other.

#### 1.8 Vendor-Extensible Fields

This protocol uses HRESULT values as defined in [MS-ERREF] section 2.1.1. Vendors can define their own HRESULT values, provided that they set the C bit (0x20000000) for each vendor-defined value, indicating that the value is a customer code.

# 1.9 Standards Assignments

None.

# 2 Messages

# 2.1 Transport

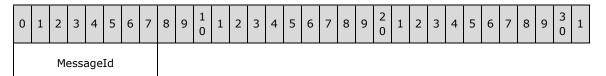
This protocol is designed to operate over a dynamic virtual channel, as specified in [MS-RDPEDYC] section 1.1. The dynamic virtual channel name is the null-terminated ANSI encoded character string "AUDIO\_INPUT", which is the name of the Listener on the client side. The usage of a channel name when opening a dynamic virtual channel is specified in [MS-RDPEDYC] section 2.2.2.1. The RDP layer manages the creation, setup, and transmission of data over the dynamic virtual channel.

# 2.2 Message Syntax

The following sections define the syntax for the various PDUs in each protocol sequence. The listing is not exclusive; some PDUs can appear in other sequences.

# 2.2.1 SNDIN\_PDU Header

The SNDIN\_PDU header MUST be included in all audio capture PDUs. It identifies the type of the PDU.



MessageId (1 byte): An 8-bit unsigned integer that specifies the type of audio PDU.

Value	Meaning
MSG_SNDIN_VERSION 0x01	Version PDU
MSG_SNDIN_FORMATS 0x02	Sound Formats PDU
MSG_SNDIN_OPEN 0x03	Open PDU
MSG_SNDIN_OPEN_REPLY 0x04	Open Reply PDU
MSG_SNDIN_DATA_INCOMING 0x05	Incoming Data PDU
MSG_SNDIN_DATA 0x06	Data PDU
MSG_SNDIN_FORMATCHANGE 0x07	Format Change PDU

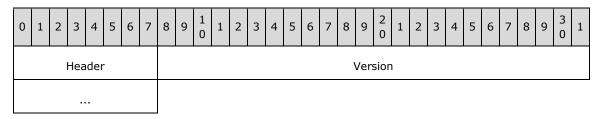
#### 2.2.2 Initialization Messages

The following sections contain the Remote Desktop Protocol: Audio Input Redirection Virtual Channel Extension message syntax for exchanging versions and capabilities, establishing a list of audio formats

supported by both the client and the server, and starting audio data recording. For more information, see section 3.1.3.

# 2.2.2.1 Version PDU (MSG\_SNDIN\_VERSION)

The Version PDU is sent by the server and the client to negotiate which version of the protocol MUST be used.



**Header (1 byte):** A SNDIN\_PDU header (section 2.2.1). The **MessageId** field of the SNDIN\_PDU header MUST be set to MSG\_SNDIN\_VERSION (0x01).

**Version (4 bytes):** A 32-bit unsigned integer. This field specifies the protocol version used by the client or server that sent this PDU.

Value	Meaning
0x00000001	Version 1
0x00000002	Version 2

The advertised version affects the usage of the Format Change PDU (section 3.3.5.3.1).

# 2.2.2.2 Sound Formats PDU (MSG\_SNDIN\_FORMATS)

The Sound Formats PDU is sent by the server and the client to negotiate a common list of supported audio formats.

0	1	2	3	4	5	6	7	8	9	1 0	1	2	3	4	5	6	7	8	9	2 0	1	2	3	4	5	6	7	8	9	3	1
	Header NumFormats																														
	cbSizeFormatsPacket																														
								SoundFormats (16 bytes)																							
								ExtraData (variable) (16 bytes)																							

- ...
- **Header (1 byte):** An SNDIN\_PDU header (section 2.2.1). The **MessageId** field of the SNDIN\_PDU header MUST be set to MSG\_SNDIN\_FORMATS (0x02).
- **NumFormats (4 bytes):** A 32-bit unsigned integer. This field specifies the number of formats in the **SoundFormats** array.
- **cbSizeFormatsPacket (4 bytes):** A 32-bit unsigned integer. This field is reserved in the Sound Formats PDU that is sent from server to client. The value is arbitrary in the PDU sent from server to client, and MUST be ignored upon receipt on the client side. In the PDU sent from client to server, this field MUST be set to the size, in bytes, of the entire PDU minus the size, in bytes, of the **ExtraData** field.
- **SoundFormats (16 bytes):** A variable-sized array of audio formats supported by the client or server. The number of formats is **NumFormats**. Each element in the array conforms to the AUDIO\_FORMAT, as specified in [MS-RDPEA] section 2.2.2.1.1. Any of the audio codecs defined in [RFC2361] are allowed by this protocol. Implementations MUST, at a minimum, support WAVE\_FORMAT\_PCM (0x0001). For more information about this codec, see [MS-RDPEA] section 2.2.2.1.1.<1>
- ExtraData (variable): An optional field that contains additional data. This data MAY be appended to the end of a Sound Formats PDU. The data is arbitrary and MUST be ignored by the recipient. The recipient finds out where ExtraData starts by parsing the PDU. This will tell the total size of all the data fields in this PDU except ExtraData. The size of ExtraData can be calculated by subtracting the size of the useful data from the size of the PDU. The MSG\_SNDIN\_FORMATS structure is encapsulated in the Dynamic VC Data First PDU ([MS-RDPEDYC] section 2.2.3.1) and Dynamic VC Data PDU ([MS-RDPEDYC] section 2.2.3.2). The length of these PDUs is determined as described in [MS-RDPEDYC] sections 3.1.5.1 and 3.1.5.2.

#### 2.2.2.3 Open PDU (MSG\_SNDIN\_OPEN)

The Open PDU is sent by the server and indicates that the server requests to start recording from the client device. The **wFormatTag**, **nChannels**, **nSamplesPerSec**, **nAvgBytesPerSec**, **nBlockAlign**, **wBitsPerSample**, **cbSize**, and **ExtraFormatData** fields specify the audio format that the client SHOULD use to record from the audio input device. The **initialFormat** field contains an index into the list of audio formats agreed to by the client and the server. The **initialFormat** field specifies the format in which audio data MUST be encoded.

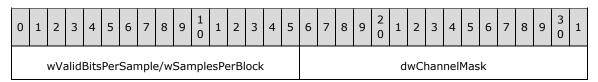
0	1	2	3	4	5	6	7	8	9	1 0	1	2	3	4	5	6	7	8	9	2	1	2	3	4	5	6	7	8	9	3	1
		ı	Hea	der	-				FramesPerPacket																						
									initialFormat																						
									wFormatTag nChannels																						
																	n	San	nple	esPe	erSe	ec									
								nAvgBytesPerSec																							
nBlockAlign												wBitsPerSample																			



- **Header (1 byte):** A SNDIN\_PDU header (section 2.2.1). The **MessageId** field of the SNDIN\_PDU header MUST be set to MSG\_SNDIN\_OPEN (0x03).
- **FramesPerPacket (4 bytes):** A 32-bit unsigned integer. This field specifies the number of audio frames that the client MUST send in each Data PDU. The product of nChannels, 2, and FramesPerPacket is the size of audio data that the client MUST put in a Data PDU. The audio data size is determined by the server application and is not determined by the Remote Desktop Protocol: Audio Input Redirection Virtual Channel Extension.
- **initialFormat (4 bytes):** A 32-bit unsigned integer. This field is an index into the list of audio formats agreed on by the client and server. This field specifies the initial audio format.
- **wFormatTag (2 bytes):** A 16-bit unsigned integer identifying the compression codec of the audio format. For more information on compression formats, see [RFC2361]. If this field is set to WAVE\_FORMAT\_EXTENSIBLE (0xFFFE), the **cbSize** field MUST be equal to 22.
- **nChannels (2 bytes):** A 16-bit unsigned integer. This field specifies the number of channels in the audio format identified by **wFormatTag**. It is part of the audio format and is not determined by the Remote Desktop Protocol: Audio Input Redirection Virtual Channel Extension.
- **nSamplesPerSec (4 bytes):** A 32-bit unsigned integer. This field specifies the sampling rate, in hertz, for recording audio.
- **nAvgBytesPerSec (4 bytes):** A 32-bit unsigned integer. This field specifies average data-transfer rate for the format, in bytes per second.
- **nBlockAlign (2 bytes):** A 16-bit unsigned integer. This field specifies the block alignment, in bytes. The block alignment is the minimum atomic unit of data for this audio format.
- wBitsPerSample (2 bytes): A 16-bit unsigned integer. This field specifies the size, in bits, for each audio sample.
- cbSize (2 bytes): A 16-bit unsigned integer specifying the size of the ExtraFormatData field.
- **ExtraFormatData (variable):** Extra data specific to the audio format. The size of **ExtraFormatData**, in bytes, is **cbSize**. If **cbSize** is 0, this field MUST NOT exist. If **wFormatTag** is set to WAVE\_FORMAT\_EXTENSIBLE (0xFFFE), this field MUST be a WAVEFORMAT\_EXTENSIBLE structure.

# 2.2.2.3.1 Extended Wave Format Structure (WAVEFORMAT\_EXTENSIBLE)

The Extended Wave Format Structure provides detailed audio format information. For more information, see [MSDN-WAVEFMTEXT].



 SubFormat (16 bytes)

wValidBitsPerSample/wSamplesPerBlock (2 bytes): Depending on the format used, the 16-bit field before dwChannelMask can be interpreted as either wValidBitsPerSample or wSamplesPerBlock. wValidBitsPerSample is a 16-bit unsigned integer specifying how many bits are valid for each sample. This value MUST be less than or equal to the value of the wBitsPerSample field of the containing Open PDU. wSamplesPerBlock is a 16-bit unsigned integer specifying the number of samples contained in one compressed block of audio data. This value is used with compressed formats that have a fixed number of samples within each block. This value can be set to 0 if a variable number of samples is contained in each block of compressed audio data.

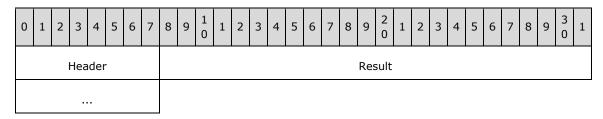
**dwChannelMask (4 bytes):** A 32-bit unsigned integer specifying from which audio channels to record. This field MUST be a bitwise OR of the following values.

Speaker position	Flag bit
SPEAKER_FRONT_LEFT	0x00000001
SPEAKER_FRONT_RIGHT	0x00000002
SPEAKER_FRONT_CENTER	0x00000004
SPEAKER_LOW_FREQUENCY	0x00000008
SPEAKER_BACK_LEFT	0x00000010
SPEAKER_BACK_RIGHT	0x00000020
SPEAKER_FRONT_LEFT_OF_CENTER	0x00000040
SPEAKER_FRONT_RIGHT_OF_CENTER	0x00000080
SPEAKER_BACK_CENTER	0x00000100
SPEAKER_SIDE_LEFT	0x00000200
SPEAKER_SIDE_RIGHT	0x00000400
SPEAKER_TOP_CENTER	0x00000800
SPEAKER_TOP_FRONT_LEFT	0x00001000
SPEAKER_TOP_FRONT_CENTER	0x00002000
SPEAKER_TOP_FRONT_RIGHT	0x00004000
SPEAKER_TOP_BACK_LEFT	0x00008000
SPEAKER_TOP_BACK_CENTER	0x00010000
SPEAKER_TOP_BACK_RIGHT	0x00020000

**SubFormat (16 bytes):** A GUID that specifies the audio format to use for recording data. This field MUST be set to KSDATAFORMAT\_SUBTYPE\_PCM ({00000001-0000-0010-8000-00aa00389b71}).

# 2.2.2.4 Open Reply PDU (MSG\_SNDIN\_OPEN\_REPLY)

The Open Reply PDU is sent by the client to convey the result of an attempt to open the audio capture device.



**Header (1 byte):** A SNDIN\_PDU header (section 2.2.1). The **MessageId** field of the SNDIN\_PDU header MUST be set to MSG\_SNDIN\_OPEN\_REPLY (0x04).

**Result (4 bytes):** An HRESULT containing the status of the attempt to open the client-side Wave Capture Device.

# 2.2.3 Data Transfer Messages

The following sections contain the Remote Desktop Protocol: Audio Input Redirection Virtual Channel Extension message syntax for transferring audio data from client to server. For more information, see section 3.2.5.2.

# 2.2.3.1 Incoming Data PDU (MSG\_SNDIN\_DATA\_INCOMING)

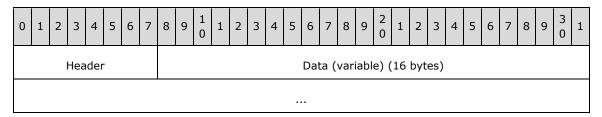
The Incoming Data PDU is sent by the client to indicate that the next packet sent MUST either be a Data PDU or a Sound Formats PDU. This PDU is used for diagnostic purposes. The time used to transmit a Data PDU/Sound Formats PDU can be found out by comparing the time between receiving a Data PDU/Sound Formats PDU and receiving an Incoming Data PDU. The server MAY use this time and the data size of a Data PDU/Sound Formats PDU to calculate how fast the network is transmitting data. The result of this calculation MAY then be used to determine the audio format to use.



**Header (1 byte):** An SNDIN\_PDU header (section 2.2.1). The **MessageId** field of the SNDIN\_PDU header MUST be set to MSG\_SNDIN\_DATA\_INCOMING (0x05).

# 2.2.3.2 Data PDU (MSG\_SNDIN\_DATA)

The Data PDU is sent by the client and contains a fragment of audio data.





**Header (1 byte):** A SNDIN\_PDU header (section 2.2.1). The **MessageId** field of the SNDIN\_PDU header MUST be set to MSG\_SNDIN\_DATA (0x06).

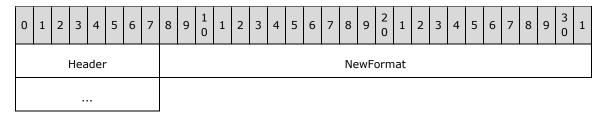
**Data (variable):** A variable-length field that contains audio data. The recipient can determine the length of the **Data** field by subtracting the length of the **Header** field from the length of the Data PDU. The **MSG\_SNDIN\_DATA** structure is encapsulated in the Dynamic VC Data First PDU ([MS-RDPEDYC] section 2.2.3.1) and Dynamic VC Data PDU ([MS-RDPEDYC] section 2.2.3.2). The length of these PDUs is determined as described in [MS-RDPEDYC] sections 3.1.5.1 and 3.1.5.2.

# 2.2.4 Format Change Messages

The following section specifies the Remote Desktop Protocol: Audio Input Redirection Virtual Channel Extension message syntax for changing audio data encoding format. For more information, see section 3.2.5.1.7 and section 3.3.5.1.7.

# 2.2.4.1 Format Change PDU (MSG\_SNDIN\_FORMATCHANGE)

The Format Change PDU is sent by the server to request that the client change audio formats and by the client to confirm a format change.



**Header (1 byte):** An SNDIN\_PDU header (section 2.2.1). The **MessageId** field of the SNDIN\_PDU header MUST be set to MSG\_SNDIN\_FORMATCHANGE (0x07).

**NewFormat (4 bytes):** A 32-bit unsigned integer that represents an index into the list of audio formats exchanged between the client and server during the initialization phase, as specified in section 3.1.1. For more information about changing audio formats, see sections 3.2.5.3 and 3.3.5.3.

# 3 Protocol Details

# 3.1 Common Details

#### 3.1.1 Abstract Data Model

This section describes a conceptual model of possible data organization that an implementation maintains to participate in this protocol. The described organization is provided to facilitate the explanation of how the protocol behaves. This document does not mandate that implementations adhere to this model as long as their external behavior is consistent with that described in this document.

**Audio format list:** The client and server maintain a list of audio formats that were agreed on during the initialization sequence throughout the duration of the protocol. The **NewFormat** field of the Format Change PDU and the **InitialFormat** field of the Open PDU are indices into this list. The index to the **audio format list** is zero-based, where the value zero refers to the first format in the list.

**Current audio format:** The client and server maintain the current audio formats. This is the format in which audio data MUST be encoded when transmitted from the client to the server. The **NewFormat** field of the Format Change PDU or the **InitialFormat** field of the Open PDU indicates the current audio format.

**Audio capture device state:** The audio capture device has two states: **opened** and **not opened**. Initially the state is **not opened**. The server sends an Open PDU to ask the client to open the audio capture device. The client sends an Open Reply PDU to tell the server the result of opening the capture device. If the capture device is opened successfully, the audio input device state becomes **opened**.

**Audio data ready:** The client sends an Incoming Data PDU to tell the server that it is ready to send data. The server maintains the **audio data ready** state to prepare to receive a Data PDU.

**Protocol version:** The client and server store the protocol version negotiated during the initialization sequence.

#### **3.1.2 Timers**

None.

#### 3.1.3 Initialization

Before this protocol begins, the dynamic virtual channel transport MUST be established as specified in section 2.1. The server and client also need to negotiate the protocol version and a common list of audio formats by exchanging Version PDUs and Sound Formats PDUs. Once the protocol version and audio formats list have been exchanged, the server sends an Open PDU to the client to indicate that the server requests to start recording. The client attempts to start recording and returns the result to the server in an Open Reply PDU message.

#### 3.1.4 Higher-Layer Triggered Events

# 3.1.4.1 Recording Audio

When the server attempts to start recording audio, for example the server runs Sound Recorder, the client MUST redirect the audio data. If the initialization sequence has not happened, the server MUST begin the initialization sequence.

Copyright © 2024 Microsoft Corporation Release: April 23, 2024

# 3.1.5 Message Processing Events and Sequencing Rules

The state transition diagram in the following figure summarizes the message sequencing rules for the Remote Desktop Protocol: Audio Input Redirection Virtual Channel Extension. Further details on sending and processing the messages are included in sections 3.2.5 and 3.3.5. Malformed packets that do not meet the specifications outlined in section 2.2, unrecognized packets, and out-of-sequence packets MUST be ignored by the server and the client. There are no time-outs for receiving a reply for any request.

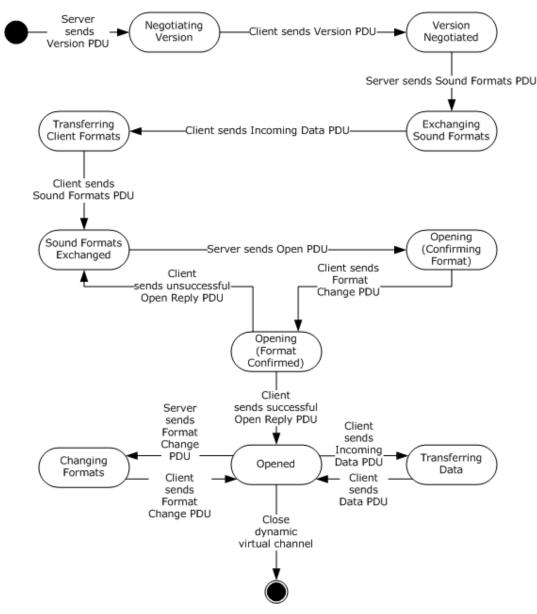


Figure 4: State transition diagram

#### 3.1.5.1 Protocol Initialization

The protocol begins when the server opens the dynamic virtual channel. The first PDU sent is always the Version PDU.

Copyright © 2024 Microsoft Corporation

#### 3.1.5.2 Protocol Termination

The protocol is terminated when the dynamic virtual channel is closed. This can occur at any time during the protocol sequence and not merely on the state transition labeled "Close dynamic virtual channel". The close can be initiated by either the RDP server or the RDP client, but it is normally initiated by the RDP client.

#### 3.1.6 Timer Events

None.

#### 3.1.7 Other Local Events

None.

#### 3.2 Client Details

#### 3.2.1 Abstract Data Model

The abstract data model is specified in section 3.1.1.

#### **3.2.2 Timers**

None.

#### 3.2.3 Initialization

Initialization is specified in section 3.1.3.

# 3.2.4 Higher-Layer Triggered Events

See section 3.1.4 for more information.

#### 3.2.5 Message Processing Events and Sequencing Rules

#### 3.2.5.1 Initialization Sequence

# 3.2.5.1.1 Processing a Version PDU

The structure and fields of the Version PDU are specified in section 2.2.2.1.

The Version PDU MUST be the first PDU received by the client. The client MUST store the protocol version and use this to determine which messages are supported by the server.

#### 3.2.5.1.2 Sending a Version PDU

The structure and fields of the Version PDU are specified in section 2.2.2.1.

The client MUST acknowledge the Version PDU sent by the server by sending its own Version PDU to the server.

# 3.2.5.1.3 Processing a Sound Formats PDU

The structure and fields of the Sound Formats PDU are specified in section 2.2.2.2.

The client uses the audio formats sent by the server when selecting which formats will be used.

#### 3.2.5.1.4 Sending an Incoming Data PDU

The structure and format of the Incoming Data PDU are specified in section 2.2.3.1.

The client MUST send an Incoming Data PDU before responding to the server with a Sound Formats PDU.

# 3.2.5.1.5 Sending a Sound Formats PDU

The structure and fields of the Sound Formats PDU are specified in section 2.2.2.2.

The client MUST respond to the Sound Formats PDU sent by the server by replying with its own Sound Formats PDU. The list of audio formats that the client sends back to the server MUST be a subset of the list sent by the server. Formats that are not in the server's list MUST NOT be included in the client's audio format list.

The list sent by the client establishes the allowed audio formats for the current protocol session. These formats MUST be referenced by the **NewFormat** field of the Format Change PDUs and the **initialFormat** field of the Open PDU. A value of *I* refers to the *I*th format of this list and means that audio data MUST be encoded in the *I*th format in the list.

# 3.2.5.1.6 Processing an Open PDU

The structure and fields of the Open PDU are specified in section 2.2.2.3.

The server sends the Open PDU to indicate that it is ready to start receiving audio data. The Open PDU specifies two audio formats. The first format is specified by the **InitialFormat** field and is an index into the negotiated audio formats list. This format is the audio format that the client MUST use to encode audio data and send to the server. The format is used to encode audio data that can be changed by a Format Change PDU later.

The second format is specified by the **wFormatTag**, **nChannels**, **nSamplesPerSec**, **nAvgBytesPerSec**, **nBlockAlign**, **nBitsPerSample**, **cbSize**, and **ExtraFormatData** fields. These fields specify the format that SHOULD be used to capture data from the actual audio input device.

#### 3.2.5.1.7 Sending a Format Change PDU

The structure and format of the Format Change PDU are specified in section 2.2.4.1.

Client sends Format Change PDU after it receives a Format Change PDU from the server. The **NewFormat** field MUST be set to the same value as the **NewFormat** field in the server's Format Change PDU.

Client also sends Format Change PDU after it receives Open PDU from server. Client sends this Format Change PDU before sending Open Reply PDU, and the **NewFormat** field MUST be set to the same value as the **initialFormat** field in the server's Open PDU.

# 3.2.5.1.8 Sending an Open Reply PDU

The structure and fields of the Open Reply PDU are specified in section 2.2.2.4.

After processing an Open PDU, the client MUST attempt to begin recording from a local audio input device. The client MUST inform the server of the result by sending an appropriate HRESULT code in the **Result** field. An HRESULT code is an error code when its first bit is set to 1. See [MS-ERREF] section 2.1 for a description of HRESULT.

# 3.2.5.2 Data Transfer Sequence

# 3.2.5.2.1 Sending an Incoming Data PDU

The structure and format of the Incoming Data PDU are specified in section 2.2.3.1.

Once the client has captured a packet of audio data to send to the server, the client MUST send an Incoming Data PDU immediately before sending each Data PDU.

# 3.2.5.2.2 Sending a Data PDU

The structure and format of the Data PDU are specified in section 2.2.3.2.

This message MUST be sent immediately after sending an Incoming Data PDU. The client MUST fill the **Data** field with an audio packet encoded using the current audio format.

#### 3.2.5.3 Format Change Sequence

# 3.2.5.3.1 Processing a Format Change PDU

The structure and format of the Format Change PDU are specified in section 2.2.4.1.

The Format Change PDU indicates that the server requires the client to use a different audio format to encode audio data. The client MUST change the current audio format to the value contained in the **NewFormat** field, which is an index into the negotiated audio formats list. The client MUST also confirm the format change by replying with a Format Change PDU. After sending a Format Change PDU, all audio data MUST be encoded using the new format until the server requests another format change.

# 3.2.5.3.2 Sending a Format Change PDU

The structure and format of the Format Change PDU are specified in section 2.2.4.1.

After processing a Format Change PDU, the client MUST confirm the format change by replying with its own Format Change PDU. The **NewFormat** field MUST be set to the new value of the current audio format. After sending a Format Change PDU, all audio data MUST be encoded using the new format, until the server requests another format change. The format change operation MUST always succeed.

#### 3.2.6 Timer Events

None.

#### 3.2.7 Other Local Events

None.

#### 3.3 Server Details

#### 3.3.1 Abstract Data Model

The abstract data model is specified in section 3.1.1.

#### **3.3.2 Timers**

After sending Version PDU, the server MAY use a time-out when waiting for the client's Version PDU. <2>

After sending Sound Formats PDU, the server MAY use a time-out when waiting for the client's Sound Formats PDU.<3>

After sending Open PDU, the server MAY use a time-out when waiting for the client's Open Reply PDU. <4>

# 3.3.3 Initialization

Initialization is specified in section 3.1.3.

#### 3.3.4 Higher-Layer Triggered Events

See section 3.1.4 for more information.

#### 3.3.5 Message Processing Events and Sequencing Rules

#### 3.3.5.1 Initialization Sequence

# 3.3.5.1.1 Sending a Version PDU

The structure and fields of the Version PDU are specified in section 2.2.2.1.

The Version PDU MUST be the first PDU sent by the server.

# 3.3.5.1.2 Processing a Version PDU

The structure and fields of the Version PDU are specified in section 2.2.2.1.

The server MUST store the protocol version sent by the client.

#### 3.3.5.1.3 Sending a Sound Formats PDU

The structure and fields of the Sound Formats PDU are specified in section 2.2.2.2.

The server MUST send a Sound Formats PDU after processing the client's Version PDU. The Sound Formats PDU informs the client of the audio formats that are supported by the server.

# 3.3.5.1.4 Processing an Incoming Data PDU

The structure and format of the Incoming Data PDU are specified in section 2.2.3.1.

The client sends an Incoming Data PDU to inform the server that it is about to respond with its Sound Formats PDU. This PDU is used for diagnostic purposes. An Incoming Data PDU also precedes a Data PDU (see section 3.3.5.2.1).

#### 3.3.5.1.5 Processing a Sound Formats PDU

The structure and fields of the Sound Formats PDU are specified in section 2.2.2.2.

The server MUST store the list of audio formats sent by the client. This list is the final list of formats that can be used during this protocol session.

# 3.3.5.1.6 Sending an Open PDU

The structure and fields of the Open PDU are specified in section 2.2.2.3.

The server sends an Open PDU after the audio format exchange is completed. The fields of the Open PDU MUST be set according to section 3.2.5.1.6.

#### 3.3.5.1.7 Processing a Format Change PDU

The structure and format of the Format Change PDU are specified in section 2.2.4.1.

Before sending the Open Reply PDU and beginning the transmission of audio data, the client sends a Format Change PDU. This PDU confirms the initial format chosen by the server and informs the server that all audio data MUST initially be encoded in the format specified by the **NewFormat** field.

#### 3.3.5.1.8 Processing an Open Reply PDU

The structure and fields of the Open Reply PDU are specified in section 2.2.2.4.

The Open Reply PDU contains the result of the client's attempt to open the audio capture device. If the **Result** field is a success code, the client will begin sending audio data. If the **Result** field is an error code, the client MUST not send audio data. If the **Result** field is an error code, then the server MAY send an additional Open PDU.

#### 3.3.5.2 Data Transfer Sequence

# 3.3.5.2.1 Processing an Incoming Data PDU

The structure and format of the Incoming Data PDU are specified in section 2.2.3.1.

The Incoming Data PDU indicates that the client is about to send a packet of audio data. The server uses this information for diagnostic purposes. An Incoming Data PDU also precedes a Sound Formats PDU (see section 3.3.5.1.4).

# 3.3.5.2.2 Processing a Data PDU

The structure and format of the Data PDU are specified in section 2.2.3.2.

After receiving a Data PDU, the server decodes the audio data according to the current audio format. The decoded audio is then provided to server-side applications that are recording audio.

#### 3.3.5.3 Format Change Sequence

#### 3.3.5.3.1 Sending a Format Change PDU

The structure and format of the Format Change PDU are specified in section 2.2.4.1.

When the server determines that a new format is necessary, it MUST choose one from the list of audio formats negotiated in the initialization sequence. The server MUST set the **NewFormat** field of the Format Change PDU to the index into the list of the new audio formats.

The server MUST continue to decode any audio data that arrives using the old audio format until it receives the confirmation Format Change PDU from the client.

If the originally selected format was an AAC format, then the version advertised by the server and client in the Version PDU (section 2.2.2.1) affects the usage of the Format Change PDU:

- If the client advertised support for version 0x00000001 in the Version PDU (section 2.2.2.1), the server SHOULD NOT send a Format Change PDU.
- If both the client and server advertised support for version 0x00000002 or greater, the server SHOULD send the Format Change PDU to request that the client use a different AAC format if changes in network conditions require using an AAC codec with different parameters.

# 3.3.5.3.2 Processing a Format Change PDU

The structure and format of the Format Change PDU are specified in section 2.2.4.1.

The client sends a Format Change PDU to confirm the format change. After receiving acknowledgment, server MUST set **Current audio format** as **NewFormat**. From this point, all audio data sent by the client MUST be encoded using the new audio format. The server MUST decode all audio packets that arrive after this PDU according to the new audio format.

# 3.3.6 Termination

Termination is specified in section 3.1.5.2.

#### 3.3.7 Timer Events

None.

#### 3.3.8 Other Local Events

None.

# 4 Protocol Examples

# 4.1 Annotated Initialization Sequence

The following is an annotated dump of an initialization sequence, as described in section 1.3.1.

#### 4.1.1 Server Version PDU

The following is an annotated dump of a Version PDU.

```
00000000 01 01 00 00 00
01 -> MSG SNDIN PDU HEADER:: MessageId = MSG SNDIN VERSION (1)
01 00 00 00 -> MSG SNDIN VERSION::Version = 1
```

# 4.1.2 Client Version PDU

The following is an annotated dump of a Version PDU.

```
00000000 01 01 00 00 00
01 -> MSG SNDIN PDU HEADER::MessageId = MSG SNDIN VERSION (1)
01 00 00 00 -> MSG SNDIN VERSION::Version = 1
```

#### 4.1.3 Server Sound Formats PDU

The following is an annotated dump of a Sound Formats PDU.

```
00000000 02 15 00 00 00 00 00 80 01 00 02 00 44 ac 00
00000010 00 10 b1 02 00 04 00 10 00 00 00 02 00 02 00 44
00000020 ac 00 00 47 ad 00 00 08 04 00 20 00 f4 07 07
00000030 00 00 01 00 00 02 00 ff 00 00 00 00 c0 00 40
00000040 00 f0 00 00 00 cc 01 30 ff 88 01 18 ff 11 00 02
00000050 00 44 ac 00 00 db ac 00 00 00 08 04 00 02 00 f9
00000060 07 02 00 02 00 22 56 00 00 27 57 00 00 00 04 04
00000070 00 20 00 f4 03 07 00 00 01 00 00 02 00 ff 00
00000080 00 00 00 c0 00 40 00 f0 00 00 0c 01 30 ff 88
00000090 01 18 ff 11 00 02 00 22 56 00 00 b9 56 00 00 00
000000a0 04 04 00 02 00 f9 03 02 00 01 00 44 ac 00 00 a3
000000b0 56 00 00 00 04 04 00 20 00 f4 07 07 00 00 01 00
000000c0 00 00 02 00 ff 00 00 00 c0 00 40 00 f0 00 00
000000d0 00 cc 01 30 ff 88 01 18 ff 11 00 01 00 44 ac 00
000000e0 00 6d 56 00 00 00 04 04 00 02 00 f9 07 02 00 02
000000f0 00 11 2b 00 00 19 2c 00 00 00 02 04 00 20 00 f4
00000100 01 07 00 00 01 00 00 00 02 00 ff 00 00 00 00 c0
00000110 00 40 00 f0 00 00 00 cc 01 30 ff 88 01 18 ff 11
00000120 00 02 00 11 2b 00 00 a9 2b 00 00 00 02 04 00 02
00000130 00 f9 01 02 00 01 00 22 56 00 00 93 2b 00 00 00
00000140 02 04 00 20 00 f4 03 07 00 00 01 00 00 00 02 00
00000150 ff 00 00 00 00 c0 00 40 00 f0 00 00 cc 01 30
00000160 ff 88 01 18 ff 11 00 01 00 22 56 00 00 5c 2b 00
00000170 00 00 02 04 00 02 00 f9 03 31 00 01 00 44 ac 00
00000180 00 fd 22 00 00 41 00 00 00 02 00 40 01 02 00 02
00000190 00 40 1f 00 00 00 20 00 00 00 02 04 00 20 00 f4
000001a0 01 07 00 00 01 00 00 02 00 ff 00 00 00 00 c0
000001b0 00 40 00 f0 00 00 00 cc 01 30 ff 88 01 18 ff 11
000001c0 00 02 00 40 1f 00 00 ae 1f 00 00 00 02 04 00 02
000001d0 00 f9 01 02 00 01 00 11 2b 00 00 0c 16 00 00 00
000001e0 01 04 00 20 00 f4 01 07 00 00 01 00 00 00 02 00
000001f0 ff 00 00 00 00 c0 00 40 00 f0 00 00 00 cc 01 30
```

```
00000200 ff 88 01 18 ff 11 00 01 00 11 2b 00 00 d4 15 00
00000210 00 00 01 04 00 02 00 f9 01 31 00 01 00 22 56 00
00000220 00 7e 11 00 00 41 00 00 00 02 00 40 01 02 00 01
00000230 00 40 1f 00 00 00 10 00 00 01 04 00 20 00 f4
00000240 01 07 00 00 01 00 00 00 02 00 ff 00 00 00 00 c0
00000250 00 40 00 f0 00 00 00 cc 01 30 ff 88 01 18 ff 11
00000260 00 01 00 40 1f 00 00 d7 0f 00 00 01 04 00 02
00000270 00 f9 01 31 00 01 00 11 2b 00 00 bf 08 00 00 41
00000280 00 00 00 02 00 40 01 31 00 01 00 40 1f 00 00 59
00000290 06 00 00 41 00 00 00 02 00 40 01
02 -> MSG SNDIN PDU HEADER::Version = MSG SNDIN FORMATS (2)
15 00 00 00 -> MSG SNDIN FORMATS::NumFormats = 0x15 = 21
00 00 00 80 -> MSG SNDIN FORMATS::cbSizeFormatsPacket = 0x80000000 = 2147483648 bytes
01 00 02 00 44 ac \overline{0}0 00 \overline{1}0 b1 02 00 04 00 10 00 00 -> AUDIO FORMAT
   01 00 -> AUDIO FORMAT::wFormatTag = 0x1 = 1
   02 00 -> AUDIO FORMAT::nChannels = 0x2 = 2
   44 ac 00 00 -> AUDIO FORMAT::nSamplesPerSecond = 0xac44 = 44100
   10 b1 02 00 -> AUDIO FORMAT::nAvgBytesPerSecond = 0x2b110 = 176400
   04 00 -> AUDIO FORMAT::nBlockAlign = 0x4 = 4
   10 00 -> AUDIO FORMAT::wBitsPerSample = 0x10 = 16
   00 00 -> AUDIO FORMAT::cbSize = 0x0 = 0
02 00 02 00 44 ac 00 00 47 ad 00 00 08 04 00 20 00 f4 07 07 00 00 01 00 00
02 00 ff 00 00 00 00 c0 00 40 00 f0 00 00 cc 01 30 ff 88 01 18 ff ->
AUDIO FORMAT
   02 00 -> AUDIO FORMAT::wFormatTag = WAVE FORMAT ADPCM (2)
   02 00 -> AUDIO FORMAT::nChannels = 0x2 = 2
   44 ac 00 00 -> AUDIO FORMAT::nSamplesPerSecond = 0xac44 = 44100
   47 ad 00 00 -> AUDIO FORMAT::nAvgBytesPerSecond = 0xad47 = 44359
   00 08 -> AUDIO FORMAT::nBlockAlign = 0x800 = 2048
   04 00 -> AUDIO FORMAT::wBitsPerSample = 0x4 = 4
   20 00 -> AUDIO_FORMAT::cbSize = 0x20 = 32 f4 07 07 00 00 01 00 00 00 02 00 ff 00 00 00 00 00 40 00 f0 00 00 00 cc
01 30 ff 88 01 18 ff -> data
11 00 02 00 44 ac 00 00 db ac 00 00 08 04 00 02 00 f9 07 -> AUDIO FORMAT
   11 00 -> AUDIO FORMAT::wFormatTag = WAVE FORMAT DVI ADPCM (17)
   02 00 -> AUDIO FORMAT::nChannels = 0x2 = 2
   44 ac 00 00 -> AUDIO FORMAT::nSamplesPerSecond = 0xac44 = 44100
   db ac 00 00 -> AUDIO FORMAT::nAvgBytesPerSecond = 0xacdb = 44251
   00 08 -> AUDIO FORMAT::nBlockAlign = 0x800 = 2048
   04 00 -> AUDIO_FORMAT::wBitsPerSample = 0x4 = 4
   02 00 \rightarrow AUDIO FORMAT::cbSize = 0x2 = 2
   f9 07 -> data
02 00 02 00 22 56 00 00 27 57 00 00 00 04 04 00 20 00 f4 03 07 00 00 01 00 00 00
02 00 ff 00 00 00 00 c0 00 40 00 f0 00 00 cc 01 30 ff 88 01 18 ff ->
AUDIO FORMAT
   02 00 -> AUDIO FORMAT::wFormatTag = WAVE FORMAT ADPCM (2)
   02 00 -> AUDIO FORMAT::nChannels = 0x2 = 2
   22 56 00 00 -> AUDIO FORMAT::nSamplesPerSecond = 0x5622 = 22050
   27 57 00 00 -> AUDIO FORMAT::nAvgBytesPerSecond = 0x5727 = 22311
   00 04 -> AUDIO FORMAT::nBlockAlign = 0x400 = 1024
   04 00 -> AUDIO FORMAT::wBitsPerSample = 0x4 = 4
   20 00 -> AUDIO FORMAT::cbSize = 0x20 = 32
   f4 03 07 00 00 01 00 00 00 02 00 ff 00 00 00 c0 00 40 00 f0 00 00 cc
01 30 ff 88 01 18 ff -> data
11 00 02 00 22 56 00 00 b9 56 00 00 00 04 04 00 02 00 f9 03 -> AUDIO FORMAT
   11 00 -> AUDIO FORMAT::wFormatTag = WAVE FORMAT DVI ADPCM (17)
   02 00 -> AUDIO FORMAT::nChannels = 0x2 = 2
   22 56 00 00 -> AUDIO FORMAT::nSamplesPerSecond = 0x5622 = 22050
   b9 56 00 00 -> AUDIO FORMAT::nAvgBytesPerSecond = 0x56b9 = 22201
   00 04 -> AUDIO FORMAT::nBlockAlign = 0x400 = 1024
   04 00 -> AUDIO FORMAT::wBitsPerSample = 0x4 = 4
   02 00 -> AUDIO FORMAT::cbSize = 0x2 = 2
   f9 03 -> data
```

```
02 00 01 00 44 ac 00 00 a3 56 00 00 00 04 04 00 20 00 f4 07 07 00 00 01 00 00 00
02 00 ff 00 00 00 00 c0 00 40 00 f0 00 00 cc 01 30 ff 88 01 18 ff ->
AUDIO FORMAT
   02 00 -> AUDIO FORMAT::wFormatTag = WAVE FORMAT ADPCM (2)
   01 00 -> AUDIO FORMAT::nChannels = 0x1 = 1
   44 ac 00 00 -> AUDIO FORMAT::nSamplesPerSecond = 0xac44 = 44100
   a3 56 00 00 -> AUDIO FORMAT::nAvqBytesPerSecond = 0x56a3 = 22179
   00 04 -> AUDIO FORMAT::nBlockAlign = 0x400 = 1024
   04 00 -> AUDIO FORMAT::wBitsPerSample = 0x4 = 4
   20 00 -> AUDIO FORMAT::cbSize = 0x20 = 32
   f4 07 07 00 00 01 00 00 00 02 00 ff 00 00 00 00 c0 00 40 00 f0 00 00 cc
01 30 ff 88 01 18 ff -> data
11 00 01 00 44 ac 00 00 6d 56 00 00 00 04 04 00 02 00 f9 07 -> AUDIO FORMAT
   11 00 -> AUDIO FORMAT::wFormatTag = WAVE FORMAT DVI ADPCM (17)
   01 00 -> AUDIO FORMAT::nChannels = 0x1 = 1
   44 ac 00 00 -> AUDIO FORMAT::nSamplesPerSecond = 0xac44 = 44100
   6d 56 00 00 -> AUDIO FORMAT::nAvgBytesPerSecond = 0x566d = 22125
   00 04 -> AUDIO FORMAT::nBlockAlign = 0x400 = 1024
   04 00 -> AUDIO FORMAT::wBitsPerSample = 0x4 = 4
   02 00 -> AUDIO FORMAT::cbSize = 0x2 = 2
   f9 07 -> data
02 00 02 00 11 2b 00 00 19 2c 00 00 00 02 04 00 20 00 f4 01 07 00 00 01 00 00 00
02 00 ff 00 00 00 00 c0 00 40 00 f0 00 00 cc 01 30 ff 88 01 18 ff ->
AUDIO FORMAT
   02 00 -> AUDIO FORMAT::wFormatTag = WAVE FORMAT ADPCM (2)
   02 00 -> AUDIO FORMAT::nChannels = 0x2 = 2
   11 2b 00 00 -> AUDIO FORMAT::nSamplesPerSecond = 0x2b11 = 11025
   19 2c 00 00 -> AUDIO FORMAT::nAvgBytesPerSecond = 0x2c19 = 11289
   00 02 -> AUDIO FORMAT::nBlockAlign = 0x200 = 512
   04 00 -> AUDIO FORMAT::wBitsPerSample = 0x4 = 4
   20 00 -> AUDIO_FORMAT::cbSize = 0x20 = 32 f4 01 07 00 00 01 00 00 00 02 00 ff 00 00 00 00 00 40 00 f0 00 00 00 cc
01 30 ff 88 01 18 ff -> data
11 00 02 00 11 2b 00 00 a9 2b 00 00 00 02 04 00 02 00 f9 01 -> AUDIO FORMAT
   11 00 -> AUDIO FORMAT::wFormatTag = WAVE FORMAT DVI ADPCM (17)
   02 00 -> AUDIO FORMAT::nChannels = 0x2 = 2
   11 2b 00 00 -> AUDIO FORMAT::nSamplesPerSecond = 0x2b11 = 11025
   a9 2b 00 00 -> AUDIO FORMAT::nAvgBytesPerSecond = 0x2ba9 = 11177
   00 02 -> AUDIO FORMAT::nBlockAlign = 0x200 = 512
   04 00 -> AUDIO_FORMAT::wBitsPerSample = 0x4 = 4
   02 00 \rightarrow AUDIO FORMAT::cbSize = 0x2 = 2
   f9 01 -> data
02 00 01 00 22 56 00 00 93 2b 00 00 00 02 04 00 20 00 f4 03 07 00 00 01 00 00 00
02 00 ff 00 00 00 00 c0 00 40 00 f0 00 00 c0 01 30 ff 88 01 18 ff -> AUDIO FORMAT
   02 00 -> AUDIO FORMAT::wFormatTag = WAVE FORMAT ADPCM (2)
   01 00 -> AUDIO_FORMAT::nChannels = 0x1 = 1
   22 56 00 00 -> AUDIO FORMAT::nSamplesPerSecond = 0x5622 = 22050
   93 2b 00 00 -> AUDIO FORMAT::nAvgBytesPerSecond = 0x2b93 = 11155
   00 02 -> AUDIO FORMAT::nBlockAlign = 0x200 = 512
   04 00 -> AUDIO FORMAT::wBitsPerSample = 0x4 = 4
   20 00 -> AUDIO FORMAT::cbSize = 0x20 = 32
   f4 03 07 00 00 01 00 00 00 02 00 ff 00 00 00 00 c0 00 40 00 f0 00 00 cc
01 30 ff 88 01 18 ff \rightarrow data
11 00 01 00 22 56 00 00 5c 2b 00 00 00 02 04 00 02 00 f9 03 -> AUDIO FORMAT
   11 00 -> AUDIO FORMAT::wFormatTag = WAVE FORMAT DVI ADPCM (17)
   01 00 -> AUDIO FORMAT::nChannels = 0x1 = 1
   22 56 00 00 \rightarrow AUDIO FORMAT::nSamplesPerSecond = 0x5622 = 22050
   5c 2b 00 00 -> AUDIO FORMAT::nAvgBytesPerSecond = 0x2b5c = 11100
   00 02 -> AUDIO FORMAT::nBlockAlign = 0x200 = 512
   04 00 -> AUDIO FORMAT::wBitsPerSample = 0x4 = 4
   02 00 -> AUDIO FORMAT::cbSize = 0x2 = 2
   f9 03 -> data
```

```
31 00 01 00 44 ac 00 00 fd 22 00 00 41 00 00 00 02 00 40 01 -> AUDIO FORMAT
   31 00 -> AUDIO FORMAT::wFormatTag = WAVE FORMAT GSM610 (49)
   01 00 -> AUDIO FORMAT::nChannels = 0x1 = 1
   44 ac 00 00 -> AUDIO FORMAT::nSamplesPerSecond = 0xac44 = 44100
   fd 22 00 00 -> AUDIO FORMAT::nAvgBytesPerSecond = 0x22fd = 8957
   41 00 -> AUDIO FORMAT::nBlockAlign = 0x41 = 65
   00 00 -> AUDIO FORMAT::wBitsPerSample = 0x0 = 0
   02 00 -> AUDIO FORMAT::cbSize = 0x2 = 2
   40 01 -> data
02 00 02 00 40 1f 00 00 00 20 00 00 02 04 00 20 00 f4 01 07 00 00 01 00 00
02 00 ff 00 00 00 00 c0 00 40 00 f0 00 00 cc 01 30 ff 88 01 18 ff -> AUDIO FORMAT
   02 00 -> AUDIO FORMAT::wFormatTag = WAVE FORMAT ADPCM (2)
   02 00 -> AUDIO FORMAT::nChannels = 0x2 = 2
   40 1f 00 00 -> AUDIO FORMAT::nSamplesPerSecond = 0x1f40 = 8000
   00 20 00 00 -> AUDIO FORMAT::nAvgBytesPerSecond = 0x2000 = 8192
   00 02 -> AUDIO FORMAT::nBlockAlign = 0x200 = 512
   04 00 -> AUDIO FORMAT::wBitsPerSample = 0x4 = 4
   20 00 -> AUDIO_FORMAT::cbSize = 0x20 = 32
   f4 01 07 00 00 01 00 00 00 02 00 ff 00 00 00 00 c0 00 40 00 f0 00 00 cc
01 30 ff 88 01 18 ff -> data
11 00 02 00 40 1f 00 00 ae 1f 00 00 00 02 04 00 02 00 f9 01 \rightarrow AUDIO FORMAT
   11 00 -> AUDIO FORMAT::wFormatTag = WAVE_FORMAT_DVI_ADPCM (17)
   02 00 -> AUDIO FORMAT::nChannels = 0x2 = 2
   40 1f 00 00 -> AUDIO FORMAT::nSamplesPerSecond = 0x1f40 = 8000
   ae 1f 00 00 -> AUDIO FORMAT::nAvgBytesPerSecond = 0x1fae = 8110
   00 02 -> AUDIO FORMAT::nBlockAlign = 0x200 = 512
   04 00 -> AUDIO FORMAT::wBitsPerSample = 0x4 = 4
   02 00 -> AUDIO FORMAT::cbSize = 0x2 = 2
   f9 01 -> data
02 00 01 00 11 2b 00 00 0c 16 00 00 00 01 04 00 20 00 f4 01 07 00 00 01 00 00 00
02 00 ff 00 00 00 00 c0 00 40 00 f0 00 00 cc 01 30 ff 88 01 18 ff -> AUDIO FORMAT
   02 00 -> AUDIO FORMAT::wFormatTag = WAVE_FORMAT_ADPCM (2)
   01 00 -> AUDIO FORMAT::nChannels = 0x1 = 1
   11 2b 00 00 -> AUDIO_FORMAT::nSamplesPerSecond = 0x2b11 = 11025
   Oc 16 00 00 -> AUDIO FORMAT::nAvgBytesPerSecond = 0x160c = 5644
   00 01 -> AUDIO FORMAT::nBlockAlign = 0x100 = 256
   04 00 -> AUDIO FORMAT::wBitsPerSample = 0x4 = 4
   20 00 -> AUDIO_FORMAT::cbSize = 0x20 = 32
f4 01 07 00 00 01 00 00 00 02 00 ff 00 00 00 00 00 40 00 f0 00 00 00 cc
01 30 ff 88 01 18 ff -> data
11 00 01 00 11 2b 00 00 d4 15 00 00 00 01 04 00 02 00 f9 01 -> AUDIO FORMAT
   11 00 -> AUDIO_FORMAT::wFormatTag = WAVE_FORMAT_DVI_ADPCM (17)
   01 00 -> AUDIO FORMAT::nChannels = 0x1 = 1
   11 2b 00 00 -> AUDIO_FORMAT::nSamplesPerSecond = 0x2b11 = 11025 d4 15 00 00 -> AUDIO_FORMAT::nAvgBytesPerSecond = 0x15d4 = 5588
   00 01 -> AUDIO FORMAT::nBlockAlign = 0x100 = 256
   04 00 -> AUDIO_FORMAT::wBitsPerSample = 0x4 = 4
   02 00 -> AUDIO FORMAT::cbSize = 0x2 = 2
   f9 01 -> data
31 00 01 00 22 56 00 00 7e 11 00 00 41 00 00 00 02 00 40 01 -> AUDIO FORMAT
   31 00 -> AUDIO_FORMAT::wFormatTag = WAVE_FORMAT_GSM610 (49)
   01 00 -> AUDIO FORMAT::nChannels = 0x1 = 1
   22 56 00 00 -> AUDIO_FORMAT::nSamplesPerSecond = 0x5622 = 22050
   7e 11 00 00 -> AUDIO FORMAT::nAvgBytesPerSecond = 0x117e = 4478
   41 00 -> AUDIO FORMAT::nBlockAlign = 0x41 = 65
   00 00 -> AUDIO FORMAT::wBitsPerSample = 0x0 = 0
   02 00 -> AUDIO FORMAT::cbSize = 0x2 = 2
   40 01 -> data
02 00 01 00 40 1f 00 00 00 10 00 00 01 04 00 20 00 f4 01 07 00 00 01 00 00 00
02 00 ff 00 00 00 00 c0 00 40 00 f0 00 00 cc 01 30 ff 88 01 18 ff -> AUDIO FORMAT
   02 00 -> AUDIO FORMAT::wFormatTag = WAVE FORMAT ADPCM (2)
   01 00 -> AUDIO_FORMAT::nChannels = 0x1 = 1
   40 1f 00 00 -> AUDIO FORMAT::nSamplesPerSecond = 0x1f40 = 8000
```

```
00 10 00 00 -> AUDIO FORMAT::nAvgBytesPerSecond = 0x1000 = 4096
   00 01 -> AUDIO FORMAT::nBlockAlign = 0x100 = 256
   04 00 -> AUDIO FORMAT::wBitsPerSample = 0x4 = 4
   20 00 -> AUDIO FORMAT::cbSize = 0x20 = 32
   f4 01 07 00 00 01 00 00 00 02 00 ff 00 00 00 00 c0 00 40 00 f0 00 00 cc
01 30 ff 88 01 18 ff -> data
11 00 01 00 40 1f 00 00 d7 0f 00 00 01 04 00 02 00 f9 01 -> AUDIO FORMAT
   11 00 -> AUDIO FORMAT::wFormatTag = WAVE FORMAT DVI ADPCM (17)
   01 00 -> AUDIO FORMAT::nChannels = 0x1 = 1
   40 1f 00 00 -> AUDIO FORMAT::nSamplesPerSecond = 0x1f40 = 8000
   d7 Of 00 00 -> AUDIO FORMAT::nAvgBytesPerSecond = 0xfd7 = 4055
   00 01 -> AUDIO FORMAT::nBlockAlign = 0x100 = 256
   04 00 \rightarrow AUDIO FORMAT::wBitsPerSample = 0x4 = 4
   02 00 -> AUDIO FORMAT::cbSize = 0x2 = 2
   f9 01 -> data
31 00 01 00 11 2b 00 00 bf 08 00 00 41 00 00 00 02 00 40 01 -> AUDIO FORMAT
   31 00 -> AUDIO_FORMAT::wFormatTag = WAVE_FORMAT_GSM610 (49)
   01 00 -> AUDIO FORMAT::nChannels = 0x1 = 1
   11 2b 00 00 -> AUDIO FORMAT::nSamplesPerSecond = 0x2b11 = 11025
   bf 08 00 00 -> AUDIO FORMAT::nAvgBytesPerSecond = 0x8bf = 2239
   41 00 -> AUDIO_FORMAT::nBlockAlign = 0x41 = 65
   00 00 -> AUDIO FORMAT::wBitsPerSample = 0x0 = 0
   02 00 -> AUDIO FORMAT::cbSize = 0x2 = 2
   40 01 -> data
31 00 01 00 40 1f 00 00 59 06 00 00 41 00 00 00 02 00 40 01 -> AUDIO FORMAT
   31 00 -> AUDIO FORMAT::wFormatTag = WAVE FORMAT GSM610 (49)
   01 00 -> AUDIO FORMAT::nChannels = 0x1 = 1
   40 1f 00 00 -> AUDIO FORMAT::nSamplesPerSecond = 0x1f40 = 8000
   59 06 00 00 -> AUDIO FORMAT::nAvgBytesPerSecond = 0x659 = 1625
   41 00 -> AUDIO FORMAT::nBlockAlign = 0x41 = 65
   00 00 -> AUDIO FORMAT::wBitsPerSample = 0x0 = 0
   02 00 -> AUDIO FORMAT::cbSize = 0x2 = 2
   40 01 -> data
```

## 4.1.4 Incoming Data PDU

The following is an annotated dump of an Incoming Data PDU.

```
00000000 05
05 -> MSG SNDIN PDU HEADER::Version = MSG SNDIN DATA INCOMING (5)
```

#### 4.1.5 Client Sound Formats PDU

The following is an annotated dump of a Sound Formats PDU.

```
000000d0 00 cc 01 30 ff 88 01 18 ff 11 00 01 00 44 ac 00
000000e0 00 6d 56 00 00 00 04 04 00 02 00 f9 07 02 00 02
000000f0 00 11 2b 00 00 19 2c 00 00 00 02 04 00 20 00 f4
00000100 01 07 00 00 01 00 00 00 02 00 ff 00 00 00 00 c0
00000110 00 40 00 f0 00 00 00 cc 01 30 ff 88 01 18 ff 11
00000120 00 02 00 11 2b 00 00 a9 2b 00 00 00 02 04 00 02
00000130 00 f9 01 02 00 01 00 22 56 00 00 93 2b 00 00 00
00000140 02 04 00 20 00 f4 03 07 00 00 01 00 00 00 02 00
00000150 ff 00 00 00 00 c0 00 40 00 f0 00 00 00 cc 01 30
00000160 ff 88 01 18 ff 11 00 01 00 22 56 00 00 5c 2b 00
00000170 00 00 02 04 00 02 00 f9 03 31 00 01 00 44 ac 00
00000180 00 fd 22 00 00 41 00 00 00 02 00 40 01 02 00 02
00000190 00 40 1f 00 00 00 20 00 00 00 02 04 00 20 00 f4
000001a0 01 07 00 00 01 00 00 02 00 ff 00 00 00 00 c0
000001b0 00 40 00 f0 00 00 00 cc 01 30 ff 88 01 18 ff 11
000001c0 00 02 00 40 1f 00 00 ae 1f 00 00 00 02 04 00 02
000001d0 00 f9 01 02 00 01 00 11 2b 00 00 0c 16 00 00 00
000001e0 01 04 00 20 00 f4 01 07 00 00 01 00 00 00 02 00
000001f0 ff 00 00 00 00 c0 00 40 00 f0 00 00 00 cc 01 30
00000200 ff 88 01 18 ff 11 00 01 00 11 2b 00 00 d4 15 00
00000210 00 00 01 04 00 02 00 f9 01 31 00 01 00 22 56 00
00000220 00 7e 11 00 00 41 00 00 00 02 00 40 01 02 00 01
00000230 00 40 1f 00 00 00 10 00 00 01 04 00 20 00 f4
00000240 01 07 00 00 01 00 00 00 02 00 ff 00 00 00 00 c0
00000250 00 40 00 f0 00 00 00 cc 01 30 ff 88 01 18 ff 11
00000260 00 01 00 40 1f 00 00 d7 0f 00 00 00 01 04 00 02
00000270 00 f9 01 31 00 01 00 11 2b 00 00 bf 08 00 00 41
00000280 00 00 00 02 00 40 01 31 00 01 00 40 1f 00 00 59
00000290 06 00 00 41 00 00 00 02 00 40 01 00 00 00 00
02 -> MSG SNDIN PDU HEADER:: Version = MSG SNDIN FORMATS (2)
15 00 00 00 -> MSG SNDIN FORMATS::NumFormats = 0x15 = 21
9b 02 00 00 -> MSG_SNDIN_FORMATS::cbSizeFormatsPacket = 0x29b = 667 bytes
01 00 02 00 44 ac \overline{0}0 00 \overline{1}0 b1 02 00 04 00 10 00 00 00 -> AUDIO FORMAT
   01 00 \rightarrow AUDIO FORMAT::wFormatTag = 0x1 = 1
   02 00 -> AUDIO FORMAT::nChannels = 0x2 = 2
   44 ac 00 00 -> AUDIO FORMAT::nSamplesPerSecond = 0xac44 = 44100
   10 b1 02 00 -> AUDIO FORMAT::nAvgBytesPerSecond = 0x2b110 = 176400
   04 00 -> AUDIO FORMAT::nBlockAlign = 0x4 = 4
  10 00 -> AUDIO_FORMAT::wBitsPerSample = 0x10 = 16 00 00 -> AUDIO_FORMAT::cbSize = 0x0 = 0
02 00 02 00 44 ac 00 00 47 ad 00 00 00 08 04 00 20 00 f4 07 07 00 00 01 00 00 00 \phantom{0}
02 00 ff 00 00 00 00 c0 00 40 00 f0 00 00 cc 01 30 ff 88 01 18 ff ->
AUDIO FORMAT
   02 00 -> AUDIO FORMAT::wFormatTag = WAVE FORMAT ADPCM (2)
   02 00 -> AUDIO_FORMAT::nChannels = 0x2 = 2
   44 ac 00 00 -> AUDIO FORMAT::nSamplesPerSecond = 0xac44 = 44100
   47 ad 00 00 -> AUDIO FORMAT::nAvgBytesPerSecond = 0xad47 = 44359
   00 08 -> AUDIO FORMAT::nBlockAlign = 0x800 = 2048
   04 00 -> AUDIO FORMAT::wBitsPerSample = 0x4 = 4
   20 00 -> AUDIO FORMAT::cbSize = 0x20 = 32
   f4 07 07 00 00 01 00 00 00 02 00 ff 00 00 00 00 c0 00 40 00 f0 00 00 cc
01 30 ff 88 01 18 ff -> data
11 00 02 00 44 ac 00 00 db ac 00 00 00 08 04 00 02 00 f9 07 -> AUDIO FORMAT
   11 00 -> AUDIO FORMAT::wFormatTag = WAVE FORMAT DVI ADPCM (17)
   02 00 -> AUDIO FORMAT::nChannels = 0x2 = 2
   44 ac 00 00 -> AUDIO FORMAT::nSamplesPerSecond = 0xac44 = 44100
   db ac 00 00 -> AUDIO FORMAT::nAvqBytesPerSecond = 0xacdb = 44251
   00 08 -> AUDIO FORMAT::nBlockAlign = 0x800 = 2048
   04 00 -> AUDIO FORMAT::wBitsPerSample = 0x4 = 4
   02 00 -> AUDIO FORMAT::cbSize = 0x2 = 2
   f9 07 -> data
```

```
02 00 02 00 22 56 00 00 27 57 00 00 00 04 04 00 20 00 f4 03 07 00 00 01 00 00 00
02 00 ff 00 00 00 00 c0 00 40 00 f0 00 00 cc 01 30 ff 88 01 18 ff
-> AUDIO FORMAT
   02 00 -> AUDIO FORMAT::wFormatTag = WAVE FORMAT ADPCM (2)
   02 00 -> AUDIO FORMAT::nChannels = 0x2 = 2
   22 56 00 00 -> AUDIO FORMAT::nSamplesPerSecond = 0x5622 = 22050
   27 57 00 00 -> AUDIO FORMAT::nAvgBytesPerSecond = 0x5727 = 22311
   00 04 -> AUDIO FORMAT::nBlockAlign = 0x400 = 1024
   04 00 -> AUDIO FORMAT::wBitsPerSample = 0x4 = 4
   20 00 -> AUDIO FORMAT::cbSize = 0x20 = 32
   f4 03 07 00 00 01 00 00 00 02 00 ff 00 00 00 00 c0 00 40 00 f0 00 00 cc
01 30 ff 88 01 18 ff -> data
11 00 02 00 22 56 00 00 b9 56 00 00 00 04 04 00 02 00 f9 03 -> AUDIO FORMAT
   11 00 -> AUDIO FORMAT::wFormatTag = WAVE FORMAT DVI ADPCM (17)
   02 00 -> AUDIO FORMAT::nChannels = 0x2 = 2
   22 56 00 00 \rightarrow AUDIO FORMAT::nSamplesPerSecond = 0x5622 = 22050
   b9 56 00 00 -> AUDIO FORMAT::nAvgBytesPerSecond = 0x56b9 = 22201
   00 04 \rightarrow AUDIO FORMAT::nBlockAlign = 0x400 = 1024
   04 00 -> AUDIO FORMAT::wBitsPerSample = 0x4 = 4
   02 00 \rightarrow AUDIO FORMAT::cbSize = 0x2 = 2
   f9 03 -> data
02 00 01 00 44 ac 00 00 a3 56 00 00 00 04 04 00 20 00 f4 07 07 00 00 01 00 00 00 00 \frac{1}{2}
02 00 ff 00 00 00 00 c0 00 40 00 f0 00 00 cc 01 30 ff 88 01 18 ff ->
AUDIO FORMAT
   02 00 -> AUDIO FORMAT::wFormatTag = WAVE FORMAT ADPCM (2)
   01 00 -> AUDIO FORMAT::nChannels = 0x1 = 1
   44 ac 00 00 -> AUDIO FORMAT::nSamplesPerSecond = 0xac44 = 44100
   a3 56 00 00 -> AUDIO FORMAT::nAvgBytesPerSecond = 0x56a3 = 22179
   00 04 -> AUDIO FORMAT::nBlockAlign = 0x400 = 1024
   04 00 -> AUDIO FORMAT::wBitsPerSample = 0x4 = 4
   20 00 -> AUDIO_FORMAT::cbSize = 0x20 = 32
   f4 07 07 00 00 01 00 00 02 00 ff 00 00 00 00 c0 00 40 00 f0 00 00 cc
01 30 ff 88 01 18 ff -> data
11 00 01 00 44 ac 00 00 6d 56 00 00 00 04 04 00 02 00 f9 07 \rightarrow AUDIO FORMAT
   11 00 -> AUDIO FORMAT::wFormatTag = WAVE FORMAT DVI ADPCM (17)
   01 00 -> AUDIO FORMAT::nChannels = 0x1 = 1
   44 ac 00 00 -> AUDIO FORMAT::nSamplesPerSecond = 0xac44 = 44100
   6d 56 00 00 -> AUDIO FORMAT::nAvgBytesPerSecond = 0x566d = 22125
   00 04 \rightarrow AUDIO_FORMAT::nBlockAlign = 0x400 = 1024
   04 00 -> AUDIO FORMAT::wBitsPerSample = 0x4 = 4
   02 00 -> AUDIO_FORMAT::cbSize = 0x2 = 2
   f9 07 -> data
02\ 00\ 02\ 00\ 11\ 2b\ 00\ 00\ 19\ 2c\ 00\ 00\ 00\ 02\ 04\ 00\ 20\ 00\ f4\ 01\ 07\ 00\ 00\ 01\ 00\ 00\ 00
02 00 ff 00 00 00 00 c0 00 40 00 f0 00 00 cc 01 30 ff 88 01 18 ff ->
AUDIO FORMAT
   02 00 -> AUDIO FORMAT::wFormatTag = WAVE FORMAT ADPCM (2)
   02 00 -> AUDIO FORMAT::nChannels = 0x2 = 2
   11 2b 00 00 -> AUDIO FORMAT::nSamplesPerSecond = 0x2b11 = 11025
   19 2c 00 00 -> AUDIO FORMAT::nAvgBytesPerSecond = 0x2c19 = 11289
   00 02 -> AUDIO FORMAT::nBlockAlign = 0x200 = 512
   04 00 -> AUDIO FORMAT::wBitsPerSample = 0x4 = 4
   20 00 -> AUDIO FORMAT::cbSize = 0x20 = 32
   f4 01 07 00 00 01 00 00 00 02 00 ff 00 00 00 00 c0 00 40 00 f0 00 00 cc
01 30 ff 88 01 18 ff \rightarrow data
11 00 02 00 11 2b 00 00 a9 2b 00 00 00 02 04 00 02 00 f9 01 -> AUDIO FORMAT
   11 00 -> AUDIO FORMAT::wFormatTag = WAVE FORMAT DVI ADPCM (17)
   02 00 -> AUDIO FORMAT::nChannels = 0x2 = 2
   11 2b 00 00 -> AUDIO_FORMAT::nSamplesPerSecond = 0x2b11 = 11025
   a9 2b 00 00 -> AUDIO FORMAT::nAvgBytesPerSecond = 0x2ba9 = 11177
   00 02 -> AUDIO FORMAT::nBlockAlign = 0x200 = 512
   04 00 -> AUDIO FORMAT::wBitsPerSample = 0x4 = 4
   02 00 -> AUDIO FORMAT::cbSize = 0x2 = 2
   f9 01 -> data
```

```
02 00 01 00 22 56 00 00 93 2b 00 00 00 02 04 00 20 00 f4 03 07 00 00 01 00 00 00
02 00 ff 00 00 00 00 c0 00 40 00 f0 00 00 cc 01 30 ff 88 01 18 ff ->
AUDIO FORMAT
   02 00 -> AUDIO FORMAT::wFormatTag = WAVE FORMAT ADPCM (2)
   01 00 -> AUDIO_FORMAT::nChannels = 0x1 = 1
   22 56 00 00 -> AUDIO FORMAT::nSamplesPerSecond = 0x5622 = 22050
   93 2b 00 00 -> AUDIO FORMAT::nAvgBytesPerSecond = 0x2b93 = 11155
   00 02 -> AUDIO FORMAT::nBlockAlign = 0x200 = 512
   04 00 -> AUDIO FORMAT::wBitsPerSample = 0x4 = 4
   20 00 -> AUDIO_FORMAT::cbSize = 0x20 = 32
   f4 03 07 00 00 01 00 00 00 02 00 ff 00 00 00 00 c0 00 40 00 f0 00 00 cc
01 30 ff 88 01 18 ff -> data
11 00 01 00 22 56 00 00 5c 2b 00 00 02 04 00 02 00 f9 03 -> AUDIO FORMAT
   11 00 -> AUDIO FORMAT::wFormatTag = WAVE FORMAT DVI ADPCM (17)
   01 00 -> AUDIO FORMAT::nChannels = 0x1 = 1
   22 56 00 00 \rightarrow AUDIO FORMAT::nSamplesPerSecond = 0x5622 = 22050
   5c 2b 00 00 -> AUDIO FORMAT::nAvgBytesPerSecond = 0x2b5c = 11100
   00 02 -> AUDIO FORMAT::nBlockAlign = 0x200 = 512
   04 00 -> AUDIO FORMAT::wBitsPerSample = 0x4 = 4
   02 00 \rightarrow AUDIO FORMAT::cbSize = 0x2 = 2
   f9 03 -> data
31 00 01 00 44 ac 00 00 fd 22 00 00 41 00 00 00 02 00 40 01 -> AUDIO FORMAT
   31 00 -> AUDIO FORMAT::wFormatTag = WAVE FORMAT GSM610 (49)
   01 00 -> AUDIO FORMAT::nChannels = 0x1 = 1
   44 ac 00 00 -> AUDIO FORMAT::nSamplesPerSecond = 0xac44 = 44100
   fd 22 00 00 -> AUDIO FORMAT::nAvgBytesPerSecond = 0x22fd = 8957
   41 00 -> AUDIO FORMAT::nBlockAlign = 0x41 = 65
   00 00 -> AUDIO_FORMAT::wBitsPerSample = 0x0 = 0
   02 00 \rightarrow AUDIO FORMAT::cbSize = 0x2 = 2
   40 01 -> data
02 00 02 00 40 1f 00 00 00 20 00 00 02 04 00 20 00 f4 01 07 00 00 01 00 00
02 00 ff 00 00 00 00 c0 00 40 00 f0 00 00 cc 01 30 ff 88 01 18 ff ->
AUDIO FORMAT
   02 00 -> AUDIO FORMAT::wFormatTag = WAVE FORMAT ADPCM (2)
   02 00 -> AUDIO FORMAT::nChannels = 0x2 = 2
   40 1f 00 00 -> AUDIO FORMAT::nSamplesPerSecond = 0x1f40 = 8000
   00 20 00 00 -> AUDIO FORMAT::nAvgBytesPerSecond = 0x2000 = 8192
   00 02 -> AUDIO FORMAT::nBlockAlign = 0x200 = 512
   04 00 -> AUDIO FORMAT::wBitsPerSample = 0x4 = 4
   20 00 -> AUDIO FORMAT::cbSize = 0x20 = 32
   f4 01 07 00 00 01 00 00 00 02 00 ff 00 00 00 c0 00 40 00 f0 00 00 cc
01 30 ff 88 01 18 ff -> data
11 00 02 00 40 1f 00 00 ae 1f 00 00 00 02 04 00 02 00 f9 01 -> AUDIO FORMAT
   11 00 -> AUDIO FORMAT::wFormatTag = WAVE FORMAT DVI ADPCM (17)
   02 00 -> AUDIO FORMAT::nChannels = 0x2 = 2
   40 1f 00 00 -> AUDIO FORMAT::nSamplesPerSecond = 0x1f40 = 8000
   ae 1f 00 00 -> AUDIO FORMAT::nAvgBytesPerSecond = 0x1fae = 8110
   00 02 -> AUDIO FORMAT::nBlockAlign = 0x200 = 512
   04 00 -> AUDIO FORMAT::wBitsPerSample = 0x4 = 4
   02 00 -> AUDIO FORMAT::cbSize = 0x2 = 2
   f9 01 -> data
02 00 01 00 11 2b 00 00 0c 16 00 00 01 04 00 20 00 f4 01 07 00 00 01 00 00 00
02 00 ff 00 00 00 00 c0 00 40 00 f0 00 00 cc 01 30 ff 88 01 18 ff ->
AUDIO FORMAT
   02 00 -> AUDIO FORMAT::wFormatTag = WAVE FORMAT ADPCM (2)
   01 00 -> AUDIO FORMAT::nChannels = 0x1 = 1
   11 2b 00 00 -> AUDIO FORMAT::nSamplesPerSecond = 0x2b11 = 11025
   Oc 16 00 00 -> AUDIO FORMAT::nAvgBytesPerSecond = 0x160c = 5644
   00 01 -> AUDIO FORMAT::nBlockAlign = 0x100 = 256
   04 00 -> AUDIO FORMAT::wBitsPerSample = 0x4 = 4
   20 00 -> AUDIO_FORMAT::cbSize = 0x20 = 32
f4 01 07 00 00 01 00 00 02 00 ff 00 00 00 00 c0 00 40 00 f0 00 00 cc
01 30 ff 88 01 18 ff -> data
```

```
11 00 01 00 11 2b 00 00 d4 15 00 00 00 01 04 00 02 00 f9 01 -> AUDIO FORMAT
   11 00 -> AUDIO FORMAT::wFormatTag = WAVE FORMAT DVI ADPCM (17)
   01 00 -> AUDIO FORMAT::nChannels = 0x1 = 1
   11 2b 00 00 -> AUDIO FORMAT::nSamplesPerSecond = 0x2b11 = 11025
   d4 15 00 00 -> AUDIO FORMAT::nAvgBytesPerSecond = 0x15d4 = 5588
   00 01 -> AUDIO FORMAT::nBlockAlign = 0x100 = 256
   04 00 -> AUDIO FORMAT::wBitsPerSample = 0x4 = 4
   02 00 -> AUDIO FORMAT::cbSize = 0x2 = 2
   f9 01 -> data
31 00 01 00 22 56 00 00 7e 11 00 00 41 00 00 00 02 00 40 01 -> AUDIO FORMAT
   31 00 -> AUDIO_FORMAT::wFormatTag = WAVE_FORMAT_GSM610 (49)
   01 00 -> AUDIO_FORMAT::nChannels = 0x1 = 1
   22 56 00 00 \rightarrow AUDIO FORMAT::nSamplesPerSecond = 0x5622 = 22050
   7e 11 00 00 -> AUDIO FORMAT::nAvgBytesPerSecond = 0x117e = 4478
   41 00 -> AUDIO FORMAT::nBlockAlign = 0x41 = 65
   00 00 -> AUDIO FORMAT::wBitsPerSample = 0x0 = 0
   02 00 -> AUDIO FORMAT::cbSize = 0x2 = 2
   40 01 -> data
02 00 01 00 40 1f 00 00 00 10 00 00 01 04 00 20 00 f4 01 07 00 00 01 00 00 00
02 00 ff 00 00 00 00 c0 00 40 00 f0 00 00 cc 01 30 ff 88 01 18 ff ->
AUDIO FORMAT
   02 00 -> AUDIO FORMAT::wFormatTag = WAVE FORMAT ADPCM (2)
   01 00 -> AUDIO FORMAT::nChannels = 0x1 = 1
   40 1f 00 00 -> AUDIO FORMAT::nSamplesPerSecond = 0x1f40 = 8000
   00 10 00 00 -> AUDIO FORMAT::nAvgBytesPerSecond = 0x1000 = 4096
   00 01 -> AUDIO FORMAT::nBlockAlign = 0x100 = 256
   04 00 -> AUDIO FORMAT::wBitsPerSample = 0x4 = 4
   20 00 -> AUDIO_FORMAT::cbSize = 0x20 = 32
f4 01 07 00 00 01 00 00 02 00 ff 00 00 00 00 c0 00 40 00 f0 00 00 cc
01 30 ff 88 01 18 ff -> data
11 00 01 00 40 1f 00 00 d7 0f 00 00 00 01 04 00 02 00 f9 01 -> AUDIO FORMAT
   11 00 -> AUDIO FORMAT::wFormatTag = WAVE_FORMAT_DVI_ADPCM (17)
   01 00 -> AUDIO FORMAT::nChannels = 0x1 = 1
   40 1f 00 00 -> AUDIO_FORMAT::nSamplesPerSecond = 0x1f40 = 8000
   d7 Of 00 00 -> AUDIO FORMAT::nAvgBytesPerSecond = 0xfd7 = 4055
   00 01 -> AUDIO FORMAT::nBlockAlign = 0x100 = 256
   04 00 -> AUDIO FORMAT::wBitsPerSample = 0x4 = 4
   02 00 -> AUDIO FORMAT::cbSize = 0x2 = 2
   f9 01 -> data
31 00 01 00 11 2b 00 00 bf 08 00 00 41 00 00 02 00 40 01 -> AUDIO FORMAT
   31 00 -> AUDIO FORMAT::wFormatTag = WAVE_FORMAT_GSM610 (49)
   01 00 -> AUDIO FORMAT::nChannels = 0x1 = 1
   11 2b 00 00 -> AUDIO FORMAT::nSamplesPerSecond = 0x2b11 = 11025
   bf 08 00 00 -> AUDIO FORMAT::nAvqBytesPerSecond = 0x8bf = 2239
   41 00 -> AUDIO FORMAT::nBlockAlign = 0x41 = 65
   00 00 -> AUDIO FORMAT::wBitsPerSample = 0x0 = 0
   02 00 -> AUDIO FORMAT::cbSize = 0x2 = 2
   40 01 -> data
31 00 01 00 40 1f 00 00 59 06 00 00 41 00 00 00 02 00 40 01 -> AUDIO FORMAT
   31 00 -> AUDIO FORMAT::wFormatTag = WAVE FORMAT GSM610 (49)
   01 00 -> AUDIO FORMAT::nChannels = 0x1 = 1
   40 1f 00 00 \rightarrow AUDIO FORMAT::nSamplesPerSecond = 0x1f40 = 8000
   59 06 00 00 -> AUDIO FORMAT::nAvgBytesPerSecond = 0x659 = 1625
   41 00 -> AUDIO FORMAT::nBlockAlign = 0x41 = 65
   00 00 -> AUDIO FORMAT::wBitsPerSample = 0x0 = 0
   02 00 -> AUDIO FORMAT::cbSize = 0x2 = 2
   40 01 -> data
00... 00 00 00 -> MSG SNDIN OPEN::ExtraData
```

# 4.1.6 Open PDU

The following is an annotated dump of an Open PDU.

```
00000000 03 9d 08 00 00 0b 00 00 00 fe ff 02 00 44 ac 00
00000010 00 10 b1 02 00 04 00 10 00 16 00 10 00 03 00 00
00000020 00 01 00 00 00 00 10 00 80 00 00 aa 00 38 9b
00000030 71
03 -> MSG SNDIN PDU HEADER::Version = MSG_SNDIN_OPEN (3)
9d 08 00 00 \rightarrow MSG_SNDIN_OPEN::FramesPerPacket = 0x89d = 2205
0b 00 00 00 -> MSG SNDIN OPEN::InitialFormat = 0xb = 11
fe ff -> MSG SNDIN OPEN::wFormatTag = WAVE FORMAT EXTENSIBLE (65534)
02 00 -> MSG SNDIN OPEN::nChannels = 0x2 = 2
44 ac 00 00 -> MSG SNDIN OPEN::nSamplesPerSecond = 0xac44 = 44100
10 b1 02 00 -> MSG SNDIN OPEN::nAvgBytesPerSecond = 0x2b110 = 176400
04 00 -> MSG SNDIN OPEN::nBlockAlign = 0x4 = 4
10 00 -> MSG_SNDIN_OPEN::wBitsPerSample = 0x10 = 16
16 00 -> MSG SNDIN OPEN::cbSize = 0x16 = 22
10 00 03 00 \overline{0}0 00 \overline{0}1 00 00 00 00 00 10 00 80 00 00 aa 00 38 9b 71 -> ExtraFormatData
   10 00 -> WAVEFORMAT EXTENSIBLE::wValidBitsPerSample = 0x10 = 16
   03 00 00 00 -> WAVEFORMAT_EXTENSIBLE::dwChannelMask = 0x3
         = SPEAKER FRONT LEFT | SPEAKER FRONT RIGHT
   01 00 00 00 00 00 10 00 80 00 00 aa 00 38 9b 71 -> WAVEFORMAT EXTENSIBLE::SubFormat
        = KSDATAFORMAT SUBTYPE PCM {00000001-0000-0010-8000-00aa00389b71}
```

# 4.1.7 Format Change PDU

The following is an annotated Format Change PDU.

```
00000000 07 0b 00 00 00 00 07 -> MSG_SNDIN_PDU_HEADER::Version = MSG_SNDIN_FORMATCHANGE (7) 0b 00 00 -> MSG_SNDIN_FORMATCHANGE::NewFormat = 0xb = 11
```

# 4.1.8 Open Reply PDU

The following is an annotated dump of an Open Reply PDU.

```
00000000 04 00 00 00 00 00 00 04 -> MSG_SNDIN_PDU_HEADER::Version = MSG_SNDIN_OPEN_REPLY (4) 00 00 00 00 -> MSG_SNDIN_OPEN_REPLY::Result = S_OK_(0)
```

# 4.2 Annotated Data Transfer Sequence

The following is an annotated dump of a data transfer sequence as described in section 1.3.2.

#### 4.2.1 Incoming Data PDU

The following is an annotated dump of an Incoming Data PDU.

```
00000000 05
05 -> MSG SNDIN PDU HEADER::Version = MSG SNDIN DATA INCOMING (5)
```

#### 4.2.2 Data PDU

The following is an annotated dump of a Data PDU.

```
00000000 06 d6 38 99 59 05 ac 56 93 24 05 d4 df 13 5a c6
00000010 7c b6 6e 7b 0b bb 2d d9 e9 5c 04 2e fc 64 d9 89
00000020 1d 59 89 71 1d 2d b1 b2 b1 e5 1c b9 4c 78 c1 f7
00000030 6d 13 3b b6 77 26 ed b6 bd eb b6 d9 60 df 4e 2d
00000040 59 a7 97 09 93 11 d3 76 9a 4d b9 60 5b c6 ca 3b
00000050 2d 2b 75 d9 a3 c4 18 99 36 49 d3 44 2e f6 c9 34
00000060 11 48 56 95 91 24 28 f5 c0 8f 76 24 17 6e 51 c2
00000070 ac 00 00 10 04 74 16 25 49 92 24 al 61 da 44 44
00000080 49 92 24 d3 07 d7 cd a2 bd 95 e4 48 ae 06 07 4b
00000090 7d fb 38 52 e2 a8 24 2d 09 12 40 49 62 c3 6c 00
000000a0 12 24 49 f2 6c 8e ee 40 5e ce 86 20 49 22 45 cf
000000b0 8f 49 92 24 c9 37 76 35 61 78 dc b6 8d 2b 9c 38
000000c0 0c 49 92 24 d3 08 d7 d5 14 65 4c 10 80 04 00 f2
000000d0 db 7b db c6 53 e1 bc 23 99 64 73 92 24 49 55 39
000000e0 22 c9 7d 7d bb 80 33 19 4c 52 ee fe fb b4 db 96
000000f0 3f c6 8a 96 64 db 96 e5 88 51 52 1b b7 8d 78 5c
00000100 fe ff ff ff ff 51 e8 16 11 63 5f ac 22 cd 92 65
00000110 51 0f 98 1f 49 92 24 c9 cc 96 24 49 92 0c 3c 6d
00000120 f6 dc 48 92 94 77 8d 91 9d 51 d0 6f c9 91 24 89
00000130 95 67 b1 73 46 db 4c 99 a9 c0 25 77 2e 61 92 3d
00000140 42 6d df fe 5d df 93 f8 d6 95 53 a3 d1 ff 6f db
00000150 b6 bd 66 b2 ed d9 b6 6d 5b 77 7c db b6 6d 60 67
00000160 cf 14 27 49 92 24 6b a1 b0 19 31 57 67 99 eb 25
00000170 dd ea e2 9a 71 e1 25 49 92 be 9c 63 92 65 07 c5
00000180 c9 c2 c7 92 23 b4 4d
06 -> MSG SNDIN PDU HEADER::Version = MSG SNDIN DATA (6)
d6... 23 b4 4d -> Data
```

### 4.3 Annotated Format Change Sequence

The following is an annotated format change sequence as described in section 1.3.3.

### 4.3.1 Server Format Change PDU

The following is an annotated Format Change PDU.

```
00000000 07 0b 00 00 00 00 07 -> MSG_SNDIN_PDU_HEADER::Version = MSG_SNDIN_FORMATCHANGE (7) 0b 00 00 00 -> MSG_SNDIN_FORMATCHANGE::NewFormat = 0xb = 11
```

#### 4.3.2 Client Format Change PDU

The following is an annotated Format Change PDU.

```
00000000 07 0b 00 00 00 00 07 -> MSG_SNDIN_PDU_HEADER::Version = MSG_SNDIN_FORMATCHANGE (7) 0b 00 00 00 -> MSG_SNDIN_FORMATCHANGE::NewFormat = 0xb = 11
```

# **5** Security

### **5.1 Security Considerations for Implementers**

All dynamic virtual traffic is secured by the underlying core RDP. An overview of the implemented security-related mechanisms is as described in [MS-RDPBCGR] section 5.

### **5.2 Index of Security Parameters**

None.

## 6 (Updated Section) Appendix A: Product Behavior

The information in this specification is applicable to the following Microsoft products or supplemental software. References to product versions include updates to those products.

- Windows 7 operating system
- Windows Server 2008 R2 operating system
- Windows 8 operating system
- Windows Server 2012 operating system
- Windows 8.1 operating system
- Windows Server 2012 R2 operating system
- Windows 10 operating system
- Windows Server 2016 operating system
- Windows Server 2019 operating system
- Windows Server 2022 operating system
- Windows 11 operating system

### Windows Server 2025 operating system

Exceptions, if any, are noted in this section. If an update version, service pack or Knowledge Base (KB) number appears with a product name, the behavior changed in that update. The new behavior also applies to subsequent updates unless otherwise specified. If a product edition appears with the product version, behavior is different in that product edition.

Unless otherwise specified, any statement of optional behavior in this specification that is prescribed using the terms "SHOULD" or "SHOULD NOT" implies product behavior in accordance with the SHOULD or SHOULD NOT prescription. Unless otherwise specified, the term "MAY" implies that the product does not follow the prescription.

<1> Section 2.2.2.2: The following codecs are supported by default on Windows, which includes support for audio input redirection. Unless otherwise specified, information about these codecs can be found in [RFC2361].

Codec name	Format tag		
Microsoft PCM	WAVE_FORMAT_PCM 0x0001		
Microsoft Adaptive PCM	WAVE_FORMAT_ADPCM 0x0002		
Microsoft ALAW	WAVE_FORMAT_ALAW 0x0006		
Microsoft G.723	WAVE_FORMAT_MSG723 0x0042		
Microsoft GSM	WAVE_FORMAT_GSM610 0x0031		

Release: April 23, 2024

Codec name	Format tag
Microsoft MULAW	WAVE_FORMAT_MULAW 0x0007
Microsoft AAC Not supported on Windows 7 and Windows Server 2008 R2	WAVE_FORMAT_AAC 0xa106

Microsoft Implementations deviate from the GSM standard [ETSI-GSM] while bitpacking coefficients, as described by the following example:

```
ITU-T Standard Implementation of GSM 610
    if (((*c >> 4) \& 0x0F) != GSM MAGIC) return -1;
    LARc[1] = (*c++ & 0xF) << 2;
    LARc[1] |= (*c >> 6) \& 0x3;
    LARc[2] = *c++ & 0x3F;
    LARc[3] = (*c >> 3) & 0x1F;
    LARc[4]
            = (*c++ & 0x7) << 2;
    LARc[4] \mid = (*c >> 6) \& 0x3;
    LARc[5] = (*c >> 2) \& 0xF;
    LARc[6] = (*c++ & 0x3) << 2;
    LARc[6] |= (*c >> 6) \& 0x3;
    LARc[7] = (*c >> 3) & 0x7;
    LARc[8] = *c++ & 0x7;
Microsoft Implementaion of GSM 610
    LAR[1] = (ab[0] \& 0x3F);
    LAR[2] = ((ab[0] \& 0xC0) >> 6) | ((ab[1] \& 0x0F) << 2);
    LAR[3] = ((ab[1] \& 0xF0) >> 4) | ((ab[2] \& 0x01) << 4);
    LAR[4] = ((ab[2] \& 0x3E) >> 1);
    LAR[5] = ((ab[2] \& 0xC0) >> 6) | ((ab[3] \& 0x03) << 2);
    LAR[6] = ((ab[3] \& 0x3C) >> 2);
    LAR[7] = ((ab[3] \& 0xC0) >> 6) | ((ab[4] \& 0x01) << 2);
    LAR[8] = ((ab[4] \& 0x0E) >> 1);
```

The ITU implementation is Most Significant Bit (MSB) to Least Significant Bit (LSB). The Microsoft Implementation is LSB to MSB. The following coefficients are represented as MSB to LSB. The first line is the bit position in the actual byte, the second line is the coefficient index, and the third line is the bit position of the coefficients.

- <2> Section 3.3.2: Servers implemented for Windows will wait 5 seconds after sending a Version PDU. If the Version PDU from the client is not received within this time, the server terminates the protocol.
- <3> Section 3.3.2: Servers implemented for Windows will wait 5 seconds after sending a Sound Formats PDU. If the Sound Formats PDU from the client is not received within this time, the server terminates the protocol.

<4> Section 3.3.2: Servers implemented for Windows will wait 5 seconds after sending an Open PDU. If the Open Reply PDU from the client is not received within this time, the server terminates the protocol.

## 7 Change Tracking

This section identifies changes that were made to this document since the last release. Changes are classified as Major, Minor, or None.

The revision class **Major** means that the technical content in the document was significantly revised. Major changes affect protocol interoperability or implementation. Examples of major changes are:

- A document revision that incorporates changes to interoperability requirements.
- A document revision that captures changes to protocol functionality.

The revision class **Minor** means that the meaning of the technical content was clarified. Minor changes do not affect protocol interoperability or implementation. Examples of minor changes are updates to clarify ambiguity at the sentence, paragraph, or table level.

The revision class **None** means that no new technical changes were introduced. Minor editorial and formatting changes may have been made, but the relevant technical content is identical to the last released version.

The changes made to this document are listed in the following table. For more information, please contact dochelp@microsoft.com.

Section	Description	Revision class
6 Appendix A: Product Behavior	Added Windows Server 2025 to the list of applicable products.	Major

### 8 Index

#### Α

```
Abstract data model
 client (section 3.1.1 19, section 3.2.1 21)
 server (section 3.1.1 19, section 3.3.1 23)
Annotated data transfer sequence examples
 Data PDU 37
 Incoming Data PDU 36
 overview 36
Annotated format change sequence examples
  client Format Change PDU 37
  overview 37
 server Format Change PDU 37
Annotated initialization sequence examples
  client Sound Formats PDU 31
  client Version PDU 27
 Format Change PDU 36
 Incoming Data PDU 31
 Open PDU 36
 Open Reply PDU 36
 overview 27
 server Sound Formats PDU 27
 server Version PDU 27
Applicability 11
Audio recording 19
Capability negotiation 11
Change tracking 42
Client (section 3.1 19, section 3.2 21)
 abstract data model (section 3.1.1 19, section 3.2.1 21)
 higher-layer triggered events (section 3.1.4 19, section 3.2.4 21)
 initialization (section 3.1.3 19, section 3.2.3 21)
 local events (section 3.1.7 21, section 3.2.7 23)
  message processing 21
   data transfer sequence 23
   format change sequence 23
   initialization sequence 21
   overview 20
 other local events 23
 sequencing rules 21
   data transfer sequence 23
   format change sequence 23
   initialization sequence 21
   overview 20
 timer events (section 3.1.6 21, section 3.2.6 23)
 timers (section 3.1.2 19, section 3.2.2 21)
D
Data model - abstract
  client (section 3.1.1 19, section 3.2.1 21)
  server (section 3.1.1 19, section 3.3.1 23)
Data PDU
  processing 25
 sending 23
Data Transfer Messages message 17
Data transfer sequence
 annotated examples
   Data PDU 37
   Incoming Data PDU 36
   overview 36
```

```
client 23
    sending Data PDU 23
    sending Incoming Data PDU 23
  server 25
    processing Data PDU 25
    processing Incoming Data PDU 25
Ε
Examples 27
  annotated data transfer sequence
    Data PDU 37
    Incoming Data PDU 36
    overview 36
  annotated format change sequence
    client Format Change PDU 37
    overview 37
    server Format Change PDU 37
  annotated initialization sequence
    client Sound Formats PDU 31
    client Version PDU 27
    Format Change PDU 36
    Incoming Data PDU 31
    Open PDU 36
    Open Reply PDU 36
    overview 27
    server Sound Formats PDU 27
    server Version PDU 27
F
Fields - vendor-extensible 11
Format Change Messages message 18
Format Change PDU
  processing
    client 23
    server (section 3.3.5.1.7 25, section 3.3.5.3.2 26)
  sending
    client (section 3.2.5.1.7 22, section 3.2.5.3.2 23)
    server 25
Format change sequence
  annotated examples
    client Format Change PDU 37
    overview 37
    server Format Change PDU 37
    processing Format Change PDU 23
    sending Format Change PDU 23
  server 25
    processing Format Change PDU 26
    sending Format Change PDU 25
G
Glossary 7
н
Higher-layer triggered events
  client (section 3.1.4 19, section 3.2.4 21)
  server (section 3.1.4 19, section 3.3.4 24)
Ι
```

```
Implementer - security considerations 38
Incoming Data PDU
  processing (section 3.3.5.1.4 24, section 3.3.5.2.1 25)
 sending (section 3.2.5.1.4 22, section 3.2.5.2.1 23)
Index of security parameters 38
Informative references 8
Initialization
  client (section 3.1.3 19, section 3.2.3 21)
 server (section 3.1.3 19, section 3.3.3 24)
Initialization Messages message 12
Initialization sequence
  annotated examples
   client Sound Formats PDU 31
   client Version PDU 27
   Format Change PDU 36
   Incoming Data PDU 31
   Open PDU 36
   Open Reply PDU 36
   overview 27
   server Sound Formats PDU 27
   server Version PDU 27
  client 21
   processing Open PDU 22
   processing Sound Formats PDU 21
   processing Version PDU 21
   sending Format Change PDU 22
   sending Incoming Data PDU 22
   sending Open Reply PDU 22
   sending Sound Formats PDU 22
   sending Version PDU 21
  server 24
   processing Format Change PDU 25
   processing Incoming Data PDU 24
   processing Open Reply PDU 25
   processing Sound Formats PDU 24
   processing Version PDU 24
   sending Open PDU 25
   sending Sound Formats PDU 24
   sending Version PDU 24
Introduction 7
Local events
 client (section 3.1.7 21, section 3.2.7 23)
 server (section 3.1.7 21, section 3.3.8 26)
Message processing
 client 21
   data transfer sequence 23
   format change sequence 23
   initialization sequence 21
   overview 20
  server 24
   data transfer sequence 25
   format change sequence 25
   initialization sequence 24
   overview 20
Messages 12
 Data Transfer Messages 17
 Format Change Messages 18
 Initialization Messages 12
 SNDIN PDU Header 12
```

```
syntax
   data transfer messages 17
   format change messages 18
   initialization messages 12
   overview 12
 transport 12
MSG_SNDIN_DATA packet 17
MSG_SNDIN_DATA_INCOMING packet 17
MSG_SNDIN_FORMATS packet 13
MSG_SNDIN_OPEN packet 14
MSG_SNDIN_OPEN_REPLY packet 17
MSG_SNDIN_VERSION packet (section 2.2.2.1 13, section 2.2.4.1 18)
Normative references 8
Open PDU
  processing 22
 sending 25
Open Reply PDU
 processing 25
 sending 22
Other local events
 client 23
 server 26
Overview (synopsis) 8
  data transfer sequence 9
 format change sequence 10
 initialization sequence 8
 overview 8
Parameters - security index 38
PDU (protocol data unit)
 processing Data 25
 processing Format Change
   client 23
   server (section 3.3.5.1.7 25, section 3.3.5.3.2 26)
 processing Incoming Data (section 3.3.5.1.4 24, section 3.3.5.2.1 25)
 processing Open 22
 processing Open Reply 25
 processing Sound Formats
   client 21
   server 24
  processing Version
   client 21
   server 24
 sending Data 23
 sending Format Change
   client (section 3.2.5.1.7 22, section 3.2.5.3.2 23)
   server 25
 sending Incoming Data (section 3.2.5.1.4 22, section 3.2.5.2.1 23)
 sending Open 25
 sending Open Reply 22
 sending Sound Formats
   client 22
   server 24
 sending Version
   client 21
   server 24
Preconditions 10
```

```
Prerequisites 10
Product behavior 39
Protocol data unit (PDU)
  processing Data 25
  processing Format Change
    client 23
    server (section 3.3.5.1.7 25, section 3.3.5.3.2 26)
  processing Incoming Data (section 3.3.5.1.4 24, section 3.3.5.2.1 25)
  processing Open 22
  processing Open Reply 25
  processing Sound Formats
    client 21
    server 24
  processing Version
    client 21
    server 24
  sending Data 23
  sending Format Change
    client (section 3.2.5.1.7 22, section 3.2.5.3.2 23)
    server 25
  sending Incoming Data (section 3.2.5.1.4 22, section 3.2.5.2.1 23)
  sending Open 25
  sending Open Reply 22
  sending Sound Formats
    client 22
    server 24
  sending Version
    client 21
    server 24
R
Recording audio 19
References 7
  informative 8
  normative 8
Relationship to other protocols 10
S
Security 38
  implementer considerations 38
  parameter index 38
Sequencing rules
  client 21
    data transfer sequence 23
    format change sequence 23
    initialization sequence 21
    overview 20
  server 24
    data transfer sequence 25
    format change sequence 25
    initialization sequence 24
    overview 20
Server (section 3.1 19, section 3.3 23)
  abstract data model (section 3.1.1 19, section 3.3.1 23)
  higher-layer triggered events (section 3.1.4 19, section 3.3.4 24)
  initialization (section 3.1.3 19, section 3.3.3 24)
  local events (section 3.1.7 21, section 3.3.8 26)
  message processing 24
    data transfer sequence 25
    format change sequence 25
    initialization sequence 24
    overview 20
  other local events 26
```

```
sequencing rules 24
    data transfer sequence 25
    format change sequence 25
    initialization sequence 24
    overview 20
  timer events (section 3.1.6 21, section 3.3.7 26)
  timers (section 3.1.2 19, section 3.3.2 24)
SNDIN_PDU Header message 12
SNDIN_PDU packet 12
Sound Formats PDU
  processing
    client 21
    server 24
  sending
    client 22
    server 24
Standards assignments 11
Syntax
  data transfer messages 17
  format change messages 18
  initialization messages 12
  overview 12
Т
Timer events
  client (section 3.1.6 21, section 3.2.6 23)
  server (section 3.1.6 21, section 3.3.7 26)
  client (section 3.1.2 19, section 3.2.2 21)
  server (section 3.1.2 19, section 3.3.2 24)
Tracking changes 42
Transport 12
Triggered events - higher-layer
  client (section 3.1.4 19, section 3.2.4 21)
  server (section 3.1.4 19, section 3.3.4 24)
Vendor-extensible fields 11
Version PDU
  processing
    client 21
    server 24
  sending
    client 21
    server 24
Versioning 11
```

WAVEFORMAT\_EXTENSIBLE packet 15