[MS-RAP]:

Remote Administration Protocol

Intellectual Property Rights Notice for Open Specifications Documentation

- **Technical Documentation.** Microsoft publishes Open Specifications documentation ("this documentation") for protocols, file formats, data portability, computer languages, and standards support. Additionally, overview documents cover inter-protocol relationships and interactions.
- Copyrights. This documentation is covered by Microsoft copyrights. Regardless of any other terms that are contained in the terms of use for the Microsoft website that hosts this documentation, you can make copies of it in order to develop implementations of the technologies that are described in this documentation and can distribute portions of it in your implementations that use these technologies or in your documentation as necessary to properly document the implementation. You can also distribute in your implementation, with or without modification, any schemas, IDLs, or code samples that are included in the documentation. This permission also applies to any documents that are referenced in the Open Specifications documentation.
- No Trade Secrets. Microsoft does not claim any trade secret rights in this documentation.
- Patents. Microsoft has patents that might cover your implementations of the technologies described in the Open Specifications documentation. Neither this notice nor Microsoft's delivery of this documentation grants any licenses under those patents or any other Microsoft patents. However, a given Open Specifications document might be covered by the Microsoft Open Specifications Promise or the Microsoft Community Promise. If you would prefer a written license, or if the technologies described in this documentation are not covered by the Open Specifications Promise or Community Promise, as applicable, patent licenses are available by contacting ipla@microsoft.com.
- **License Programs**. To see all of the protocols in scope under a specific license program and the associated patents, visit the Patent Map.
- **Trademarks**. The names of companies and products contained in this documentation might be covered by trademarks or similar intellectual property rights. This notice does not grant any licenses under those rights. For a list of Microsoft trademarks, visit www.microsoft.com/trademarks.
- **Fictitious Names**. The example companies, organizations, products, domain names, email addresses, logos, people, places, and events that are depicted in this documentation are fictitious. No association with any real company, organization, product, domain name, email address, logo, person, place, or event is intended or should be inferred.

Reservation of Rights. All other rights are reserved, and this notice does not grant any rights other than as specifically described above, whether by implication, estoppel, or otherwise.

Tools. The Open Specifications documentation does not require the use of Microsoft programming tools or programming environments in order for you to develop an implementation. If you have access to Microsoft programming tools and environments, you are free to take advantage of them. Certain Open Specifications documents are intended for use in conjunction with publicly available standards specifications and network programming art and, as such, assume that the reader either is familiar with the aforementioned material or has immediate access to it.

Support. For questions and support, please contact dochelp@microsoft.com.

Revision Summary

Date	Revision History	Revision Class	Comments	
3/2/2007	1.0	New	Version 1.0 release	
4/3/2007	1.1	Minor	Version 1.1 release	
5/11/2007	1.2	Minor	Version 1.2 release	
6/1/2007	1.2.1	Editorial	Editorial Changed language and formatting in the technical content.	
7/3/2007	2.0	Major	Updated and revised the technical content.	
8/10/2007	2.0.1	Editorial	Changed language and formatting in the technical content.	
9/28/2007	2.0.2	Editorial	Changed language and formatting in the technical content.	
10/23/2007	3.0	Major	Converted document to unified format.	
1/25/2008	4.0	Major	Updated and revised the technical content.	
3/14/2008	5.0	Major	Updated and revised the technical content.	
6/20/2008	6.0	Major	Updated and revised the technical content.	
7/25/2008	7.0	Major	Updated and revised the technical content.	
8/29/2008	8.0	Major	Technical clarifications.	
10/24/2008	8.0.1	Editorial	Changed language and formatting in the technical content.	
12/5/2008	9.0	Major	1ajor Updated and revised the technical content.	
1/16/2009	10.0	Major	Major Updated and revised the technical content.	
2/27/2009	11.0	Major	Major Updated and revised the technical content.	
4/10/2009	12.0	Major	Updated and revised the technical content.	
5/22/2009	12.0.1	Editorial	al Changed language and formatting in the technical content.	
7/2/2009	12.0.2	Editorial	Changed language and formatting in the technical content.	
8/14/2009	13.0	Major	Updated and revised the technical content.	
9/25/2009	14.0	Major	Updated and revised the technical content.	
11/6/2009	15.0	Major	Updated and revised the technical content.	
12/18/2009	16.0	Major	Updated and revised the technical content.	
1/29/2010	17.0	Major	Updated and revised the technical content.	
3/12/2010	18.0	Major	Updated and revised the technical content.	
4/23/2010	19.0	Major	Updated and revised the technical content.	
6/4/2010	20.0	Major	Updated and revised the technical content.	
7/16/2010	21.0	Major	Updated and revised the technical content.	
8/27/2010	21.1	Minor	Clarified the meaning of the technical content.	

Date	Revision History	Revision Class	Comments	
10/8/2010	21.1	None	No changes to the meaning, language, or formatting of the technical content.	
11/19/2010	21.1	None	No changes to the meaning, language, or formatting of the technical content.	
1/7/2011	21.1	None	No changes to the meaning, language, or formatting of the technical content.	
2/11/2011	21.1	None	No changes to the meaning, language, or formatting of the technical content.	
3/25/2011	21.1	None	No changes to the meaning, language, or formatting of the technical content.	
5/6/2011	21.1	None	No changes to the meaning, language, or formatting of the technical content.	
6/17/2011	21.2	Minor	Clarified the meaning of the technical content.	
9/23/2011	21.2	None	No changes to the meaning, language, or formatting of the technical content.	
12/16/2011	22.0	Major	Updated and revised the technical content.	
3/30/2012	23.0	Major	Updated and revised the technical content.	
7/12/2012	24.0	Major	Major Updated and revised the technical content.	
10/25/2012	25.0	Major	Updated and revised the technical content.	
1/31/2013	26.0	Major	Updated and revised the technical content.	
8/8/2013	27.0	Major	Major Updated and revised the technical content.	
11/14/2013	27.0	None	No changes to the meaning, language, or formatting of the technical content.	
2/13/2014	27.0	None	No changes to the meaning, language, or formatting of the technical content.	
5/15/2014	27.0	None	No changes to the meaning, language, or formatting of the technical content.	
6/30/2015	28.0	Major	Significantly changed the technical content.	
10/16/2015	28.0	None	No changes to the meaning, language, or formatting of the technical content.	
7/14/2016	28.0	None	No changes to the meaning, language, or formatting of the technical content.	
6/1/2017	28.0	None	No changes to the meaning, language, or formatting of the technical content.	
9/15/2017	29.0	Major	Significantly changed the technical content.	
9/12/2018	30.0	Major	Significantly changed the technical content.	

Table of Contents

1		Intro	duction	
	1.	_	Glossary	
	1.	.2	References	
		1.2.1		
		1.2.2		
	1.	_	Overview	
	1.		Relationship to Other Protocols	
	1.	_	Prerequisites/Preconditions	
	1.	-	Applicability Statement	
		.7	Versioning and Capability Negotiation	
	1.	-	Vendor-Extensible Fields	
	1.	-	Standards Assignments	
2		Mess	ages	13
	2.	1	Transport	
	2.	.2	Message Syntax	13
	2.	.3	Information Levels	
	2.		String Field Length Limits	
	2.		Message Definitions	
		2.5.1		
		2.5.2		
		2.5.3	· · · · · · · · · · · · · · · · · · ·	
		2.5.4		20
		2.5.5	RAP Server Commands	
			.5.1 NetServerGetInfo Command	
			.5.5.1.1 RAP NetServerGetInfoRequest	
			.5.5.1.2 RAP NetServerGetInfoResponse	
			.5.2 NetServerEnum2	
			.5.5.2.1 RAP NetServerEnum2Request	
			.5.5.2.2 RAP NetServerEnum2Response	
			.5.3 NetServerEnum3 Command	
			.5.5.3.1 RAP NetServerEnum3Request	
			.5.5.3.2 RAP NetServerEnum3Response	
			.5.5.4.1 NetServerInfo0 Data Structure	
			.5.5.4.2 NetServerInfo1 Data Structure	
		2.5.6		
			.6.1 NetShareEnum Command	
		_	.5.6.1.1 RAP NetShareEnumRequest	
			.5.6.1.2 RAP NetShareEnumResponse	
			.6.2 NetShareGetInfo Command	
			.5.6.2.1 NetShareGetInfoRequest	
			.5.6.2.2 NetShareGetInfoResponse	
			.6.3 RAP Share Response Structures	
			.5.6.3.1 NetShareInfo0 Data Structure	
		2	.5.6.3.2 NetShareInfo1 Data Structure	
		2	.5.6.3.3 NetShareInfo2 Data Structure	35
		2.5.7	RAP Print Commands	36
		2.5	.7.1 NetPrintQEnum Command	36
		2	.5.7.1.1 RAP NetPrintQEnumRequest	
		2	.5.7.1.2 RAP NetPrintQEnumResponse	
			.7.2 NetPrintQGetInfo Command	
			.5.7.2.1 RAP NetPrintQGetInfoRequest	
			.5.7.2.2 RAP NetPrintQGetInfoResponse	
		2.5	.7.3 NetPrintJobSetInfo Command	40

	2.5.7.3.1	RAP NetPrintJobSetInfoRequest	
	2.5.7.3.2		
2	2.5.7.4	NetPrintJobGetInfo Command	
	2.5.7.4.1	RAP NetPrintJobGetInfoRequest	
	2.5.7.4.2		
2	2.5.7.5	NetPrintJobPause Command	
	2.5.7.5.1	RAP NetPrintJobPauseRequest	
	2.5.7.5.2		
2	2.5.7.6	NetPrintJobContinue Command	
	2.5.7.6.1	RAP NetPrintJobContinueRequest	44
	2.5.7.6.2		
2	2.5.7.7	NetPrintJobDelete Command	
	2.5.7.7.1	RAP NetPrintJobDeleteRequest	
	2.5.7.7.2		
2	2.5.7.8	RAP Print Response Structures	46
	2.5.7.8.1	PrintQueue0 Data Structure	46
	2.5.7.8.2	PrintQueue1 Data Structure	46
	2.5.7.8.3	PrintQueue3 Data Structure	49
	2.5.7.8.4	PrintQueue5 Data Structure	
	2.5.7.8.5	PrintJobInfo0 Data Structure	
	2.5.7.8.6	PrintJobInfo1 Data Structure	52
	2.5.7.8.7	PrintJobInfo2 Data Structure	54
	2.5.7.8.8	PrintJobInfo3 Data Structure	56
2.5	5.8 RAF	User Commands	59
2	2.5.8.1	NetUserPasswordSet2 Command	59
	2.5.8.1.1	RAP NetUserPasswordSet2Request	60
	2.5.8.1.2	RAP NetUserPasswordSet2Response	61
2	2.5.8.2	NetUserGetInfo Commands	61
	2.5.8.2.1	NetUserGetInfoRequest	61
	2.5.8.2.2	NetUserGetInfoResponse	62
2	2.5.8.3	RAP User Structures	62
	2.5.8.3.1	NetUserInfo0 Data Structure	62
	2.5.8.3.2	NetUserInfo1 Data Structure	63
	2.5.8.3.3	NetUserInfo2 Data Structure	64
	2.5.8.3.4	NetUserInfo10 Data Structure	68
	2.5.8.3.5	NetUserInfo11 Data Structure	69
2.5	5.9 RAF	Time Commands	73
2	2.5.9.1	NetRemoteTOD Command	73
	2.5.9.1.1	RAP NetRemoteTODRequest	73
	2.5.9.1.2	RAP NetRemoteTODResponse	73
2	2.5.9.2	RAP Time Structures	73
	2.5.9.2.1	RAP TimeOfDayInfo Data Structure	73
2.5	5.10 RAF	Workstation Commands	75
2	2.5.10.1	NetWkstaGetInfo Command	75
	2.5.10.1.	1 NetWkstaGetInfoRequest	75
	2.5.10.1.		
2	2.5.10.2	NetWkstaUserLogon Command	76
	2.5.10.2.		76
	2.5.10.2.		
2	2.5.10.3	NetWkstaUserLogoff Command	
	2.5.10.3.	1 NetWkstaUserLogoffRequest	77
	2.5.10.3.		78
2	2.5.10.4	RAP Workstation Structures	
	2.5.10.4.	1 NetWkstaInfo10 Data Structure	78
	2.5.10.4.		
	2.5.10.4.		
	2.5.10.4.		
	2.5.10.4.		

		2.5.11	R.A	P Response Data Marshaling	. 84
3	ı	Protoc	ol De	etails	. 86
	3.			ient Details	
		3.1.1		stract Data Model	
		3.1.2		mers	
	:	3.1.3		tialization	
	:	3.1.4		gher-Layer Triggered Events	
		3.1.4	.1	NetShareEnum Command	
		3.1.4		NetShareGetInfo Command	
		3.1.4		NetServerGetInfo Command	
		3.1.4		NetPrintQEnum Command	
		3.1.4		NetPrintQGetInfo Command	
		3.1.4		NetPrintJobSetInfo Command	
		3.1.4		NetPrintJobGetInfo Command	
		3.1.4		NetPrintJobDelete Command	
		3.1.4. 3.1.4.	-	NetPrintJobPause Command	
		3.1.4		NetRemoteTOD Command	
		3.1.4		NetServerEnum2 Command	
		3.1.4		NetUserGetInfo Command	
		3.1.4		NetUserPasswordSet2 Command	. 00
		3.1.4		NetServerEnum3 Command	
		3.1.4		NetWkstaGetInfo Command	
		3.1.4		NetWkstaUserLogon Command	
		3.1.4		NetWkstaUserLogoff Command	
		3.1.5	Pro	ocessing Events and Sequencing Rules	
	:	3.1.6		ner Events	
		3.1.7		her Local Events	
	3.	2 R		erver Details	
	:	3.2.1		stract Data Model	
		3.2.1	-	Global	
		3.2.2		mers	
		3.2.3		tialization	
		3.2.4		gher-Layer Triggered Events	
	•	3.2.5 3.2.5		ocessing Events and Sequencing Rules	
		3.2.5		NetShareGetInfo Command	
		3.2.5		NetServerGetInfo Command	
		3.2.5		NetPrintQEnum Command	
			. .		
		3.2.5	-	NetPrintQGetInfo Command	. 97
		3.2.5	.6	NetPrintJobSetInfo Command	
		3.2.5		NetPrintJobGetInfo Command	
		3.2.	5.7.	1 Mapping JOB_INFO_2 Status Values to PrintJobInfo2 Status Values	102
		3.2.5	.8	NetPrintJobDelete Command	
		3.2.5	.9	NetPrintJobPause Command	103
		3.2.5	.10	NetPrintJobContinue Command	
		3.2.5	.11	NetRemoteTOD Command	
		3.2.5		NetServerEnum2 Command	
		3.2.5		NetUserGetInfo Command	
		3.2.5		NetUserPasswordSet2 Command	
		3.2.5		NetServerEnum3 Command	
		3.2.5		NetWkstaGetInfo Command	
		3.2.5		NetWkstaUserLogon Command	
		3.2.5		NetWkstaUserLogoff Command	
		3.2.6 3.2.7		ner Eventsher Local Events	
	•	۱.۷.۱	Οl	HEI LOCAL EVELICS	113

4	Prof	otocol Examples	
	4.1	NetShareEnum	114
	4.2	NetServerEnum2	116
	4.3	NetPrintJobDel	118
5	Sec	curity	120
		Security Considerations for Implementers	
	5.2	Index of Security Parameters	120
6	Арр	pendix A: Product Behavior	121
7	Cha	ange Tracking	129
8	Ind	lex	130

1 Introduction

The Remote Administration Protocol (RAP) is included in the Windows operating system for compatibility reasons to perform remote administrative functions such as **share** maintenance and printer maintenance on LAN Manager servers. In addition, the Common Internet File System (CIFS) Browser Protocol uses the Remote Administration Protocol to enumerate the servers on the network.

Sections 1.5, 1.8, 1.9, 2, and 3 of this specification are normative. All other sections and examples in this specification are informative.

1.1 Glossary

This document uses the following terms:

code page: An ordered set of characters of a specific script in which a numerical index (code-point value) is associated with each character. Code pages are a means of providing support for character sets and keyboard layouts used in different countries. Devices such as the display and keyboard can be configured to use a specific code page and to switch from one code page (such as the United States) to another (such as Portugal) at the user's request.

job ID: A 16-bit identifier used to identify a print job within a print queue.

little-endian: Multiple-byte values that are byte-ordered with the least significant byte stored in the memory location with the lowest address.

NT LAN Manager (NTLM) Authentication Protocol: A protocol using a challenge-response mechanism for authentication in which clients are able to verify their identities without sending a password to the server. It consists of three messages, commonly referred to as Type 1 (negotiation), Type 2 (challenge) and Type 3 (authentication). For more information, see [MS-NLMP].

print destinations: The list of drivers to which a **print queue** can print.

print job: The rendered page description language (PDL) output data sent to a print device for a particular application or user request.

print queue: The logical entity to which jobs can be submitted for a particular print device. Associated with a print queue is a print driver, a user's print configuration in the form of a DEVMODE structure, and a system print configuration stored in the system registry.

printer separator page: A page printed between separate print jobs.

share: A resource offered by a Common Internet File System (CIFS) server for access by CIFS clients over the network. A **share** typically represents a directory tree and its included files (referred to commonly as a "disk share" or "file share") or a printer (a "print share"). If the information about the **share** is saved in persistent store (for example, Windows registry) and reloaded when a file server is restarted, then the **share** is referred to as a "sticky share". Some **share** names are reserved for specific functions and are referred to as special **shares**: IPC\$, reserved for interprocess communication, ADMIN\$, reserved for remote administration, and A\$, B\$, C\$ (and other local disk names followed by a dollar sign), assigned to local disk devices.

MAY, SHOULD, MUST, SHOULD NOT, MUST NOT: These terms (in all caps) are used as defined in [RFC2119]. All statements of optional behavior use either MAY, SHOULD, or SHOULD NOT.

1.2 References

Links to a document in the Microsoft Open Specifications library point to the correct section in the most recently published version of the referenced document. However, because individual documents

in the library are not updated at the same time, the section numbers in the documents may not match. You can confirm the correct section numbering by checking the Errata.

1.2.1 Normative References

We conduct frequent surveys of the normative references to assure their continued availability. If you have any issue with finding a normative reference, please contact dochelp@microsoft.com. We will assist you in finding the relevant information.

[MS-BRWS] Microsoft Corporation, "Common Internet File System (CIFS) Browser Protocol".

[MS-CIFS] Microsoft Corporation, "Common Internet File System (CIFS) Protocol".

[MS-ERREF] Microsoft Corporation, "Windows Error Codes".

[MS-RPRN] Microsoft Corporation, "Print System Remote Protocol".

[MS-SAMR] Microsoft Corporation, "Security Account Manager (SAM) Remote Protocol (Client-to-Server)".

[MS-SMB] Microsoft Corporation, "Server Message Block (SMB) Protocol".

[MS-SRVS] Microsoft Corporation, "Server Service Remote Protocol".

[RFC1001] Network Working Group, "Protocol Standard for a NetBIOS Service on a TCP/UDP Transport: Concepts and Methods", RFC 1001, March 1987, http://www.ietf.org/rfc/rfc1001.txt

[RFC2119] Bradner, S., "Key words for use in RFCs to Indicate Requirement Levels", BCP 14, RFC 2119, March 1997, http://www.rfc-editor.org/rfc/rfc2119.txt

1.2.2 Informative References

[CIFSPRINT] Leach, P., and Naik, D., "CIFS Printing Specification Preliminary Draft", January 1997, http://tools.ietf.org/id/draft-leach-cifs-print-spec-00.txt

[MS-NLMP] Microsoft Corporation, "NT LAN Manager (NTLM) Authentication Protocol".

[NTLM] Microsoft Corporation, "Microsoft NTLM", http://msdn.microsoft.com/en-us/library/aa378749.aspx

[RAP] Leach, P. and Naik, D., "CIFS Remote Administration Protocol - Preliminary Draft", February 1997,

https://winprotocoldoc.blob.core.windows.net/productionwindowsarchives/references/cifsrap2.txt

[RYAN] Ryan, R., and Ryan, B., "LAN Manager: A Programmer's Guide, Version 2", Microsoft Press, July 1990, ISBN: 1556151667.

1.3 Overview

The Remote Administration Protocol provides a simple remote procedure call (RPC)-like mechanism that enables clients to perform administrative functions on servers that implement the protocol. For a general description of such a mechanism, see [RAP]. The Remote Administration Protocol allows the following:

- A client to retrieve an enumeration of the servers on the network.
- A server to provide an enumeration of the file shares that are available on the server.

A server to return limited configuration information about the file and print services on the server.

As specified in [MS-CIFS] section 2.2.4.67, a file written to a printer share results in a print job being added to the printer queue. As specified in [MS-CIFS] section 2.2.4.5, a file is spooled to the printer when the file handle to a print file is closed.

1.4 Relationship to Other Protocols

The Remote Administration Protocol is implemented using the Server Message Block (SMB) Protocol. The data flow for the Remote Administration Protocol is identical to the data flow for the SMB Protocol, as specified in [MS-SMB].

A subset of the Remote Administration Protocol is used by the Common Internet File System (CIFS) Browser Protocol Specification [MS-BRWS].

A subset of the Remote Administration Protocol has been superseded by the Server Service Remote Protocol [MS-SRVS].

Enumeration of printer configuration information can also be done using the Print System Remote Protocol [MS-RPRN]. The Print System Remote Protocol provides richer semantics than the Remote Administration Protocol, and is the preferred access protocol for printer configuration. The Remote Administration Protocol will not be supported over Server Message Block Version 2.0 (SMB2) protocol. The Print System Remote Protocol will be supported over the SMB2 protocol.

The following figure shows the relationships among the Remote Administration Protocol and other protocols.

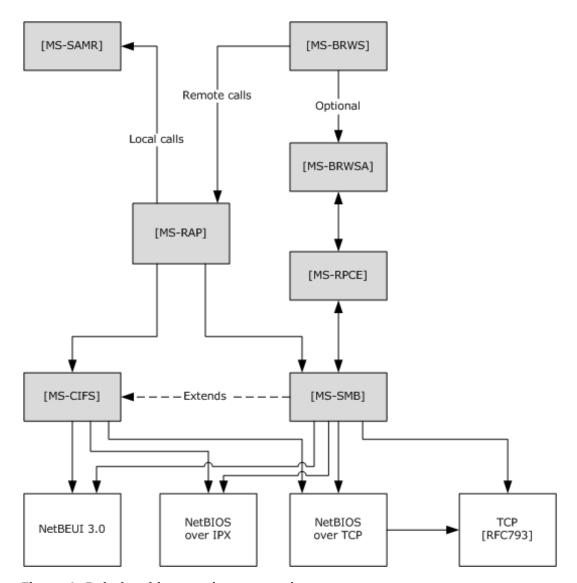


Figure 1: Relationships to other protocols

1.5 Prerequisites/Preconditions

The Remote Administration Protocol has the following preconditions:

- The SMB dialect negotiated between a Remote Administration Protocol client and a server has to be for Microsoft LAN Manager version 1.0 or later, as specified in [MS-SMB] section 3.2.4.2.2.
- The Remote Administration Protocol also relies on a client establishing a connection to an SMB server. Before a client can issue Remote Administration Protocol commands, it has to establish a connection to the server and successfully perform a TreeConnect SMB to the "IPC\$" **share** on the server. For more details about TreeConnect SMB and IPC\$ shares, see [MS-SMB] section 2.2.4.7.1, and [MS-CIFS] section 3.2.4.42.

1.6 Applicability Statement

The Remote Administration Protocol is used when a client, which is designed to interoperate with Microsoft LAN Manager 1.0, needs to retrieve information on a server. If a server requires interoperability with such clients, it implements this protocol.<1>

The Remote Administration Protocol is designed for 16-bit operating systems and is incapable of transmitting more than 64 KB of data in any protocol exchange.

1.7 Versioning and Capability Negotiation

This specification covers versioning in the following areas:

- Protocol Versions: The Remote Administration Protocol is supported in the following explicit dialects: LAN Manager 1.0, NT LAN Manager (NTLM) Protocol 0.12 (for more information, see [MS-NLMP]), and [MS-SMB]. These dialects are specified in [MS-SMB] section 2.2, and the negotiation of such is specified in [MS-SMB] section 1.7. For more information on the NTLM Protocol, see [NTLM].
- Security and Authentication Methods: The Remote Administration Protocol uses the security and authentication methods already present in the SMB Protocol. The SMB Protocol supports the following authentication methods: LANMAN, NTLMv1, NTLMv2, and Kerberos.
 These authentication methods are specified in [MS-SMB].
- Localization: The Remote Administration Protocol does not support localization or internationalization. Text strings are encoded in ASCII and are always transmitted as octets. If the octets are outside the ASCII range, 0x20-0x7F, the characters are interpreted in the code page of the processing system.
- Capability Negotiation: The Remote Administration Protocol has multiple modes that are implicitly detected by the Remote Administration Protocol at the command and protocol levels through mechanisms specified in [MS-SMB] section 2.2.

1.8 Vendor-Extensible Fields

There are no vendor-extensible fields in the Remote Administration Protocol. The commands that the Remote Administration Protocol processes can include vendor-extensible fields such as version information and descriptive text.

This protocol uses Win32 error codes as defined in [MS-ERREF] section 2.2. Implementations SHOULD<3> reuse those values with their indicated meanings. Choosing any other value runs the risk of a collision in the future.

1.9 Standards Assignments

The Remote Administration Protocol utilizes a single parameter assignment: the *Name* parameter is assigned the case sensitive string "\PIPE\LANMAN". For more information, see section 3.

2 Messages

2.1 Transport

The Remote Administration Protocol is implemented using the SMB_COM_TRANSACTION functionality in the SMB Protocol. A client of the Remote Administration Protocol MUST first connect to the SMB server and exchange the SMB_COM_NEGOTIATE, SMB_COM_SESSION_SETUP_ANDX, and SMB_COM_TREE_CONNECT_ANDX commands to establish the connection, as specified in [MS-SMB] section 3.2.4.2.

2.2 Message Syntax

The Remote Administration Protocol is a request/response protocol. A Remote Administration Protocol request is carried in a single SMB_COM_TRANSACTION request, and the Remote Administration Protocol response is carried in the SMB_COM_TRANSACTION response that corresponds to the request, as specified in [MS-CIFS] section 2.2.4.33.

All multiple-byte elements in the Remote Administration Protocol MUST be treated as **little-endian**, unless otherwise specified.

2.3 Information Levels

The Remote Administration Protocol supports the concept of an information level (or level of detail) required for a particular response. An information level is an unsigned 16-bit integer. A Remote Administration Protocol client requests a particular information level in a request, and the server responds with a structure in the **Data** field of the response corresponding to that information level. Numerically higher information levels provide more detailed information than lower information levels for a particular request/response pair. The following table specifies the requests, the supported information level for each request, and the response structures returned for this protocol.

Command	Information level	Response structure
NetServerGetInfo	0x0000	NetServerInfo0
	0x0001	NetServerInfo1
NetServerEnum2	0x0000	NetServerInfo0
	0x0001	NetServerInfo1
NetServerEnum3	0x0000	NetServerInfo0
	0x0001	NetServerInfo1
<u>NetShareEnum</u>	0x0000	NetShareInfo0
	0x0001	NetShareInfo1
	0x0002	NetShareInfo2
<u>NetShareGetInfo</u>	0x0000	NetShareInfo0
	0x0001	NetShareInfo1
	0x0002	NetShareInfo2
<u>NetPrintQEnum</u>	0x0000	PrintQueue0
	0x0001	PrintQueue1

Command	Information level	Response structure
	0x0002	PrintQueue1, PrintJobInfo1
	0x0003	PrintQueue3
	0x0004	PrintQueue3, PrintJobInfo2
	0×0005	PrintQueue5
<u>NetPrintQGetInfo</u>	0×0000	PrintQueue0
	0×0001	PrintQueue1
	0x0002	PrintQueue1, PrintJobInfo1
	0x0003	PrintQueue3
	0x0004	PrintQueue3, PrintJobInfo2
	0×0005	PrintQueue5
<u>NetPrintJobSetInfo</u>	0x0001, 0x0003	
<u>NetPrintJobGetInfo</u>	0×0000	PrintJobInfo0
	0×0001	PrintJobInfo1
	0x0002	PrintJobInfo2
	0x0003	PrintJobInfo3
<u>NetUserGetInfo</u>	0×0000	NetUserInfo0
	0×0001	NetUserInfo1
	0x0002	NetUserInfo2
	0×000A	NetUserInfo10
	0x000B	NetUserInfo11
<u>NetWkstaGetInfo</u>	0x000A	NetWkstaInfo10
NetWkstaUserLogon	0x0001	<u>NetWkstaUserLogonResponseData</u>
NetWkstaUserLogoff	0x0001	<u>NetWkstaUserLogoffResponseData</u>

2.4 String Field Length Limits

Many of the string elements specified in the Remote Administration Protocol have maximum length constraints associated with them. A client MUST NOT transmit strings that exceed the maximum length, as specified in the following tables. A server MUST fail a request if it receives a string that exceeds the maximum length by returning the associated Remote Administration Protocol response message with the Win32 error code set to ERROR_INVALID_PARAMETER (0x0057).

All text strings are encoded in ASCII and are received and transmitted as sequences of octets. The following tables specify the maximum character length, in bytes, for the string elements (not including a null-terminator) in various Remote Administration Protocol commands and structures, if any lengths are required for a particular string.

The following table lists the length limits for RAP commands.

RAP Command	Field Name	Maximum Characters
NetServerEnum2Request, NetServerEnum3Request	Domain	15
NetServerEnum3Request	FirstNameToReturn	15
NetPrintQGetInfoRequest	PrintQueueName	12
NetUserPasswordSet2Request	UserName	20
NetUserPasswordSet2Request	OldPassword	15
NetUserPasswordSet2Request	NewPassword	15

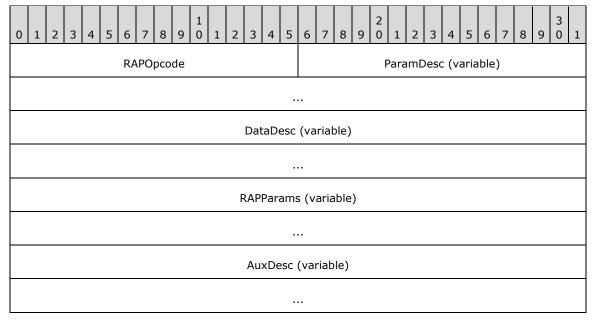
The following table lists the length limits for RAP structures.

RAP Structure	Field Name	Maximum Characters
PrintQueue1, PrintQueue3	PrintQName	12
PrintQueue1, PrintQueue3	SeparatorPageFilename	48
PrintQueue1, PrintQueue3	PrintProcessorDIIName	48
PrintQueue1, PrintQueue3	CommentString	48
PrintQueue1	PrinterDestinationsName	48
PrintJobInfo3	UserName	20
PrintJobInfo3	NotifyName	15
PrintJobInfo3	DataType	9
PrintJobInfo3	ParametersString	48
PrintJobInfo3	JobStatusString	48
PrintJobInfo1	JobComment	48
NetServerInfo0, NetServerInfo1	ServerName	16
NetServerInfo1	ServerComment	48
NetShareInfo0, NetShareInfo1	NetworkName	13
NetUserInfo11	Name	21
<u>NetWkstaUserLogonRequestData</u>	UserName	21
NetWkstaUserLogonRequestData	Password	15
NetWkstaUserLogonRequestData	WorkstationName	16
<u>NetWkstaUserLogonResponseData</u>	EffName	21
<u>NetWkstaUserLogoffRequestData</u>	Name	21
NetWkstaUserLogoffRequestData	Workstation	16

2.5 Message Definitions

2.5.1 RAP Request Message

Each Remote Administration Protocol request message MUST be transmitted in the parameters section of an SMB_COM_TRANSACTION protocol exchange (as specified in [MS-CIFS] section 2.2.4.33). The Remote Administration Protocol request message MUST have the following format.



RAPOpcode (2 bytes): The operation code for the particular operation. For more information on valid operation codes, see 2.5.4.

ParamDesc (variable): This value MUST be a null-terminated ASCII descriptor string. The server SHOULD<4> validate that the **ParamDesc** value passed by the client matches what is specified by the **RAPOpcode**. The following table specifies the descriptor character and the notation for each data type.

Descriptor	Data type	Format	
b	BYTE	Indicates bytes (octets). Can be followed by an ASCII number indicating number of bytes.	
D	unsigned long	Indicates parameter type of 32-bit integer (dword).	
е	ENTCOUNT	Indicates a word is to be received which shows the number of entries returned.	
F	PAD	Indicates Pad bytes (octets). Can be followed by an ASCII number indicating the number of bytes.	
g	BYTE *	Indicates a byte is to be received. Can be followed by an ASCII number indicating the number of bytes to receive.	
h	unsigned short *	Indicates a word is to be received.	
i	unsigned long *	Indicates a dword is to be received.	

Descriptor	Data type	Format	
L	RCVBUFLEN	16-bit integer containing length of receive data buffer in (16 bit) words.	
0	NULL	Indicates a NULL pointer.	
Р	PARAMNUM	Indicates number of parameters. A (16 bit) word.	
r	RCVBUF	Pointer to receive data buffer in response parameter section.	
S	SNDBUF	Pointer to send data buffer in request parameter section.	
Т	SNDBUFLEN	16-bit integer containing length of send data buffer in (16 bit) words.	
W	unsigned short	Indicates parameter type of 16 bit integer (word).	
Z	char	Indicates a null-terminated ASCII string present in the parameter area.	

DataDesc (variable): (Optional) If this value is specified, it MUST be a null-terminated ASCII descriptor string that describes the contents of the data returned to the client. <5> Certain **RAPOpcodes** specify a **DataDesc** field; for a list of Remote Administration Protocol commands that specify a **DataDesc** field, see section 2.5.5.

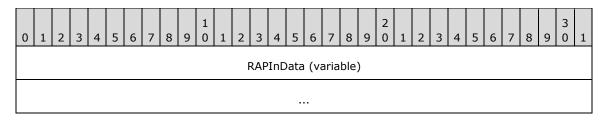
If no **DataDesc** field is specified for the Remote Administration Protocol command, this field MUST be set to null. The following table specifies the descriptor character and the notation for each data type.

Descriptor	Data type	Format
В	ВҮТЕ	Indicates item of data type 8-bit byte (octet). The indicated number of bytes is present in the data. Descriptor char can be followed by an ASCII number indicating the number of 8-bit bytes present.
D	unsigned long	Indicates data type of 32-bit integer (dword). Descriptor char can be followed by an ASCII number indicating the number of 32-bit words present.
N	AUXCOUNT	Indicates number of auxiliary data structures. The transaction response data section contains an unsigned 16-bit number corresponding to this data item.
0	NULL	Indicates a NULL pointer.
W	unsigned short	Indicates data type of 16-bit integer (word). Descriptor char can be followed by an ASCII number indicating the number of 16-bit words present.
Z	char *	Indicates a 32-bit pointer to a null-terminated ASCII string is present in the response parameter area. The actual string is in the response data area and the pointer in the parameter area points to the string in the data area. The high word of the pointer MUST be ignored. The converter word present in the response parameter section MUST be subtracted from the low 16-bit value to obtain an offset into the data area indicating where the data area resides.

RAPParams (variable): Remote Administration Protocol command-specific parameters, as specified in sections 2.5.5, 2.5.6, 2.5.7, 2.5.8, and 2.5.9.

AuxDesc (variable): (Optional) If this value is specified, it MUST be a null-terminated ASCII descriptor string that describes auxiliary data returned to the client. <6> If no **AuxDesc** field is specified for the Remote Administration Protocol command, this field MUST NOT be present. For the origin of the descriptor string values, see section 4.2.

In addition, if the command specifies that it also uses the **Data** field of the SMB_COM_TRANSACTION, the format of the **Data** field MUST be the following.

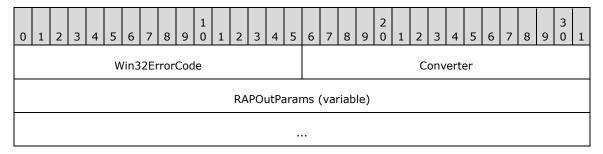


RAPInData (variable): Additional data for the Remote Administration Protocol request. This field MUST be present in the NetPrintJobSetInfoRequest command. This field cannot be present in any other command.

2.5.2 RAP Response Message

The response to a Remote Administration Protocol command consists of two parts. The first is transmitted in the **Parameters** field of the SMB_COM_TRANSACTION response; the second is transmitted in the **Data** field of the same SMB_COM_TRANSACTION response (as specified in [MS-CIFS] section 2.2.4.33).

The following MUST be the layout of the data in the SMB_COM_TRANSACTION response **Parameters** field.



Win32ErrorCode (2 bytes): This MUST be a 16-bit unsigned integer. It contains a Win32 error code representing the result of the Remote Administration Protocol command. The following table lists error codes that have particular meaning to the Remote Administration Protocol, as indicated in this specification.

Code/Value	Meaning
ERROR_SUCCESS 0x0000	No errors encountered.
ERROR_MORE_DATA 0x00EA	Additional data is available.
NERR_BufTooSmall 0x084B	The API return buffer is too small.
ERROR_INVALID_LEVEL 0x007C	The specified information level is not supported.
ERROR_INVALID_PARAMETER 0x0057	Data from the client is invalid.

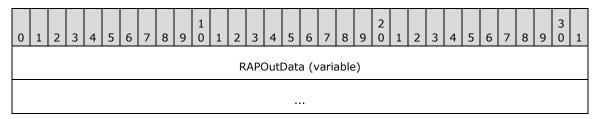
A Remote Administration Protocol server implementation can return Win32 error codes other than those listed in the preceding table. Any such error code SHOULD be drawn from the set of error

codes specified in [MS-ERREF], and the client MUST treat any error code not explicitly listed in the preceding table as a failure.

Converter (2 bytes): This field MUST contain a 16-bit signed integer, which a client MUST subtract from the string offset contained in the low 16 bits of a variable-length field in the Remote Administration Protocol response buffer. This is to derive the actual byte offset from the start of the response buffer for that field.

RAPOutParams (variable): (Optional) If present, this structure MUST contain the response information for the Remote Administration Protocol command in the corresponding Remote Administration Protocol request message. Certain **RAPOpcodes** require a RAPOutParams structure; for Remote Administration Protocol commands that require a RAPOutParams structure, see sections 2.5.5, 2.5.6, 2.5.7, 2.5.8, and 2.5.9.

If the **Win32ErrorCode** in the **Parameters** field is either ERROR_SUCCESS (0x0000) or ERROR_MORE_DATA (0x00EA), the **Data** field of the SMB_COM_TRANSACTION MUST contain the following:



RAPOutData (variable): This is the response data for the Remote Administration Protocol operation. The content of the RAPOutData structure varies according to the Remote Administration Protocol command and the parameters of each Remote Administration Protocol command. See Remote Administration Protocol responses for each Remote Administration Protocol command in sections 2.5.5, 2.5.6, 2.5.7, 2.5.8, and 2.5.9.

2.5.3 RAP Request/Response Summary Table

Some Remote Administration Protocol commands require the RAPOutParams structure, as specified in section <u>2.5.2</u>. The following table specifies the message request and response for a specific Remote Administration Protocol command as well as the data structure for the response.

Command	Request	Response	Response data field
<u>NetServerGetInfo</u>	NetServerGetInfoRequest	<u>NetServerGetInfoResponse</u>	NetServerInfo0, NetServerInfo1
NetServerEnum2	NetServerEnum2Request	NetServerEnum2Response	NetServerInfo0, NetServerInfo1
NetServerEnum3	NetServerEnum3Request	NetServerEnum3Response	NetServerInfo0, NetServerInfo1
NetShareEnum	NetShareEnumRequest	<u>NetShareEnumResponse</u>	NetShareInfo0, NetShareInfo1, NetShareInfo2
<u>NetShareGetInfo</u>	NetShareGetInfoRequest	<u>NetShareGetInfoResponse</u>	NetShareInfo0, NetShareInfo1, NetShareInfo2
NetPrintQEnum	NetPrintQEnumRequest	<u>NetPrintQEnumResponse</u>	PrintQueue0, PrintQueue1, PrintQueue3, PrintQueue5, PrintJobInfo1, PrintJobInfo2
<u>NetPrintQGetInfo</u>	NetPrintQGetInfoRequest	<u>NetPrintQGetInfoResponse</u>	PrintQueue0, PrintQueue1,

Command	Request	Response	Response data field
			PrintQueue3, PrintQueue5, PrintJobInfo1, PrintJobInfo2
<u>NetPrintJobGetInfo</u>	<u>NetPrintJobGetInfoRequest</u>	NetPrintJobGetInfoRespons	PrintJobInfo0, PrintJobInfo1, PrintJobInfo2, PrintJobInfo3
<u>NetPrintJobSetInfo</u>	<u>NetPrintJobSetInfoRequest</u>	<u>NetPrintJobSetInfoResponse</u>	
<u>NetPrintJobPause</u>	<u>NetPrintJobPauseRequest</u>	<u>NetPrintJobPauseResponse</u>	
NetPrintJobContinu e	NetPrintJobContinueReque st	NetPrintJobContinueRespon se	
<u>NetPrintJobDelete</u>	<u>NetPrintJobDeleteRequest</u>	NetPrintJobDeleteResponse	
NetUserPasswordS et2	NetUserPasswordSet2Request	NetUserPasswordSet2Respo nse	
<u>NetUserGetInfo</u>	NetUserGetInfoRequest	NetUserGetInfoResponse	NetUserInfo0, NetUserInfo1, NetUserInfo2, NetUserInfo10, NetUserInfo11
NetRemoteTOD	NetRemoteTODRequest	<u>NetRemoteTODResponse</u>	<u>TimeOfDayInfo</u>
<u>NetWkstaGetInfo</u>	<u>NetWkstaGetInfoRequest</u>	<u>NetWkstaGetInfoResponse</u>	NetWkstaInfo10
NetWkstaUserLogo n	NetWkstaUserLogonReque st	NetWkstaUserLogonRespon se	NetWkstaUserLogonResponse Data
NetWkstaUserLogof f	NetWkstaUserLogoffReque st	NetWkstaUserLogoffRespon se	NetWkstaUserLogoffResponse Data

2.5.4 RAP Opcodes

The following tables summarize Remote Administration Protocol command operation codes.

Server Commands

Command	Opcode
<u>NetServerGetInfo</u>	0x000D
NetServerEnum2	0x0068
NetServerEnum3	0x00D7

Share Commands

Command	Opcode			
<u>NetShareEnum</u>	0x0000			
NetShareGetInfo	0x0001			

Print Commands

Command	Opcode
<u>NetPrintQEnum</u>	0x0045
<u>NetPrintQGetInfo</u>	0x0046
<u>NetPrintJobSetInfo</u>	0x0093
<u>NetPrintJobGetInfo</u>	0x004D
<u>NetPrintJobPause</u>	0x0052
<u>NetPrintJobContinue</u>	0x0053
NetPrintJobDelete	0x0051

User Commands

Command	Opcode
NetUserPasswordSet2	0x0073
<u>NetUserGetInfo</u>	0x0038

Time Commands

The NetRemoteTOD command has an opcode of 0x005B.

Workstation Commands

Command	Opcode
<u>NetWkstaGetinfo</u>	0x003F
NetWkstaUserLogon	0x0084
NetWkstaUserLogoff	0x0085

2.5.5 RAP Server Commands

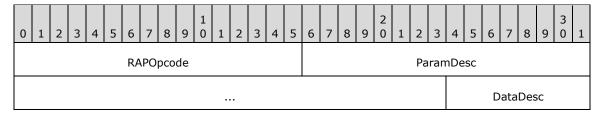
The following Remote Administration Protocol commands are for operations involving servers.

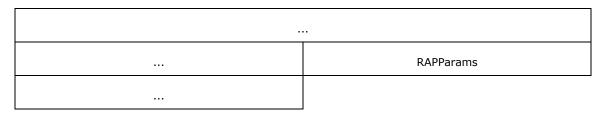
2.5.5.1 NetServerGetInfo Command

The NetServerGetInfo command returns information on the server.

2.5.5.1.1 RAP NetServerGetInfoRequest

The fields in the NetServerGetInfoRequest message MUST have the following format. <7>



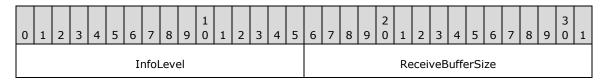


RAPOpcode (2 bytes): MUST be set to 0x000D. For more information, see section 2.5.1.

ParamDesc (5 bytes): MUST be set to "WrLh". For more information, see section 2.5.1.

DataDesc (7 bytes): MUST be set to "B16BBDz". For more information, see section 2.5.1.

RAPParams (4 bytes): The RAPParams structure MUST have the following format.

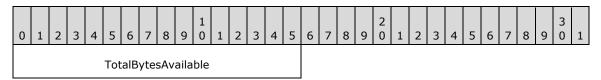


InfoLevel (2 bytes): A 16-bit unsigned integer that specifies the information level for the NetServerGetInfoRequest.

ReceiveBufferSize (2 bytes): A 16-bit unsigned integer that represents the maximum number of bytes of data that can be returned in the **Data** field of the SMB_COM_TRANSACTION response to the command.

2.5.5.1.2 RAP NetServerGetInfoResponse

The RAPOutParams RAP response to the NetServerGetInfo command is as follows. <8>



TotalBytesAvailable (2 bytes): A 16-bit unsigned integer that represents the number of bytes required to hold the server information requested.

If the **InfoLevel** specified in the NetServerGetInfo is 0, and the response is not an error, the RAPOutData field of the SMB_COM_TRANSACTION response MUST be filled with a NetServerInfo0 structure.

If the **InfoLevel** specified in the NetServerGetInfo is 1, and the response is not an error, the RAPOutData field of the SMB_COM_TRANSACTION response MUST be filled with a NetServerInfo1 structure.

2.5.5.2 NetServerEnum2

The NetServerEnum2 command specifies that the server is to return its list of servers to the client.ServerEnum2ServerEnum2<a href="Se

2.5.5.2.1 RAP NetServerEnum2Request

The fields in the NetServerEnum2Request message MUST be set as follows.

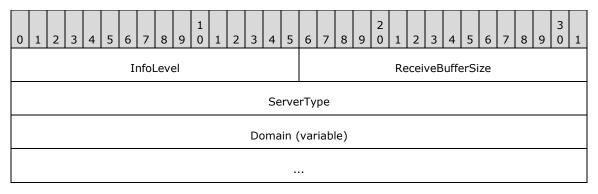
() 1	1	2	3	4	5	6	7	8	9	1	1	2	3	4	5	6	7	8	9	2	1	2	3	4	5	6	7	8	9	3	1
	RAPOpcode																F	ara	mE	esc	(v	aria	ble)								
	DataDesc (variable)																															
	RAPParams (variable)																															

RAPOpcode (2 bytes): MUST be set to 0x0068. For more information, see section 2.5.1.

ParamDesc (variable): MUST be set to "WrLehDO" if the *Domain* parameter is not specified, or set to "WrLehDz". For more information, see section 2.5.1.

DataDesc (variable): If **InfoLevel** shown in the following packet diagram is set to 0x0000, this MUST be set to "B16"; if **InfoLevel** is set to 0x0001, this MUST be set to "B16BBDz". For more information, see section 2.5.1.

RAPParams (variable): The RAPParams structure MUST be as follows:



InfoLevel (2 bytes): A 16-bit unsigned integer that specifies the information level for the NetServerEnum2Request.

ReceiveBufferSize (2 bytes): A 16-bit unsigned integer that represents the maximum number of bytes of data that can be returned in the **Data** field of the SMB_COM_TRANSACTION response to the command.

ServerType (4 bytes): A 32-bit set of flags used to filter servers in the response to the NetServerEnum2 command. The **ServerType** field MUST be a bitmask composed of the possible values in the following table.

All unused bits SHOULD be set to zero when sent and MUST be ignored on receipt. If SV_TYPE_ALL (0xfffffff) is requested, the server MUST return all types of servers and MUST ignore unused bits.

Val	lue	Meaning
SV	_TYPE_WORKSTATION	A server running the WorkStation Service

Value	Meaning
0x00000001	
SV_TYPE_SERVER 0x00000002	A server running the Server Service
SV_TYPE_SQLSERVER 0x00000004	Any server running with SQL Server
SV_TYPE_DOMAIN_CTRL 0x00000008	Primary domain controller
SV_TYPE_DOMAIN_BAKCTRL 0x00000010	Backup domain controller
SV_TYPE_TIME_SOURCE 0x00000020	Server is available as a time source for network time synchronization
SV_TYPE_AFP 0x00000040	Apple File Protocol server
SV_TYPE_NOVELL 0x00000080	Novell server
SV_TYPE_DOMAIN_MEMBER 0x00000100	LAN Manager 2.x domain member
SV_TYPE_PRINTQ_SERVER 0x00000200	Server sharing print queue
SV_TYPE_DIALIN_SERVER 0x00000400	Server running dial-in service
SV_TYPE_SERVER_UNIX, SV_TYPE_XENIX_SERVER 0x00000800	Unix or Xenix server
SV_TYPE_NT 0x00001000	Windows NT operating system, Windows 2000 operating system, Windows XP operating system, Windows Server 2003 operating system, Windows Vista operating system, Windows 7 operating system, Windows 8 operating system, Windows Server 2008 operating system, Windows Server 2012 operating system
SV_TYPE_WFW 0x00002000	Server running Windows for Workgroups
SV_TYPE_SERVER_MFPN 0x00004000	Microsoft File and Print for NetWare
SV_TYPE_SERVER_NT 0x00008000	Windows 2000 Server operating system, Windows Server 2003, or a server that is not a domain controller
SV_TYPE_POTENTIAL_BROWSER 0x00010000	Server that can run the browser service
SV_TYPE_BACKUP_BROWSER 0x00020000	Server running a browser service as backup

Value	Meaning
SV_TYPE_MASTER_BROWSER 0x00040000	Server running the master browser service
SV_TYPE_DOMAIN_MASTER 0x00080000	Server running the domain master browser
SV_TYPE_WINDOWS 0x00400000	Windows 95 operating system, Windows 98 operating system, or Windows Millennium Edition operating system
SV_TYPE_DFS 0x00800000	Root of a DFS tree
SV_TYPE_CLUSTER_NT 0x01000000	Server clusters available in the domain
SV_TYPE_TERMINALSERVER 0x02000000	Terminal server
SV_TYPE_CLUSTER_VS_NT 0x04000000	Cluster virtual servers available in the domain
SV_TYPE_DCE 0x10000000	IBM DSS (Directory and Security Services) or equivalent
SV_TYPE_ALTERNATE_XPORT 0x20000000	Return list for alternate transport<10>
SV_TYPE_LOCAL_LIST_ONLY 0x40000000	Servers maintained by the browser
SV_TYPE_DOMAIN_ENUM 0x80000000	Primary domain
SV_TYPE_ALL 0xfffffff	Return all of the servers mentioned previously

Domain (variable): If the **ParamDesc** is "WrLehDz", this field MUST contain a null-terminated ASCII string that represents the name of the workgroup or domain for which to enumerate computers. If the ParamDesc is "WrLehD0", then this field MUST NOT be present. If this string is not present or is empty (a single null byte), the server MUST return the list of servers for the server's current domain or workgroup.

2.5.5.2.2 RAP NetServerEnum2Response

The RAPOutParams structure for the NetServerEnum2 Command MUST be as follows.



EntriesReturned (2 bytes): A 16-bit unsigned integer that represents the number of fixed-size NetServerInfo0 or NetServerInfo1 data structures returned in the **Data** field of the SMB_COM_TRANSACTION response to the NetServerEnum2Request.

EntriesAvailable (2 bytes): A 16-bit unsigned integer that represents the total number of servers available on the server.

For error conditions and error responses, see section 3.2.5.12.

If the **InfoLevel** specified in the NetServerEnum2Request is 0x0000, the **RAPOutData** field of the SMB_COM_TRANSACTION response MUST be filled with an array of EntriesReturned NetServerInfo0 structures.

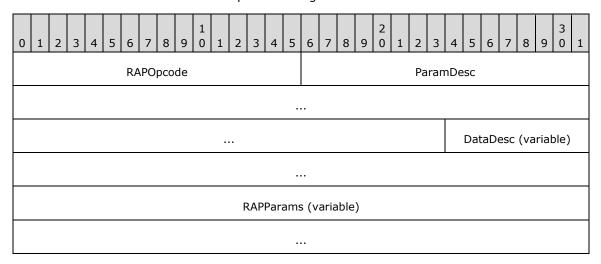
If the **InfoLevel** specified in the NetServerEnum2Request is 0x0001, the **RAPOutData** field of the SMB_COM_TRANSACTION response MUST be filled with an array of EntriesReturned NetServerInfo1 structures.

2.5.5.3 NetServerEnum3 Command

The $\underline{\text{NetServerEnum3}}$ command specifies that the server MUST return to the client a list of servers that exist on the network.<11>

2.5.5.3.1 RAP NetServerEnum3Request

The fields in the NetServerEnum3Request message MUST be set as follows.




RAPOpcode (2 bytes): MUST be set to 0x00D7. For more information see section 2.5.1.

ParamDesc (9 bytes): MUST be set to "WrLehDzz". For more information see section 2.5.1.

DataDesc (variable): If the **InfoLevel** in the following packet diagram is set to 0x0000, this MUST be set to "B16"; if the **InfoLevel** is set to 0x0001, this MUST be set to "B16BBDz". For more information see section 2.5.1.

RAPParams (variable): The **RAPParams** structure MUST be as follows.



FirstNameToReturn (variable)

InfoLevel (2 bytes): A 16-bit unsigned integer that specifies the information level for the NetServerEnum3Request.

ReceiveBufferSize (2 bytes): A 16-bit unsigned integer that represents the maximum bytes of data that can be returned in the **Data** field of the SMB_COM_TRANSACTION response to the command.

ServerType (4 bytes): A 32-bit set of flags used to filter servers in the response to the NetServerEnum3 command. The **ServerType** field MUST be a bitmask composed of the following possible values.

Value	Meaning
SV_TYPE_WORKSTATION 0x00000001	A server running the WorkStation Service
SV_TYPE_SERVER 0x00000002	A server running the Server Service
SV_TYPE_SQLSERVER 0x00000004	Any server running with SQL Server
SV_TYPE_DOMAIN_CTRL 0x00000008	Primary domain controller
SV_TYPE_DOMAIN_BAKCTRL 0x00000010	Backup domain controller
SV_TYPE_TIME_SOURCE 0x00000020	Server is available as a time source for network time synchronization
SV_TYPE_AFP 0x00000040	Apple File Protocol server
SV_TYPE_NOVELL 0x00000080	Novell server
SV_TYPE_DOMAIN_MEMBER 0x00000100	LAN Manager 2.x domain member
SV_TYPE_PRINTQ_SERVER 0x00000200	Server sharing print queue
SV_TYPE_DIALIN_SERVER 0x00000400	Server running dial-in service
SV_TYPE_SERVER_UNIX, SV_TYPE_XENIX_SERVER 0x00000800	Unix or Xenix server
SV_TYPE_NT	Windows NT, Windows 2000, Windows XP, Windows Server 2003, Windows Vista, Windows 7, Windows Server 2008,

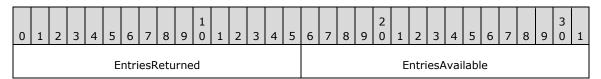
Value	Meaning
0x00001000	Windows Server 2008 R2, Windows 8, or Windows Server 2012
SV_TYPE_WFW 0x00002000	Server running Windows for Workgroups
SV_TYPE_SERVER_MFPN 0x00004000	Microsoft File and Print for NetWare
SV_TYPE_SERVER_NT 0x00008000	Windows 2000 Server, Windows Server 2003, or a server that is not a domain controller
SV_TYPE_POTENTIAL_BROWSER 0x00010000	Server that can run the browser service
SV_TYPE_BACKUP_BROWSER 0x00020000	Server running a browser service as backup
SV_TYPE_MASTER_BROWSER 0x00040000	Server running the master browser service
SV_TYPE_DOMAIN_MASTER 0x00080000	Server running the domain master browser
SV_TYPE_WINDOWS 0x00400000	Windows 95, Windows 98, or Windows Millennium Edition
SV_TYPE_DFS 0x00800000	Root of a DFS tree
SV_TYPE_CLUSTER_NT 0x01000000	Server clusters available in the domain
SV_TYPE_TERMINALSERVER 0x02000000	Terminal server
SV_TYPE_CLUSTER_VS_NT 0x04000000	Cluster virtual servers available in the domain
SV_TYPE_DCE 0x10000000	IBM DSS (Directory and Security Services) or equivalent
SV_TYPE_ALTERNATE_XPORT 0x20000000	Return list for alternate transport
SV_TYPE_LOCAL_LIST_ONLY 0x40000000	Servers maintained by the browser
SV_TYPE_DOMAIN_ENUM 0x80000000	Primary domain
SV_TYPE_ALL 0xFFFFFFF	All servers

Domain (variable): A null-terminated ASCII string that represents the name of the workgroup or domain for which to enumerate computers.

FirstNameToReturn (variable): This field MUST contain a null-terminated ASCII string with a maximum length of 16 bytes, including the null-terminator. This string MUST specify the name of the first server that the RAP server MUST return in its enumeration. If this parameter is empty (a single null byte), the server MUST return entries starting with the first server in the list. See section 3.2.5.15.

2.5.5.3.2 RAP NetServerEnum3Response

The RAPOutParams structure for the NetServerEnum3 Command MUST be as follows.



EntriesReturned (2 bytes): A 16-bit unsigned integer that represents the number of fixed-size NetServerInfo0 or NetServerInfo1 data structures returned in the **Data** field of the SMB_COM_TRANSACTION response to the NetServerEnum3Request.

EntriesAvailable (2 bytes): A 16-bit unsigned integer that represents the total number of servers available for enumeration on this network.

For error conditions and error responses, see section 3.2.5.15.

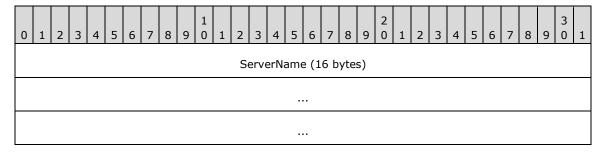
If the **InfoLevel** specified in the NetServerEnum3Request is 0x0000, the **RAPOutData** field of the SMB_COM_TRANSACTION response MUST be filled with an array of **EntriesReturned** NetServerInfo0 structures.

If the **InfoLevel** specified in the NetServerEnum3Request is 0x0001, the **RAPOutData** field of the SMB_COM_TRANSACTION response MUST be filled with an array of **EntriesReturned** NetServerInfo1 structures.

2.5.5.4 RAP Server Response Structures

2.5.5.4.1 NetServerInfo0 Data Structure

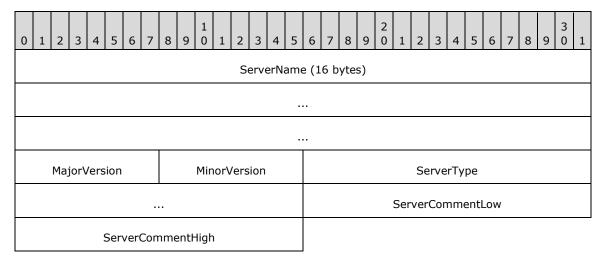
The NetServerInfo0 structure MUST be returned by the server in the **Data** field of the SMB_COM_TRANSACTION response that corresponds to a <u>NetServerEnum2</u> command, a <u>NetServerEnum3</u> command, or a <u>NetServerGetInfoRequest</u> command when the *InfoLevel* parameter to the command is 0x0000.



ServerName (16 bytes): A 16-character null-terminated ASCII string that contains the NetBIOS name (as specified in [RFC1001]] section 5.2) of the server. The **ServerName** field MUST be padded to 16 bytes with null characters.

2.5.5.4.2 NetServerInfo1 Data Structure

The NetServerInfo1 structure is returned by the server in the **Data** field of the SMB_COM_TRANSACTION response that corresponds to a <u>NetServerEnum2</u> command, a <u>NetServerEnum3</u> command, or a <u>NetServerGetInfo Command</u> when the *InfoLevel* parameter to the command is 0x0001.



- **ServerName (16 bytes):** A 16-character null-terminated ASCII string that MUST contain the NetBIOS name of the server (as specified in [RFC1001]] section 5.2). The **ServerName** field MUST be padded to 16 bytes with null characters.
- **MajorVersion (1 byte):** An 8-bit unsigned integer that represents the major version of the specified server.<12>
- **MinorVersion (1 byte):** An 8-bit unsigned integer that represents the minor version of the specified server.<a><13>
- **ServerType (4 bytes):** A 32-bit unsigned integer that specifies the type of software the computer is running. This field has the same syntax and semantics as the **ServerType** specified in section <u>2.5.5.2.1</u>.
- **ServerCommentLow (2 bytes):** A 16-bit unsigned integer that represents the offset, in bytes, from the start of the response to a null-terminated ASCII string allocated in the response block (see section <u>2.5.11</u>) that MUST specify the purpose of the server.

Before using this value, the Remote Administration Protocol client MUST subtract the **Converter** field specified in section <u>2.5.2</u> from the **ServerCommentLow** value and then use that result as the offset within the response.

ServerCommentHigh (2 bytes): Unused. Can be set to any arbitrary value when sent, and MUST be ignored on receipt.

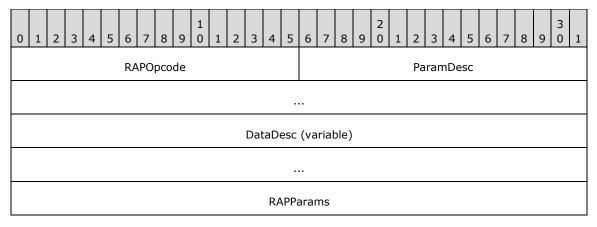
2.5.6 RAP Share Commands

2.5.6.1 NetShareEnum Command

The NetShareEnum command MUST return to the client information on each list of shared resources.

2.5.6.1.1 RAP NetShareEnumRequest

The fields in the NetShareEnumRequest message MUST be set as follows. <14>



RAPOpcode (2 bytes): MUST be set to 0x0000. For more information see section 2.5.1.

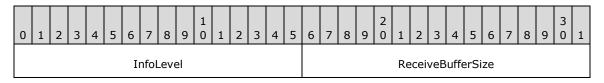
ParamDesc (6 bytes): MUST be set to "WrLeh". For more information see section 2.5.1.

DataDesc (variable): For more information, see section 2.5.1.

This field takes the following values.

Value	Meaning
"B13"	MUST be set to this value if <i>InfoLevel</i> is 0x0000.
"B13BWz"	MUST be set to this value if <i>InfoLevel</i> is 0x0001.
"B13BWzWWWzB9B"	MUST be set to this value if <i>InfoLevel</i> is 0x0002.

RAPParams (4 bytes): The RAPParams structure MUST be as follows.

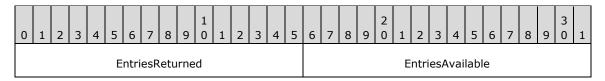


InfoLevel (2 bytes): A 16-bit unsigned integer that specifies the information level for NetShareEnumRequest.

ReceiveBufferSize (2 bytes): A 16-bit unsigned integer that represents the maximum number of bytes of data that can be returned in the **Data** field of the SMB_COM_TRANSACTION response to the command.

2.5.6.1.2 RAP NetShareEnumResponse

The RAPOutParams structure for the NetShareEnum command MUST be as follows. <15>



EntriesReturned (2 bytes): A 16-bit unsigned integer that represents the number of fixed size NetShareInfo0, NetShareInfo0, or NetShareInfo0 data structures returned in the Data field of the SMB_COM_TRANSACTION response to the Remote Administration Protocol NetShareEnumRequest.

EntriesAvailable (2 bytes): A 16-bit unsigned integer that represents the number of **shares** on the server.

For error conditions and error responses, see section 3.2.5.1.

If the **InfoLevel** specified in the NetShareEnumRequest is 0, the **RAPOutData** field of the SMB_COM_TRANSACTION response MUST be filled with an array of **EntriesReturned** NetShareInfo0 structures.

If the **InfoLevel** specified in the NetShareEnumRequest is 1, the **RAPOutData** field of the SMB_COM_TRANSACTION response MUST be filled with an array of **EntriesReturned** NetShareInfo1 structures.

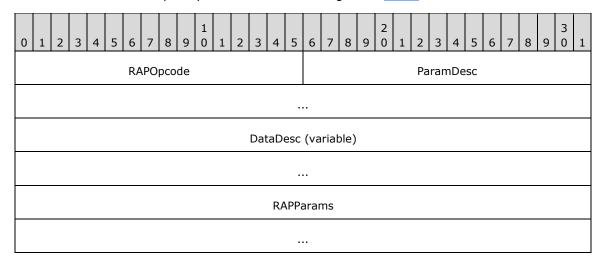
If the **InfoLevel** specified in the NetShareEnumRequest is 2, the **RAPOutData** field of the SMB_COM_TRANSACTION response MUST be filled with an array of **EntriesReturned** NetShareInfo2 structures.

2.5.6.2 NetShareGetInfo Command

The NetShareGetInfo command returns information about shared resources.

2.5.6.2.1 NetShareGetInfoRequest

The NetShareGetInfoRequest packet has the following fields. <16>

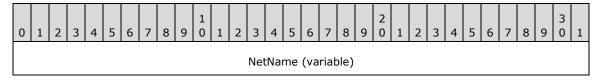


RAPOpcode (2 bytes): MUST be set to 0x0001. For more information, see section 2.5.1.

ParamDesc (6 bytes): MUST be set to "zWrLh". For more information, see section 2.5.1.

DataDesc (variable): If **InfoLevel** in the following packet diagram is set to 0x0000, this MUST be set to "B13"; if **InfoLevel** is set to 0x0001, this MUST be set to "B13BWz"; if **InfoLevel** is set to 0x0002, this MUST be set to "B13BWzWWWzB9B". For more information, see section 2.5.1.

RAPParams (8 bytes): The RAPParams structure MUST be as follows.



	:
InfoLevel	ReceiveBufferSize

NetName (variable): A null-terminated ASCII string that contains the name of the share about which to retrieve information.

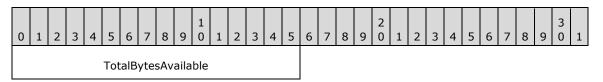
InfoLevel (2 bytes): A 16-bit unsigned integer that specifies the information level for the request. This MUST be set to 0, 1, or 2.

Value	Meaning
0	Information level 0
1	Information level 1
2	Information level 2

ReceiveBufferSize (2 bytes): A 16-bit unsigned integer that represents the maximum number of bytes of data that can be returned in the Data field of the SMB_COM_TRANSACTION response to the command.

2.5.6.2.2 NetShareGetInfoResponse

The RAPOutParams structure for the NetShareGetInfo Command has the following fields. <17>



TotalBytesAvailable (2 bytes): A 16-bit unsigned integer that represents the number of bytes required to hold the server information requested.

If the **InfoLevel** specified in the NetShareGetInfo is 0, and the response is not an error, the RAPOutData field of the SMB_COM_TRANSACTION response MUST be filled with a <u>NetShareInfo0</u> structure.

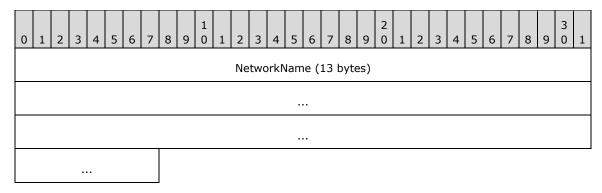
If the InfoLevel specified in the NetShareGetInfo is 1, and the response is not an error, the RAPOutData field of the SMB_COM_TRANSACTION response MUST be filled with a $\underbrace{NetShareInfo1}_{Structure}$ structure.

If the **InfoLevel** specified in the NetShareGetInfo is 2, and the response is not an error, the RAPOutData field of the SMB_COM_TRANSACTION response MUST be filled with a NetShareInfo2 structure.

2.5.6.3 RAP Share Response Structures

2.5.6.3.1 NetShareInfo0 Data Structure

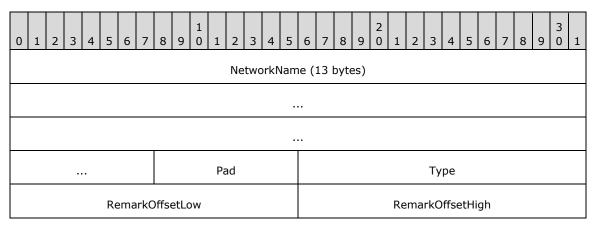
The NetShareInfo0 data structure has the following fields.



NetworkName (13 bytes): A 13-character null-terminated ASCII string that specifies the name of the share. If the name is shorter than 13 bytes, the NetworkName field MUST be filled with null characters up to 13 bytes in length. If the name of the share is longer than 13 bytes, it MUST NOT be included in the enumeration.

2.5.6.3.2 NetShareInfo1 Data Structure

The NetShareInfo1 data structure has the following fields.



NetworkName (13 bytes): A 13-character, null-terminated ASCII string that specifies the name of the **share**. If the name is shorter than 13 bytes, the **NetworkName** field MUST be filled with null characters up to 13 bytes in length. If the name of the share is longer than 13 bytes, it MUST NOT be included in the enumeration.

Pad (1 byte): Can be set to any arbitrary value when sent, and MUST be ignored on receipt.

Type (2 bytes): A 16-bit unsigned integer that specifies the type of the share. The **Type** field has the following possible values.

Value	Meaning
0x0000	Disk directory tree
0x0001	Printer queue
0x0002	Communications device
0x0003	Interprocess communication (IPC)

RemarkOffsetLow (2 bytes): A 16-bit unsigned integer that represents the offset, in bytes, from the start of the response to a null-terminated ASCII string allocated in the response block (see section 2.5.11). The string is an optional comment about the share.

Before using this value, the Remote Administration Protocol client MUST subtract the **Converter** field, as specified in section 2.5.2 from the **RemarkOffsetLow** value, and then use that result as the offset within the response.

RemarkOffsetHigh (2 bytes): Unused. Can be set to any arbitrary value when sent, and MUST be ignored on receipt.

2.5.6.3.3 NetShareInfo2 Data Structure

The NetShareInfo2 data structure has the following fields.

0	1	2	3	4	5	6	7	8	9	1 0	1	2	3	4	5	6	7	8	9	2	1	2	3	4	5	6	7	8	9	3	1
	NetworkName (13 bytes)																														
											Pa	ad											Ту	ре							
					Re	ema	ırkC	Offs	etLo	ow											Re	ma	rkO	ıffse	etHi	gh					
						Pe	rmi	ssic	ons													N	1ax	Use	s						
						Cu	rrer	ntU	ses												ı	Path	nOff	set	Low	ı					
PathOffsetHigh Password																															
	Pad2																														

NetworkName (13 bytes): A 13-character null-terminated ASCII string that specifies the name of the share. If the name is shorter than 13 bytes, the NetworkName field MUST be filled with null characters up to 13 bytes in length. If the name of the share is longer than 13 bytes, it MUST NOT be included in the enumeration.

Pad (1 byte): SHOULD be set to zero when sent, and MUST be ignored on receipt.

Type (2 bytes): A 16-bit unsigned integer that specifies the type of the share. The possible values for Type are as follows.

Value	Meaning
STYPE_DISKTREE 0x0000	Disk directory tree
STYPE_PRINTQ 0x0001	Printer queue

Value	Meaning
STYPE_DEVICE 0x0002	Communications device
STYPE_IPC 0x0003	Interprocess communication (IPC)

RemarkOffsetLow (2 bytes): A 16-bit unsigned integer that represents the offset, in bytes, from the start of the response to a null-terminated ASCII string allocated in the response block (see section 2.5.11). The string is an optional comment about the share. Before using this value, the RAP client MUST subtract the Converter field specified in section 2.5.2 from the RemarkOffsetLow value, and then use that result as the offset within the response.

RemarkOffsetHigh (2 bytes): Unused. Can be set to any arbitrary value when sent, and MUST be ignored on receipt.

Permissions (2 bytes): Obsolete value representing the access allowed in share-level security scenarios. SHOULD be set to zero when sent, and MUST be ignored on receipt.

MaxUses (2 bytes): The maximum number of users that are allowed to concurrently access this share.

CurrentUses (2 bytes): The current number of users accessing this share.

PathOffsetLow (2 bytes): A 16-bit unsigned integer that represents the offset, in bytes, from the start of the response to a null-terminated ASCII string allocated in the response block (see section 2.5.11) that specifies the local path of the share on the server. Before using this value, the RAP client MUST subtract the Converter field specified in section 2.5.2 from the PathOffsetLow value, and then use that result as the offset within the response.

PathOffsetHigh (2 bytes): Unused. Can be set to any arbitrary value when sent, and MUST be ignored on receipt.

Password (9 bytes): A null-terminated ASCII string containing the password for password-protected shares. This value is only used for legacy share-level security, and SHOULD be set to an empty string.

Pad2 (1 byte): SHOULD be set to zero when sent, and MUST be ignored on receipt.

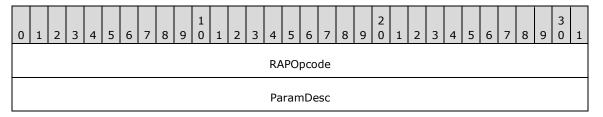
2.5.7 RAP Print Commands

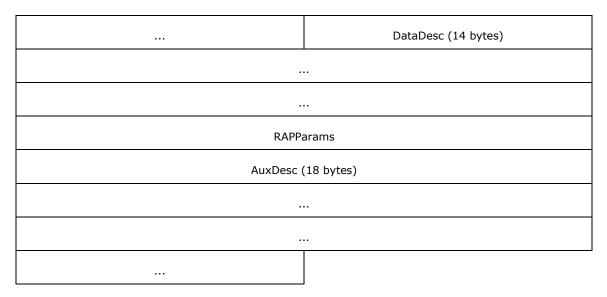
2.5.7.1 NetPrintQEnum Command

The <u>NetPrintQEnum</u> command enables the server to return information that is an enumeration of the **print queues** on the server.

2.5.7.1.1 RAP NetPrintQEnumRequest

The fields in the NetPrintQEnumRequest message MUST be set as follows. <18>





RAPOpcode (4 bytes): MUST be set to 0x0045. For more information see section 2.5.1.

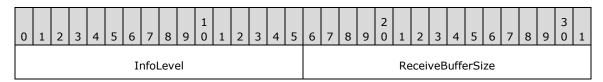
ParamDesc (6 bytes): MUST be set to "WrLeh". For more information see section 2.5.1.

DataDesc (14 bytes): The value of **DataDesc** MUST be set according to the value of **InfoLevel**.<19>

DataDesc Value	InfoLevel Value
"B13"	0x0000
"B13BWWWzzzzzWW"	0x0001
"B13BWWWzzzzzWN"	0x0002
"zWWWWzzzzWWzzl"	0x0003
"zWWWWzzzzWNzzI"	0x0004
"z"	0x0005

For more information, see section 2.5.1.

RAPParams (4 bytes): The RAPParams structure MUST be as follows.



InfoLevel (2 bytes): A 16-bit unsigned integer that specifies the information level for NetPrintQEnumRequest.

ReceiveBufferSize (2 bytes): A 16-bit unsigned integer that represents the maximum number of bytes of data that can be returned in the **Data** field of the SMB_COM_TRANSACTION response to the command.

AuxDesc (18 bytes): MUST be set to "WB21BB16B10zWWzDDz".

2.5.7.1.2 RAP NetPrintQEnumResponse

The RAPOutParams structure for the NetPrintQEnumResponse is as follows. <20>

	0	1	2	3	4	5	6	7	8	9	1	1	2	3	4	5	6	7	8	9	2	1	2	3	4	5	6	7	8	9	3	1
EntriesReturned																Е	ntri	esA	vai	labl	e											

EntriesReturned (2 bytes): A 16-bit unsigned integer that represents the number of fixed-size **PrintQueue** data structures (such as PrintQueue5) returned in the **Data** field of the SMB COM TRANSACTION response to NetPrintQEnumRequest.

EntriesAvailable (2 bytes): A 16-bit unsigned integer that represents the number of **print queues** that are available on the server.

For error conditions and error responses, see section 3.2.5.4.

If the **InfoLevel** specified in the NetPrintQEnumRequest is 0, and the response is not an error, the **RAPOutData** field of the SMB_COM_TRANSACTION response MUST be filled with an array of PrintQueue0 structures of length **EntriesReturned**. For rules on how to initialize the data structures, see section 3.2.5.4.

If the **InfoLevel** specified in NetPrintQEnumRequest is 1, and the response is not an error, the **RAPOutData** field of the SMB_COM_TRANSACTION response SHOULD be filled with an array of **EntriesReturned** PrintQueue1 data structures. For rules on how to initialize the data structures, see section $3.2.5.4.\underline{<21>}$

If the **InfoLevel** specified in NetPrintQEnumRequest is 2, and the response is not an error, the NetPrintQEnumRequest field of the SMB_COM_TRANSACTION response MUST be filled with an array of **EntriesReturned** PrintQueue1 data structures. Following each PrintQueue1 structure, the **RAPOutData** field MUST contain as many PrintJobInfo1 structures as are represented in the **PrintJobCount** field in the PrintQueue1 structure. For rules on how to initialize the data structures, see section 3.2.5.4.22>

If the **InfoLevel** specified in NetPrintQEnumRequest is 3, and the response is not an error, the **RAPOutData** field of the SMB_COM_TRANSACTION response MUST be filled with an array of **EntriesReturned** PrintQueue3 data structures.

If the **InfoLevel** specified in NetPrintQEnumRequest is 4, and the response is not an error, the **RAPOutData** field of the SMB_COM_TRANSACTION response MUST be filled with an array of **EntriesReturned** PrintQueue3 data structures. Following each PrintQueue3 structure, the **RAPOutData** field MUST contain as many PrintJobInfo2 structures as are represented in the **PrintJobCount** field in the PrintQueue3 structure. For rules on how to initialize the data structures, see section 3.2.5.4.

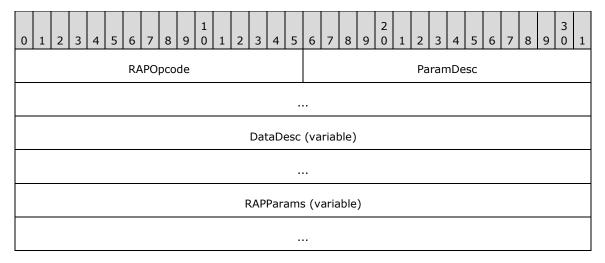
If the **InfoLevel** specified in the NetPrintQEnumRequest is 5, and the response is not an error, the **RAPOutData** field of the SMB_COM_TRANSACTION response MUST be filled with an array of **EntriesReturned** PrintQueue5 data structures. For rules on how to initialize the data structures, see section 3.2.5.4.

2.5.7.2 NetPrintQGetInfo Command

The <u>NetPrintOGetInfo</u> command specifies that the server is to return information on the named **print queue** on the server.

2.5.7.2.1 RAP NetPrintQGetInfoRequest

The fields in the NetPrintQGetInfoRequest message MUST be set as follows. <23>



RAPOpcode (2 bytes): MUST be set to 0x0046. For more information see section 2.5.1.

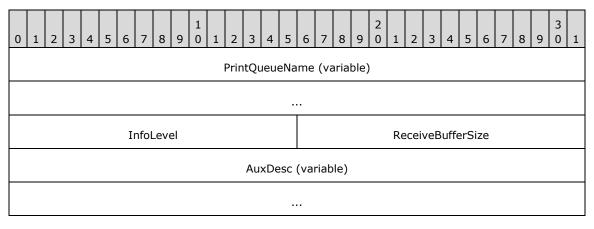
ParamDesc (6 bytes): MUST be set to "zWrLh". For more information see section 2.5.1.

DataDesc (variable): The value of **DataDesc** MUST be set according to the value of **InfoLevel**.<24>

DataDesc Value	InfoLevel Value
"B13"	0x0000
"B13BWWWzzzzzWW"	0x0001
"B13BWWWzzzzzWN"	0x0002
"zWWWWzzzzWWzzl"	0x0003
"zWWWWzzzzWNzzI"	0x0004
"z"	0x0005

For more information see section 2.5.1.

RAPParams (variable): The **RAPParams** structure MUST be as follows.



PrintQueueName (variable): A null-terminated ASCII string that specifies the name of the **print queue** to retrieve.

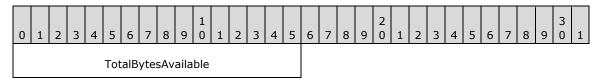
InfoLevel (2 bytes): A 16-bit unsigned integer that specifies the information level for NetPrintOGetInfoRequest.

ReceiveBufferSize (2 bytes): A 16-bit unsigned integer that represents the maximum number of bytes of data that can be returned in the **Data** field of the SMB_COM_TRANSACTION response to the command.

AuxDesc (variable): If **InfoLevel** is set to 0x0002, this MUST be set to "WB21BB16B10zWWzDDz". If **InfoLevel** is set to 0x0000 or 0x0003, this field MUST NOT be present.

2.5.7.2.2 RAP NetPrintQGetInfoResponse

The RAPOutParams structure responds to the NetPrintQGetInfo command as follows.COLORED RAPOUtParams structure responds to the NetPrintQGetInfo command as follows.COLORED RAPOUtParams structure responds to the NetPrintQGetInfo command as follows.COLORED RAPOUtParams structure responds to the NetPrintQGetInfo command as follows.COLORED RAPOUtParams structure responds to the NetPrintQGetInfo command as follows.COLORED RAPOUtParams structure responds to the MetPrintQGetInfo command as follows.



TotalBytesAvailable (2 bytes): A 16-bit unsigned integer that represents the number of bytes required to hold the information request for the named **print queue**.

If the **InfoLevel** specified in the <u>NetPrintQGetInfoRequest</u> is 0, and the response is not an error, the **RAPOutData** field of the SMB_COM_TRANSACTION response MUST be filled with a <u>PrintQueue0</u> structure. For rules on how to initialize the data structures, see section 3.2.5.5.

If the **InfoLevel** specified in NetPrintQGetInfoRequest is 1, and the response is not an error, the **RAPOutData** field of the SMB_COM_TRANSACTION response MUST be filled with a PrintQueue1 structure. For rules on how to initialize the data structures, see section 3.2.5.5.

If the **InfoLevel** specified in NetPrintQGetInfoRequest is 2, and the response is not an error, the **RAPOutData** field of the SMB_COM_TRANSACTION response MUST be filled with a PrintQueue1 structure. Following the PrintQueue1 structure, the **RAPOutData** field MUST contain as many PrintJobInfo1 structures as are represented in the **PrintJobCount** field in the PrintQueue1 structure. For rules on how to initialize the data structures, see section 3.2.5.5.<26>

If the **InfoLevel** specified in NetPrintQGetInfoRequest is 3, and the response is not an error, the **RAPOutData** field of the SMB_COM_TRANSACTION response MUST be filled with a PrintQueue3 structure.

If the **InfoLevel** specified in NetPrintQGetInfoRequest is 4, and the response is not an error, the **RAPOutData** field of the SMB_COM_TRANSACTION response MUST be filled with a PrintQueue3 structure. Following the PrintQueue3 structure, the **RAPOutData** field MUST contain as many PrintJobInfo2 structures as are represented in the **PrintJobCount** field in the PrintQueue3 structure. For rules on how to initialize the data structures, see section 3.2.5.5.

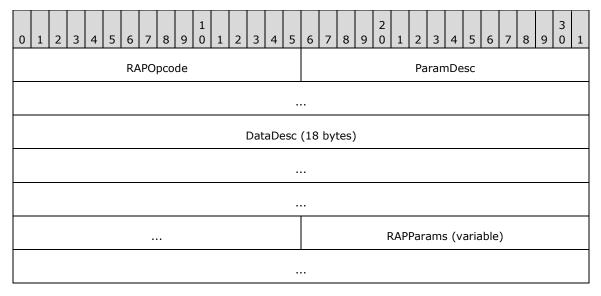
If the **InfoLevel** specified in the NetPrintQGetInfoRequest is 5, and the response is not an error, the **RAPOutData** field of the SMB_COM_TRANSACTION response MUST be filled with a PrintQueue5 structure. For rules on how to initialize the data structures, see section 3.2.5.5.

2.5.7.3 NetPrintJobSetInfo Command

The <u>NetPrintJobSetInfo</u> command specifies that the server MUST modify information on the specified **print job**.

2.5.7.3.1 RAP NetPrintJobSetInfoReguest

The fields in the NetPrintJobSetInfoRequest message MUST be set as follows. <27>

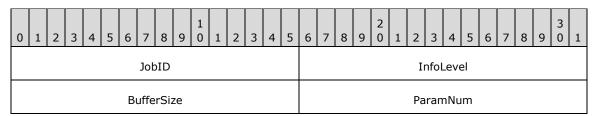


RAPOpcode (2 bytes): MUST be set to 0x0093. For more information see section 2.5.1.

ParamDesc (6 bytes): MUST be set to "WWsTP". For more information see section 2.5.1.

DataDesc (18 bytes): MUST be set to "WB21BB16B10zWWzDDz". For more information see section 2.5.1.

RAPParams (variable): The **RAPParams** structure MUST be as follows.



JobID (2 bytes): A 16-bit unsigned integer that contains the job ID of the job to modify.

InfoLevel (2 bytes): A 16-bit unsigned integer that specifies the information level for the NetPrintJobSetInfoRequest. This MUST be set to 0x0001 or 0x0003.28>

BufferSize (2 bytes): A 16-bit unsigned integer that represents the size of the **RAPInData** structure.

ParamNum (2 bytes): A 16-bit unsigned integer from the following table that specifies what aspect of the print job is being modified.

Value	Meaning
JobNum 0x0001	A 16-bit integer.
UserName 0x0002	A null-terminated ASCII string.
NotifyName 0x0003	A null-terminated ASCII string.

Value	Meaning
DataType 0x0004	A null-terminated ASCII string.
ParametersString 0x0005	A null-terminated ASCII string.
JobPosition 0x0006	A 16-bit integer.
JobStatus 0x0007	A 16-bit integer.
JobStatusStr 0x0008	A null-terminated ASCII string.
TimeSubmitted 0x0009	A 32-bit integer.
JobSize 0x000A	A 32-bit integer.
JobComment 0x000B	A null-terminated ASCII string.

RAPInData

Note that the Data field of the SMB_COM_TRANSACTION request, **RAPInData**, is a variable-length field that MUST be present and set according to section 2.5.1.

This field MUST be based on the **ParamNum** value in the incoming application request.

For example, if the incoming application request sets the **ParamNum** value to 0x000B, the **RAPInData** field MUST be set to a null-terminated ASCII string that represents the new value for the **JobComment** field in the print job specified by the incoming job ID parameter.

2.5.7.3.2 RAP NetPrintJobSetInfoResponse

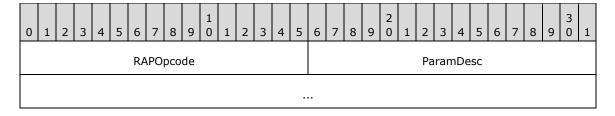
The **RAPOutParams** field and the **RAPOutData** field of the Remote Administration Protocol response to the <u>NetPrintJobSetInfo</u> command MUST be empty.<a href="mailto:


2.5.7.4 NetPrintJobGetInfo Command

The <u>NetPrintJobGetInfo</u> command specifies that the server MUST return information on the specified **print job**.

2.5.7.4.1 RAP NetPrintJobGetInfoRequest

The fields in the NetPrintJobGetInfoRequest message MUST be set as follows. <30>



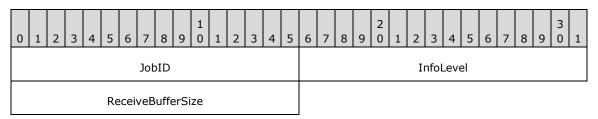


RAPOpcode (2 bytes): MUST be set to 0x004D. For more information see section 2.5.1.

ParamDesc (6 bytes): MUST be set to "WWrLh". For more information see section 2.5.1.

DataDesc (19 bytes): MUST be set to "WWzWWDDzzzzzzzzzzzzz". For more information see section 2.5.1.

RAPParams (6 bytes): The RAPParams structure MUST be as follows.



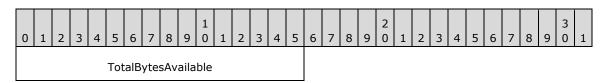
JobID (2 bytes): A 16-bit unsigned integer that contains the job ID of the job whose information is to be returned.

InfoLevel (2 bytes): A 16-bit unsigned integer that specifies the information level for the NetPrintJobGetInfoRequest. This MUST be set to 0x0000, 0x0001, 0x0002, or 0x0003.

ReceiveBufferSize (2 bytes): A 16-bit unsigned integer that represents the maximum number of bytes of data that can be returned in the **Data** field of the SMB_COM_TRANSACTION response to the command.

2.5.7.4.2 RAP NetPrintJobGetInfoResponse

The RAPOutParams response to the NetPrintJobGetInfo command is as follows. <31>



TotalBytesAvailable (2 bytes): A 16-bit unsigned integer that represents the number of bytes required to hold the requested **print job** information.

If the **InfoLevel** of the <u>NetPrintJobGetInfoRequest</u> is 0x0000, the **RAPOutData** of the Remote Administration Protocol response MUST be set to the <u>PrintJobInfo0</u> structure for the specified **job ID**.

If the **InfoLevel** of the NetPrintJobGetInfoRequest is 0x0001, the **RAPOutData** of the Remote Administration Protocol response MUST be set to the PrintJobInfo1 structure for the specified job ID.

If the **InfoLevel** of the NetPrintJobGetInfoRequest is 0x0002, the **RAPOutData** of the Remote Administration Protocol response MUST be set to the PrintJobInfo2 structure for the specified job ID.

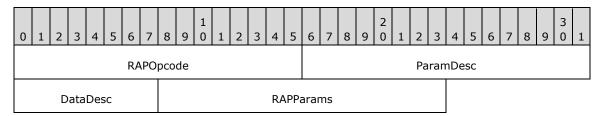
If the **InfoLevel** of the NetPrintJobGetInfoRequest is 0x0003, the **RAPOutData** of the Remote Administration Protocol response MUST be set to the PrintJobInfo3 structure for the specified job ID.

2.5.7.5 NetPrintJobPause Command

The NetPrintJobPause command specifies that the server MUST pause the specified **print job**.

2.5.7.5.1 RAP NetPrintJobPauseRequest

The fields in the NetPrintJobPauseRequest message MUST be set as follows. <32>

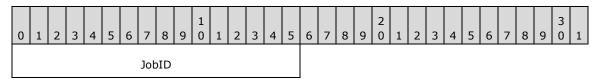


RAPOpcode (2 bytes): MUST be set to 0x0052. For more information see section 2.5.1.

ParamDesc (2 bytes): MUST be set to "W". For more information see section 2.5.1.

DataDesc (1 byte): MUST be set to null. For more information, see section 2.5.1.

RAPParams (2 bytes): The RAPParams structure MUST be as follows.



JobID (2 bytes): A 16-bit unsigned integer that represents the **job ID** of the **print job** to be paused.

2.5.7.5.2 RAP NetPrintJobPauseResponse

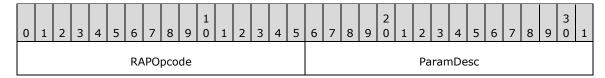
The **RAPOutParams** field and the **RAPOutData** field of the SMB_COM_TRANSACTION response to the <u>NetPrintJobPause</u> command MUST be empty.<a><33>

2.5.7.6 NetPrintJobContinue Command

The NetPrintJobContinue command specifies that the server MUST continue the specified print job.

2.5.7.6.1 RAP NetPrintJobContinueRequest

The fields in the NetPrintJobContinueRequest message MUST be set as follows. <34>



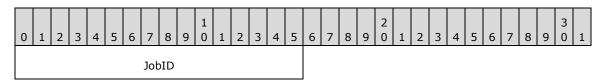


RAPOpcode (2 bytes): MUST be set to 0x0053. For more information see section 2.5.1.

ParamDesc (2 bytes): MUST be set to "W". For more information see section 2.5.1.

DataDesc (1 byte): MUST be set to null. For more information, see section 2.5.1.

RAPParams (2 bytes): This structure MUST be set as follows:



JobID (2 bytes): A 16-bit unsigned integer that represents the job ID of the print job to be continued.

2.5.7.6.2 RAP NetPrintJobContinueResponse

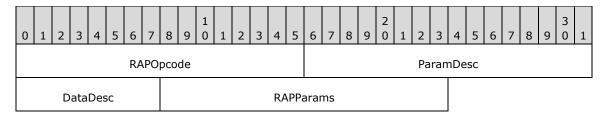
The **RAPOutParams** field and the **RAPOutData** field of the SMB_COM_TRANSACTION response to the <u>NetPrintJobContinue</u> command MUST be empty.<35>

2.5.7.7 NetPrintJobDelete Command

The NetPrintJobDelete command specifies that the server is to delete the specified print job.

2.5.7.7.1 RAP NetPrintJobDeleteRequest

The fields in the NetPrintJobDeleteRequest message MUST be set as follows. <36>

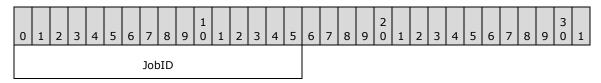


RAPOpcode (2 bytes): MUST be set to 0x0051. For more information see section 2.5.1.

ParamDesc (2 bytes): MUST be set to "W". For more information see section 2.5.1.

DataDesc (1 byte): MUST be set to null. For more information, see section 2.5.1.

RAPParams (2 bytes): This structure MUST be set as follows.



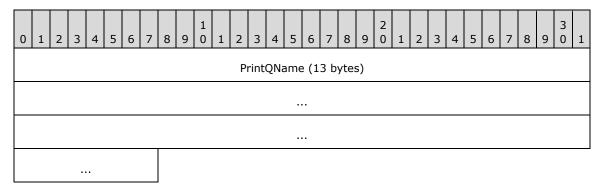
JobID (2 bytes): A 16-bit unsigned integer that represents the **job ID** of the **print job** to be deleted.

2.5.7.7.2 RAP NetPrintJobDeleteResponse

The **RAPOutParams** field and the **RAPOutData** field of the SMB_COM_TRANSACTION response to the <u>NetPrintJobDelete</u> command MUST be empty.<37>

2.5.7.8 RAP Print Response Structures

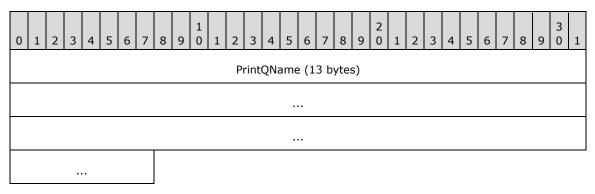
The data field (section 2.5.2) in the response to a NetPrintQGetInfo and NetPrintQEnum commands MUST consist of the following structure.



PrintQName (13 bytes): A 13-character null-terminated ASCII string that specifies the name of the PrintQueue. If the name is shorter than 13 bytes, the PrintQName field MUST be filled with null characters up to 13 bytes in length. If the name of the PrintQueue is longer than 13 bytes, it MUST NOT be included in the enumeration.

2.5.7.8.1 PrintQueue0 Data Structure

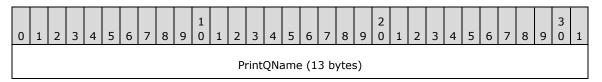
The data field (see section <u>2.5.2</u>) in the response to <u>NetPrintQGetInfo</u> and <u>NetPrintQEnum</u> commands MUST consist of the following structure.



PrintQName (13 bytes): A 13-character null-terminated ASCII string that specifies the name of the **print queue**. If the name is shorter than 13 bytes, the **PrintQName** field MUST be filled with null characters up to 13 bytes in length. If the name of the share is longer than 13 bytes, it SHOULD be truncated to a 13-character null-terminated ASCII string. <38>

2.5.7.8.2 PrintQueue1 Data Structure

The data field (see section <u>2.5.2</u>) in the response to NetPrintQGetInfo and NetPrintQEnum commands MUST consist of the following structure.



	Pad1	Priority
Start	Time	UntilTime
SeparatorPag	eFilenameLow	SeparatorPageFilenameHigh
PrintProcesso	orDIINameLow	PrintProcessorDllNameHigh
PrintDestinat	ionsNameLow	PrintDestinationsNameHigh
PrintParame	terStringLow	PrintParameterStringHigh
Comment	StringLow	CommentStringHigh
PrintQ	Status	PrintJobCount

- **PrintQName (13 bytes):** This field MUST contain an ASCII null-terminated name of the **print queue** that MUST be padded to 13 bytes with ASCII null characters (0x00).
- **Pad1 (1 byte):** A pad byte. Can be set to any arbitrary value when sent and MUST be ignored on receipt.
- **Priority (2 bytes):** A 16-bit unsigned integer that specifies the priority of the print queue. Valid values are 0x0001 (highest) to 0x0009 (lowest). When two printer queues print to the same printer, the print jobs from the queue with the higher priority print first.
- **StartTime (2 bytes):** A 16-bit unsigned integer that represents the print queue start time (in minutes since midnight) in the universal time of the server. A print queue accepts jobs, but only prints the jobs after the StartTime has elapsed. The StartTime field MUST be less than 1,440 minutes.
- **UntilTime (2 bytes):** A 16-bit unsigned integer that represents the print queue stop time. After this time, jobs are accepted but are not printed. This value is expressed (in minutes since midnight) in the universal time of the server. The UntilTime field MUST be less than 1,440 minutes.
- **SeparatorPageFilenameLow (2 bytes):** A 16-bit unsigned integer that represents the offset, in bytes, from the start of the response to a null-terminated ASCII string that is allocated in the response block (as specified in section 2.5.11) and that specifies the local file name that contains the **printer separator page**. If no printer separator page is configured, this value MUST be an empty string.

Before using this value, a Remote Administration Protocol, the client MUST subtract the **Converter** field, as specified in section 2.5.2, from the **SeparatorPageFilenameLow** value and then use that result as the offset within the response.

This file name is for informational purposes only; clients MUST NOT take any action other than to display or log it.

SeparatorPageFilenameHigh (2 bytes): Unused. Can be set to any arbitrary value when sent and MUST be ignored on receipt.

PrintProcessorDIINameLow (2 bytes): A 16-bit unsigned integer that represents the offset, in bytes, from the start of the response to a null-terminated ASCII string that is allocated in the response block (as specified in section 2.5.11) and that specifies the file name of the DLL that contains the print processor for this print queue.

Before using this value, the Remote Administration Protocol client MUST subtract the **Converter** field, as specified in section 2.5.2, from the **PrintProcessorDllNameLow** value and then use that result as the offset within the response. This file name is for informational purposes only; a client MUST NOT take any action other than to display or log it.

- **PrintProcessorDIINameHigh (2 bytes):** Unused. Can be set to any arbitrary value when sent and MUST be ignored on receipt.
- **PrintDestinationsNameLow (2 bytes):** A 16-bit unsigned integer that represents the offset, in bytes, from the start of the response to a null-terminated ASCII string that is allocated in the response block (as specified in section 2.5.11) and that lists the **print destinations** for this print queue. Each print destination is separated by an ASCII space character (0x20).

The Remote Administration Protocol client MUST subtract the **Converter** field, as specified in section 2.5.2, from the **PrintDestinationsNameLow** value and then use that result as the offset within the response.

This field is for informational purposes only; a client MUST NOT take any action other than to display or log it.

- **PrintDestinationsNameHigh (2 bytes):** Unused. Can be set to any arbitrary value when sent and MUST be ignored on receipt.
- **PrintParameterStringLow (2 bytes):** A 16-bit unsigned integer that represents the offset, in bytes, from the start of the response to a null-terminated ASCII string that is allocated in the response block (as specified in section 2.5.11) and that specifies parameters for this print queue.

Before using this value, the Remote Administration Protocol client MUST subtract the **Converter** field, as specified in section 2.5.2, from the **PrintParameterStringLow** value and then use that result as the offset within the response.

This field is for informational purposes only; a client MUST NOT take any action other than to display or log it.

- **PrintParameterStringHigh (2 bytes):** Unused. Can be set to any arbitrary value when sent and MUST be ignored on receipt.
- **CommentStringLow (2 bytes):** A 16-bit unsigned integer that represents the offset, in bytes, from the start of the response to a null-terminated ASCII string that is allocated in the response block (as specified in section 2.5.11) and that describes this print queue.

Before using this value, the Remote Administration Protocol client MUST subtract the **Converter** field, as specified in section 2.5.2, from the **CommentStringLow** value and then use that result as the offset within the response.

- **CommentStringHigh (2 bytes):** Unused. Can be set to any arbitrary value when sent and MUST be ignored on receipt.
- **PrintQStatus (2 bytes):** An enumeration that specifies the status of the print queue. The following values MUST be used for the **PrintQStatus** field.

Value	Meaning
PRQ_ACTIVE 0x0000	The queue is accepting print jobs .

Value	Meaning
PRQ_PAUSE 0x0001	The queue is paused.
PRQ_ERROR 0x0002	The queue is in an error state.
PRQ_PENDING 0x0003	The queue is marked for deletion.

PrintJobCount (2 bytes): A 16-bit unsigned integer that represents the number of PrintJobInfo1 structures that follow the PrintQueue1 structure.

2.5.7.8.3 PrintQueue3 Data Structure

The data field in the response to a NetPrintQGetInfo command MUST consist of the following structure.

0 1 2 3 4 5 6 7 8 9 0 1 2 3 4 5	6 7 8 9 0 1 2 3 4 5 6 7 8 9 0 1											
PrintQueueNameLow	PrintQueueNameHigh											
Priority	StartTime											
UntilTime	Pad											
SeparatorPageFilenameLow	SeparatorPageFilenameHigh											
PrintProcessorDIINameLow	PrintProcessorDllNameHigh											
PrintParameterStringLow	PrintParameterStringHigh											
CommentStringLow	CommentStringHigh											
PrintQStatus	PrintJobCount											
PrintersLow	PrintersHigh											
DriverNameLow	DriverNameHigh											
PrintDriverDataLow	PrintDriverDataHigh											

PrintQueueNameLow (2 bytes): A 16-bit unsigned integer that represents the offset, in bytes, from the start of the response to a null-terminated ASCII string that is allocated in the response block (as specified in section 2.5.11) and that contains the name of the **print queue**.

The Remote Administration Protocol client MUST subtract the **Converter** field, as specified in section <u>2.5.2</u>, from the **PrintQueueNameLow** value and then use that result as the offset within the response.

This field is for informational purposes only; a client MUST NOT take any action other than to display or log it.

- **PrintQueueNameHigh (2 bytes):** Unused. Can be set to any arbitrary value when sent and MUST be ignored on receipt.
- **Priority (2 bytes):** A 16-bit unsigned integer that specifies the priority of the print queue. Valid values are 0x0001 (highest) to 0x0009 (lowest). When two printer queues print to the same printer, the **print jobs** from the queue with the higher priority print first.
- **StartTime (2 bytes):** A 16-bit unsigned integer that represents the print queue start time (in minutes since midnight) in the universal time of the server. A print queue accepts jobs but only prints the jobs after the **StartTime** value has elapsed. The **StartTime** field MUST be less than 1,440 minutes.
- **UntilTime (2 bytes):** A 16-bit unsigned integer that represents the print queue stop time. After this time, jobs are accepted but are not printed. This value is expressed (in minutes since midnight) in the universal time of the server. The **UntilTime** field MUST be less than 1,440 minutes.
- **Pad (2 bytes):** Pad bytes. Can be set to any arbitrary value when sent and MUST be ignored on receipt.
- **SeparatorPageFilenameLow (2 bytes):** A 16-bit unsigned integer that represents the offset, in bytes, from the start of the response to a null-terminated ASCII string that is allocated in the response block (as specified in section 2.5.11) and that contains the file name that contains the **printer separator page** for the **share**.

Before using this value, the Remote Administration Protocol client MUST subtract the **Converter** field, as specified in section 2.5.2, from the **SeparatorPageFilenameLow** value and then use that result as the offset within the response. This field is for informational purposes only; a client MUST NOT take any action other than to display or log it.

- **SeparatorPageFilenameHigh (2 bytes):** Unused. Can be set to any arbitrary value when sent and MUST be ignored on receipt.
- **PrintProcessorDIINameLow (2 bytes):** A 16-bit unsigned integer that represents the offset, in bytes, from the start of the response to a null-terminated ASCII string that is allocated in the response block (as specified in section 2.5.11) and that contains the file name of the DLL that contains the print processor for this print queue.

Before using this value, the Remote Administration Protocol client MUST subtract the **Converter** field, as specified in section 2.5.2, from the **PrintProcessorDllNameLow** value and then use that result as the offset within the response.

This field is for informational purposes only; a client MUST NOT take any action other than to display or log it.

- **PrintProcessorDIINameHigh (2 bytes):** Unused. Can be set to any arbitrary value when sent and MUST be ignored on receipt.
- **PrintParameterStringLow (2 bytes):** A 16-bit unsigned integer that represents the offset, in bytes, from the start of the response to a null-terminated ASCII string that is allocated in the response block (as specified in section 2.5.11) and that specifies parameters for this print queue.

Before using this value, the Remote Administration Protocol client MUST subtract the **Converter** field, as specified in section 2.5.2, from the **PrintParameterStringLow** value and then use that result as the offset within the response.

This field is for informational purposes only; a client MUST NOT take any action other than to display or log it.

PrintParameterStringHigh (2 bytes): Unused. Can be set to any arbitrary value when sent and MUST be ignored on receipt.

CommentStringLow (2 bytes): A 16-bit unsigned integer that represents the offset, in bytes, from the start of the response to a null-terminated ASCII string that is allocated in the response block (as specified in section 2.5.11) and that describes this print queue.

Before using this value, the Remote Administration Protocol client MUST subtract the **Converter** field, as specified in section 2.5.2, from the **CommentStringLow** value.

CommentStringHigh (2 bytes): Unused. Can be set to any arbitrary value when sent and MUST be ignored on receipt.

PrintQStatus (2 bytes): An enumeration that specifies the status of the print queue. Valid values are the as follows.

Value	Meaning
PRQ_ACTIVE 0x0000	The queue is accepting print jobs.
PRQ_PAUSE 0x0001	The queue is paused.
PRQ_ERROR 0x0002	The queue is in an error state.
PRQ_PENDING 0x0003	The queue is marked for deletion.

PrintJobCount (2 bytes): A 16-bit unsigned integer that represents the number of PrintJobInfo2 structures that follow the PrintQueue3 structure.

PrintersLow (2 bytes): A 16-bit unsigned integer that represents the offset, in bytes, from the start of the response to a null-terminated ASCII string. The string is allocated in the response block (as specified in section 2.5.11) and specifies the port name to which the printer is connected. Before using this value, the Remote Administration Protocol client MUST subtract the **Converter** field, as specified in section 2.5.2, from the **PrintersLow** value and then use that result as the offset within the response. This field is for informational purposes only; a client MUST NOT take any action other than to display or log it.

PrintersHigh (2 bytes): Unused. Can be set to any arbitrary value when sent and MUST be ignored on receipt.

DriverNameLow (2 bytes): A 16-bit unsigned integer that represents the offset, in bytes, from the start of the response to a null-terminated ASCII string that is allocated in the response block (as specified in section 2.5.11) that specifies the default device driver for this queue. <39>

Before using this value, the Remote Administration Protocol client MUST subtract the **Converter** field, as specified in section 2.5.2, from the **DriverNameLow** value and then use that result as the offset within the response.

This field is for informational purposes only; a client MUST NOT take any action other than to display or log it. If the **DriverNameLow** field and the **DriverNameHigh** field are both 0x0000, the **DriverName** field is not present.

DriverNameHigh (2 bytes): Unused. MUST be set to 0x0000 when sent and MUST be ignored on receipt. The **DriverNameHigh** portion is not used because the total offset cannot be more than the maximum value of **DriverNameLow** due to packet length limitations.

PrintDriverDataLow (2 bytes): A 16-bit unsigned integer that represents the offset, in bytes, from the start of the response to a null-terminated ASCII string that is allocated in the response block (as specified in section 2.5.11) and that contains driver-specific binary data.

Before using this value, the Remote Administration Protocol client MUST subtract the **Converter** field, as specified in section 2.5.2, from the **PrintDriverDataLow** value and then use that result as the offset within the response. The first 2 bytes of this buffer contain a 16-bit integer that represents the length of the buffer.

This field is for informational purposes only; a client MUST NOT take any action other than display or log it. If the **PrintDriverDataLow** field and the **PrintDriverDataHigh** field are both 0x0000, the **PrintDriverData** field is not present.

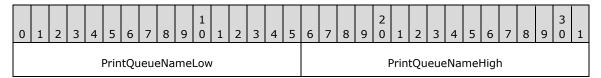
PrintDriverDataHigh (2 bytes): Unused. MUST be set to 0x0000 when sent and MUST be ignored on receipt. The **PrintDriverDataHigh** portion is not used because the total offset cannot be more than the maximum value of **PrintDriverDataLow** due to packet length limitations.

This field is present if, and only if, the **PrinterDriverDataLow** field is also present.

For more information on the PrintQueue3 structure, see <a>[CIFSPRINT] section 6.1.1 and <a>[RYAN] page 409.

2.5.7.8.4 PrintQueue5 Data Structure

The data field (see section <u>2.5.2</u>) in the response to a <u>NetPrintQGetInfo Command</u> and <u>NetPrintQEnum Command</u> commands MUST consist of the following structure.



PrintQueueNameLow (2 bytes): A 16-bit unsigned integer that represents the offset, in bytes, from the start of the response to a null-terminated ASCII string that is allocated in the response block (as specified in section <u>2.5.11</u>) and that contains the name of the **print queue**.

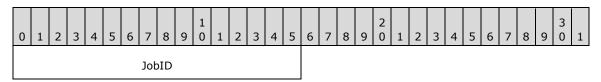
The Remote Administration Protocol client MUST subtract the **Converter** field, as specified in section 2.5.2, from the **PrintQueueNameLow** value, and then use that result as the offset within the response.

This field is for informational purposes only; a client MUST NOT take any action other than to display or log it

PrintQueueNameHigh (2 bytes): Unused. Can be set to any arbitrary value when sent and MUST be ignored on receipt.

2.5.7.8.5 PrintJobInfo0 Data Structure

The PrintJobInfo0 structure is returned by the NetPrintJobGetInfo command.



JobID (2 bytes): A 16-bit unsigned integer that represents the job ID of the print job.

2.5.7.8.6 PrintJobInfo1 Data Structure

The PrintJobInfo1 packet is used by the NetPrintJobGetInfo Command.

0	1	2	3	4	5	6	7	8	9	1	1	2	3	4	5	6	7	8	9	2	1	2	3	4	5	6	7	8	9	3	1
	JobID													UserName (21 bytes)																	
														Pad																	
	NotifyName (16 bytes)																														
														D	ata	Тур	e														
																PrintParameterStringLow															
				Pr	intP	ara	met	erS	trin	ıgHi	gh											Jo	bPo	siti	on						
						Jo	obS ⁻	tatu	ıs							JobStatusStringLow															
					Job	Sta	tus	Stri	ng⊦	ligh											٦	ime	eSu	bm	itte	d					
																JobSize															
												JobCommentStringLow																			
				Jo	obC	om	mer	ntSt	ring	gHig	jh																				

JobID (2 bytes): A 16-bit unsigned integer that represents the job ID of the print job.

UserName (21 bytes): Null-terminated ASCII text that contains the name of the user that submitted the job. This field MUST be padded with null characters to 21 bytes in length.

Pad (1 byte): A byte. Can be set to any arbitrary value when sent and MUST be ignored on receipt.

NotifyName (16 bytes): A null-terminated ASCII string that contains the UserName that must be notified when this print job completes. This field MUST be padded with null characters to 16 bytes in length.

DataType (10 bytes): A null-terminated ASCII string that contains the name of a data type. It MUST uniquely identify a format for print data that is supported by a print processor. This field MUST be padded with null characters to 10 bytes in length.

PrintParameterStringLow (2 bytes): A 16-bit unsigned integer that represents the offset, in bytes, from the start of the response to a null-terminated ASCII string that is allocated in the response

block (as specified in section 2.5.11) and that specifies the parameters for this print job. Before using this value, the Remote Administration Protocol client MUST subtract the **Converter** field, as specified in section 2.5.2, from the **PrintParametersStringLow** value and then use that result as the offset within the response.

PrintParameterStringHigh (2 bytes): Unused. Can be set to any arbitrary value when sent and MUST be ignored on receipt.

JobPosition (2 bytes): A 16-bit unsigned integer that specifies the position of this job in the queue. A value of 0x0001 indicates that this job is the next job to print.

JobStatus (2 bytes): A 16-bit unsigned integer that specifies the status of this job in the **print queue**. **JobStatus** MUST be one of the values in the following table.

Value	Meaning
PRJ_QS_QUEUED 0x0000	Job is in the queue.
PRJ_QS_PAUSED 0x0001	Job is in the queue but paused.
PRJ_QS_SPOOLING 0x0002	Job is being written to the spooler queue.
PRJ_QS_PRINTING 0x0003	Job is being printed.
PRJ_QS_ERROR 0x0010	Job is in the error state. It MUST be used with one of the following status bits: PRJ_QS_QUEUED, PRJ_QS_PAUSED, PRJ_QS_SPOOLING, or PRJ_QS_PRINTING.

JobStatusStringLow (2 bytes): A 16-bit unsigned integer that represents the offset, in bytes, from the start of the response to a null-terminated ASCII string that is allocated in the response block (as specified in section 2.5.11) and that describes the status of this print job. Before using this value, the Remote Administration Protocol client MUST subtract the **Converter** field, as specified in section 2.5.2, from the **JobStatusStringLow** value and then use that result as the offset within the response.

JobStatusStringHigh (2 bytes): Unused. Can be set to any arbitrary value when sent and MUST be ignored on receipt.

TimeSubmitted (4 bytes): A 32-bit unsigned integer that specifies the time that the print job was submitted (in seconds since midnight January 1, 1970) in the local time zone of the server.

JobSize (4 bytes): A 32-bit unsigned integer that specifies the size of the print job, in bytes.

JobCommentStringLow (2 bytes): A 16-bit unsigned integer that represents the offset, in bytes, from the start of the response to a null-terminated ASCII string that is allocated in the response block (as specified in section 2.5.11) and that describes this print job. Before using this value, the Remote Administration Protocol client MUST subtract the **Converter** field, as specified in section 2.5.2, from the **JobCommentStringLow** value and then use that result as the offset within the response.

JobCommentStringHigh (2 bytes): Unused. Can be set to any arbitrary value when sent and MUST be ignored on receipt.

2.5.7.8.7 PrintJobInfo2 Data Structure

The PrintJobInfo2 packet is used by the NetPrintJobGetInfo Command.

0	1	2	3	4	5	6	7	8	9	1 0	1	2	3	4	5	6	7	8	9	2	1	2	3	4	5	6	7	8	9	3	1
							Job	oID															Pric	rity	,						
						Use	rNa	me	Low	'											ι	Jsei	rNa	mel	Higl	า					
						Jo	bPo	siti	on													Jo	bS	tatı	ıs						
													Т	ime	eSu	bmi	tte	d													
														-	lobs	Size	<u></u>														
					Cor	nm	ent	Stri	ngL	.ow											Cor	nme	ent:	Stri	ngH	ligh					
	DocumentNameLow								·						Doc	um	ent	Nar	nel	ligh	l										

- JobID (2 bytes): A 16-bit unsigned integer that represents the job ID of the print job.
- **Priority (2 bytes):** A 16-bit unsigned integer that represents the priority of the print job. If the value is 0x0000, the priority of the **print queue** determines the job priority. Other valid values are between 0x0001 and 0x0063, inclusive. When two printer queues print to the same printer, the print jobs from the queue with the higher priority print first.
- **UserNameLow (2 bytes):** A 16-bit unsigned integer that represents the offset, in bytes, from the start of the response to a null-terminated ASCII string that is allocated in the response block (as specified in section 2.5.11) and that specifies the user name that submitted this print job.
 - Before using this value, the Remote Administration Protocol client MUST subtract the **Converter** field, as specified in section 2.5.2, from the **UserNameLow** value and then use that result as the offset within the response.
- **UserNameHigh (2 bytes):** Unused. Can be set to any arbitrary value when sent, and MUST be ignored on receipt.
- **JobPosition (2 bytes):** A 16-bit unsigned integer that specifies the position of this job in the queue. A value of 0x0001 indicates that this job is the next job to print.
- **JobStatus (2 bytes):** An enumeration that specifies the status of this job in the print queue. Its value MUST be as specified in section 2.5.7.8.6.
- **TimeSubmitted (4 bytes):** A 32-bit unsigned integer that specifies the time that the print job was submitted (in seconds since midnight January 1, 1970) in the local time zone of the server.
- **JobSize (4 bytes):** A 32-bit unsigned integer that specifies the size, in bytes, of the print job.
- **CommentStringLow (2 bytes):** A 16-bit unsigned integer that represents the offset, in bytes, from the start of the response to a null-terminated ASCII string that is allocated in the response block (as specified in section 2.5.11) and that specifies a string that describes the print job.
 - Before using this value, the Remote Administration Protocol client MUST subtract the **Converter** field, as specified in section 2.5.2, from the **CommentStringLow** value and then use that result as the offset within the response.
- **CommentStringHigh (2 bytes):** Unused. Can be set to any arbitrary value when sent, and MUST be ignored on receipt.

DocumentNameLow (2 bytes): A 16-bit unsigned integer that represents the offset, in bytes, from the start of the response to a null-terminated ASCII string that is allocated in the response block (as specified in section 2.5.11) and that specifies the name of the document.

Before using this value, the Remote Administration Protocol client MUST subtract the **Converter** field, as specified in section 2.5.2, from the **DocumentNameLow** value and then use that result as the offset within the response.

DocumentNameHigh (2 bytes): Unused. Can be set to any arbitrary value when sent, and MUST be ignored on receipt.

2.5.7.8.8 PrintJobInfo3 Data Structure

The PrintJobInfo3 structure is returned by the $\underline{\text{NetPrintJobGetInfo}}$ command and has the following fields.

0 1 2 3 4 5 6 7 8 9 0 1 2 3 4 5	6 7 8 9 0 1 2 3 4 5 6 7 8 9 0 1									
JobID	Priority									
UserNameLow	UserNameHigh									
JobPosition	JobStatus									
TimeSu	bmitted									
Job	Size									
CommentStringLow	CommentStringHigh									
DocumentNameLow	DocumentNameHigh									
NotifyNameLow	NotifyNameHigh									
DataTypeLow	DataTypeHigh									
PrintParameterStringLow	PrintParameterStringHigh									
StatusStringLow	StatusStringHigh									
QueueNameLow	QueueNameHigh									
PrintProcessorNameLow	PrintProcessorNameHigh									
PrintProcessorParamsLow	PrintProcessorParamsHigh									
DriverNameLow	DriverNameHigh									
DriverDataOffsetLow	DriverDataOffsetHigh									
PrinterNameOffsetLow	PrinterNameOffsetHigh									

- JobID (2 bytes): A 16-bit unsigned integer that represents the job ID of the print job.
- **Priority (2 bytes):** A 16-bit unsigned integer that represents the priority of the print job. If the value is 0x0000, the priority of the **print queue** determines the job priority. Other valid values are between 0x0001 and 0x0063, inclusive. When two printer queues print to the same printer, the print jobs from the higher priority queue print first.
- **UserNameLow (2 bytes):** A 16-bit unsigned integer that represents the offset, in bytes, from the start of the response to a null-terminated ASCII string that is allocated in the response block (as specified in section 2.5.11) and that specifies the user name that submitted this print job.
 - Before using this value, the Remote Administration Protocol client MUST subtract the **Converter** field, as specified in section 2.5.2, from the **UserNameLow** value, and then use that result as the offset within the response.
- **UserNameHigh (2 bytes):** Unused. Can be set to any arbitrary value on send, and MUST be ignored on receipt.
- **JobPosition (2 bytes):** A 16-bit unsigned integer that specifies the position of this job in the queue. A value of 0x0001 indicates that this job is the next job to print.
- **JobStatus (2 bytes):** An enumeration that specifies the status of this job in the print queue. Its value MUST be as specified in section 2.5.7.8.5.
- **TimeSubmitted (4 bytes):** A 32-bit unsigned integer that specifies the time that the print job was submitted (in seconds since midnight January 1, 1970) in the local time zone of the server.
- **JobSize (4 bytes):** A 32-bit unsigned integer that specifies the size, in bytes, of the print job.
- **CommentStringLow (2 bytes):** A 16-bit unsigned integer that represents the offset, in bytes, from the start of the response to a null-terminated ASCII string that is allocated in the response block (as specified in section 2.5.11) and that MUST specify a string that describes the print job.
 - Before using this value, the Remote Administration Protocol client MUST subtract the **Converter** field, as specified in section 2.5.2, from the **CommentStringLow** value, and then use that result as the offset within the response.
- **CommentStringHigh (2 bytes):** Unused. Can be set to any arbitrary value when sent, and MUST be ignored on receipt.
- **DocumentNameLow (2 bytes):** A 16-bit unsigned integer that represents the offset, in bytes, from the start of the response to a null-terminated ASCII string that is allocated in the response block (as specified in section 2.5.11) and that specifies the name of the document.
 - Before using this value, the Remote Administration Protocol client MUST subtract the **Converter** field, as specified in section 2.5.2, from the **DocumentNameLow** value, and then use that result as the offset within the response.
- **DocumentNameHigh (2 bytes):** Unused. Can be set to any arbitrary value when sent, and MUST be ignored on receipt.
- **NotifyNameLow (2 bytes):** A 16-bit unsigned integer that represents the offset, in bytes, from the start of the response to a null-terminated ASCII string that is allocated in the response block (as specified in section 2.5.11) and that MUST specify a UserName that is notified when the status of this print job changes.
 - Before using this value, the Remote Administration Protocol client MUST subtract the **Converter** field, as specified in section 2.5.2, from the **NotifyNameLow** value, and then use that result as the offset within the response.

- **NotifyNameHigh (2 bytes):** Unused. Can be set to any arbitrary value when sent, and MUST be ignored on receipt.
- **DataTypeLow (2 bytes):** A 16-bit unsigned integer that represents the offset, in bytes, from the start of the response to a null-terminated ASCII string that is allocated in the response block (as specified in section 2.5.11). It uniquely identifies a format for print data that is supported by a print processor.

Before using this value, the Remote Administration Protocol client MUST subtract the **Converter** field, as specified in section 2.5.2, from the **DataTypeLow** value, and then use that result as the offset within the response. For more information on the **DataType** field, see [RYAN] page 421.

- **DataTypeHigh (2 bytes):** Unused. Can be set to any arbitrary value when sent, and MUST be ignored on receipt.
- **PrintParameterStringLow (2 bytes):** A 16-bit integer representing the offset, in bytes, from the start of the response to a null-terminated ASCII string that is allocated in the response block (as specified in section 2.5.11) and that specifies the implementation-specific parameters for this print job.

Before using this value, the Remote Administration Protocol client MUST subtract the **Converter** field, as specified in section 2.5.2, from the **PrintParameterStringLow** value, and then use that result as the offset within the response.

- **PrintParameterStringHigh (2 bytes):** Unused. Can be set to any arbitrary value when sent, and MUST be ignored on receipt.
- **StatusStringLow (2 bytes):** A 16-bit integer representing the offset, in bytes, from the start of the response to a null-terminated ASCII string that is allocated in the response block (as specified in section 2.5.11) and that specifies the status of this print job.

Before using this value, the Remote Administration Protocol client MUST subtract the **Converter** field, as specified in section 2.5.2, from the **StatusStringLow** value, and then use that result as the offset within the response.

- **StatusStringHigh (2 bytes):** Unused. Can be set to any arbitrary value when sent, and MUST be ignored on receipt.
- **QueueNameLow (2 bytes):** A 16-bit integer representing the offset, in bytes, from the start of the response to a null-terminated ASCII string that is allocated in the response block (as specified in section 2.5.11) and that specifies the name of the printer that contains this print job.

Before using this value, the Remote Administration Protocol client MUST subtract the **Converter** field, as specified in section 2.5.2, from the **QueueNameLow** value, and then use that result as the offset within the response.

- **QueueNameHigh (2 bytes):** Unused. Can be set to any arbitrary value when sent, and MUST be ignored on receipt.
- **PrintProcessorNameLow (2 bytes):** A 16-bit unsigned integer that represents the offset, in bytes, from the start of the response to a null-terminated ASCII string allocated in the response block (see section 2.5.11) that specifies the print processor for this print job.

Before using this value, the Remote Administration Protocol client MUST subtract the **Converter** field, as specified in section 2.5.2, from the **PrintProcessorNameLow** value, and then use that result as the offset within the response.

PrintProcessorNameHigh (2 bytes): Unused. Can be set to any arbitrary value when sent, and MUST be ignored on receipt.

PrintProcessorParamsLow (2 bytes): 16-bit unsigned integer that represents the offset, in bytes, from the start of the response to a null-terminated ASCII string that is allocated in the response block (as specified in section 2.5.11) and that specifies the printer processor parameters.

Before using this value, the Remote Administration Protocol client MUST subtract the **Converter** field, as specified in section 2.5.2, from the **PrintProcessorParamsLow** value, and then use that result as the offset within the response.

- **PrintProcessorParamsHigh (2 bytes):** Unused. Can be set to any arbitrary value when sent, and MUST be ignored on receipt.
- **DriverNameLow (2 bytes):** A 16-bit unsigned integer that represents the offset, in bytes, from the start of the response to a null-terminated ASCII string that is allocated in the response block (as specified in section 2.5.11) and that specifies the implementation-specific name of the driver for this print job.

Before using this value, the Remote Administration Protocol client MUST subtract the **Converter** field, as specified in section 2.5.2, from the **DriverNameLow** value, and then use that result as the offset within the response.

- **DriverNameHigh (2 bytes):** Unused. Can be set to any arbitrary value when sent, and MUST be ignored on receipt.
- **DriverDataOffsetLow (2 bytes):** An optional 16-bit unsigned integer that represents the offset, in bytes, from the start of the response to a null-terminated ASCII string that is allocated in the response block (as specified in section 2.5.11) and that contains driver-specific binary data.

Before using this value, the Remote Administration Protocol client MUST subtract the **Converter** field, as specified in section 2.5.2, from the **DriverDataOffsetLow** value, and then use that result as the offset within the response. The first two bytes of this buffer contain a 16-bit, unsigned integer that represents the length of the buffer.

This field is for informational purposes only; a client MUST NOT take any action other than to display or log it. If the **DriverDataOffsetLow** field and the **DriverDataOffsetHigh** field are both set to 0x0000, the **DriverData** field is not present.

- **DriverDataOffsetHigh (2 bytes):** Unused. MUST be set to 0x0000 when sent, and MUST be ignored on receipt. The **DriverDataOffsetHigh** portion is not used because the total offset cannot be more than the maximum value of **DriverDataOffsetLow** due to packet length limitations.
- **PrinterNameOffsetLow (2 bytes):** A 16-bit unsigned integer that represents the offset, in bytes, from the start of the response to a null-terminated ASCII string that is allocated in the response block (as specified in section 2.5.11) and that specifies the name of the printer associated with this print job.

Before using this value, the Remote Administration Protocol client MUST subtract the **Converter** field, as specified in section 2.5.2, from the **PrinterNameOffsetLow** value, and then use that result as the offset within the response.

PrinterNameOffsetHigh (2 bytes): Unused. Can be set to any arbitrary value when sent, and MUST be ignored on receipt.

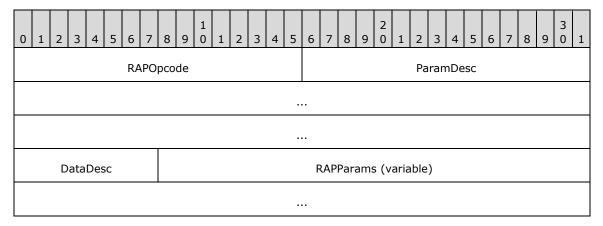
2.5.8 RAP User Commands

2.5.8.1 NetUserPasswordSet2 Command

The <u>NetUserPasswordSet2</u> command specifies that the server is to change the password of the indicated user.

2.5.8.1.1 RAP NetUserPasswordSet2Request

The fields in the NetUserPasswordSet2Request message MUST be set as follows. <40>



RAPOpcode (2 bytes): MUST be set to 0x0073. For more information see section 2.5.1.

ParamDesc (10 bytes): MUST be set to "zb16b16WW". For more information see section 2.5.1.

DataDesc (1 byte): MUST be set to null. For more information, see section 2.5.1.

RAPParams (variable): The **RAPParams** structure MUST be as follows:

0	1	2	3	4	5	6	7	8	9	1	1	2	3	4	5	6	7	8	9	2	1	2	3	4	5	6	7	8	9	3	1
												ı	Use	rNa	me	(va	aria	ble))												
												Ol	ldPa	assv	vor	d (1	.6 b	yte	s)												
												Ne	ewP	ass	wor	d (1	16 l	oyte	es)												
					End	cryp	otec	lPas	SSW	ord											Rea	lPa	ssw	ord	Len	igth	l				

UserName (variable): A null-terminated ASCII string that specifies the name of the user whose password is being changed.

OldPassword (16 bytes): A 16-byte null-terminated ASCII string padded with zeros that contains the user's current password.

NewPassword (16 bytes): A 16-byte null-terminated ASCII string padded with zeros that contains the user's new password.

EncryptedPassword (2 bytes): A 16-bit unsigned integer that specifies whether the **OldPassword** and **NewPassword** fields are encrypted. If set to 0x0000, the fields are not encrypted; if not 0, the fields are encrypted.

RealPasswordLength (2 bytes): A 16-bit unsigned integer that specifies the actual length of the **NewPassword** field.<41>

2.5.8.1.2 RAP NetUserPasswordSet2Response

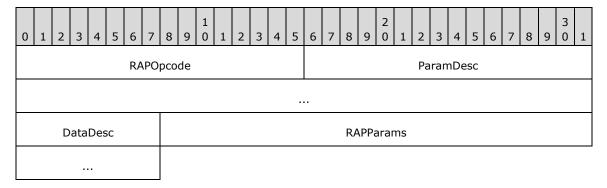
The **RAPOutParams** field and the **RAPOutData** field of the SMB_COM_TRANSACTION response to the <u>NetUserPasswordSet2</u> command MUST be empty. <42><43>

2.5.8.2 NetUserGetInfo Commands

The NetUserGetInfo command returns information about a user.

2.5.8.2.1 NetUserGetInfoRequest

The fields in the NetUserGetInfoRequest message MUST have the following format. <44>

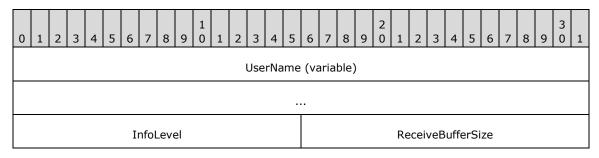


RAPOpcode (2 bytes): MUST be set to 0x0038. For more information, see section 2.5.1.

ParamDesc (6 bytes): MUST be set to "zWrLh". For more information, see section 2.5.1.

DataDesc (1 byte): MUST be set to null. For more information, see section 2.5.1.

RAPParams (4 bytes): The **RAPParams** structure MUST be as follows.



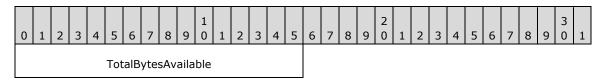
UserName (variable): A null-terminated ASCII string specifying the user logged on to the workstation.

InfoLevel (2 bytes): A 16-bit unsigned integer that specifies the information level for the NetUserGetInfoRequest.

ReceiveBufferSize (2 bytes): A 16-bit unsigned integer that represents the maximum number of bytes of data that can be returned in the **Data** field of the SMB_COM_TRANSACTION response to the command.

2.5.8.2.2 NetUserGetInfoResponse

The **RAPOutParams** structure for the NetUserGetInfoResponse command has the following fields. <45>



TotalBytesAvailable (2 bytes): A 16-bit unsigned integer that represents the number of bytes required to hold the server information requested.

If the **InfoLevel** specified in the <u>NetUserGetInfo</u> is 0, and the response is not an error, the **RAPOutData** field of the SMB_COM_TRANSACTION response MUST be filled with a <u>NetUserInfo0</u> structure.

If the **InfoLevel** specified in the NetUserGetInfo is 1, and the response is not an error, the **RAPOutData** field of the SMB_COM_TRANSACTION response MUST be filled with a <u>NetUserInfo1</u> structure.

If the **InfoLevel** specified in the NetUserGetInfo is 2, and the response is not an error, the **RAPOutData** field of the SMB_COM_TRANSACTION response MUST be filled with a NetUserInfo2 structure.

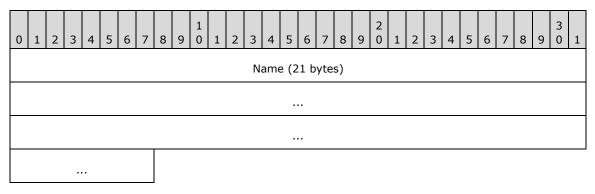
If the **InfoLevel** specified in the NetUserGetInfo is 10, and the response is not an error, the **RAPOutData** field of the SMB_COM_TRANSACTION response MUST be filled with a NetUserInfo10 structure.

If the **InfoLevel** specified in the NetUserGetInfo is 11, and the response is not an error, the **RAPOutData** field of the SMB_COM_TRANSACTION response MUST be filled with a NetUserInfo11 structure.

2.5.8.3 RAP User Structures

2.5.8.3.1 NetUserInfo0 Data Structure

The NetUserInfo0 packet contains the following fields.



Name (21 bytes): A null-terminated ASCII string that specifies the user name for which information is retrieved.

2.5.8.3.2 NetUserInfo1 Data Structure

The NetUserInfo1 packet contains the following fields.

0	1	2	3	4	5	6	7	8	9	1	1	2	3	4	5	5 6	7	8	9	2	1	2	3	4	5	6	7	8	9	3	1
													N	ame	e ((21 b	yte	s)													
											Pa	ad									Pas	swc	ord (:	16	byt	tes)					
																						Pas	swoi	·d <i>P</i>	٩ge						
																							Priv	/							
						Но	me	DirL	.ow													Hor	neDi	rH	igh						
						Cor	nm	entl	Low	ı											(Con	nmer	ntH	ligh	1					
							Fla	ags														Scri	ptPa	thl	Low	ı					
					S	Scri	ptP	athl	Higl	า																					

Name (21 bytes): A null-terminated ASCII string that specifies the user name for which information is retrieved.

Pad (1 byte): A pad byte. Can be set to any arbitrary value when sent, and MUST be ignored on receipt.

Password (16 bytes): A 16-byte field filled with zeros.

PasswordAge (4 bytes): A 32-bit integer that specifies the time in seconds since the user last changed his or her password.

Priv (2 bytes): A 16-bit, unsigned integer that specifies the user's privilege level. The possible values are as follows.

Value	Meaning
USER_PRIV_GUEST 0	Guest privilege
USER_PRIV_USER 1	User privilege
USER_PRV_ADMIN	Administrator privilege

Value	Meaning
2	

HomeDirLow (2 bytes): A pointer to a null-terminated ASCII string that contains the path name of the user's home directory. Before using this value, the Remote Administration Protocol client MUST subtract the Converter field specified in section 2.5.2 from the HomeDirLow value, and then use that result as the offset within the response.

HomeDirHigh (2 bytes): Unused. Can be set to any arbitrary value when sent, and MUST be ignored on receipt.

CommentLow (2 bytes): MUST be a pointer to a null-terminated ASCII string that specifies the comment. Before using this value, the Remote Administration Protocol client MUST subtract the Converter field specified in section 2.5.2 from the CommentLow value, and then use that result as the offset within the response.

CommentHigh (2 bytes): Unused. Can be set to any arbitrary value when sent, and MUST be ignored on receipt.

Flags (2 bytes): The possible bits for user account types are as follows.

Value	Meaning
UF_TEMP_DUPLICATE_ACCOUNT 0x0100	This is an account for users whose primary account is in another domain. This account provides user access to this domain, but not to any domain that trusts this domain. Also known as a local user account.
UF_NORMAL_ACCOUNT 0x0200	This is a default account type that represents a typical user.
UF_INTERDOMAIN_TRUST_ACCOUNT 0x0800	This is a permit to trust account for a system domain that trusts other domains.
UF_WORKSTATION_TRUST_ACCOUNT 0x1000	This is a computer account for a computer that is a member of this domain.
UF_SERVER_TRUST_ACCOUNT 0x2000	This is a computer account for a system backup domain controller that is a member of this domain.
UF_MACHINE_ACCOUNT_MASK 0x3800	Machine account mask.
UF_ACCOUNT_TYPE_MASK 0x380A	Account type mask.

ScriptPathLow (2 bytes): A pointer to a null-terminated ASCII string that specifies the path for user's logon script.

ScriptPathHigh (2 bytes): Unused. Can be set to any arbitrary value when sent, and MUST be ignored on receipt.

2.5.8.3.3 NetUserInfo2 Data Structure

The NetUserInfo2 packet contains the following fields.

0 1 2 3 4 5 6 7	8 9 0 1 2	5 6	5 7 8	9 0		2	3 4	5	6	7	8	9	3 0 1			
				(21 bytes)												
	Pad			Password (16 bytes)												
							Pass	word	lAge	9						
								Priv								
Home	DirLow						Hom	eDir	High	1						
Comm	entLow			CommentHigh												
Fla	ags			ScriptPathLow												
ScriptP	athHigh						Au	thFla	igs							
				FullNameLow												
FullNar	meHigh			UsrCommentLow												
UsrComr	mentHigh			pParmsLow												
pParm	nsHigh					W	orkS	tatio	nsL	ow						
WorkSta	tionsHigh						Las	stLog	on							
							Las	tLog	Off							
		AcctExpires														
·								Stor	age							
				UnitsPerWeek												
LogonH	oursLow			LogonHoursHigh												
BadPv	vCount			NumLogons												
LogonSe				Lo	ogon:	Serv	erHi	gh								

	6 1 5
CountryCode	CodePage

- **Name (21 bytes):** A null-terminated ASCII string that specifies the user name for which information is retrieved.
- Pad (1 byte): A pad byte. Can be set to any arbitrary value when sent, and MUST be ignored on receipt.
- Password (16 bytes): A 16-byte field filled with zeros.
- **PasswordAge (4 bytes):** A 32-bit integer that specifies the time in seconds since the user last changed his or her password.
- **Priv (2 bytes):** A 16-bit, unsigned integer that specifies the user's privilege level. The possible values are as follows.

Value	Meaning
USER_PRIV_GUEST 0	Guest privilege.
USER_PRIV_USER 1	User privilege.
USER_PRV_ADMIN 2	Administrator privilege.

- **HomeDirLow (2 bytes):** A pointer to a null-terminated ASCII string that contains the path name of the user's home directory. Before using this value, the Remote Administration Protocol client MUST subtract the **Converter** field specified in section 2.5.2 from the **HomeDirLow** value, and then use that result as the offset within the response.
- **HomeDirHigh (2 bytes):** Unused. Can be set to any arbitrary value when sent, and MUST be ignored on receipt.
- **CommentLow (2 bytes):** MUST be a pointer to a null-terminated ASCII string that specifies the comment. Before using this value, the Remote Administration Protocol client MUST subtract the **Converter** field specified in section 2.5.2 from the **CommentLow** value, and then use that result as the offset within the response.
- **CommentHigh (2 bytes):** Unused. Can be set to any arbitrary value when sent, and MUST be ignored on receipt.
- Flags (2 bytes): Possible values for user account types are as follows.

Value	Meaning
UF_TEMP_DUPLICATE_ACCOUNT 0x0100	This is an account for users whose primary account is in another domain. This account provides user access to this domain, but not to any domain that trusts this domain. Also known as a local user account.
UF_NORMAL_ACCOUNT 0x0200	This is a default account type that represents a typical user.
UF_INTERDOMAIN_TRUST_ACCOUNT 0x0800	This is a permit to trust account for a system domain that trusts other domains.

Value	Meaning
UF_WORKSTATION_TRUST_ACCOUNT 0x1000	This is a computer account for a computer that is a member of this domain.
UF_SERVER_TRUST_ACCOUNT 0x2000	This is a computer account for a system backup domain controller that is a member of this domain.
UF_MACHINE_ACCOUNT_MASK 0x3800	Machine account mask
UF_ACCOUNT_TYPE_MASK 0x380A	Account type mask

- **ScriptPathLow (2 bytes):** A pointer to a null-terminated ASCII string that specifies the path for user's logon script.
- **ScriptPathHigh (2 bytes):** Unused. Can be set to any arbitrary value when sent, and MUST be ignored on receipt.
- **AuthFlags (4 bytes):** A 32-bit, unsigned integer that specifies the account operator privileges. The possible values are as follows. <46>

Value	Meaning
AF_OP_PRINT 0	Print operator.
AF_OP_COMM 1	Communications operator.
AF_OP_SERVER 2	Server operator.
AF_OP_ACCOUNTS 3	Accounts operator.

- **FullNameLow (2 bytes):** MUST be a pointer to a null-terminated ASCII string that specifies the full name of the user. Before using this value, the Remote Administration Protocol client MUST subtract the **Converter** field specified in section 2.5.2 from the **FullNameLow** value, and then use that result as the offset within the response.
- **FullNameHigh (2 bytes):** Unused. Can be set to any arbitrary value when sent, and MUST be ignored on receipt.
- **UsrCommentLow (2 bytes):** Before using this value, the Remote Administration Protocol client MUST subtract the **Converter** field specified in section 2.5.2 from the **UserCommentLow** value, and then use that result as the offset within the response.
- **UsrCommentHigh (2 bytes):** Unused. Can be set to any arbitrary value when sent, and MUST be ignored on receipt.
- **pParmsLow (2 bytes):** A pointer to a null-terminated ASCII string that is set aside for use by applications. Before using this value, the Remote Administration Protocol client MUST subtract the **Converter** field specified in section 2.5.2 from the **ParmsLow** value, and then use that result as the offset within the response.
- **pParmsHigh (2 bytes):** Unused. Can be set to any arbitrary value when sent, and MUST be ignored on receipt.

- **WorkStationsLow (2 bytes):** A pointer to a null-terminated ASCII string that contains the names of workstations the user can log on from. There can be up to eight workstations, with the names separated by commas. A null string indicates there are no restrictions.
- **WorkStationsHigh (2 bytes):** Unused. Can be set to any arbitrary value when sent, and MUST be ignored on receipt.
- **LastLogon (4 bytes):** A 32-bit unsigned integer that specifies the time when the user last logged on. This value is stored as the number of seconds since midnight January 1, 1970, Coordinated Universal Time (UTC).
- **LastLogOff (4 bytes):** A 32-bit unsigned integer that specifies the time when the user last logged off. This value is stored as the number of seconds since midnight January 1, 1970, Coordinated Universal Time (UTC). A value of 0 means the last logoff time is unknown.
- **AcctExpires (4 bytes):** A 32-bit unsigned integer that specifies the time when the user account expires. This value is stored as the number of seconds since midnight January 1, 1970, Coordinated Universal Time (UTC). A value of 0xFFFFFFFF indicates that the user account never expires.
- **MaxStorage (4 bytes):** A 32-bit unsigned integer that specifies the maximum amount of disk space the user can occupy. A value of 0xffffffff indicates there are no restrictions.
- **UnitsPerWeek (2 bytes):** A 16-bit unsigned integer that specifies the equal number of time units into which a week is divided. This value MUST be set to 168.
- **LogonHoursLow (2 bytes):** A pointer to a 21-byte array where each bit specifies the time during which the user can log on. Each bit represents one unique hour in a week. The first bit (bit 0, word 0) is Sunday, 0:00 to 0:59; the second bit (bit 1, word 0) is Sunday, 1:00 to 1:59; and so on. All bits set to 0 indicate there are no restrictions.
 - Before using this value, the Remote Administration Protocol client MUST subtract the **Converter** field specified in section 2.5.2 from the **LogonHours** value, and then use that result as the offset within the response.
- **LogonHoursHigh (2 bytes):** Unused. Can be set to any arbitrary value when sent, and MUST be ignored on receipt.
- **BadPwCount (2 bytes):** A 16-bit unsigned integer that specifies the number of incorrect passwords entered since the last successful logon.
- **NumLogons (2 bytes):** A 16-bit signed integer that specifies the number of times this user has logged on. A value of -1 means the number of logons is unknown.
- **LogonServerLow (2 bytes):** A pointer to a null-terminated ASCII string that contains the name of the server to which logon requests are sent. A null string that indicates logon requests MUST be sent to the domain controller. Before using this value, the Remote Administration Protocol client MUST subtract the **Converter** field specified in section 2.5.2 from the **LogonServer** value, and then use that result as the offset within the response.
- **LogonServerHigh (2 bytes):** Unused. Can be set to any arbitrary value when sent, and MUST be ignored on receipt.
- **CountryCode (2 bytes):** A 16-bit unsigned integer that specifies the country code for the user's language of choice.
- **CodePage (2 bytes):** A 16-bit unsigned integer that specifies the **code page** for the user's language of choice.

2.5.8.3.4 NetUserInfo10 Data Structure

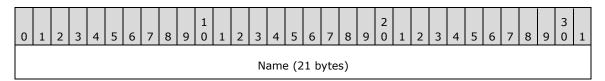
The NetUserInfo10 packet contains the following fields.

0 1 2 3 4 5 6 7	8 9 0 1 2 3 4 5	6 7 8 9 0 1 2 3 4 5 6 7 8 9 0 1		
Name (21 bytes)				
	Pad	CommentLow		
CommentHigh		UsrCommentLow		
UsrCommentHigh		FullNameLow		
FullNameHigh				

- **Name (21 bytes):** A null-terminated ASCII string that specifies the user name for which information is retrieved.
- **Pad (1 byte):** A pad byte. Can be set to any arbitrary value when sent and MUST be ignored on receipt.
- **CommentLow (2 bytes):** A pointer to a null-terminated ASCII string that specifies the comment. Before using this value, the Remote Administration Protocol client MUST subtract the **Converter** field specified in section <u>2.5.2</u> from the **CommentLow** value, and then use that result as the offset within the response.
- **CommentHigh (2 bytes):** Unused. Can be set to any arbitrary value when sent and MUST be ignored on receipt.
- **UsrCommentLow (2 bytes):** Before using this value, the Remote Administration Protocol client MUST subtract the **Converter** field specified in section 2.5.2 from the **UserCommentLow** value, and then use that result as the offset within the response.
- **UsrCommentHigh (2 bytes):** Unused. Can be set to any arbitrary value when sent and MUST be ignored on receipt.
- **FullNameLow (2 bytes):** A pointer to a null-terminated ASCII string that specifies the full name of the user. Before using this value, the Remote Administration Protocol client MUST subtract the **Converter** field specified in section 2.5.2 from the **FullNameLow** value, and then use that result as the offset within the response.
- **FullNameHigh (2 bytes):** Unused. Can be set to any arbitrary value when sent and MUST be ignored on receipt.

2.5.8.3.5 NetUserInfo11 Data Structure

The NetUserInfo11 packet contains the following fields.



	Pad	CommentLow	
CommentHigh		UserCommentLow	
UserCommentHigh		FullNameLow	
FullNameHigh		Priv	
AuthFlags			
PasswordAge			
Home	DirLow	HomeDirHigh	
ParmsLow		ParmsHigh	
LastLogon			
LastLogoff			
BadPV	VCount	NumLogons	
LogonServerLow		LogonServerHigh	
CountryCode		WorkstationsLow	
WorkstationsHigh		MaxStorage	
		UnitsPerWeek	
LogonH	oursLow	LogonHoursHigh	
Code	Page		

Name (21 bytes): A null-terminated ASCII string that specifies the user name for which information is retrieved.

Pad (1 byte): Aligns the next data structure element to a word boundary. SHOULD be set to zero when sent and MUST be ignored on receipt.

CommentLow (2 bytes): MUST be a pointer to a null-terminated ASCII string that specifies the comment. Before using this value, the Remote Administration Protocol client MUST subtract the **Converter** field specified in section <u>2.5.2</u> from the **CommentLow** value, and then use that result as the offset within the response.

CommentHigh (2 bytes): Unused. Can be set to any arbitrary value when sent and MUST be ignored on receipt.

- **UserCommentLow (2 bytes):** Before using this value, the Remote Administration Protocol client MUST subtract the **Converter** field specified in section 2.5.2 from the **UserCommentLow** value, and then use that result as the offset within the response.
- **UserCommentHigh (2 bytes):** Unused. Can be set to any arbitrary value when sent and MUST be ignored on receipt.
- **FullNameLow (2 bytes):** MUST be a pointer to a null-terminated ASCII string that specifies the full name of the user. Before using this value, the Remote Administration Protocol client MUST subtract the **Converter** field specified in section 2.5.2 from the **FullNameLow** value, and then use that result as the offset within the response.
- **FullNameHigh (2 bytes):** Unused. Can be set to any arbitrary value when sent and MUST be ignored on receipt.
- **Priv (2 bytes):** A 16-bit, unsigned integer that specifies the user's privilege level. The possible values are as follows.

Value	Meaning
USER_PRIV_GUEST 0	Guest privilege
USER_PRIV_USER 1	User privilege
USER_PRV_ADMIN 2	Administrator privilege

AuthFlags (4 bytes): A 32-bit, unsigned integer that specifies the account operator privileges. The possible values are as follows. <47>

Value	Meaning
AF_OP_PRINT 0	Print operator
AF_OP_COMM 1	Communications operator
AF_OP_SERVER 2	Server operator
AF_OP_ACCOUNTS 3	Accounts operator

- **PasswordAge (4 bytes):** A 32-bit integer that specifies the time, in seconds, since the user last changed his or her password.
- **HomeDirLow (2 bytes):** A pointer to a null-terminated ASCII string that contains the path name of the user's home directory. Before using this value, the Remote Administration Protocol client MUST subtract the **Converter** field specified in section 2.5.2 from the **HomeDirLow** value, and then use that result as the offset within the response.
- **HomeDirHigh (2 bytes):** Unused. Can be set to any arbitrary value when sent and MUST be ignored on receipt.
- **ParmsLow (2 bytes):** A pointer to a null-terminated ASCII string that is set aside for use by applications. Before using this value, the Remote Administration Protocol client MUST subtract the

- **Converter** field specified in section 2.5.2 from the **ParmsLow** value, and then use that result as the offset within the response.
- **ParmsHigh (2 bytes):** Unused. Can be set to any arbitrary value when sent and MUST be ignored on receipt.
- **LastLogon (4 bytes):** A 32-bit unsigned integer that specifies the time when the user last logged on. This value is stored as the number of seconds since midnight January 1, 1970, Coordinated Universal Time (UTC).
- **LastLogoff (4 bytes):** A 32-bit unsigned integer that specifies the time when the user last logged off. This value is stored as the number of seconds since midnight January 1, 1970, Coordinated Universal Time (UTC). A value of 0 means the last logoff time is unknown.
- **BadPWCount (2 bytes):** A 16-bit unsigned integer that specifies the number of incorrect passwords entered since the last successful logon.
- **NumLogons (2 bytes):** A 16-bit signed integer that specifies the number of times the user has logged on. A value of -1 means the number of logons is unknown.
- **LogonServerLow (2 bytes):** A pointer to a null-terminated ASCII string that contains the name of the server to which logon requests are sent. A null string indicates that logon requests MUST be sent to the domain controller. Before using this value, the Remote Administration Protocol client MUST subtract the **Converter** field specified in section 2.5.2 from the **LogonServer** value, and then use that result as the offset within the response.
- **LogonServerHigh (2 bytes):** Unused. Can be set to any arbitrary value when sent and MUST be ignored on receipt.
- **CountryCode (2 bytes):** A 16-bit unsigned integer that specifies the country code for the user's language of choice.
- **WorkstationsLow (2 bytes):** A pointer to a null-terminated ASCII string that contains the names of workstations the user can log on from. There can be up to eight workstations, with the names separated by commas. A null string indicates there are no restrictions. Before using this value, the Remote Administration Protocol client MUST subtract the **Converter** field specified in section 2.5.2 from the **WorkstationsLow** value, and then use that result as the offset within the response.
- **WorkstationsHigh (2 bytes):** Unused. Can be set to any arbitrary value when sent and MUST be ignored on receipt.
- **MaxStorage (4 bytes):** A 32-bit unsigned integer that specifies the maximum amount of disk space the user can occupy. A value of 0xfffffff indicates there are no restrictions.
- **UnitsPerWeek (2 bytes):** A 16-bit unsigned integer that specifies the equal number of time units into which a week is divided. This value MUST be set to 168.
- **LogonHoursLow (2 bytes):** A pointer to a 21-byte array where each bit specifies the time during which the user can log on. Each bit represents one unique hour in a week. The first bit (bit 0, word 0) is Sunday, 0:00 to 0:59; the second bit (bit 1, word 0) is Sunday, 1:00 to 1:59; and so on. All bits set to 0 indicate there are no restrictions.
 - Before using this value, the Remote Administration Protocol client MUST subtract the **Converter** field specified in section 2.5.2 from the **LogonHours** value, and then use that result as the offset within the response.
- **LogonHoursHigh (2 bytes):** Unused. Can be set to any arbitrary value when sent and MUST be ignored on receipt.
- **CodePage (2 bytes):** A 16-bit unsigned integer that specifies the **code page** for the user's language of choice.

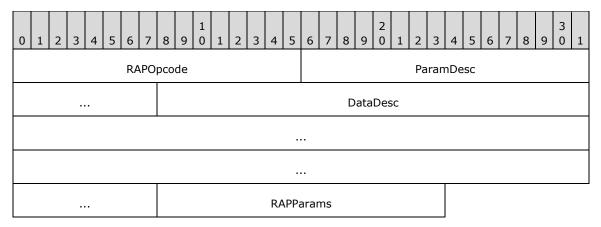
2.5.9 RAP Time Commands

2.5.9.1 NetRemoteTOD Command

The NetRemoteTOD command specifies that the server is to return its current time information.

2.5.9.1.1 RAP NetRemoteTODRequest

The fields in the NetRemoteTODRequest message MUST be set as follows. <48>

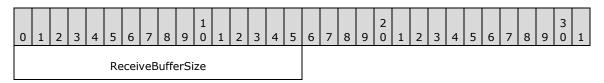


RAPOpcode (2 bytes): MUST be set to 0x005B. For more information, see section 2.5.1.

ParamDesc (3 bytes): MUST be set to "rL". For more information, see section 2.5.1.

DataDesc (12 bytes): MUST be set to "DDBBBBWWBBWB". For more information, see section 2.5.1.

RAPParams (2 bytes): The RAPParams structure MUST be as follows.



ReceiveBufferSize (2 bytes): A 16-bit unsigned integer that represents the maximum number of bytes of data returned in the **Data** field of the SMB_COM_TRANSACTION response to the command.

2.5.9.1.2 RAP NetRemoteTODResponse

If the **Win32ErrorCode** specified in the response to the <u>NetRemoteTODRequest</u> is ERROR_SUCCESS (0x0000), the **RAPOutData** field of the SMB_COM_TRANSACTION response MUST be filled with a <u>TimeOfDayInfo</u> structure.<a href="mailto:structure.structure.<a href="mailto:structure.<a href="mailto:structure.structure.<a href="mailto:structure.<a href="mailto

2.5.9.2 RAP Time Structures

2.5.9.2.1 RAP TimeOfDayInfo Data Structure

The data section of the response to a NetRemoteTOD command MUST be as follows.

0 1	2	3	4	5	6	7	8	9	1	1	2	3	4	5	6	7	8	9	2	1	2	3	4	5	6	7	8	9	3	1
											•	Tim	ieSi	nce	Jan	119	970													
												Т	ime	eSir	ıceE	300	t													
	Hours Minutes												Seconds Hundreds																	
					Ti	ime	Zor	ne							ClockFrequency															
	Day Month										Year																			
Weekday																														

- **TimeSinceJan11970 (4 bytes):** A 32-bit unsigned integer that MUST be the number of seconds since midnight January 1, 1970, Coordinated Universal Time (UTC).
- **TimeSinceBoot (4 bytes):** A 32-bit unsigned integer that specifies the time, in milliseconds, since computer system reset.
- **Hours (1 byte):** An 8-bit unsigned integer that specifies the current hour of the day in the server's local time zone. Valid values are from 0x00 to 0x17, inclusive.
- **Minutes (1 byte):** An 8-bit unsigned integer that specifies the current minute in the server's local time zone. Valid values are from 0x00 to 0x3B, inclusive.
- **Seconds (1 byte):** An 8-bit unsigned integer that specifies the current second in the server's local time zone. Valid values are from 0x00 to 0x3B, inclusive.
- **Hundreds (1 byte):** An 8-bit unsigned integer that specifies the hundredth of a second in the server's local time zone. Valid values are from 0x00 to 0x63, inclusive.
- **TimeZone (2 bytes):** A 16-bit integer that specifies the time zone of the server. This value is represented in minutes from UTC. For time zones west of UTC, the value is positive; for time zones east of UTC, the value is negative.
- **ClockFrequency (2 bytes):** A 16-bit unsigned integer that specifies the resolution of the clock in 1/10,000 of a second (0.0001 second). <50>
- **Day (1 byte):** An 8-bit unsigned integer that specifies the day of the month. Valid values are from 0x01 to 0x1F, inclusive.
- **Month (1 byte):** An 8-bit unsigned integer that specifies the month of the year. Valid values are from 0x01 to 0x0C, inclusive.
- **Year (2 bytes):** A 16-bit unsigned integer that specifies the current year in the server's local time zone.
- **Weekday (1 byte):** An 8-bit unsigned integer that specifies the day of the week. Valid values are from 0x00 to 0x06, inclusive, in which 0x00 is Sunday, 0x01 is Monday, and so on.

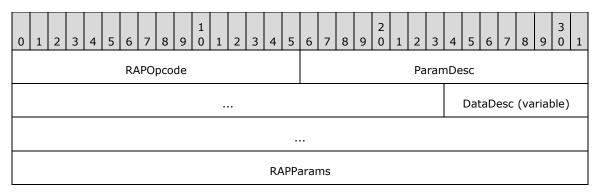
2.5.10 RAP Workstation Commands

2.5.10.1 NetWkstaGetInfo Command

The NetWkstaGetInfo command returns information about the workstation.

2.5.10.1.1 NetWkstaGetInfoRequest

The fields in the NetWkstaGetInfoRequest message MUST have the following format. <51>

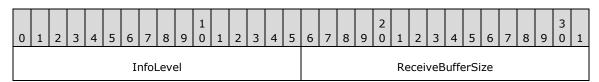


RAPOpcode (2 bytes): MUST be set to 0x003F. For more information, see section 2.5.1.

ParamDesc (5 bytes): MUST be set to "WrLh". For more information, see section 2.5.1.

DataDesc (variable): If **InfoLevel** is set to 0x000A, this MUST be set to "zzzBBzz". For more information, see section 2.5.1.

RAPParams (4 bytes): The RAPParams structure MUST have the following format.

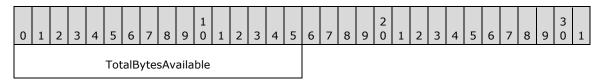


InfoLevel (2 bytes): A 16-bit unsigned integer that specifies the information level for the NetWkstaGetInfoReguest.

ReceiveBufferSize (2 bytes): A 16-bit unsigned integer that represents the maximum number of bytes of data that can be returned in the **Data** field of the SMB_COM_TRANSACTION response to the command.

2.5.10.1.2 NetWkstaGetInfoResponse

The **RAPOutParams** structure for the <u>NetWkstaGetInfo Command</u> is as follows. <52>



TotalBytesAvailable (2 bytes): A 16-bit unsigned integer that represents the number of bytes required to hold the server information requested.

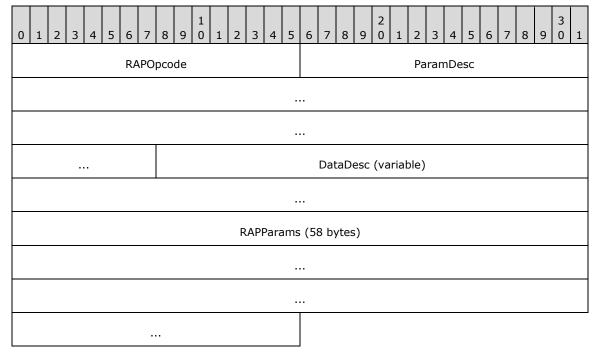
If the **InfoLevel** specified in the <u>NetWkstaGetInfoRequest</u> is 10, and the response is not an error, the **RAPOutData** field of the SMB_COM_TRANSACTION response MUST be filled with a <u>NetWkstaInfo10</u> structure.

2.5.10.2 NetWkstaUserLogon Command

The NetWkstaUserLogon represents a user request to log on.

2.5.10.2.1 NetWkstaUserLogonRequest

The fields in the NetWkstaUserLogonRequest message MUST be set as follows. <53>

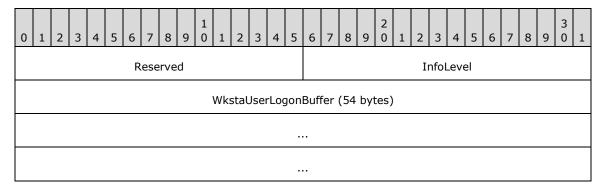


RAPOpcode (2 bytes): MUST be set to 0x0084. For more information, see section 2.5.1.

ParamDesc (11 bytes): MUST be set to "zzWb54WrLh". For more information, see section 2.5.1.

DataDesc (variable): If the **InfoLevel** (below) is set to 0x0001, this MUST be set to "WB21BWDWWDDDDDDDZzzD". For more information, see section 2.5.1.

RAPParams (58 bytes): The RAPParams structure MUST be as follows.



...

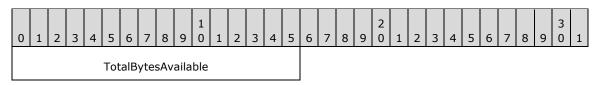
Reserved (2 bytes): An unused, null-terminated ASCII string. SHOULD be set to zero when sent and MUST be ignored on receipt.

InfoLevel (2 bytes): A 16-bit unsigned integer that specifies the information level for the NetWkstaUserLogonRequest.

WkstaUserLogonBuffer (54 bytes): This buffer contains a <u>NetWkstaUserLogonRequestData</u> structure.

2.5.10.2.2 RAP NetWkstaUserLogonResponse

The **RAPOutParams** structure for the <u>NetWkstaUserLogon Command</u> is as follows.<54><55>



TotalBytesAvailable (2 bytes): A 16-bit unsigned integer that represents the number of bytes required to hold the server information requested.

If the **InfoLevel** specified in the NetWkstaUserLogon is 1, and the response is not an error, the RAPOutData field of the SMB_COM_TRANSACTION response MUST be filled with a NetWkstaUserLogonResponseData.

2.5.10.3 NetWkstaUserLogoff Command

The NetWkstaUserLogoff represents a user request to log off.

2.5.10.3.1 NetWkstaUserLogoffRequest

The fields in the NetWkstaUserLogoffRequest message MUST be set as follows. <56>

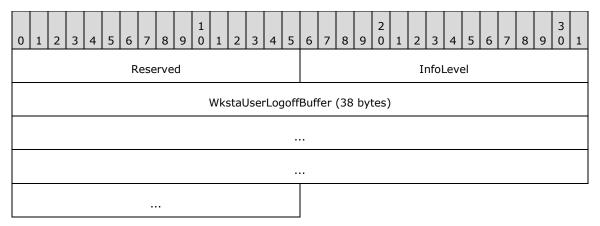
0	1	2	3	4	5	6	7	8	9	1	1	2	3	4	5	6	7	8	9	2 0	1	2	3	4	5	6	7	8	9	3	1
	RAPOpcode																			Pa	ran	nDe	sc								
													DataDesc																		
												R	APF	Para	ams	(42	2 by	/tes	5)												

RAPOpcode (2 bytes): MUST be set to 0x0085. For more information, see section 2.5.1.

ParamDesc (11 bytes): MUST be set to "zzWb38WrLh". For more information, see section 2.5.1.

DataDesc (3 bytes): If the **InfoLevel** (below) is set to 0x0001, this MUST be set to "WDW". For more information, see section 2.5.1.

RAPParams (42 bytes): The RAPParams structure MUST have the following format.



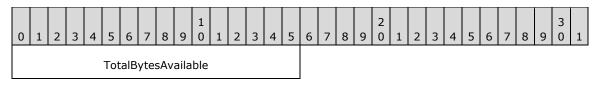
Reserved (2 bytes): An unused, null-terminated ASCII string. SHOULD be set to zero when sent and MUST be ignored on receipt.

InfoLevel (2 bytes): A 16-bit unsigned integer that specifies the information level for the NetWkstaUserLogoffRequest.

WkstaUserLogoffBuffer (38 bytes): The buffer contains a NetWkstaUserLogoffRequestData.

2.5.10.3.2 RAP NetWkstaUserLogoffResponse

The **RAPOutParams** structure for the <u>NetWkstaUserLogoff Command</u> is as follows. <57> <58>



TotalBytesAvailable (2 bytes): A 16-bit unsigned integer that represents the number of bytes required to hold the server information requested.

If the **InfoLevel** field value specified in the <u>NetWkstaUserLogoff</u> message is 1, and the response is not an error, the **RAPOutData** field of the SMB_COM_TRANSACTION response MUST be filled with a <u>NetWkstaUserLogoffResponseData</u> structure.

2.5.10.4 RAP Workstation Structures

2.5.10.4.1 NetWkstaInfo10 Data Structure

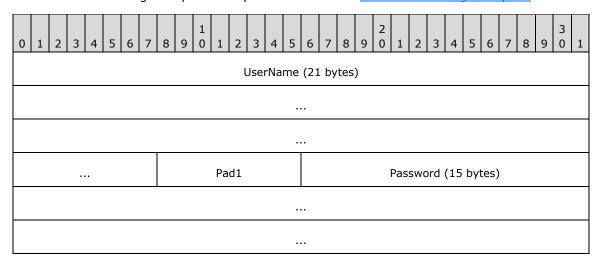
The NetWkstaInfo10 packet is used in the RAPOutData field of the SMB_COM_TRANSACTION response.

0	1	2	3	4	5	6	7	8	9	1 0	1	2	3	4	5	6	7	8	9	2	1	2	3	4	5	6	7	8	9	3	1
													C	om	put	erN	am	е													
UserName																															
	LanG												rou	р																	
		٧	′erN	1ajc	or					V	′erM	1ino	r			LogonDomain															
														OtherDomain																	

- **ComputerName (4 bytes):** MUST be a pointer to a null-terminated ASCII string specifying the name of the workstation.
- **UserName (4 bytes):** SHOULD be a pointer to a null-terminated ASCII string specifying the user logged on to the workstation.<59>
- **LanGroup (4 bytes):** MUST be a pointer to a null-terminated ASCII string specifying the domain to which the workstation belongs.
- **VerMajor (1 byte):** MUST specify the major version number of the networking software <60> the workstation is running.
- **VerMinor (1 byte):** MUST specify the minor version number of the networking software <61> the workstation is running.
- **LogonDomain (4 bytes):** SHOULD be a pointer to a null-terminated ASCII string that specifies the domain the user is logged on to.<62>
- **OtherDomain (4 bytes):** SHOULD be a pointer to a null-terminated ASCII string that specifies all domains in which the computer is enlisted.<a><63>

2.5.10.4.2 NetWkstaUserLogonRequestData Data Structure

The NetWkstaUserLogonRequestData packet is used in a NetWkstaUserLogonRequest.



 Pad2	WorkstationName (16 bytes)

UserName (21 bytes): A null-terminated ASCII string that specifies the name of the user who raised the logon request.

Pad1 (1 byte): Aligns the next data structure element to a word boundary. SHOULD be set to zero when sent and MUST be ignored on receipt.

Password (15 bytes): MUST be set to NULL and ignored on receipt.

Pad2 (1 byte): Aligns the next data structure element to a word boundary. SHOULD be zero when sent and MUST be ignored on receipt.

WorkstationName (16 bytes): MUST be a null-terminated ASCII string specifying the name of the workstation.

2.5.10.4.3 NetWkstaUserLogonResponseData Data Structure

The NetWkstaUserLogonResponseData packet is used in the RAPOutData field of the SMB_COM_TRANSACTION response.

0	1	2	3	4	5	6	7	8	9	1 0	1	2	3	4	5	6	7	8	9	2 0	1	2	3	4	5	6	7	8	9	3	1
	Code												EffName (21 bytes)																		
												Pad1																			
	Priv													AuthFlags																	
																NumLogons															
						Вас	dPW	/Co	unt							LastLogon															
							•									LastLogoff															
																			Lo	gof	fTin	ne									
																			Kio	ckof	fTir	ne									
																		Pas	swo	ord/	\ge										

 PWCanChange
 PWMustChange
 Computer
 Domain
 ScriptPath
 Reserved1

Code (2 bytes): Code specifies the result and can have the following values.

Value	Meaning
NERR_Success 0	No errors encountered.
ERROR_ACCESS_DENIED 5	User has insufficient privilege.
NERR_LogonScriptError 2212	An error occurred while loading or running the logon script.
NERR_StandaloneLogon 2214	The logon was not validated by any server.
NERR_NonValidatedLogon 2217	The logon server is running an older software version and cannot validate the logon.
NERR_InvalidWorkstation 2240	The user is not allowed to log on from this computer.
NERR_InvalidLogonHours 2241	The user is not allowed to log on at this time.
NERR_PasswordExpired 2242	Administrator privilege.

EffName (21 bytes): MUST be a null-terminated ASCII string that specifies the account to which the user was logged on.

Pad1 (1 byte): Aligns the next data structure element to a word boundary. SHOULD be set to zero when sent and MUST be ignored on receipt.

Priv (2 bytes): A 16-bit, unsigned integer that specifies the user's privilege level. The possible values are as follows.

Value	Meaning
USER_PRIV_GUEST 0	Guest privilege

Value	Meaning
USER_PRIV_USER 1	User privilege
USER_PRV_ADMIN 2	Administrator privilege

AuthFlags (4 bytes): A 32-bit unsigned integer that specifies the account operator privileges. The possible values are as follows. \leq 64 \geq

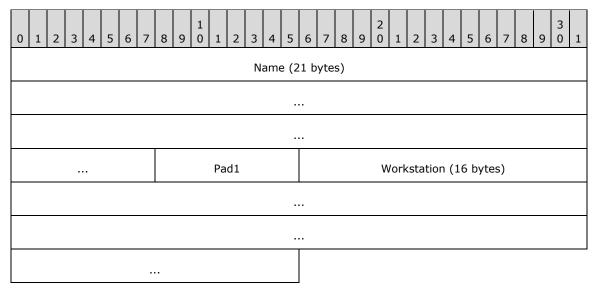
Value	Meaning
AF_OP_PRINT 0	Print operator
AF_OP_COMM 1	Communications operator
AF_OP_SERVER 2	Server operator
AF_OP_ACCOUNTS 3	Accounts operator

- **NumLogons (2 bytes):** A 16-bit, unsigned integer that specifies the number of times this user has logged on. A value of 0xffff means the number of logons is unknown.
- **BadPWCount (2 bytes):** A 16-bit, unsigned integer that specifies the number of incorrect passwords entered since the last successful logon.
- **LastLogon (4 bytes):** A 32-bit unsigned integer that specifies the time when the user last logged on. This value is stored as the number of seconds since midnight January 1, 1970, Coordinated Universal Time (UTC).
- **LastLogoff (4 bytes):** A 32-bit unsigned integer that specifies the time when the user last logged off. This value is stored as the number of seconds since midnight January 1, 1970, Coordinated Universal Time (UTC). A value of 0 means the last logoff time is unknown.
- **LogoffTime (4 bytes):** A 32-bit unsigned integer that specifies the time when the user is to log off. This value is stored as the number of seconds since midnight January 1, 1970, Coordinated Universal Time (UTC). A value of -1 means the user never has to log off.
- **KickoffTime (4 bytes):** A 32-bit unsigned integer that specifies the time when the user will be logged off by the system. This value is stored as the number of seconds since midnight January 1, 1970, Coordinated Universal Time (UTC). A value of -1 means the system will never log off the user.
- **PasswordAge (4 bytes):** A 32-bit integer that specifies the time in seconds since the user last changed his or her password.
- **PWCanChange (4 bytes):** A 32-bit unsigned integer that specifies the time when the user can change the password. This value is stored as the number of seconds since midnight January 1, 1970, Coordinated Universal Time (UTC). A value of -1 means the user can never change the password.
- **PWMustChange (4 bytes):** A 32-bit unsigned integer that specifies the time when the user must change the password. This value is stored as the number of seconds since midnight January 1, 1970, Coordinated Universal Time (UTC).

- **Computer (4 bytes):** MUST be a pointer to a null-terminated ASCII string that specifies the computer where the user is logged on.
- **Domain (4 bytes):** MUST be a pointer to a null-terminated ASCII string that specifies the domain at which the user is logged on.
- **ScriptPath (4 bytes):** MUST be a pointer to a null-terminated ASCII string that specifies the relative path to the user logon script.
- **Reserved1 (4 bytes):** An unused value. SHOULD be set to zero when sent and MUST be ignored on receipt.

2.5.10.4.4 NetWkstaUserLogoffRequestData Data Structure

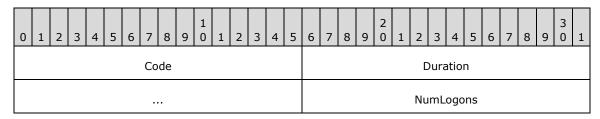
The NetWkstaUserLogoffRequestData is used in the NetWkstaUserLogoffRequest.



- Name (21 bytes): A null-terminated ASCII string that specifies the name of the user who raised the logon request.
- **Pad1 (1 byte):** A pad byte. Can be set to any arbitrary value when sent and MUST be ignored on receipt.
- **Workstation (16 bytes):** MUST be a null-terminated ASCII string that specifies the name of the workstation.

2.5.10.4.5 NetWkstaUserLogoffResponseData Data Structure

The NetWkstaUserLogoffResponseData structure is used in the RAPOutData field of the SMB_COM_TRANSACTION.



Code (2 bytes): A code specifying the result and that can have the following values.

Value	Meaning
NERR_Success 0	No errors encountered.
ERROR_ACCESS_DENIED 5	User has insufficient privilege.
NERR_InvalidWorkstation 2240	The user is not allowed to log on from this computer.

Duration (4 bytes): A 32-bit unsigned integer that specifies the time, in seconds, for which the user was logged on.

NumLogons (2 bytes): A 16-bit signed integer that specifies the number of times this user has logged on. A value of 0xffff indicates the number is unknown.

2.5.11 RAP Response Data Marshaling

Depending on the command, the response for a Remote Administration Protocol command can contain one or more fixed-size items, each of which can contain offsets to variable-length data (typically strings). These fixed-size items MUST be returned in the **RAPOutData** field of the SMB_COM_TRANSACTION response that corresponds to the SMB_COM_TRANSACTION request that contained the Remote Administration Protocol request.

The server MUST NOT return more information in the **Data** field of the SMB_COM_TRANSACTION response than is specified in the *ReceiveBufferSize* of the Remote Administration Protocol request. This section uses the term "response buffer" to represent a buffer, whose size is *ReceiveBufferSize*, that will be sent in the **RAPOutData** field of the response.

When a server implementing the Remote Administration Protocol copies the fixed-size items into the response buffer, it copies them beginning at the buffer's first byte. Variable-length data is copied into the response buffer after the fixed-size items. <65>

When a Remote Administration Protocol server copies a fixed-size item to the response buffer, the Remote Administration Protocol server MUST copy the entire structure into the response buffer. If the Remote Administration Protocol server cannot fit the entire data structure into the response buffer, it MUST set the **Win32ErrorCode** in the Remote Administration Protocol response message to ERROR_MORE_DATA, and continue processing items.

If the server cannot fit any of the fixed-size data structures into the response buffer, the Remote Administration Protocol server MUST set the **Win32ErrorCode** in the Remote Administration Protocol response message to NERR_BufTooSmall (0x084B).

When marshaling more than one data structure, the Remote Administration Protocol server MUST pack each response data structure after the previous response data structure.

When marshaling a variable-length string that is pointed to by an offset in the fixed-size section, if the string data does not fit into the response buffer, the corresponding field in the fixed-size section MUST be set to 0. All strings are encoded in ASCII data and are terminated with a single null character. If the source string is null, then it MUST be marshaled as an empty string consisting of a single null character.

For certain Remote Administration Protocol commands, such as NetPrintQGetInfo, the fixed-size portion of the response packet also contains auxiliary data structures. For more information on these commands, see [RYAN] page 410. If the Remote Administration Protocol server cannot fit all of the auxiliary structures into the response buffer, it MUST NOT copy any of the data in the fixed-size structure OR the auxiliary data structures to the response buffer.

As an example of this marshaling format, consider the case of a server marshaling a fixed-size data structure that has one or more auxiliary data structures associated with it. In this example, the fixed-size data structure consists of two 16-bit unsigned integers, an unsigned AUXCOUNT value, and an additional 16-bit unsigned integer, while the auxiliary data structure consists of two 32-bit unsigned integers. If the server marshals two instances of the data structure (called Data 1 and Data 2, for example), both of which have three auxiliary data structures associated with it, the server MUST marshal the following values into the response buffer.

0 1 2 3 4 5 6 7 8 9 0 1 2 3 4 5	6 7 8 9 0 1 2 3 4 5 6 7 8 9 0 1
Data 1 W 1 value	Data 1 W 2 value
Data 1 AUXCOUNT=3	Data 1 W 3 value
Data 1 AUX	1 D 1 value
Data 1 AUX	1 D 2 value
Data 1 AUX	2 D 1 value
Data 1 AUX	2 D 2 value
Data 1 AUX	3 D 1 value
Data 1 AUX	3 D 2 value
Data 2 W 1 value	Data 2 W 2 value
Data 2 AUXCOUNT=3	Data 2 W 3 value
Data 2 AUX	1 D 1 value
Data 2 AUX	1 D 2 value
Data 2 AUX	2 D 1 value
Data 2 AUX	2 D 2 value
Data 2 AUX	3 D 1 value
Data 2 AUX	3 D 2 value

3 Protocol Details

3.1 RAP Client Details

3.1.1 Abstract Data Model

None.

3.1.2 Timers

None.

3.1.3 Initialization

The Remote Administration Protocol client MUST establish a connection to the server by using the pipe name \PIPE\LANMAN, as specified in section 2.1. No initializations are required.

3.1.4 Higher-Layer Triggered Events

There is a one-to-one correspondence between higher-layer triggered events and commands specified in section 2.3. When a higher layer requests a particular action, the associated command MUST be passed to the Remote Administration Protocol with all of the values specified by the higher layer. Details of the parameters supplied by the higher layer are specified in the request structure for the command in section 2.5.1. The client MUST propagate the values provided by the calling application, and it MUST fail the call if the parameters required are not provided or if an illegal **InfoLevel** is provided.

The client MUST create a Remote Administration Protocol request message, as specified in section 2.5.1, for the command corresponding to the requested operation. If a value is not specified for **ParamDesc**, **DataDesc**, or **AuxDesc** in the corresponding section, the field MUST NOT be transmitted with the request.

The client MUST then submit an SMB_COM_TRANSACTION request (which contains the Remote Administration Protocol request) to the server.

If the client receives ERROR_MORE_DATA or NERR_BufTooSmall (0x084B) for the following commands, and it is enumerating the remaining available data from the server, then the client MUST reissue the command with the buffer size set to the value of the **TotalBytesAvailable** field from the failed response, or set to the value obtained by multiplying the **EntriesAvailable** count of the response by the defined structure size.

- NetShareEnum
- NetServerGetInfo
- NetPrintQEnum
- NetPrintQGetInfo
- NetUserGetInfo
- NetPrintJobGetInfo
- NetServerEnum2
- NetServerEnum3

- NetWkstaGetInfo
- NetShareGetInfo

3.1.4.1 NetShareEnum Command

The client MUST create a NetShareEnumRequest.

3.1.4.2 NetShareGetInfo Command

The client MUST create a NetShareGetInfoRequest.

3.1.4.3 NetServerGetInfo Command

The client MUST create a NetServerGetInfoRequest.

3.1.4.4 NetPrintQEnum Command

The client MUST create a NetPrintQEnumRequest.

3.1.4.5 NetPrintQGetInfo Command

The client MUST create a NetPrintQGetInfoRequest.

3.1.4.6 NetPrintJobSetInfo Command

The client MUST create a NetPrintJobSetInfoRequest.

3.1.4.7 NetPrintJobGetInfo Command

The client MUST create a NetPrintJobGetInfoRequest.

3.1.4.8 NetPrintJobDelete Command

The client MUST create a NetPrintJobDeleteRequest.

3.1.4.9 NetPrintJobPause Command

The client MUST create a NetPrintJobPauseRequest.

3.1.4.10 NetPrintJobContinue Command

The client MUST create a NetPrintJobContinueRequest.

3.1.4.11 NetRemoteTOD Command

The client MUST create a NetRemoteTODRequest.

3.1.4.12 NetServerEnum2 Command

The client MUST create a NetServerEnum2Request.

3.1.4.13 NetUserGetInfo Command

The client MUST create a NetUserGetInfoRequest.

3.1.4.14 NetUserPasswordSet2 Command

The client MUST create a NetUserPasswordSet2Reguest.

3.1.4.15 NetServerEnum3 Command

The client MUST create a NetServerEnum3Request.

3.1.4.16 NetWkstaGetInfo Command

The client MUST create a NetWkstaGetInfoRequest.

3.1.4.17 NetWkstaUserLogon Command

The client MUST create a NetWkstaUserLogon.

3.1.4.18 NetWkstaUserLogoff Command

The client MUST create a NetWkstaUserLogoff.

3.1.5 Processing Events and Sequencing Rules

If the underlying SMB protocol indicates that a response has been successfully received from the server, the values returned in the **Win32ErrorCode** field of the Remote Administration Protocol response (as well as any response parameters or data) MUST be returned to the calling higher layer.

If the underlying SMB protocol indicates that an error has occurred or that the connection has been disconnected, the error code MUST be returned to the calling higher layer with no response data.

3.1.6 Timer Events

None.

3.1.7 Other Local Events

None.

3.2 RAP Server Details

3.2.1 Abstract Data Model

This section describes a conceptual model of possible data organization that an implementation maintains to participate in this protocol. The described organization is provided to explain how the protocol behaves. This specification does not mandate the internal data structures used by a server to implement the conceptual model, as long as their external behavior conforms to the described normative behavior.

3.2.1.1 Global

A Remote Administration Protocol implementation maintains the following data. These data descriptions are provided to explain the protocol's behavior. This specification does not mandate the internal data structures a server uses, as long as their external behavior conforms to the described normative behavior.

ServerList: A list of server machines that exist on a network. The list SHOULD be managed by an outside service and MUST be maintained in alphabetical order. <66>

LogonList: A list of workstation names and names of users who have logged on the server. The list MUST be uniquely indexed by workstation and user name.

3.2.2 Timers

None.

3.2.3 Initialization

The Remote Administration Protocol server MUST register pipe name \PIPE\LANMAN with the local SMB service so that the client behavior, as specified in section 2.1, can enable the client to connect to the Remote Administration Protocol server.

3.2.4 Higher-Layer Triggered Events

None.

3.2.5 Processing Events and Sequencing Rules

The server receives the Remote Administration Protocol request from the underlying SMB transport. The server MUST process the request based on the **RAPOpcode** received. The following sections specify the actions the server takes based on the command, as specified by **RAPOpcode**. Once the response is generated, it MUST be sent back to the client.

3.2.5.1 NetShareEnum Command

The Remote Administration Protocol server MUST process NetShareEnumRequest as follows:

- 1. The server MUST validate that the incoming **ParamDesc** field of the Remote Administration Protocol request contains the ASCII string "WrLeh"; if it does not, the server SHOULD format a Remote Administration Protocol response with the **Win32ErrorCode** set to ERROR_INVALID_PARAMETER (0x0057), and then return the response to the client.<67>
- 2. If the information level is any value other than 0, 1, or 2, the server implementing NetShareEnum MUST set the **Win32ErrorCode** value in the Remote Administration Protocol response message to ERROR INVALID LEVEL (0x007C).
- 3. The Remote Administration Protocol server MUST create a Remote Administration Protocol response message with the **RAPOutParams** set to the contents of a <u>NetShareEnumResponse</u> message. The Remote Administration Protocol server MUST enumerate the shares on the local machine as specified in <u>[MS-SRVS]</u> section 3.1.4.8, passing the following parameters:

Parameter	Value
ServerName	The local machine name
InfoStruct.Level	NetShareEnumRequest.InfoLevel

Parameter	Value
PreferredMaximumLength	0xFFFFFFF
ResumeHandle	0

If the enumeration call succeeds, the server MUST use the resulting TotalEntries and InfoStruct information to generate the response as follows:

If the **InfoLevel** of the NetShareEnumRequest structure is 0x0000, the Remote Administration Protocol server MUST fill in the **RAPOutData** field of the Remote Administration Protocol response with as many <u>NetShareInfo0</u> structures as can fit within the value specified by the Remote Administration Protocol client's *ReceiveBufferSize* input parameter (see packing rules specified in section <u>2.5.11</u>). The server MUST map between the fields of the SHARE_INFO_0 structures returned from NetrShareEnum and the NetShareInfo0 structure as follows:

NetShareInfo0	SHARE_INFO_0
NetworkName	shi0_netname, truncated to 12 characters if necessary

The server MUST set the **EntriesReturned** field in NetShareEnumResponse to the number of NetShareInfo0 structures filled in the **RAPOutData** field of the response, and MUST set **EntriesAvailable** to the TotalEntries value received from the NetrShareEnum call.

If the **InfoLevel** of the NetShareEnumRequest structure is 0x0001, the Remote Administration Protocol server MUST fill in the **RAPOutData** field of the Remote Administration Protocol response with as many NetShareInfo1 structures as can fit within the value specified by the Remote Administration Protocol client's *ReceiveBufferSize* input parameter (see packing rules specified in section 2.5.11). The server MUST map between the fields of the SHARE_INFO_1 structures returned from NetrShareEnum and the NetShareInfo1 structure as follows:

NetShareInfo1	SHARE_INFO_1
NetworkName	shi1_netname, truncated to 12 characters if necessary
Туре	shi1_type
RemarkOffset and RemarkLength	shi1_remark

The server MUST set the **EntriesReturned** field in NetShareEnumResponse to the number of NetShareInfo1 structures filled in the **RAPOutData** field of the response, and MUST set **EntriesAvailable** to the TotalEntries value received from the NetrShareEnum call.

If the **InfoLevel** of the NetShareEnumRequest structure is 0x0002, the Remote Administration Protocol server MUST walk the shares in **ShareList** and fill in the **RAPOutData** field of the Remote Administration Protocol response with as many NetShareInfo2 structures as can fit within the value specified by the Remote Administration Protocol client's ReceiveBufferSize input parameter (see packing rules specified in section 2.5.11). The server MUST map between the SHARE_INFO_2 structures returned from NetrShareEnum and the NetShareInfo2 structure as follows:

NetShareInfo2	SHARE_INFO_2
NetworkName	shi2_netname, truncated to 12 characters if necessary
Туре	shi2_type

NetShareInfo2	SHARE_INFO_2
RemarkOffset and RemarkLength	shi2_remark
Permissions	shi2_permissions
MaxUses	shi2_max_uses
CurrentUses	shi2_current_uses
PathOffsetLow and PathOffsetHigh	shi2_path
Password	shi2_password

The server MUST set the **EntriesReturned** field in NetShareEnumResponse to the number of NetShareInfo2 structures filled in the **RAPOutData** field of the response, and MUST set **EntriesAvailable** to the TotalEntries value received from the NetrShareEnum call.

- 4. If the response **EntriesReturned** field is less than the response **EntriesAvailable** field, the NetShareEnum server SHOULD set the **Win32ErrorCode** value in the Remote Administration Protocol response message to ERROR MORE DATA (0x00EA).<68>
- 5. If any other errors occur during the response processing, the Remote Administration Protocol server MUST fill the **Win32ErrorCode** value in the Remote Administration Protocol response message with the Win32 error code corresponding to the error. Otherwise, the Remote Administration Protocol server MUST set **Win32ErrorCode** to ERROR_SUCCESS (0X0000).

3.2.5.2 NetShareGetInfo Command

The Remote Administration Protocol server MUST process NetShareGetInfoReguest as follows:

- 1. The server MUST validate that the incoming **ParamDesc** field of the Remote Administration Protocol request contains the ASCII string "zWrLh"; if it does not, the server SHOULD format a Remote Administration Protocol response with the **Win32ErrorCode** set to ERROR_INVALID_PARAMETER (0x0057), and then return the response to the client.<a href="mailto:
- 2. If the information level is any value other than 0, 1, and 2, the server implementing NetShareGetInfo MUST set the Win32ErrorCode value in the Remote Administration Protocol response message to ERROR_INVALID_LEVEL (0x007C).
- 3. If the **NetName** is equal to NULL, the server implementing NetShareGetInfo MUST set the **Win32ErrorCode** value in the Remote Administration Protocol response message to ERROR_INVALID_PARAMETER (0x0057).
- 4. If the request in the **ReceiveBuffersSize** field is less than the response in the **TotalBytesAvailable** field, the Remote Administration Protocol server MUST set the **Win32ErrorCode** value in the Remote Administration Protocol response message to ERROR MORE DATA (0x00EA).
- 5. The Remote Administration Protocol server MUST query information for the share on the local machine as specified in [MS-SRVS] NetrShareGetInfo (section 3.1.4.10), passing in the following parameters:

Parameter	Value
ServerName	The local machine name
NetName	NetShareGetInfoRequest.NetName
Level	NetShareGetInfoRequest.InfoLevel

If the call succeeds, the server MUST use the resulting SHARE_INFO structure to generate the response as specified in <u>3.2.5.1</u>. The Remote Administration Protocol server MUST create a Remote Administration Protocol response message with the **RAPOutParams** set to the contents of a <u>NetShareGetInfoResponse</u> message.

6. If any other errors occur during the response processing, the Remote Administration Protocol server MUST fill the Win32ErrorCode value in the Remote Administration Protocol response message with the Win32ErrorCode corresponding to the error, as specified in [MS-ERREF]. Otherwise, the Remote Administration Protocol server MUST set Win32ErrorCode to ERROR SUCCESS (0X0000).

3.2.5.3 NetServerGetInfo Command

The Remote Administration Protocol server MUST process the NetServerGetInfoRequest as follows:

- 1. The server MUST validate that the incoming **ParamDesc** field of the Remote Administration Protocol request contains the ASCII string "WrLh"; if it does not, the server SHOULD format a Remote Administration Protocol response with the **Win32ErrorCode** set to ERROR_INVALID_PARAMETER (0x0057), and then return the response to the client.
- 2. If the request in the **ReceiveBuffersSize** field is less than the response in the **TotalBytesAvailable** field, the Remote Administration Protocol server MUST set the **Win32ErrorCode** value in the Remote Administration Protocol response message to ERROR_MORE_DATA (0x00EA).
- 3. If the information level is any value other than 0 or 1, the server implementing RAP NetServerGetInfo MUST set the **Win32ErrorCode** value in the RAP response message to ERROR_INVALID_LEVEL (0x007C).
- 4. The Remote Administration Protocol server MUST query the local machine for server information as specified in [MS-SRVS] 3.1.4.17, passing in the following parameters:

Parameter	Value
ServerName	The local machine name
Level	101

If the call succeeds, the server MUST use the resulting SERVER_INFO_101 structure to generate the response. The mapping between fields in the SERVER_INFO_101 structure returned from NetrServerGetInfo and the RAP NetServerInfo0 and NetServerInfo1 structures is as follows:

RAP structure and field	SERVER_INFO_101 structure
NetServerInfo0.ServerName	sv101_name
NetServerInfo1.ServerName	sv101_name
NetServerInfo1.MajorVersion	sv101_version_major
NetServerInfo1.MinorVersion	sv101_version_minor
NetServerInfo1.ServerType	sv101_type
NetServerInfo1.ServerComment	sv101_comment

The Remote Administration Protocol server MUST create a Remote Administration Protocol response message with the **RapOutParams** set to the contents of a <u>NetServerGetInfoResponse</u> message.

5. If any other errors occur during the response processing, the Remote Administration Protocol server MUST fill the Win32ErrorCode value in the Remote Administration Protocol response message with the Win32ErrorCode corresponding to the error, as specified in [MS-ERREF]. Otherwise, the Remote Administration Protocol server MUST set Win32ErrorCode to ERROR_SUCCESS (0X0000).

3.2.5.4 NetPrintQEnum Command

The Remote Administration Protocol server MUST process the NetPrintQEnumRequest as follows:

- The server MUST validate that the incoming **ParamDesc** field of the Remote Administration Protocol request contains the ASCII string "WrLeh"; if it does not, the server SHOULD format a Remote Administration Protocol response with the **Win32ErrorCode** set to ERROR_INVALID_PARAMETER (0x0057), and then return the response to the client.
- 2. If the information level is any value other than 0x0000, 0x0001, 0x00002, 0x00003, 0x00004, or 0x0005, the server implementing NetPrintQEnum MUST set the Win32ErrorCode value in the Remote Administration Protocol response message to ERROR_INVALID_LEVEL (0x007C).
- 3. The server MUST call RpcOpenPrinter as specified in [MS-RPRN] 3.1.4.2.2, with the following parameters:

Parameter	Value
pPrinterName	The local machine name
pDatatype	"RAW"
pDevModeContainer	NULL
AccessRequired	PRINTER_ACCESS_USE

If the call succeeds, the server MUST call RpcEnumPrinters as specified in [MS-RPRN], with the following parameters:

Parameter	Value
Flags	PRINTER_ENUM_SHARED PRINTER_ENUM_NAME
Name	The local machine name
Level	2
pPrinterEnum	NULL
cbBuf	0

The server MUST then allocate a buffer of the size, in bytes, specified in pcbNeeded returned from RpcEnumPrinters, and it MUST call RpcEnumPrinters again, using the following parameters:

Parameter	Value
Flags	PRINTER_ENUM_SHARED PRINTER_ENUM_NAME
Name	The local machine name
Level	2
pPrinterEnum	A pointer to a buffer of size pcbNeeded

Parameter	Value
cbBuf	The value of pcbNeeded

If the call succeeds, the server MUST fill the **RAPDataOut** field of the response based on the value of **NetPrintQEnumRequest.InfoLevel** as follows. The server MUST set **EntriesReturned** to the number of PrintQueue structures returned in the response, and **EntriesAvailable** to the total number of entries returned from RpcEnumPrinters.

InfoLevel0: The server MUST fill in an array of PrintQueue0 structures using the following mapping:

PrintQueue0	PRINTER_INFO_2	
PrintQName	If pPrinterName contains a backslash, QueueName is set to the remaining portion of pPrinterName after the backslash character.	

InfoLevel1: The server MUST fill in an array of PrintQueue1 structures using the following mapping:

PrintQueue1	PRINTER_INFO_2
PrintQName	If pPrinterName contains a backslash, QueueName is set to the remaining portion of pPrinterName after the backslash character. If pPrinterName does not contain a backslash, QueueName is set to pPrinterName.
Priority	Priority
StartTime	StartTime
UntilTime	UntilTime
SeparatorPageFilenameLow / SeparatorPageFilenameHigh	pSepFile
PrintProcessorDllNameLow / PrintProcessorDllNameHigh	pPrintProcessor
PrintDestinationsNameLow / PrintDestinationsNameHigh	pPortName
PrintParametersStringLow / PrintParametersStringHigh	pParameters
CommentStringLow / CommentStringHigh	pComment
PrintQStatus	A status value as specified in section <u>3.2.5.4.1</u> .
PrintJobCount	cJobs

InfoLevel2: The server MUST fill an array of PrintQueue1 structures as specified for InfoLevel1, with the following changes. For each PrintQueue1 structure, the server MUST enumerate the jobs pending for the print queue by calling RpcEnumJobs as specified in [MS-RPRN] 3.1.4.3.3, providing the following parameters:

Parameter	Value	
hPrinter	The handle returned from the RpcOpenPrinter call.	

Parameter	Value
FirstJob	0
NoJobs	PrintQueue1.PrintJobCount
Level	2
pJob	NULL
cbBuf	0

The server MUST then allocate a buffer of the size, in bytes, specified in pcbNeeded returned from RpcEnumJobs, and MUST call RpcEnumJobs again, using the following parameters:

Parameter	Value
hPrinter	The handle returned from the RpcOpenPrinter call.
FirstJob	0
NoJobs	PrintQueue1.PrintJobCount
Level	2
pJob	A pointer to a buffer of size pcbNeeded.
cbBuf	pcbNeeded

If the call succeeds, the server MUST append the returned information to the PrintQueue1 structure. The mapping between JOB_INFO_2 and PrintJobInfo1 structures is specified in NetPrintJobGetInfo Command. If all the print jobs returned will not fit into the response, the server MUST NOT return any print jobs.

InfoLevel3: The server MUST fill an array of PrintQueue3 structures by using the following mapping. The server MUST set EntriesReturned to the number of PrintQueue3 structures returned in the response, and set EntriesAvailable to the total number of entries returned from RpcEnumPrinters.

PrintQueue3	PRINTER_INFO_2
PrintQName	If pPrinterName contains a backslash, QueueName is set to the remaining portion of pPrinterName after the backslash character. If pPrinterName does not contain a backslash, QueueName is set to pPrinterName.
Priority	Priority
StartTime	StartTime
UntilTime	UntilTime
SeparatorPageFilenameLow / SeparatorPageFilenameHigh	pSepFile
PrintProcessorDllNameLow / PrintProcessorDllNameHigh	pPrintProcessor
PrintParametersStringLow / PrintParametersStringHigh	pParameters
CommentStringLow /	pComment

PrintQueue3	PRINTER_INFO_2
CommentStringHigh	
PrintQStatus	A status value as specified in 3.2.5.4.1
PrintJobCount	cJobs
PrintersLow / PrintersHigh	pPortName
DriverNameLow / DriverNameHigh	pDriverName
PrintDriverDataLow / PrintDriverDataHigh	NULL

InfoLevel4: The server MUST fill an array of PrintQueue3 structures as specified for InfoLevel3, with the following changes. For each PrintQueue3 structure, the server MUST enumerate the jobs pending for the print queue by calling RpcEnumJobs as specified in [MS-RPRN] 3.1.4.3.3 and providing the following parameters:

Parameter	Value
hPrinter	The handle returned from the RpcOpenPrinter call.
FirstJob	0
NoJobs	PrintQueue1.PrintJobCount
Level	2
pJob	NULL
cbBuf	0

The server MUST then allocate a buffer of the size in bytes specified in pcbNeeded returned from RpcEnumJobs, and MUST call RpcEnumJobs again, with the following parameters:

Parameter	Value
hPrinter	The handle returned from the RpcOpenPrinter call.
FirstJob	0
NoJobs	PrintQueue1.PrintJobCount
Level	2
pJob	A pointer to a buffer of size pcbNeeded
cbBuf	The value of pcbNeeded

If the call succeeds, the server MUST append the returned PrintJobInfo2 structures to the PrintQueue3 structure. The mapping between the JOB_INFO_2 and PrintJobInfo2 structures is specified in 3.2.5.7. If all the print jobs returned will not fit into the response, the server MUST NOT return any print jobs.

- 4. If the response **EntriesReturned** field is less than the response **EntriesAvailable** field, the Remote Administration Protocol NetPrintQEnum server MUST set the **Win32ErrorCode** value in the Remote Administration Protocol response message to ERROR_MORE_DATA (0x00EA).
- 5. If any other errors occur during the response processing, the Remote Administration Protocol server MUST fill in the **Win32ErrorCode** value in the Remote Administration Protocol response

message with the Win32 error code corresponding to the error. Otherwise, the Remote Administration Protocol server MUST set **Win32ErrorCode** to ERROR_SUCCESS (0X0000).

3.2.5.4.1 Mapping PRINTER_INFO_2 Status Values to PrintQueue3 Status Values

Status values for the **PrintQueue3** structure are specified in <u>2.5.7.8.3</u>. Status values for the <u>[MS-RPRN]</u> **PRINTER_INFO_2** structure are specified in [MS-RPRN] 2.2.3.12. The mapping between these two sets of status values is as follows:

PRINTER_INFO_2	PrintQueue3
PRINTER_STATUS_PAUSED	PRQ_PAUSED
PRINTER_STATUS_ERROR	PRQ_ERROR
PRINTER_STATUS_PENDING_DELETION	PRQ_PENDING

All **PRINTER_INFO_2** status values not in this table MUST be mapped to the value PRQ_ACTIVE defined in 2.5.7.8.3.

3.2.5.5 NetPrintQGetInfo Command

The Remote Administration Protocol server MUST process the NetPrintOGetInfoReguest as follows:

- The server MUST validate that the incoming ParamDesc field of the Remote Administration Protocol request contains the ASCII string "zWrLh"; if it does not, the server SHOULD format a Remote Administration Protocol response with the Win32ErrorCode set to ERROR_INVALID_PARAMETER (0x0057), and then return the response to the client.
- 2. The Remote Administration Protocol server MUST respond to NetPrintQGetInfoRequest with a Remote Administration Protocol response message with the **RAPOutParams** set to the contents of NetPrintQGetInfoResponse.
- 3. The server MUST enumerate available printers as described in 3.2.5.4, providing NetPrintQGetInfoRequest.InfoLevel as the information level. The server MUST search for a returned PrintInfo structure where PrintQName is equal to NetPrintQGetInfoRequest.PrintQueueName. If no matching structure is found, the server MUST return the Win32ErrorCode NERR_QNotFound. If a matching structure is found, the server MUST construct a NetPrintOGetInfoResponse using that entry.
- 4. If any other errors occur during the response processing, the Remote Administration Protocol server MUST fill in the **Win32ErrorCode** value in the Remote Administration Protocol response message with the Win32 error code corresponding to the error.
- 5. If the input information level is 0x0000, the **RAPOutData** data field of the Remote Administration Protocol response MUST be filled with a <u>PrintQueue0</u> structure that represents the named **print queue**, by using the attributes of the print queue.

If the input information level is either 0x0001 or 0x0002, the **RAPOutData** data field of the Remote Administration Protocol response MUST be filled with a PrintQueue1 structure that represents the named print queue, by using the attributes of the print queue. For information level 2, following the PrintQueue1 structure, the server MUST walk **PrintQueue.PrintJobList** and fill in as many PrintJobInfo1 structures as are represented in the **PrintJobCount** field in the corresponding PrintQueue1 structure.

If the input information level is either 0x0003 or 0x0004, the **RAPOutData** field of the Remote Administration Protocol response MUST be filled with a PrintQueue3 structure, using the attributes of the print queue. For information level 4, following the PrintQueue3 structure, the

- server MUST walk **PrintQueue.PrintJobList** and fill in as many <u>PrintJobInfo2</u> structures as are represented in the **PrintJobCount** field in the corresponding PrintQueue3 structure.
- 6. If the input information level is 0x0005, the **RAPOutData** field of the Remote Administration Protocol response MUST be filled with a <u>PrintQueue5</u> structure, using the attributes of the print queue.
- 7. If the information level is any value other than 0x0000, 0x0001, 0x0002, 0x0003, 0x0004, or 0x0005, the server implementing NetPrintQGetInfo MUST set the Win32ErrorCode value in the Remote Administration Protocol response message to ERROR_INVALID_LEVEL (0x007C). See sections 2.5.5.2 and 2.5.5.3.
 - If any other errors occur during the response processing, the Remote Administration Protocol server MUST fill the Win32ErrorCode value in the Remote Administration Protocol response message with the Win32 error code corresponding to the error, as specified in [MS-ERREF]. Otherwise, the Remote Administration Protocol server MUST set **Win32ErrorCode** to ERROR_SUCCESS (0X0000).
- 8. If the request **ReceiveBuffersSize** field is less than the response **TotalBytesAvailable** field, the Remote Administration Protocol server MUST set the **Win32ErrorCode** value in the Remote Administration Protocol response message to NERR_BufTooSmall (0x084B).

3.2.5.6 NetPrintJobSetInfo Command

The Remote Administration Protocol server MUST process the NetPrintlobSetInfoReguest as follows:

- 1. The server MUST validate that the incoming **ParamDesc** field of the Remote Administration Protocol request contains the ASCII string "WWsTP"; if it does not, the server SHOULD format a Remote Administration Protocol response with the **Win32ErrorCode** set to ERROR INVALID PARAMETER (0x0057), and then return the response to the client.<73>
- 2. If the information level is any value other than 0x0001 or 0x0003, the server implementing Remote Administration Protocol NetPrintJobSetInfo MUST set the **Win32ErrorCode** value in the Remote Administration Protocol response message to ERROR_INVALID_LEVEL (0x007C).<74>
- 3. If the information level is not 0x0001, or if **NetPrintJobSetInfoRequest.ParamNum** is not equal to JobComment, the server implementing this command SHOULD set the **Win32ErrorCode** value in the Remote Administration Protocol response message to ERROR_NOT_SUPPORTED.
- 4. The server MUST call RpcOpenPrinter (section 3.1.4.2.2)) with the following parameters.

Parameter	Value
pPrinterName	The local machine name
pDatatype	"RAW"
pDevModeContainer	NULL
AccessRequired	PRINTER_ACCESS_USE

If the call succeeds, the server MUST call RpcGetJob, as specified in [MS-RPRN] section 3.1.4.3.2, with the following parameters.

Parameter	Value	
hPrinter	The handle to the printer returned from RpcOpenPrinter	
JobId	The value of NetPrintJobSetInfoRequest.JobId	

Parameter	Value
Level	1
pJob	NULL
cbBuf	0

The server MUST allocate a buffer of the size specified in the value pcbNeeded returned from the RpcGetJob call. The server MUST then call RpcGetJob again with the following parameters.

Parameter	Value
hPrinter	The handle to the printer returned from RpcOpenPrinter
JobId	The value of NetPrintJobSetInfoRequest.JobId
Level	1
pJob	A pointer to a buffer of size pcbNeeded
cbBuf	pcbNeeded

If the call succeeds, the server MUST set the **pDocument** field in the returned JOB_INFO_1 structure as specified in [MS-RPRN] section 2.2.1.7.1 to the string received in the **RapInData** field. The server MUST then call RpcSetJob with the following parameters based on the input level.

Parameter	Value
hPrinter	The handle to the printer returned from RpcOpenPrinter
JobId	The value of NetPrintJobSetInfoRequest.JobId
pJobContainer	A JOB_CONTAINER structure with the Level field set to 1, and Level1 pointer set to the address of the JOB_INFO_1 structure containing the document name string from the RAPInData field.
Command	0

5. If any other errors occur during the response processing, the Remote Administration Protocol server MUST fill in the **Win32ErrorCode** value in the Remote Administration Protocol response message with the Win32 error code corresponding to the error. Otherwise, the Remote Administration Protocol server MUST set **Win32ErrorCode** to ERROR SUCCESS (0X0000).

3.2.5.7 NetPrintJobGetInfo Command

The Remote Administration Protocol server MUST process the NetPrintJobGetInfoRequest as follows:

- 1. The server MUST validate that the incoming **ParamDesc** field of the Remote Administration Protocol request contains the ASCII string "WWrLh"; if it does not, the server SHOULD format a Remote Administration Protocol response with the **Win32ErrorCode** set to ERROR_INVALID_PARAMETER (0x0057), and then return the response to the client.
- 2. If the information level of the NetPrintJobGetInfoRequest is any value other than 0x0000, 0x0001, 0x00002, or 0x0003 as specified in section 2.3, the server implementing Remote Administration Protocol NetPrintJobGetInfo MUST set the **Win32ErrorCode** value in the Remote Administration Protocol response message to ERROR_INVALID_LEVEL (0x007C).
- 3. The server MUST call RpcOpenPrinter with the following parameters:

Parameter	Value
pPrinterName	The local machine name
pDatatype	"RAW"
pDevModeContainer	NULL
AccessRequired	PRINTER_ACCESS_USE

If this call succeeds, the server MUST call RpcGetJob with the following parameters:

Parameter	Value
hPrinter	The handle to the printer returned from RpcOpenPrinter
JobId	The value of NetPrintJobGetInfoRequest.JobID
Level	4
pJob	NULL
cbBuf	0

The server MUST then allocate a buffer of the size specified in pcbNeeded returned by RpcGetJob, and call RpcGetJob again with the following parameters:

Parameter	Value
hPrinter	The handle to the printer returned from RpcOpenPrinter
JobId	The value of NetPrintJobGetInfoRequest.JobID
Level	2
pJob	A pointer to a buffer of size pcbNeeded
cbBuf	pcbNeeded

If the call succeeds, the server MUST construct a response based on the **InfoLevel** value as specified in the following steps.

- 4. If the **InfoLevel** is 0x0000, the **RAPOutData** structure MUST be filled with a PrintJobInfo0 structure, packed as specified in the marshaling rules in section 2.5.11. The PrintJobInfo0 structure MUST be constructed using the response from the RpcGetJob call, with the PrintJobInfo0.JobID field set to the value contained in JobId as specified in <a href="MS-RPRN] section 2.2.1.7.2.
- 5. If the **InfoLevel** is 0x0001, the **RAPOutData** structure MUST be filled with a PrintJobInfo1 structure, packed as specified in the marshaling rules in section 2.5.11. The PrintJobInfo1 structure MUST be constructed using the response from the RpcGetJob call with the following mapping:

PrintJobInfo1 Field	JOB_INFO_2 Field
JobID	JobId
UserName	pUserName
NotifyName	pNotifyName

PrintJobInfo1 Field	JOB_INFO_2 Field
DataType	pDataType
PrintParameterStringLow / PrintParameterStringHigh	pParameters
JobPosition	Position
JobStatus	Status, mapped as specified in 3.2.5.7.1
JobStatusStringLow / JobStatusStringHigh	pStatus
TimeSubmitted	Submitted
JobSize	Size
JobCommentStringLow / JobCommentStatusStringHigh	pDocument <u><76></u>

6. If the **InfoLevel** is 0x0002, the **RAPOutData** structure MUST be filled with a PrintJobInfo2 structure, packed as specified in the marshaling rules in section 2.5.11. The PrintJobInfo2 structure MUST be constructed using the response from the RpcGetJob call with the following mapping:

PrintJobInfo2	JOB_INFO_2
JobID	JobId
Priority	Priority
UserNameLow / UserNameHigh	pUserName
JobPosition	Position
JobStatus	Status, mapped as specified in 3.2.5.7.1
TimeSubmitted	Submitted
JobSize	Size
CommentStringHigh / CommentStringLow	pDocument <u><77></u>
DocumentNameLow / DocumentNameHigh	pDocument

7. If the **InfoLevel** is 0x0003, the **RAPOutData** structure MUST be filled with a PrintJobInfo3 structure, packed as specified in the marshaling rules in section 2.5.11. The PrintJobInfo3 structure MUST be constructed using the response from the RpcGetJob call with the following mapping:

PrintJobInfo3	JOB_INFO_2
JobID	JobId
Priority	Priority
UserNameLow / UserNameHigh	pUserName
JobPosition	Position
JobStatus	Status, mapped as specified in 3.2.5.7.1
TimeSubmitted	Submitted

PrintJobInfo3	JOB_INFO_2
JobSize	Size
CommentStringHigh / CommentStringLow	pDocument <u><78></u>
DocumentNameLow / DocumentNameHigh	pDocument
NotifyNameLow / NotifyNameHigh	pNotifyName
DataTypeLow / DataTypeHigh	pDataType
PrintParameterStringLow / PrintParameterStringHigh	pParameters
StatusStringLow / StatusStringHigh	pStatus
QueueNameLow / QueueNameHigh	If pPrinterName contains a backslash, QueueName is set to the remaining portion of pPrinterName following the backslash. Otherwise, QueueName is set to pPrinterName.
PrintProcessorNameLow / PrintProcessorNameHigh	pPrintProcessor
PrintProcessorParamsLow / PrintProcessorParamsHigh	pParameters
DriverNameLow / DriverNameHigh	pDriverName
DriverDataOffsetLow / DriverDataOffsetHigh	NULL
PrinterNameOffsetLow / PrinterNameOffsetHigh	pPrinterName

- 8. If the request **ReceiveBuffersSize** field is less than the response **TotalBytesAvailable** field, the Remote Administration Protocol server MUST set the **Win32ErrorCode** value in the Remote Administration Protocol response message to ERROR_MORE_DATA (0x00EA).
- 9. If any other errors occur during the response processing, the Remote Administration Protocol server MUST fill in the **Win32ErrorCode** value in the Remote Administration Protocol response message with the Win32 error code corresponding to the error. Otherwise, the Remote Administration Protocol server MUST set **Win32ErrorCode** to ERROR SUCCESS (0X0000).

3.2.5.7.1 Mapping JOB_INFO_2 Status Values to PrintJobInfo2 Status Values

JOB_INFO_2 status values are defined in [MS-RPRN] 2.2.3.12. PrintJobInfo2 status values are defined in 2.5.7.8.7. The mapping between these two sets of status values is as follows:

JOB_INFO_2	PrintJobInfo2
JOB_STATUS_SPOOLING	PRJ_QS_SPOOLING
JOB_STATUS_PAUSED	PRJ_QS_PAUSED
JOB_STATUS_PRINTING	PRJ_QS_PRINTING
JOB_STATUS_ERROR	PRJ_QS_ERROR

All JOB_INFO_2 status values not in this table MUST be ignored.

3.2.5.8 NetPrintJobDelete Command

The Remote Administration Protocol server MUST process the NetPrintJobDeleteRequest as follows:

- 1. The server MUST validate that the incoming **ParamDesc** field of the Remote Administration Protocol request contains the ASCII string "W"; if it does not, the server SHOULD format a Remote Administration Protocol response with the **Win32ErrorCode** set to ERROR_INVALID_PARAMETER (0x0057), and then return the response to the client.<a href="mailto:
- 2. The server MUST call RpcOpenPrinter with the following parameters:

Parameter	Value
pPrinterName	The local machine name
pDatatype	"RAW"
pDevModeContainer	NULL
AccessRequired	JOB_ACCESS_ADMINISTER (section 2.2.3.1)

If this call succeeds, the server MUST call RpcSetJob with the following parameters:

Parameter	Value
hPrinter	A handle to the printer returned from RpcOpenPrinter
JobId	The value of NetPrintJobDeleteRequest.JobID
pJobContainer	NULL
Command	JOB_CONTROL_DELETE

3. If an error occurs during the response processing, the Remote Administration Protocol server MUST fill in the **Win32ErrorCode** value in the Remote Administration Protocol response message with the Win32 error code corresponding to the error. Otherwise, the Remote Administration Protocol server MUST fill in the **Win32ErrorCode** value in the Remote Administration Protocol response message with ERROR_SUCCESS (0x0000).

3.2.5.9 NetPrintJobPause Command

The Remote Administration Protocol server MUST process the <u>NetPrintJobPauseRequest</u> as follows:

- 1. The server MUST validate that the incoming **ParamDesc** field of the Remote Administration Protocol request contains the ASCII string "W"; if it does not, the server SHOULD format a Remote Administration Protocol response with the **Win32ErrorCode** set to ERROR_INVALID_PARAMETER (0x0057), and then return the response to the client.<80>
- 2. The server MUST call RpcOpenPrinter with the following parameters:

Parameter	Value
pPrinterName	The local machine name
pDatatype	"RAW"
pDevModeContainer	NULL
AccessRequired	JOB_ACCESS_ADMINISTER (section 2.2.3.1)

If this call succeeds, the server MUST call RpcSetJob with the following parameters:

Parameter	Value
hPrinter	A handle to the printer returned from RpcOpenPrinter
JobId	The value of NetPrintJobDeleteRequest.JobID
pJobContainer	NULL
Command	JOB_CONTROL_PAUSE

3. If an error occurs during the response processing, the Remote Administration Protocol server MUST fill in the **Win32ErrorCode** value in the Remote Administration Protocol response message with the Win32 error code corresponding to the error. Otherwise, the Remote Administration Protocol server MUST fill in the **Win32ErrorCode** value in the Remote Administration Protocol response message with ERROR_SUCCESS (0X0000).

3.2.5.10 NetPrintJobContinue Command

The Remote Administration Protocol server MUST process the NetPrintJobContinueRequest as follows:

- 1. The server MUST validate that the incoming **ParamDesc** field of the Remote Administration Protocol request contains the ASCII string "W"; if it does not, the server SHOULD format a Remote Administration Protocol response with the **Win32ErrorCode** set to ERROR_INVALID_PARAMETER (0x0057), and then return the response to the client.< slip
- 2. The server MUST call RpcOpenPrinter with the following parameters:

Parameter	Value
pPrinterName	The local machine name
pDatatype	"RAW"
pDevModeContainer	NULL
AccessRequired	JOB_ACCESS_ADMINISTER (section 2.2.3.1)

If this call succeeds, the server MUST call RpcSetJob with the following parameters:

Parameter	Value
hPrinter	A handle to the printer returned from RpcOpenPrinter
JobId	The value of NetPrintJobDeleteRequest.JobID
pJobContainer	NULL
Command	JOB_CONTROL_RESUME

3. If an error occurs during the response processing, the Remote Administration Protocol server MUST fill in the **Win32ErrorCode** value in the Remote Administration Protocol response message with the Win32 error code corresponding to the error. Otherwise, the Remote Administration Protocol server MUST fill in the **Win32ErrorCode** value in the Remote Administration Protocol response message with ERROR_SUCCESS (0X0000).

3.2.5.11 NetRemoteTOD Command

The Remote Administration Protocol server MUST process the NetRemoteTODRequest as follows:

- 1. The server MUST validate that the incoming **ParamDesc** field of the Remote Administration Protocol request contains the ASCII string "rL"; if it does not, the server SHOULD format a Remote Administration Protocol response with the **Win32ErrorCode** set to ERROR_INVALID_PARAMETER (0x0057), and then return the response to the client.<a href="m
- 2. The server MUST fill in the **RAPOutData** with a <u>TimeOfDayInfo</u> structure, using the marshaling rules (as specified in section <u>2.5.11</u>) and the current time.
- 3. If any other errors occur during the response processing, the Remote Administration Protocol server MUST fill in the **Win32ErrorCode** value in the Remote Administration Protocol response message with the Win32 error code corresponding to the error. Otherwise, the Remote Administration Protocol server MUST set **Win32ErrorCode** to ERROR SUCCESS (0X0000).

3.2.5.12 NetServerEnum2 Command

The Remote Administration Protocol server MUST process the NetServerEnum2Request as follows:

- 1. The server MUST validate that the incoming **ParamDesc** field of the Remote Administration Protocol request contains the ASCII string "WrLehDz" or "WrLehDO"; if it does not, the server SHOULD format a Remote Administration Protocol response with the **Win32ErrorCode** set to ERROR_INVALID_PARAMETER (0x0057), and then return the response to the client.<83>
- 2. If the information level is any value other than 0 or 1, the server implementing Remote Administration Protocol <u>NetServerEnum2</u> MUST set the **Win32ErrorCode** value in the Remote Administration Protocol Response Message to ERROR_INVALID_LEVEL (0x007C).
- 3. If the **ServerType** field in the incoming NetServerEnum2Request contains the SV_TYPE_LOCAL_LIST_ONLY bit, the server MUST return only those servers (or domains) that exist on the same subnet as the server, as specified in [MS-BRWS] section 3.3.4.2. If the server cannot determine the list of servers on the current subnet, or its list of servers (or domains) on the current subnet is empty, it MUST return an empty set of servers (or domains), and set the Win32ErrorCode value in the Remote Administration Protocol Response Message to ERROR_NO_BROWSER_SERVERS_FOUND (0x17E6).

If the **ServerType** field in the incoming NetServerEnum2Request contains the SV TYPE DOMAIN ENUM bit, the server MUST return its list of domains, not its list of servers.

For any other valid value of the **ServerType** field in the NetServerEnum2Request, the server MUST return the corresponding list of servers as given in the table in section 2.5.5.2.1. If the server cannot determine the list of servers, or if the list of servers is empty, then it MUST return an empty server list, and set the Win32ErrorCode value in the Remote Administration Protocol Response Message to ERROR_NO_BROWSER_SERVERS_FOUND (0x17E6).

- 4. The server MUST process the incoming **domain** field of the Remote Administration Protocol request as specified in [MS-BRWS] section 3.3.5.6.
- 5. The Remote Administration Protocol server MUST respond to the NetServerEnum2Request with a Remote Administration Protocol Response Message with the **RAPOutParams** set to the contents of a <u>NetServerEnum2Response</u>.
- 6. If the **InfoLevel** of the NetServerEnum2Request structure is 0x0000, the Remote Administration Protocol server MUST walk the ServerList and fill in the **RAPOutData** field of the Remote Administration Protocol response with as many NetServerInfo0 structures, based on as many servers in the list, as can fit within the value specified by the Remote Administration Protocol client's *ReceiveBufferSize* input parameter (see the packing rules, as specified in section 2.5.11).

The server MUST set the **EntriesReturned** field in the NetServerEnum2Response to the number of NetServerInfo0 structures in the **RAPOutData** field of the response.

If the **InfoLevel** of the NetServerEnum2Request structure is 1, the Remote Administration Protocol server MUST fill in the **RAPOutData** field of the Remote Administration Protocol response with as many <u>NetServerInfo1</u> structures as can fit within the value specified by the Remote Administration Protocol client's *ReceiveBufferSize* input parameter (see the packing rules, as specified in section 2.5.11). The server MUST set the **EntriesReturned** field in the NetServerEnum2Response to the number of NetServerInfo1 structures in the **RAPOutData** field of the response.

- 7. If the response **EntriesReturned** field is less than the response **EntriesAvailable** field, the Remote Administration Protocol server MUST set the **Win32ErrorCode** value in the Remote Administration Protocol response message to ERROR_MORE_DATA (0x00EA).
- 8. If any other errors occur during the response processing, the Remote Administration Protocol server MUST fill in the **Win32ErrorCode** value in the Remote Administration Protocol response message with the Win32 error code corresponding to the error. Otherwise, the Remote Administration Protocol server MUST set **Win32ErrorCode** to ERROR_SUCCESS (0X0000).

3.2.5.13 NetUserGetInfo Command

The Remote Administration Protocol server MUST process NetUserGetInfoReguest as follows:

- 1. The server MUST validate that the incoming **ParamDesc** field of the Remote Administration Protocol request contains the ASCII string "zWrLh"; if it does not, the server SHOULD format a Remote Administration Protocol response with the **Win32ErrorCode** set to ERROR_INVALID_PARAMETER (0x0057), and then return the response to the client.<a href="mailto:
- 2. If the information level is 0, then the server implementing NetUserGetInfo MUST fill the RAPOutData field of SMB_TRANSACTION response with NetUserInfo structure.
- 3. If the information level is 1, then the server implementing NetUserGetInfo MUST fill the **RAPOutData** field of SMB_TRANSACTION response with the <u>NetUserInfo1</u> structure.
- 4. If the information level is 2, then the server implementing NetUserGetInfo MUST fill the **RAPOutData** field of SMB_TRANSACTION response with the <u>NetUserInfo2</u> structure.
- 5. If the information level is 10, then the server implementing NetUserGetInfo MUST fill the **RAPOutData** field of SMB_TRANSACTION response with the <u>NetUserInfo10</u> structure.
- 6. If the information level is 11, then the server implementing NetUserGetInfo MUST fill the **RAPOutData** field of SMB_TRANSACTION response with the <u>NetUserInfo11</u> structure.
- 7. If the information level is any value other than 0, 1, 2, 10 and 11, the server implementing NetUserGetInfo MUST set the Win32ErrorCode value in the Remote Administration Protocol response message to ERROR INVALID LEVEL (0x007C).
- 8. The Remote Administration Protocol server MUST create a Remote Administration Protocol response message with the **RAPOutParams** set to the contents of a <u>NetUserGetInfoResponse</u> message. The Remote Administration Protocol server MUST return information about user configuration (as specified in section 2.5.8.3.5). This information SHOULD be obtained using the Security Account Manager (SAM) Remote Protocol [MS-SAMR] as follows:
 - The server MUST issue a SamrConnect request as specified in [MS-SAMR] section 3.1.5.1.4, with the following parameters:

Parameter	Value
ServerName	The name of the local machine
DesiredAccess	0x31

• If this call succeeds, the server MUST issue a SamrLookupDomainInSamServer request as specified in [MS-SAMR] section 3.1.5.11.1, with the following parameters:

Parameter	Value
ServerHandle	The serverHandle value returned from the SamrConnect request
Name	The name of the local machine

If this call succeeds, the server MUST issue a SamrOpenDomain request as specified in [MS-SAMR] section 3.1.5.1.5, with the following parameters:

Parameter	Value
ServerHandle	The serverHandle value returned from the SamrConnect request
DesiredAccess	0x200
DomainId	The DomainId value returned from the SamrLookupDomainInSamServer request

• If this call succeeds, the server MUST issue a SamrLookupNamesInDomain request as specified in [MS-SAMR] section 3.1.5.11.2, with the following parameters:

Parameter	Value
DomainHandle	The domainHandle value returned from the SamrOpenDomain request
Count	1
Names	NetUserGetInfoRequest.Name

• If this call succeeds, the server MUST issue a SamrOpenUser request as specified in [MS-SAMR] section 3.1.5.1.9, with the following parameters:

Parameter	Value
DomainHandle	The domainHandle value returned from the SamrOpenDomain request
DesiredAccess	0x2031A
UserId	The RID value returned from the SamrLookupNamesInDomain request

• If this call succeeds, the server MUST issue a SamrQueryInformationUser2 request as specified in [MS-SAMR] section 3.1.5.5.5, with the following parameters:

Parameter	Value
UserHandle	The userHandle value returned from the SamrOpenUser request
UserInformationClass	UserAllInformation

If any of the SAM requests fail, the error code MUST be returned to the caller. If the query succeeds, the server MUST construct a NetUserGetInfoResponse message from the

information in the SAMPR_USER_ALL_INFORMATION structure according to the following mapping:

NetUserGetInfoResponse field	SAMPR_USER_ALL_INFORMATION field
Name	UserName
CommentLow and CommentHigh	AdminComment
UserCommentLow and UserCommentHigh	UserComment
FullNameLow and FullNameHigh	FullName
Priv	UserAccountControl
AuthFlags	UserAccountControl
PasswordAge	PasswordLastSet
HomeDirLow and HomeDirHigh	HomeDirectory
ParmsLow and ParmsHigh	Parameters
LastLogon	LastLogon
LastLogoff	LastLogoff
BadPWCount	BadPasswordCount
NumLogons	LogonCount
LogonServerLow and LogonServerHigh	"*"
CountryCode	CountryCode
WorkstationsLow and WorkstationsHigh	WorkStations
MaxStorage	0xFFFFFFF
UnitsPerWeek	_SAMPR_LOGON_HOURS.UnitsPerWeek
LogonHoursLow and LogonHoursHigh	_SAMPR_LOGON_HOURS.LogonHours
CodePage	CodePage

- 9. If the request **ReceiveBuffersSize** field is less than the response **TotalBytesAvailable** field, the Remote Administration Protocol server MUST set the **Win32ErrorCode** value in the Remote Administration Protocol response message to ERROR_MORE_DATA (0x00EA).
- 10. If any other errors occur during the response processing, the Remote Administration Protocol server MUST fill the Win32ErrorCode value in the Remote Administration Protocol response message with the Win32ErrorCode corresponding to the error, as specified in [MS-ERREF]. Otherwise, the Remote Administration Protocol server MUST set Win32ErrorCode to ERROR_SUCCESS (0X0000).

3.2.5.14 NetUserPasswordSet2 Command

The Remote Administration Protocol server MUST process the NetUserPasswordSet2Request as follows:

1. The server MUST validate that the incoming **ParamDesc** field of the Remote Administration Protocol request contains the ASCII string "zb16b16WW"; if it does not, the server SHOULD

- format a Remote Administration Protocol response with the **Win32ErrorCode** set to ERROR_INVALID_PARAMETER (0x0057), and then return the response to the client. <85>
- 2. If the input *EncryptedPassword* parameter is not 0x0000, the Remote Administration Protocol server SHOULD set the **Win32ErrorCode** value in the Remote Administration Protocol response message to ERROR_INVALID_PARAMETER (0x0057).<86>
- 3. The server MUST verify that the old password matches User.Password. If it does not, the server MUST fail the request by creating a Remote Administration Protocol response message with the **Win32ErrorCode** set to ERROR_ACCESS_DENIED.
- 4. The server MUST attempt to change the password for the specified user. This operation SHOULD be executed using the Security Account Manager (SAM) Remote Protocol [MS-SAMR] as follows:
 - The server MUST issue a SamrConnect request as specified in [MS-SAMR] section 3.1.5.1.4, with the following parameters:

Parameter	Value
ServerName	The name of the local machine
DesiredAccess	0x31

 If this call succeeds, the server MUST issue a SamrLookupDomainInSamServer request as specified in [MS-SAMR] section 3.1.5.11.1, with the following parameters:

Parameter	Value
ServerHandle	ServerHandle returned from SamrConnect request
Name	The name of the local machine

• If this call succeeds, the server MUST issue a **SamrOpenDomain** request as specified in [MS-SAMR] section 3.1.5.1.5, with the following parameters:

Parameter	Value
ServerHandle	ServerHandle returned from SamrConnect request
DesiredAccess	0x200
DomainId	DomainId returned from SamrLookupDomainInSamServer request

 If this call succeeds, the server MUST issue a SamrLookupNamesInDomain as specified in [MS-SAMR] section 3.1.5.11.2, with the following parameters:

Parameter	Value
DomainHandle	DomainHandle returned from SamrOpenDomain request
Count	1
Names	NetUserGetInfoRequest.UserName

• If this call succeeds, the server MUST issue a **SamrOpenUser** request as specified in [MS-SAMR] section 3.1.5.1.9, with the following parameters:

Parameter	Value
DomainHandle	DomainHandle returned from SamrOpenDomain request
DesiredAccess	0x0040
UserId	RID returned from SamrLookupNamesInDomain request

 If this call succeeds, the server MUST issue a SamrChangePasswordUser request as specified in [MS-SAMR] section 3.1.5.10.1, with the following parameters:

Parameter	Value
UserHandle	UserHandle returned from SamrOpenUser
LmPresent	TRUE
OldLmEncryptedWithNewLm	ENCRYPTED_LM_OWF_PASSWORD as specified in [MS-SAMR] section 2.2.3.3, calculated by taking a hash of <i>OldPassword</i> received in the NetUserPasswordSet2Request request, using the hashing algorithm specified in [MS-SAMR] section 2.2.11.1.1 using <i>OldPassword</i> as a 16-byte key
NewLmEncryptedWithOldLm	ENCRYPTED_LM_OWF_PASSWORD as specified in [MS-SAMR] section 2.2.3.3, calculated by taking a hash of <i>NewPassword</i> received in the NetUserPasswordSet2Request request, using the hashing algorithm specified in [MS-SAMR] section 2.2.11.1.1 using <i>NewPassword</i> as a 16-byte key
NtPresent	FALSE
OldNtEncryptedWithNewNt	NULL
NewNtEncryptedWithOldNt	NULL
NtCrossEncryptionPresent	FALSE
NewNtEncryptedWithNewLm	NULL
LmCrossEncryptionPresent	FALSE
NewLmEncryptedWithNewNt	NULL

5. If any other errors occur during the response processing, the Remote Administration Protocol server MUST fill in the **Win32ErrorCode** value in the Remote Administration Protocol response message with the Win32 error code corresponding to the error. Otherwise, the Remote Administration Protocol server MUST set **Win32ErrorCode** to ERROR_SUCCESS (0X0000).

3.2.5.15 NetServerEnum3 Command

The Remote Administration Protocol server MUST process the NetServerEnum3Request as follows:

- 1. The server MUST validate that the incoming **ParamDesc** field of the Remote Administration Protocol request contains the ASCII string "WrLehDzz"; if it does not, the server SHOULD format a Remote Administration Protocol response with the **Win32ErrorCode** set to ERROR_INVALID_PARAMETER (0x0057), and then return the response to the client.<87>
- 2. If the information level is any value other than 0x0000 or 0x0001, the server implementing NetServerEnum3 MUST set the **Win32ErrorCode** value in the Remote Administration Protocol response message to ERROR_INVALID_LEVEL (0x007C).
- 3. If the **ServerType** field in the incoming NetServerEnum3Request contains the SV_TYPE_LOCAL_LIST_ONLY bit, the server MUST return only those servers (or domains) that

exist on the same subnet as the server, as specified in [MS-BRWS] section 3.3.4.2. If the server cannot determine the list of servers on the current subnet, or if its list of servers (or domains) on the current subnet is empty, it MUST return an empty set of servers (or domains) and set the Win32ErrorCode value in the Remote Administration Protocol Response Message to ERROR_NO_BROWSER_SERVERS_FOUND (0x17E6).

If the **ServerType** field in the incoming NetServerEnum3Request contains the SV TYPE DOMAIN ENUM bit, the server MUST return its list of domains, not its list of servers.

For any other valid value of the **ServerType** field in the NetServerEnum3Request, the server MUST return the corresponding list of servers as given in the table in section 2.5.5.3.1. If the server cannot determine the list of servers, or if the list of servers is empty, it MUST return an empty server list and set the Win32ErrorCode value in the Remote Administration Protocol Response Message to ERROR_NO_BROWSER_SERVERS_FOUND (0x17E6).

- 4. The server MUST process the incoming **domain** field of the Remote Administration Protocol request as specified in [MS-BRWS] section 3.3.5.6.
- 5. When determining the set of servers (or domains) to return, the Remote Administration Protocol NetServerEnum3 command processor MUST scan through ServerList and return entries in its list of servers starting with the entry named in the FirstNameToReturn parameter. If the FirstNameToReturn string is empty (a single null character), the browser server SHOULD return entries starting with the first server. If the server's list of servers does not contain the FirstNameToReturn entry, it SHOULD return an empty list of servers. <88>
- 6. The Remote Administration Protocol server MUST respond to the NetServerEnum3Request with a Remote Administration Protocol response message with the RAPOutParams set to the contents of a NetServerEnum3Response.
- 7. If the **InfoLevel** of the NetServerEnum3Request structure is 0x0000, the Remote Administration Protocol server MUST walk the entries in ServerList, starting with the first entry to return, as previously specified, and fill in the **RAPOutData** field of the Remote Administration Protocol response with as many <u>NetServerInfo0</u> structures as can fit within the value specified by the Remote Administration Protocol client's *ReceiveBufferSize* input parameter (see the packing rules, as specified in section <u>2.5.11</u>). The server MUST set the **EntriesReturned** field in the NetServerEnum3Response to the number of NetServerInfo0 structures in the **RAPOutData** field of the response.

If the **InfoLevel** of the NetServerEnum3Request structure is 0x0001, the Remote Administration Protocol server MUST walk the entries in ServerList, starting with the first entry to return, as previously specified, and fill in the **RAPOutData** field of the Remote Administration Protocol response with as many <u>NetServerInfo1</u> structures as can fit within the value specified by the Remote Administration Protocol client's *ReceiveBufferSize* input parameter (see the packing rules, as specified in section 2.5.11). The server MUST set the **EntriesReturned** field in the NetServerEnum3Response to the number of NetServerInfo1 structures in the **RAPOutData** field of the response.

- 8. If the response in the **EntriesReturned** field is less than the response in the **EntriesAvailable** field, the Remote Administration Protocol NetServerEnum3 server MUST set the **Win32ErrorCode** value in the Remote Administration Protocol response message to ERROR_MORE_DATA (0x00EA).
- 9. If any other errors occur during the response processing, the Remote Administration Protocol server MUST fill in the **Win32ErrorCode** value in the Remote Administration Protocol response message with the Win32 error code corresponding to the error. Otherwise, the Remote Administration Protocol server MUST set **Win32ErrorCode** to ERROR_SUCCESS (0X0000).

3.2.5.16 NetWkstaGetInfo Command

The Remote Administration Protocol server MUST process NetWkstaGetInfoReguest as follows:

- 1. The server MUST validate that the incoming **ParamDesc** field of the Remote Administration Protocol request contains the ASCII string "WrLh"; if it does not, the server SHOULD format a Remote Administration Protocol response with the **Win32ErrorCode** set to ERROR_INVALID_PARAMETER (0x0057), and then return the response to the client.<a href="mailto:
- 2. If the information level is any value other than 10, the server implementing NetWkstaGetInfo MUST set the Win32ErrorCode value in the Remote Administration Protocol response message to ERROR_INVALID_LEVEL (0x007C).
- 3. The Remote Administration Protocol server MUST create a Remote Administration Protocol response message with the **RAPOutParams** set to the contents of a <u>NetWkstaGetInfoResponse</u> message. The Remote Administration Protocol server MUST return information about the configuration of the workstation (as specified in section <u>2.5.10.4.1</u>).
- 4. If the request **ReceiveBuffersSize** field is less than the response **TotalBytesAvailable** field, the Remote Administration Protocol server MUST set the **Win32ErrorCode** value in the Remote Administration Protocol response message to ERROR MORE DATA (0x00EA).
- 5. If any other errors occur during the response processing, the Remote Administration Protocol server MUST fill the Win32ErrorCode value in the Remote Administration Protocol response message with the Win32ErrorCode corresponding to the error, as specified in [MS-ERREF]. Otherwise, the Remote Administration Protocol server MUST set Win32ErrorCode to ERROR SUCCESS (0X0000).

3.2.5.17 NetWkstaUserLogon Command

The Remote Administration Protocol server MUST process a NetWkstaUserLogonReguest as follows:

- 1. The server MUST validate that the incoming **ParamDesc** field of the Remote Administration Protocol request contains the ASCII string "zzWb54WrLh"; if it does not, the server SHOULD format a Remote Administration Protocol response with the **Win32ErrorCode** set to ERROR_INVALID_PARAMETER (0x0057), and then return the response to the client.<a href="mailto:spoke-serific condition-serific condition-serific
- 2. If the information level is any value other than 1, the server implementing NetWkstaUserLogon MUST set the Win32ErrorCode value in the Remote Administration Protocol response message to ERROR INVALID LEVEL (0x007C).
- 3. If the workstation name in the logon request does not match the name of the workstation from which the request came, the server MUST fail the request by creating a Remote Administration Protocol response message with the **Win32ErrorCode** set to ERROR_ACCESS_DENIED. If it does match, the server MUST insert the username and workstation name into the LogonList by using the workstation and username fields in NetWkstaUserLogonRequest and logon.
- 4. The Remote Administration Protocol server MUST create a Remote Administration Protocol response message with the **RAPOutParams** set to the contents of a NetWkstaUserLogonResponse message. The Remote Administration Protocol server MUST return logon information about the user (as specified in section 2.5.10.4.3).
- 5. If any other errors occur during the response processing, the Remote Administration Protocol server MUST fill the **Win32ErrorCode** value in the Remote Administration Protocol response message with the **Win32ErrorCode** corresponding to the error, as specified in [MS-ERREF]. Otherwise, the Remote Administration Protocol server MUST set **Win32ErrorCode** to ERROR_SUCCESS (0X0000).

3.2.5.18 NetWkstaUserLogoff Command

The Remote Administration Protocol server MUST process NetWkstaUserLogoffRequest as follows:

- 1. The server MUST validate that the incoming **ParamDesc** field of the Remote Administration Protocol request contains the ASCII string "zzWb38WrLh"; if it does not, the server SHOULD format a Remote Administration Protocol response with the **Win32ErrorCode** set to ERROR INVALID PARAMETER (0x0057), and then return the response to the client.<91>
- 2. If the information level is any value other than 1, the server implementing NetWkstaUserLogoff
 MUST set the Win32ErrorCode value in the Remote Administration Protocol response message to ERROR_INVALID_LEVEL (0x007C).
- 3. If the workstation name in the logoff request does not match the name of the workstation from which the request came, the server MUST fail the request by creating a Remote Administration Protocol response message with the **Win32ErrorCode** set to ERROR_ACCESS_DENIED. If it does match, the server MUST remove the username and workstation name from the LogonList by using the workstation and username fields in NetWkstaUserLogoffRequest and the log off.
- 4. The Remote Administration Protocol server MUST create a Remote Administration Protocol response message with the RAPOutParams set to the contents of a <u>NetWkstaUserLogoffResponse</u> message. The Remote Administration Protocol server MUST return logoff information about the user, including the duration and number of logons (as specified in section 2.5.10.4.5).
- 5. If any other errors occur during the response processing, the Remote Administration Protocol server MUST fill the Win32ErrorCode value in the Remote Administration Protocol response message with the Win32ErrorCode corresponding to the error, as specified in [MS-ERREF]. Otherwise, the Remote Administration Protocol server MUST set Win32ErrorCode to ERROR_SUCCESS (0X0000).

3.2.6 Timer Events

None.

3.2.7 Other Local Events

None.

4 Protocol Examples

4.1 NetShareEnum

The following diagram demonstrates the steps taken to enumerate the **shares** on a remote server by using the Remote Administration Protocol. Assume that this sequence is executed over an existing SMB connection established between the client and the server. The underlying SMB transaction request and response are included for clarity.

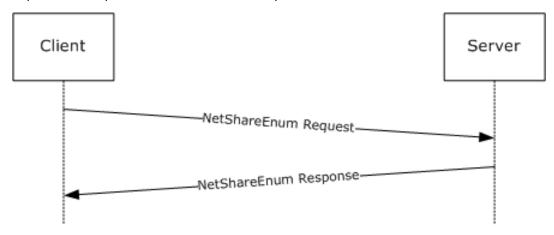


Figure 2: Enumeration of shares

1. The client sends a Remote Administration Protocol request for the NetShareEnum command to the server in an SMB transaction request.

```
Smb: C; Transact, FileName = \PIPE\LANMAN
Protocol: SMB
Command: Transact 37(0x25)
DOSError: No Error
 ErrorClass: No Error
 Reserved: 0 (0x0)
 Error: No Error
SMBHeader: Command, TID: 0x0800, PID: 0x74B2, UID: 0x0800,
           MID: 0x4681
 Flags: 0 (0x0)
 Flags2: 32768 (0x8000)
 PIDHigh: 0 (0x0)
 SecuritySignature: 0x0
 Reserved: 0 (0x0)
 TreeID: 2048 (0x800)
 ProcessID: 29874 (0x74B2)
 UserID: 2048 (0x800)
 MultiplexID: 18049 (0x4681)
 CTransaction:
 WordCount: 14 (0xE)
 TotalParameterCount: 19 (0x13)
 TotalDataCount: 0 (0x0)
 MaxParameterCount: 8 (0x8)
 MaxDataCount: 4096 (0x1000)
 MaxSetupCount: 0 (0x0)
 Reserved1: 0 (0x0)
 Flags: Do not disconnect TID
  BITO: ..... Do not disconnect TID
 Timeout: 5000 sec(s)
 Reserved2: 0 (0x0)
 ParameterCount: 19 (0x13)
 ParameterOffset: 90 (0x5A)
```

2. The server responds with the list of shares for this server. In this situation, the server has four shares: C\$ with a Remark of "Default share", IPC\$ with a Remark of "Remote IPC", ADMIN\$ with a Remark of "Remote Admin", and D\$ with a Remark of "Default share".

```
Smb: R; Transact
Protocol: SMB
 Command: Transact 37(0x25)
DOSError: No Error
 ErrorClass: No Error
 Reserved: 0 (0x0)
 Error: No Error
 SMBHeader: Response, TID: 0x0800, PID: 0x74B2, UID: 0x0800,
           MID: 0x4681
 Flags: 128 (0x80)
 Flags2: 32768 (0x8000)
 PIDHigh: 0 (0x0)
 SecuritySignature: 0x0
 Reserved: 0 (0x0)
 TreeID: 2048 (0x800)
 ProcessID: 29874 (0x74B2)
 UserID: 2048 (0x800)
 MultiplexID: 18049 (0x4681)
 RTransaction:
 WordCount: 10 (0xA)
 TotalParameterCount: 8 (0x8)
 TotalDataCount: 132 (0x84)
 Reserved: 0 (0x0)
 ParameterCount: 8 (0x8)
 ParameterOffset: 56 (0x38)
 ParamDisplacement: 0 (0x0)
 DataCount: 132 (0x84)
 DataOffset: 64 (0x40)
 DataDisplacement: 0 (0x0)
 SetupCount: 0 (0x0)
 Reserved1: 0 (0x0)
 ByteCount: 141 (0x8D)
 Pad1: Binary Large Object (1 Bytes)
 Parameters: ErrorCode, Converter, and RAPOutParams for
             NetShareEnum (8 Bytes)
    00 00 7C 0F 04 00 04 00
                                                     (..|....)
 Data: RAP NetShareInfol Array (132 Bytes)
    (C$....)
    F2 OF 00 00 49 50 43 24 00 00 00 00 00 00 00 00
                                                     (ò...IPC$....)
    00 00 03 00 E7 0F 00 00 41 44 4D 49 4E 24 00 00
                                                     (....ç...ADMIN$..)
    00 00 00 00 00 00 00 00 DA OF 00 00 44 24 00 00
                                                     (....Ú...D$...)
    00 00 00 00 00 00 00 00 00 00 00 CC OF 00 00
                                                     (....Ì...)
                                                     (Default share.Re)
    44 65 66 61 75 6C 74 20 73 68 61 72 65 00 52 65
    6D 6F 74 65 20 41 64 6D 69 6E 00 52 65 6D 6F 74
                                                     (mote Admin.Remot)
    65 20 49 50 43 00 44 65 66 61 75 6C 74 20 73 68
                                                     (e IPC.Default sh)
    61 72 65 00
                                                     (are.)
```

4.2 NetServerEnum2

The following diagram demonstrates the steps taken to retrieve an enumeration of servers on the network from a remote server by using the Remote Administration Protocol. Assume that this sequence is executed over an existing SMB connection established between the client and the server. The underlying SMB transaction request and response are included for clarity.

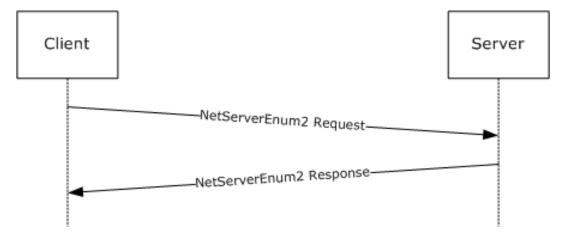


Figure 3: Enumeration of servers

1. The client sends a Remote Administration Protocol request for the NetServerEnum2 command to the server in an SMB transaction request.

```
Smb: C; Transact, FileName = \PIPE\LANMAN
Protocol: SMB
 Command: Transact 37(0x25)
 DOSError: No Error
 ErrorClass: No Error
  Reserved: 0 (0x0)
  Error: No Error
 SMBHeader: Command, TID: 0x0801, PID: 0x74B2, UID: 0x0802,
           MID: 0x1B02
  Flags: 0 (0x0)
 Flags2: 32768 (0x8000)
  PIDHigh: 0 (0x0)
  SecuritySignature: 0x0
  Reserved: 0 (0x0)
  TreeID: 2049 (0x801)
  ProcessID: 29874 (0x74B2)
  UserID: 2050 (0x802)
 MultiplexID: 6914 (0x1B02)
 CTransaction:
  WordCount: 14 (0xE)
  TotalParameterCount: 26 (0x1A)
  TotalDataCount: 0 (0x0)
  MaxParameterCount: 8 (0x8)
 MaxDataCount: 6144 (0x1800)
 MaxSetupCount: 0 (0x0)
  Reserved1: 0 (0x0)
  Flags: Do not disconnect TID
   BIT0: ..... Do not disconnect TID
  Timeout: 5000 sec(s)
  Reserved2: 0 (0x0)
  ParameterCount: 26 (0x1A)
  ParameterOffset: 90 (0x5A)
  DataCount: 0 (0x0)
  DataOffset: 0 (0x0)
  SetupCount: 0 (0x0)
  Reserved3: 0 (0x0)
```

```
ByteCount: 53 (0x35)
Pad: 113 (0x71)
UnicodeFileName: \PIPE\LANMAN
Parameters: RAPParams and NetServerEnum2 Request (26 Bytes)
68 00 57 72 4C 65 68 44 4F 00 42 31 36 42 42 44 (h.WrLehDO.B16BBD)
7A 00 01 00 00 18 FF FF FF FF (z....ÿÿÿÿ)
```

2. The server responds with the list of servers on the network. In this case, there are 12 servers to be returned, and all 12 are returned in this response.

```
Smb: R; Transact
Protocol: SMB
 Command: Transact 37(0x25)
DOSError: No Error
ErrorClass: No Error
 Reserved: 0 (0x0)
 Error: No Error
 SMBHeader: Response, TID: 0x0801, PID: 0x74B2, UID: 0x0802,
           MID: 0x1B02
 Flags: 128 (0x80)
 Flags2: 32768 (0x8000)
 PIDHigh: 0 (0x0)
 SecuritySignature: 0x0
 Reserved: 0 (0x0)
 TreeID: 2049 (0x801)
  ProcessID: 29874 (0x74B2)
 UserID: 2050 (0x802)
 MultiplexID: 6914 (0x1B02)
 RTransaction:
 WordCount: 10 (0xA)
  TotalParameterCount: 8 (0x8)
 TotalDataCount: 379 (0x17B)
 Reserved: 0 (0x0)
  ParameterCount: 8 (0x8)
 ParameterOffset: 56 (0x38)
  ParamDisplacement: 0 (0x0)
  DataCount: 379 (0x17B)
  DataOffset: 64 (0x40)
 DataDisplacement: 0 (0x0)
  SetupCount: 0 (0x0)
 Reserved1: 0 (0x0)
 ByteCount: 388 (0x184)
 Pad1: Binary Large Object (1 Bytes)
 Parameters: ErrorCode, Converter, and RAPOutParams for
            NetServerEnum2 Response (8 Bytes)
   00 00 85 16 0B 00 0B 00
                                                      (....)
 Data: RAP NetServerInfol Array (379 Bytes)
    42 52 55 43 43 4F 2D 4F 46 46 33 00 00 00 00 00
                                                      (BRUCCO-OFF3....)
    05 02 03 92 82 00 FF 17 00 00 53 4D 42 4E 54 34
                                                      (...??.ÿ...SMBNT4)
                                                      (SRV.....)
    53 52 56 00 00 00 00 00 00 04 00 03 90 01 00
                                                      (þ...SMBWFW311...)
    FE 17 00 00 53 4D 42 57 46 57 33 31 31 00 00 00
    00 00 00 00 01 33 03 20 01 00 CD 17 00 00 53 4D
                                                      (....3. ..Í...SM)
    42 57 49 4E 32 30 30 30 00 00 00 00 00 00 05 00
                                                      (BWIN2000....)
    03 90 02 02 CC 17 00 00 53 4D 42 57 49 4E 32 30
                                                      (.•..Ì...SMBWIN20)
    30 33 00 00 00 00 00 00 05 02 03 90 82 00 CB 17
                                                      (03.......•?.Ë.)
    00 00 53 4D 42 57 49 4E 32 30 30 33 49 41 36 34
                                                      (..SMBWIN2003IA64)
   00 00 05 02 03 90 82 00 CA 17 00 00 53 4D 42 57
                                                      (.....•?.Ê...SMBW)
    49 4E 39 38 53 45 00 00 00 00 00 04 00 03 20
                                                      (IN98SE....)
    41 00 B8 17 00 00 53 4D 42 57 49 4E 39
                                          38 53 45
                                                      (A. ... SMBWIN98SE)
    2D 55 4D 00 00 00 04 00 03 20 41 00 A6 17 00 00
                                                      (-UM..... A. | ...)
    53 4D 42 57 49 4E 58 50 00 00 00 00 00 00 00 00
                                                      (SMBWINXP....)
    05 01 03 10 00 00 A5 17 00 00 53 50 53 4D 42 44
                                                      (.....¥...SPSMBD)
    43 31 00 00 00 00 00 00 00 00 05 00 03 90 82 02
                                                      (C1....•?.)
   A4 17 00 00 53 50 53 4D 42 44 43 32 00 00 00 00
                                                      (¤...SPSMBDC2....)
    00 00 00 00 05 02 2B 10 84 00 A3 17 00 00 00 00
                                                      (....+.?.£....)
    00 57 49 4E 53 45 20 46 49 4C 45 20 53 59 53 54
                                                      (.WINSE FILE SYST)
   45 4D 00 57 49 4E 53 45 20 46 49 4C 45 20 53 59
                                                      (EM.WINSE FILE SY)
```

```
53 54 45 4D 00 00 00 00 31 32 33 34 35 36 37 38 (STEM...12345678)
39 30 31 32 33 34 35 36 37 38 39 30 31 32 33 34 (9012345678901234)
35 36 37 38 39 30 31 32 33 34 35 36 37 38 00 00 00 (12345678...)
```

4.3 NetPrintJobDel

The following diagram demonstrates the steps taken to enumerate the deletion of a **print job** on a remote server by using the Remote Administration Protocol. Assume that this sequence is executed over an existing SMB connection established between the client and the server, and that the identifier of the job being deleted is 3. The underlying SMB transaction request and response are included for clarity.

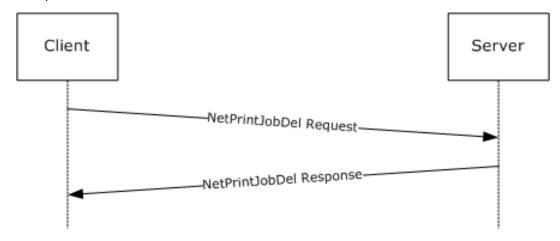


Figure 4: Deletion of a print job

1. The client sends a Remote Administration Protocol request for the NetPrintJobDel command to the server in an SMB transaction request.

```
Smb: C; Transact, FileName = \PIPE\LANMAN
Protocol: SMB
Command: Transact 37(0x25)
DOSError: No Error
 ErrorClass: No Error
 Reserved: 0 (0x0)
 Error: No Error
 SMBHeader: Command, TID: 0x0802, PID: 0x74B2, UID: 0x0801,
            MID: 0x6D81
 Flags: 0 (0x0)
 Flags2: 32768 (0x8000)
 PIDHigh: 0 (0x0)
  SecuritySignature: 0x0
 Reserved: 0 (0x0)
 TreeID: 2050 (0x802)
 ProcessID: 29874 (0x74B2)
 UserID: 2049 (0x801)
 MultiplexID: 28033 (0x6D81)
 CTransaction:
 WordCount: 14 (0xE)
 TotalParameterCount: 7 (0x7)
 TotalDataCount: 0 (0x0)
 MaxParameterCount: 4 (0x4)
 MaxDataCount: 0 (0x0)
 MaxSetupCount: 0 (0x0)
 Reserved1: 0 (0x0)
```

2. The server deletes the print job and returns success.

```
Smb: R; Transact
Protocol: SMB
Command: Transact 37(0x25)
DOSError: No Error
 ErrorClass: No Error
 Reserved: 0 (0x0)
 Error: No Error
SMBHeader: Response, TID: 0x0802, PID: 0x74B2, UID: 0x0801,
           MID: 0x6D81
 Flags: 128 (0x80)
 Flags2: 32768 (0x8000)
 PIDHigh: 0 (0x0)
 SecuritySignature: 0x0
 Reserved: 0 (0x0)
 TreeID: 2050 (0x802)
 ProcessID: 29874 (0x74B2)
 UserID: 2049 (0x801)
 MultiplexID: 28033 (0x6D81)
RTransaction:
 WordCount: 10 (0xA)
 TotalParameterCount: 4 (0x4)
 TotalDataCount: 0 (0x0)
 Reserved: 0 (0x0)
 ParameterCount: 4 (0x4)
 ParameterOffset: 56 (0x38)
 ParamDisplacement: 0 (0x0)
 DataCount: 0 (0x0)
 DataOffset: 60 (0x3C)
 DataDisplacement: 0 (0x0)
 SetupCount: 0 (0x0)
 Reserved1: 0 (0x0)
 ByteCount: 5 (0x5)
 Padl: Binary Large Object (1 Bytes)
 Parameters: RAPOutParams (4 Bytes)
    00 00 00 00
```

(...)

5 Security

5.1 Security Considerations for Implementers

The Remote Administration Protocol uses descriptor strings to define the data being passed between the client and the server. As such, an implementer might implement a generic parsing engine that can parse the data from the Remote Administration Protocol client (using the data provided by the Remote Administration Protocol client) without validation.

If a server implements such an engine, it opens the possibility for buffer overruns and other attacks caused by a client that passes parameter descriptors and data descriptors that do not match the expected values. When implementing the Remote Administration Protocol, ensure that Remote Administration Protocol servers do not trust the values of the request data passed by the client, and that Remote Administration Protocol clients do not trust the values of the responses from the server.

In addition, several of the Remote Administration Protocol request and response structures contain **Pad** fields, which are normally ignored. A server or client that does not set the contents of the **Pad** fields to a known value (such as null) runs the risk of enabling an information disclosure attack against the server or client.

Password operations specified for the Remote Administration Protocol send the password in plain text over the network, and thus are not secure; consider this before using them to change passwords.

5.2 Index of Security Parameters

None.

6 Appendix A: Product Behavior

The information in this specification is applicable to the following Microsoft products or supplemental software. References to product versions include updates to those products.

- Windows NT operating system
- Windows 2000 operating system
- Windows 2000 Server operating system
- Windows XP operating system
- Windows Server 2003 operating system
- Windows Vista operating system
- Windows Server 2008 operating system
- Windows 7 operating system
- Windows Server 2008 R2 operating system
- Windows 8 operating system
- Windows Server 2012 operating system
- Windows 8.1 operating system
- Windows Server 2012 R2 operating system
- Windows 10 operating system
- Windows Server 2016 operating system
- Windows Server operating system
- Windows Server 2019 operating system

Exceptions, if any, are noted in this section. If an update version, service pack or Knowledge Base (KB) number appears with a product name, the behavior changed in that update. The new behavior also applies to subsequent updates unless otherwise specified. If a product edition appears with the product version, behavior is different in that product edition.

Unless otherwise specified, any statement of optional behavior in this specification that is prescribed using the terms "SHOULD" or "SHOULD NOT" implies product behavior in accordance with the SHOULD or SHOULD NOT prescription. Unless otherwise specified, the term "MAY" implies that the product does not follow the prescription.

<1> Section 1.6: This protocol is supported on the Windows operating system, including Windows 2000 Server, Windows XP, Windows Server 2003, Windows Vista, Windows Server 2008, Windows 7, Windows Server 2008 R2, Windows 8, Windows Server 2012, Windows 8.1, Windows Server 2012 R2, Windows 10, Windows Server 2016, Windows Server operating system, and Windows Server 2019 for purposes of compatibility with pre-Windows NT clients. With the exception of the NetServerEnum2 command and the NetServerEnum3 command, the only client that uses this protocol is Windows 98 operating system. The Remote Administration Protocol is obsolete and is used primarily for communications with Windows 98 clients. The Windows 98 operating system uses the Remote Administration Protocol for the following operations:

File Share enumeration (NET VIEW \\SERVER)

- Printer management
- Time retrieval
- Server list retrieval

In addition, the CIFS Browser Protocol uses the Remote Administration Protocol to retrieve lists of servers.

- <2> Section 1.7: As shipped, Windows 98 clients use only the NTLM Authentication Protocol. If the Active Directory Client Extension is installed on the Windows 98 machine, the Windows 98 machine uses the NTLM v2 Authentication Protocol.
- <3> Section 1.8: Windows uses only the values specified in [MS-ERREF] section 2.2.
- <a><-> Section 2.5.1: The Windows SMB server validates that the **ParamDesc** matches what is specified by the **RAPOpcode**; if they do not match, the server returns ERROR_INVALID_PARAMETER (0x57), as specified in section 2.5.2.
- <5> Section 2.5.1: The current Windows (versions after Windows 2000) implementation of the Remote Administration Protocol ignores the **DataDesc** field.
- <6> Section 2.5.1: Windows 95 operating system and Windows 98 used the supplied **DataDesc**, **ParamDesc**, and **AuxDesc** structures to convert the RAPParams and the response structures to and from "C" style structures. Current versions of Windows simply validate that the **ParamDesc** supplied by the client is the value required by the **RAPOpcode**.
- <7> Section 2.5.5.1.1: This command is only supported on Windows 2000, Windows XP, and Windows Vista.
- <8> Section 2.5.5.1.2: This command is only supported on Windows 2000 Server, Windows Server 2003, and Windows Server 2008.
- <9> Section 2.5.5.2: Windows-based servers only enumerate machines on IPv4 networks, and will return ERROR_FILE_NOT_FOUND (0x00000002) as specified in [MS-ERREF] section 2.2 if only IPv6 is enabled.
- <10> Section 2.5.5.2.1: Windows-based servers fail the request with ERROR_INVALID_PARAMETER when SV TYPE ALTERNATE XPORT is set, but will return all server types when SV TYPE ALL is set.
- <11> Section 2.5.5.3: Windows-based servers only enumerate machines on IPv4 networks, and will return ERROR_FILE_NOT_FOUND (0x00000002) as specified in [MS-ERREF] section 2.2 if only IPv6 is enabled.
- <12> Section 2.5.5.4.2: The following table shows the unsigned 8-bit major operating system version number that Windows clients and servers use.

Value	Meaning
0x04	Operating system is Windows 95, Windows 98, Windows Millennium Edition operating system, or Windows NT 4.0 operating system.
0x05	Operating system is Windows 2000 Server, Windows XP, Windows Server 2003, or Windows Server 2003 R2 operating system.
0x06	Operating system is Windows Server 2008 operating system, Windows Vista, Windows Server 2008 R2 operating system, Windows 7, Windows Server 2012, Windows 8, Windows 8.1, or Windows Server 2012 R2.
0x0A	Operating system is Windows 10, Windows Server 2016, Windows Server operating system, or Windows Server 2019.

<13> Section 2.5.5.4.2: The following table shows the unsigned 8-bit minor operating system version number that Windows clients and servers use.

Value	Meaning
0x00	Operating system is Windows 95, Windows NT 4.0, Windows 2000 Server, Windows Server 2008, Windows Vista, Windows 10, Windows Server 2016, Windows Server operating system, or Windows Server 2019.
0x01	Operating system is Windows XP, Windows Server 2008 R2, or Windows 7.
0x02	Operating system is Windows XP Professional x64 Edition operating system, Windows Server 2003, Windows Server 2003 R2, Windows 8, or Windows Server 2012.
0x03	Operating system is Windows 8.1 or Windows Server 2012 R2.
0x0A	Operating system is Windows 98.
0x5A	Operating system is Windows Millennium Edition.

- <14> Section 2.5.6.1.1: This command is only supported on Windows 2000, Windows XP, and Windows Vista.
- <15> Section 2.5.6.1.2: This command is only supported on Windows 2000 Server, Windows Server 2003, or Windows Server 2008.
- <16> Section 2.5.6.2.1: This command is only supported on Windows 2000, Windows XP, and Windows Vista.
- <17> Section 2.5.6.2.2: This command is only supported on Windows 2000 Server, Windows Server 2003, or Windows Server 2008.
- <18> Section 2.5.7.1.1: This command is only supported on Windows 2000, Windows XP, and Windows Vista.
- <19> Section 2.5.7.1.1: Windows-based servers ignore the input descriptor provided by the client, and validates the input data by using the expected parameter descriptor based on the level provided.
- <20> Section 2.5.7.1.2: This command is only supported on Windows 2000 Server, Windows Server 2003, or Windows Server 2008.
- <21> Section 2.5.7.1.2: The 64-bit version of Windows Server 2008 will set the Win32ErrorCode value in the Remote Administration Protocol response message to ERROR_UNEXP_NET_ERR (0x0000003B) as specified in [MS-ERREF] section 2.2.
- <22> Section 2.5.7.1.2: The 64-bit version of Windows Server 2008 will set the Win32ErrorCode value in the Remote Administration Protocol response message to ERROR_UNEXP_NET_ERR (0x0000003B) as specified in [MS-ERREF] section 2.2.
- <23> Section 2.5.7.2.1: This command is only supported on Windows 2000, Windows XP, and Windows Vista.
- <24> Section 2.5.7.2.1: Windows-based servers ignore the input descriptor provided by the client, and validates the input data using the expected parameter descriptor based on the level provided.
- <25> Section 2.5.7.2.2: This command is only supported on Windows 2000 Server, Windows Server 2003, or Windows Server 2008.

- <26> Section 2.5.7.2.2: Windows Server 2008 64-bit version will set the Win32ErrorCode value in the Remote Administration Protocol response message to ERROR_UNEXP_NET_ERR (0x0000003B) as specified in [MS-ERREF], section 2.2.
- <27> Section 2.5.7.3.1: This command is only supported on Windows 2000, Windows XP, and Windows Vista.
- <28> Section 2.5.7.3.1: For Information level 0x0003, the server will fail the request and return ERROR_NOT_SUPPORTED.
- <29> Section 2.5.7.3.2: This command is only supported on Windows 2000 Server, Windows Server 2003, or Windows Server 2008.
- \leq 30> Section 2.5.7.4.1: This command is only supported on Windows 2000, Windows XP, and Windows Vista.
- <31> Section 2.5.7.4.2: This command is only supported on Windows 2000 Server, Windows Server 2003, or Windows Server 2008.
- <32> Section 2.5.7.5.1: This command is only supported on Windows 2000, Windows XP, and Windows Vista.
- <33> Section 2.5.7.5.2: This command is only supported on Windows 2000 Server, Windows Server 2003, or Windows Server 2008.
- <34> Section 2.5.7.6.1: This command is only supported on Windows 2000, Windows XP, and Windows Vista.
- <35> Section 2.5.7.6.2: This command is only supported on Windows 2000 Server, Windows Server 2003, or Windows Server 2008.
- <36> Section 2.5.7.7.1: This command is only supported on Windows 2000, Windows XP, and Windows Vista.
- <37> Section 2.5.7.7.2: This command is only supported on Windows 2000 Server, Windows Server 2003, or Windows Server 2008.
- <38> Section 2.5.7.8.1: For Windows Server 2008, Server will return only 6 bytes of data; the remaining bytes are filled with zeros.
- <39> Section 2.5.7.8.3: An IHV driver on the server can provide a Windows 95 compatible driver name in a PrintQueue3 response instead of the actual driver name. The RAP PrintJobInfo3 response always contains the actual driver name.
- <40> Section 2.5.8.1.1: This command is only supported on Windows 2000, Windows XP, and Windows Vista.
- <41> Section 2.5.8.1.1: Windows makes the following use of this field:
- The RealPasswordLength is used only for password length restriction checks.
- The password fields are not encrypted, and the EncryptedPassword field is always set to 0.
- The contents of the OldPassword and NewPassword fields (past the end of the OldPassword and NewPassword fields) are not initialized and are ignored.

- <43> Section 2.5.8.1.2: This command is only supported on Windows 2000 Server, Windows Server 2003, or Windows Server 2008.
- <44> Section 2.5.8.2.1: This command is only supported on Windows 2000, Windows XP, and Windows Vista.
- <45> Section 2.5.8.2.2: This command is only supported on Windows 2000 Server, Windows Server 2003, or Windows Server 2008.
- <46> Section 2.5.8.3.3: A Windows Server 2003 machine needs to be a Domain Controller in order to have accounts operator, server operator, and communication operator groups. If the server is a Domain Controller, the username can be added to one of these groups and will return the relevant flag value. Note that AF_OP_COMM is never set. A Windows Server 2008 Domain Controller will always set the AF_OP_PRINT flag.
- <47> Section 2.5.8.3.5: A Windows Server 2003 machine needs to be a Domain Controller in order to have accounts operator, server operator, and communication operator groups. If the server is a Domain Controller, the username can be added to one of these groups and will return the relevant flag value. Note that AF_OP_COMM is never set. A Windows Server 2008 Domain Controller will always set the AF_OP_PRINT flag.
- <48> Section 2.5.9.1.1: This command is only supported on Windows 2000, Windows XP, and Windows Vista.
- <49> Section 2.5.9.1.2: This command is only supported on Windows 2000 Server, Windows Server 2003, or Windows Server 2008.
- <50> Section 2.5.9.2.1: The default ClockFrequency value of a Windows-based server is 31 milliseconds.
- <51> Section 2.5.10.1.1: This command is only supported on Windows 2000, Windows XP, and Windows Vista.
- <52> Section 2.5.10.1.2: This command is only supported on Windows 2000 Server, Windows Server 2003, or Windows Server 2008.
- \leq 53> Section 2.5.10.2.1: This command is only supported on Windows 2000, Windows XP, and Windows Vista.
- <54> Section 2.5.10.2.2: Windows-based servers return ERROR_ACCESS_DENIED if
 WorkstationName is used as the client NetBIOS name. If WorkstationName is used as the client IP address, the request fails with ERROR_UNEXP_NET_ERR.
- <55> Section 2.5.10.2.2: This command is only supported on Windows 2000 Server, Windows Server 2003, or Windows Server 2008.
- <56> Section 2.5.10.3.1: This command is only supported on Windows 2000, Windows XP, and Windows Vista.
- <57> Section 2.5.10.3.2: Windows-based servers return ERROR_ACCESS_DENIED if WorkstationName is used as the client NetBIOS name. If WorkstationName is used as the client IP address, the request fails with ERROR_UNEXP_NET_ERR.
- <58> Section 2.5.10.3.2: This command is only supported on Windows 2000 Server, Windows Server 2003, or Windows Server 2008.
- <59> Section 2.5.10.4.1: Windows-based servers will set the field to NULL.
- <a href="<><60> Section 2.5.10.4.1"><60> Section 2.5.10.4.1: The following table shows the unsigned 8-bit major version number of the networking software (operating system software) the workstation is running:

Value	Meaning
0x05	Windows 2000, Windows XP, Windows Server 2003, or Windows Server 2003 R2.
0x06	Windows Vista, Windows Server 2008, Windows 7, Windows Server 2008 R2, Windows 8, Windows Server 2012, Windows 8.1, or Windows Server 2012 R2.
0x0A	Windows 10, Windows Server 2016, Windows Server operating system, or Windows Server 2019.

<61> Section 2.5.10.4.1: The following table shows the unsigned 8-bit minor version number of the networking software (operating system software) the workstation is running:

Value	Meaning	
0x00	Windows 2000, Windows Vista, Windows Server 2008, Windows 10, Windows Server 2016, Windows Server operating system, or Windows Server 2019	
0x01	Windows XP, Windows 7, or Windows Server 2008 R2	
0x02	Windows XP Professional x64 Edition, Windows Server 2003, Windows Server 2003 R2, Windows 8, or Windows Server 2012	
0x03	Windows 8.1 and Windows Server 2012 R2	

- <62> Section 2.5.10.4.1: Windows-based servers will set the field to NULL.
- <63> Section 2.5.10.4.1: Windows-based servers will set the field to NULL.
- <a href="<><64> Section 2.5.10.4.3: A Windows Server 2003 machine needs to be a Domain Controller in order to have accounts operator, server operator, and communication operator groups. If the server is a Domain Controller, the username can be added to one of these groups and will return the relevant flag value. Note that AF_OP_COMM is never set. A Windows Server 2008 Domain Controller will always set the AF_OP_PRINT flag.
- <a href="<><65> Section 2.5.11">Section 2.5.11: Windows Server 2008 64-bit version will not return variable-length data. For example, in the NetShareInfo1 (section 2.5.6.3.2) structure, the optional comment string about the share associated with the **remarkoffsetlow** field will not be returned.
- <66> Section 3.2.1.1: Windows-based servers use a browser service to manage this list; for more information, see [MS-BRWS].
- <67> Section 3.2.5.1: Windows-based servers will fail the underlying SMB_COM_TRANSACT request with STATUS_INVALID_PARAMETER, as specified in [MS-ERREF] section 2.3.1, instead of sending back an error in the RAP response.
- <a href="Mailto: <a href="Mailto:Section 3.2.5.1" : If a Windows-based server includes shares with names larger than 12 characters, the server will skip those shares in the response but include their presence in EntriesAvailable"><a href="EntriesAvai
- <69> Section 3.2.5.2: Windows-based servers will fail the underlying SMB_COM_TRANSACT request with STATUS_INVALID_PARAMETER, as specified in [MS-ERREF] section 2.3.1, instead of sending back an error in the RAP response.
- <70> Section 3.2.5.3: Windows-based servers will fail the underlying SMB_COM_TRANSACT request with STATUS_INVALID_PARAMETER, as specified in [MS-ERREF] section 2.3.1 instead of sending back an error in the RAP response.

- <71> Section 3.2.5.4: Windows-based servers will fail the underlying SMB_COM_TRANSACT request with STATUS_INVALID_PARAMETER, as specified in [MS-ERREF] section 2.3.1, instead of sending back an error in the RAP response.
- <72> Section 3.2.5.5: Windows-based servers will fail the underlying SMB_COM_TRANSACT request with STATUS_INVALID_PARAMETER, as specified in [MS-ERREF] section 2.3.1, instead of sending back an error in the RAP response.
- <73> Section 3.2.5.6: Windows-based servers will fail the underlying SMB_COM_TRANSACT request with STATUS_INVALID_PARAMETER, as specified in [MS-ERREF] section 2.3.1, instead of sending back an error in the RAP response.
- <74> Section 3.2.5.6: For Information level 0x0003, the server will fail the request and return ERROR_NOT_SUPPORTED
- <75> Section 3.2.5.7: Windows-based servers will fail the underlying SMB_COM_TRANSACT request with STATUS_INVALID_PARAMETER, as specified in [MS-ERREF] section 2.3.1, instead of sending back an error in the RAP response.
- <76> Section 3.2.5.7: Windows-based servers provide the document name as the comment.
- <77> Section 3.2.5.7: Windows-based servers provide the document name as the comment.
- <78> Section 3.2.5.7: Windows-based servers provide the document name as the comment.
- <79> Section 3.2.5.8: Windows-based servers will fail the underlying SMB_COM_TRANSACT request with STATUS_INVALID_PARAMETER, as specified in [MS-ERREF] section 2.3.1, instead of sending back an error in the RAP response.
- <80> Section 3.2.5.9: Windows-based servers will fail the underlying SMB_COM_TRANSACT request with STATUS_INVALID_PARAMETER, as specified in [MS-ERREF] section 2.3.1, instead of sending back an error in the RAP response.
- <81> Section 3.2.5.10: Windows-based servers will fail the underlying SMB_COM_TRANSACT request with STATUS_INVALID_PARAMETER, as specified in [MS-ERREF] section 2.3.1, instead of sending back an error in the RAP response.
- <82> Section 3.2.5.11: Windows-based servers will fail the underlying SMB_COM_TRANSACT request with STATUS_INVALID_PARAMETER, as specified in [MS-ERREF] section 2.3.1, instead of sending back an error in the RAP response.
- <83> Section 3.2.5.12: Windows-based servers will fail the underlying SMB_COM_TRANSACT request with STATUS_INVALID_PARAMETER, as specified in [MS-ERREF] section 2.3.1, instead of sending back an error in the RAP response.
- <84> Section 3.2.5.13: Windows-based servers will fail the underlying SMB_COM_TRANSACT request with STATUS_INVALID_PARAMETER, as specified in [MS-ERREF] section 2.3.1, instead of sending back an error in the RAP response.
- <85> Section 3.2.5.14: Windows-based servers will fail the underlying SMB_COM_TRANSACT request with STATUS_INVALID_PARAMETER, as specified in [MS-ERREF] section 2.3.1, instead of sending back an error in the RAP response.
- <86> Section 3.2.5.14: Windows-based servers accept values other than 0x0000 and perform the processing specified in section 3.1.5.10.1, SamrChangePasswordUser, [MS-SAMR].
- <87> Section 3.2.5.15: Windows-based servers will fail the underlying SMB_COM_TRANSACT request with STATUS_INVALID_PARAMETER, as specified in [MS-ERREF] section 2.3.1, instead of sending back an error in the RAP response.

<88> Section 3.2.5.15: In Windows, FirstNameToReturn need not be an exact match: the server will return a list of servers that exist on the network greater than or equal to the FirstNameToReturn value.

<89> Section 3.2.5.16: Windows-based servers will fail the underlying SMB_COM_TRANSACT request with STATUS_INVALID_PARAMETER, as specified in [MS-ERREF] section 2.3.1, instead of sending back an error in the RAP response.

<90> Section 3.2.5.17: Windows-based servers will fail the underlying SMB_COM_TRANSACT request with STATUS_INVALID_PARAMETER, as specified in [MS-ERREF] section 2.3.1, instead of sending back an error in the RAP response.

<91> Section 3.2.5.18: Windows-based servers will fail the underlying SMB_COM_TRANSACT request with STATUS_INVALID_PARAMETER, as specified in [MS-ERREF] section 2.3.1, instead of sending back an error in the RAP response.

7 Change Tracking

This section identifies changes that were made to this document since the last release. Changes are classified as Major, Minor, or None.

The revision class **Major** means that the technical content in the document was significantly revised. Major changes affect protocol interoperability or implementation. Examples of major changes are:

- A document revision that incorporates changes to interoperability requirements.
- A document revision that captures changes to protocol functionality.

The revision class **Minor** means that the meaning of the technical content was clarified. Minor changes do not affect protocol interoperability or implementation. Examples of minor changes are updates to clarify ambiguity at the sentence, paragraph, or table level.

The revision class **None** means that no new technical changes were introduced. Minor editorial and formatting changes may have been made, but the relevant technical content is identical to the last released version.

The changes made to this document are listed in the following table. For more information, please contact dochelp@microsoft.com.

Section	Description	Revision class
6 Appendix A: Product Behavior	Updated for this version of Windows Server.	Major

8 Index

A	Index of security parameters 120
	<u>Information levels - messages</u> 13
Abstract data model	<u>Informative references</u> 9
client 86	Initialization
server 88	<u>client</u> 86
Applicability 12	server 89
	Introduction 8
С	L
Capability negotiation 12	_
Change tracking 129	Local events
Client	client 88
abstract data model 86	server 113
higher-layer triggered events 86	<u>55,757</u> 115
initialization 86	M
local events 88	r1
message processing 88	Message processing
other local events 88	client 88
sequencing rules 88	server 89
timer events 88	Messages
timers 86	definitions 16
Commands	information levels 13
NetServerGetInfo 21	NetServerGetInfo command 21
print 36	print commands 36
server (<u>section 2.5.5</u> 21, <u>section 3.2.5</u> 89)	RAP request 16
share 30	RAP request/response Summary Table 19
time 73	RAP response 18
user 59	server commands (section 2.5.5 21, section 3.2.5
	89)
D	share commands 30
	string field length limit 14
Data model - abstract	summary table - RAP request/response 19
client 86	syntax 13
server 88	time commands 73
<u></u>	time structures 73
E	transport 13
_	user commands 59
Examples	
NetPrintJobDel 118	N
NetServerEnum2 116	
NetShareEnum 114	NetPrintJobContinue command (section 2.5.7.6 44,
	section 3.2.5.10 104)
F	NetPrintJobDel example 118
	NetPrintJobDelete command (<u>section 2.5.7.7</u> 45,
Fields - vendor-extensible 12	section 3.2.5.8 103)
	NetPrintJobGetInfo command (section 2.5.7.4 42,
G	<u>section 3.2.5.7</u> 99)
	NetPrintJobPause command (<u>section 2.5.7.5</u> 44,
Global 89	<u>section 3.2.5.9</u> 103)
Glossary 8	NetPrintJobSetInfo 40
	NetPrintJobSetInfo command 98
Н	NetPrintQEnum command (<u>section 2.5.7.1</u> 36,
	section 3.2.5.4 93)
Higher-layer triggered events	NetPrintQGetInfo command (<u>section 2.5.7.2</u> 38,
client 86	section 3.2.5.5 97)
server 89	NetRemoteTOD command (section 2.5.9.1 73,
	section 3.2.5.11 105)
I	NetServerEnum command 30
-	NetServerEnum2 command (section 2.5.5.2 22,
Implementer - security considerations 120	section 3.2.5.12 105)
Implementers - security considerations 120	NetServerEnum2 example 116

NetServerEnum3 command (<u>section 2.5.5.3</u> 26,	RAP NetPrintJobContinueRequest packet 44
section 3.2.5.15 110)	RAP NetPrintJobContinueResponse packet 45
NetServerGetInfo command 92	RAP NetPrintJobDeleteRequest packet 45
NetServerGetInfoResponse packet 22	RAP NetPrintJobDeleteResponse packet 45
NetShareEnum command 89	RAP NetPrintJobGetInfoRequest packet 42
NetShareEnum example 114	RAP NetPrintJobGetInfoResponse packet 43
NetShareGetInfoRequest packet 32	RAP NetPrintJobPauseRequest packet 44
NetShareGetInfoResponse packet 33	RAP NetPrintJobPauseResponse packet 44
NetShareInfo0 packet 33	RAP NetPrintJobSetInfoRequest packet 40
NetShareInfo1 packet 34	RAP NetPrintJobSetInfoResponse packet 42
NetShareInfo2 packet 35	RAP NetPrintQEnumRequest packet 36
NetUserGetInfoRequest packet 61	RAP NetPrintQEnumResponse packet 37
NetUserGetInfoResponse packet 62	RAP NetPrintQGetInfoRequest packet 38
NetUserInfo0 packet 62	RAP NetPrintQGetInfoResponse packet 40
NetUserInfo1 packet 63	RAP NetRemoteTODRequest packet 73
NetUserInfo10 packet 68	RAP NetRemoteTODResponse packet 73
NetUserInfo11 packet 69	RAP NetServerEnum2Request packet 22
NetUserInfo2 packet 64	RAP NetServerEnum2Response packet 25
NetUserPasswordSet2 command (section 2.5.8.1 59,	RAP NetServerEnum3Request packet 26
section 3.2.5.14 108)	RAP NetServerEnum3Response packet 29
NetWkstaGetInfoRequest packet 75	RAP NetServerGetInfoRequest packet 21
NetWkstaInfo10 packet 78	RAP NetServerInfo0 Data Structure packet 29
NetWkstaUserLogoffRequest packet 77	RAP NetServerInfo1 Data Structure packet 29
NetWkstaUserLogoffRequestData packet 83	RAP NetShareEnumRequest packet 30
NetWkstaUserLogoffResponse packet 78	RAP NetShareEnumResponse packet 31
NetWkstaUserLogoffResponseData packet 83	RAP NetUserPasswordSet2Request packet 60
NetWkstaUserLogonRequest packet 76	RAP NetUserPasswordSet2Response packet 61
NetWkstaUserLogonRequestData packet 79	RAP PrintJobInfo0 Structure packet 52
NetWkstaUserLogonResponse packet 77	RAP PrintJobInfo3 Structure packet 56
NetWkstaUserLogonResponseData packet 80	RAP PrintQueue1 Structure packet 46
NetWkstgaGetInfoResponse packet 75	RAP PrintQueue3 Structure packet 49
Normative references 9	RAP Request Message packet 16
	RAP RESDONSE MESSAGE DACKEL IN
0	RAP TimeOfDayInfo packet 73
0	RAP TimeOfDayInfo packet 73
	RAP TimeOfDayInfo packet 73 References 8
Other local events	RAP TimeOfDayInfo packet 73 References 8 informative 9
Other local events client 88	RAP TimeOfDayInfo packet 73 References 8 informative 9 normative 9
Other local events client 88 server 113	RAP TimeOfDayInfo packet 73 References 8 informative 9
Other local events client 88	RAP TimeOfDayInfo packet 73 References 8 informative 9 normative 9 Relationship to other protocols 10
Other local events client 88 server 113	RAP TimeOfDayInfo packet 73 References 8 informative 9 normative 9
Other local events client 88 server 113	RAP TimeOfDayInfo packet 73 References 8 informative 9 normative 9 Relationship to other protocols 10
Other local events client 88 server 113 Overview (synopsis) 9	RAP TimeOfDayInfo packet 73 References 8 informative 9 normative 9 Relationship to other protocols 10
Other local events client 88 server 113 Overview (synopsis) 9 P	RAP TimeOfDayInfo packet 73 References 8 informative 9 normative 9 Relationship to other protocols 10
Other local events client 88 server 113 Overview (synopsis) 9 Parameters - security 120	RAP TimeOfDayInfo packet 73 References 8 informative 9 normative 9 Relationship to other protocols 10 S Security 120 implementer considerations 120
Other local events <u>client</u> 88 <u>server</u> 113 <u>Overview (synopsis)</u> 9 Parameters - security 120 Parameters - security index 120	RAP TimeOfDayInfo packet 73 References 8 informative 9 normative 9 Relationship to other protocols 10 S Security 120 implementer considerations 120 parameter index 120
Other local events client 88 server 113 Overview (synopsis) 9 Parameters - security 120 Parameters - security index 120 Preconditions 11	RAP TimeOfDayInfo packet 73 References 8 informative 9 normative 9 Relationship to other protocols 10 S Security 120 implementer considerations 120 parameter index 120 Sequencing rules
Other local events client 88 server 113 Overview (synopsis) 9 P Parameters - security 120 Parameters - security index 120 Preconditions 11 Prerequisites 11	RAP TimeOfDayInfo packet 73 References 8 informative 9 normative 9 Relationship to other protocols 10 S Security 120 implementer considerations 120 parameter index 120 Sequencing rules client 88
Other local events client 88 server 113 Overview (synopsis) 9 P Parameters - security 120 Parameters - security index 120 Preconditions 11 Prerequisites 11 Print commands 36	RAP TimeOfDayInfo packet 73 References 8 informative 9 normative 9 Relationship to other protocols 10 S Security 120 implementer considerations 120 parameter index 120 Sequencing rules client 88 server 89
Other local events client 88 server 113 Overview (synopsis) 9 Parameters - security 120 Parameters - security index 120 Preconditions 11 Prerequisites 11 Print commands 36 PrintJobInfo1 packet 52	RAP TimeOfDayInfo packet 73 References 8 informative 9 normative 9 Relationship to other protocols 10 S Security 120 implementer considerations 120 parameter index 120 Sequencing rules client 88 server 89 Server
Other local events client 88 server 113 Overview (synopsis) 9 Parameters - security 120 Parameters - security index 120 Preconditions 11 Prerequisites 11 Print commands 36 PrintJobInfo1 packet 52 PrintJobInfo2 packet 54	RAP TimeOfDayInfo packet 73 References 8 informative 9 normative 9 Relationship to other protocols 10 S Security 120 implementer considerations 120 parameter index 120 Sequencing rules client 88 server 89 Server abstract data model 88
Other local events client 88 server 113 Overview (synopsis) 9 Parameters - security 120 Parameters - security index 120 Preconditions 11 Prerequisites 11 Print commands 36 PrintJobInfo1 packet 52 PrintJobInfo2 packet 54 PrintQueue0 packet (section 2.5.7.8 46, section	RAP TimeOfDayInfo packet 73 References 8 informative 9 normative 9 Relationship to other protocols 10 S Security 120 implementer considerations 120 parameter index 120 Sequencing rules client 88 server 89 Server abstract data model 88 commands (section 2.5.5 21, section 3.2.5 89)
Other local events client 88 server 113 Overview (synopsis) 9 Parameters - security 120 Parameters - security index 120 Preconditions 11 Prerequisites 11 Print commands 36 PrintJobInfo1 packet 52 PrintJobInfo2 packet 54 PrintQueue0 packet (section 2.5.7.8 46, section 2.5.7.8.1 46)	RAP TimeOfDayInfo packet 73 References 8 informative 9 normative 9 Relationship to other protocols 10 S Security 120 implementer considerations 120 parameter index 120 Sequencing rules client 88 server 89 Server abstract data model 88 commands (section 2.5.5 21, section 3.2.5 89) higher-layer triggered events
Other local events client 88 server 113 Overview (synopsis) 9 Parameters - security 120 Parameters - security index 120 Preconditions 11 Prerequisites 11 Print commands 36 PrintJobInfo1 packet 52 PrintJobInfo2 packet 54 PrintQueue0 packet (section 2.5.7.8 46, section 2.5.7.8.1 46) PrintQueue5 packet 52	RAP TimeOfDayInfo packet 73 References 8 informative 9 normative 9 Relationship to other protocols 10 S Security 120 implementer considerations 120 parameter index 120 Sequencing rules client 88 server 89 Server abstract data model 88 commands (section 2.5.5 21, section 3.2.5 89) higher-layer triqqered events initialization 89
Other local events client 88 server 113 Overview (synopsis) 9 Parameters - security 120 Parameters - security index 120 Preconditions 11 Prerequisites 11 Print commands 36 PrintJobInfo1 packet 52 PrintJobInfo2 packet 54 PrintQueue0 packet (section 2.5.7.8 46, section 2.5.7.8.1 46)	RAP TimeOfDayInfo packet 73 References 8 informative 9 normative 9 Relationship to other protocols 10 S Security 120 implementer considerations 120 parameter index 120 Sequencing rules client 88 server 89 Server abstract data model 88 commands (section 2.5.5 21, section 3.2.5 89) higher-layer triquered events 89 initialization 89 local events 113
Other local events client 88 server 113 Overview (synopsis) 9 Parameters - security 120 Parameters - security index 120 Preconditions 11 Prerequisites 11 Print commands 36 PrintJobInfo1 packet 52 PrintJobInfo2 packet 54 PrintQueue0 packet (section 2.5.7.8 46, section 2.5.7.8.1 46) PrintQueue5 packet 52	RAP TimeOfDayInfo packet 73 References 8 informative 9 normative 9 Relationship to other protocols 10 S Security 120 implementer considerations 120 parameter index 120 Sequencing rules client 88 server 89 Server abstract data model 88 commands (section 2.5.5 21, section 3.2.5 89) higher-layer triggered events 113 message processing 89
Other local events client 88 server 113 Overview (synopsis) 9 P Parameters - security 120 Parameters - security index 120 Preconditions 11 Prerequisites 11 Print commands 36 PrintJobInfo1 packet 52 PrintJobInfo2 packet 54 PrintQueue0 packet (section 2.5.7.8 46, section 2.5.7.8.1 46) PrintQueue5 packet 52 Product behavior 121	RAP TimeOfDayInfo packet 73 References 8 informative 9 normative 9 Relationship to other protocols 10 S Security 120 implementer considerations 120 parameter index 120 Sequencing rules client 88 server 89 Server abstract data model 88 commands (section 2.5.5 21, section 3.2.5 89) higher-layer triggered events 89 initialization 89 local events 113 message processing 89 other local events 113
Other local events client 88 server 113 Overview (synopsis) 9 P Parameters - security 120 Parameters - security index 120 Preconditions 11 Prerequisites 11 Print commands 36 PrintJobInfo1 packet 52 PrintJobInfo2 packet 54 PrintQueue0 packet (section 2.5.7.8 46, section 2.5.7.8.1 46) PrintQueue5 packet 52 Product behavior 121 Protocol details 86	RAP TimeOfDayInfo packet 73 References 8 informative 9 normative 9 Relationship to other protocols 10 S Security 120 implementer considerations 120 parameter index 120 Sequencing rules client 88 server 89 Server abstract data model 88 commands (section 2.5.5 21, section 3.2.5 89) higher-layer triggered events 113 message processing 89
Other local events client 88 server 113 Overview (synopsis) 9 P Parameters - security 120 Parameters - security index 120 Preconditions 11 Prerequisites 11 Print commands 36 PrintJobInfo1 packet 52 PrintJobInfo2 packet 54 PrintQueue0 packet (section 2.5.7.8 46, section 2.5.7.8.1 46) PrintQueue5 packet 52 Product behavior 121	RAP TimeOfDayInfo packet 73 References 8 informative 9 normative 9 Relationship to other protocols 10 S Security 120 implementer considerations 120 parameter index 120 Sequencing rules client 88 server 89 Server abstract data model 88 commands (section 2.5.5 21, section 3.2.5 89) higher-layer triggered events 89 initialization 89 local events 113 message processing 89 other local events 113
Other local events client 88 server 113 Overview (synopsis) 9 P Parameters - security 120 Parameters - security index 120 Preconditions 11 Prerequisites 11 Print commands 36 PrintJobInfo1 packet 52 PrintJobInfo2 packet 54 PrintQueue0 packet (section 2.5.7.8 46, section 2.5.7.8.1 46) PrintQueue5 packet 52 Product behavior 121 Protocol details 86 R	RAP TimeOfDayInfo packet 73 References 8 informative 9 normative 9 Relationship to other protocols 10 S Security 120 implementer considerations 120 parameter index 120 Sequencing rules client 88 server 89 Server abstract data model 88 commands (section 2.5.5 21, section 3.2.5 89) higher-layer triggered events 89 initialization 89 local events 113 message processing 89 other local events 113 sequencing rules 89 timer events 113
Other local events client 88 server 113 Overview (synopsis) 9 P Parameters - security 120 Parameters - security index 120 Preconditions 11 Prerequisites 11 Print commands 36 PrintJobInfo1 packet 52 PrintJobInfo2 packet 54 PrintQueue0 packet (section 2.5.7.8 46, section 2.5.7.8.1 46) PrintQueue5 packet 52 Product behavior 121 Protocol details 86 R RAP NetServerEnum3Request 26	RAP TimeOfDayInfo packet 73 References 8 informative 9 normative 9 Relationship to other protocols 10 S Security 120 implementer considerations 120 parameter index 120 Sequencing rules client 88 server 89 Server abstract data model 88 commands (section 2.5.5 21, section 3.2.5 89) higher-layer triggered events 89 initialization 89 local events 113 message processing 89 other local events 113 sequencing rules 89 timer events 113 timers 89
Other local events client 88 server 113 Overview (synopsis) 9 P Parameters - security 120 Parameters - security index 120 Preconditions 11 Prerequisites 11 Print commands 36 PrintJobInfo1 packet 52 PrintJobInfo2 packet 54 PrintQueue0 packet (section 2.5.7.8 46, section 2.5.7.8.1 46) PrintQueue5 packet 52 Product behavior 121 Protocol details 86 R RAP NetServerEnum3Request 26 RAP NetServerGetInfoRequest 21	RAP TimeOfDayInfo packet 73 References 8 informative 9 normative 9 Relationship to other protocols 10 S Security 120 implementer considerations 120 parameter index 120 Sequencing rules client 88 server 89 Server abstract data model 88 commands (section 2.5.5 21, section 3.2.5 89) higher-layer triggered events 89 initialization 89 local events 113 message processing 89 other local events 113 sequencing rules 89 timer events 113 timers 89 Share commands 30
Other local events client 88 server 113 Overview (synopsis) 9 P Parameters - security 120 Parameters - security index 120 Preconditions 11 Prerequisites 11 Print commands 36 PrintJobInfo1 packet 52 PrintJobInfo2 packet 54 PrintQueue0 packet (section 2.5.7.8 46, section 2.5.7.8.1 46) PrintQueue5 packet 52 Product behavior 121 Protocol details 86 R RAP NetServerEnum3Request 26 RAP NetServerGetInfoRequest 21 RAP NetServerGetInfoResponse 22	RAP TimeOfDayInfo packet 73 References 8 informative 9 normative 9 Relationship to other protocols 10 S Security 120 implementer considerations 120 parameter index 120 Sequencing rules client 88 server 89 Server abstract data model 88 commands (section 2.5.5 21, section 3.2.5 89) higher-layer triggered events 89 initialization 89 local events 113 message processing 89 other local events 113 sequencing rules 89 timer events 113 timers 89 Share commands 30 Standards assignments 12
Other local events client 88 server 113 Overview (synopsis) 9 P Parameters - security 120 Parameters - security index 120 Preconditions 11 Prerequisites 11 Print commands 36 PrintJobInfo1 packet 52 PrintJobInfo2 packet 54 PrintQueue0 packet (section 2.5.7.8 46, section 2.5.7.8.1 46) PrintQueue5 packet 52 Product behavior 121 Protocol details 86 R RAP NetServerEnum3Request 26 RAP NetServerGetInfoRequest 21 RAP NetServerGetInfoResponse 22 RAP Print Response structures 46	RAP TimeOfDayInfo packet 73 References 8 informative 9 normative 9 Relationship to other protocols 10 S Security 120 implementer considerations 120 parameter index 120 Sequencing rules client 88 server 89 Server abstract data model 88 commands (section 2.5.5 21, section 3.2.5 89) higher-layer triggered events 89 initialization 89 local events 113 message processing 89 other local events 113 sequencing rules 89 timer events 113 timers 89 Share commands 30 Standards assignments 12 String field length limit - messages 14
Other local events client 88 server 113 Overview (synopsis) 9 P Parameters - security 120 Parameters - security index 120 Preconditions 11 Prerequisites 11 Print commands 36 PrintJobInfo1 packet 52 PrintJobInfo2 packet 54 PrintQueue0 packet (section 2.5.7.8 46, section 2.5.7.8.1 46) PrintQueue5 packet 52 Product behavior 121 Protocol details 86 R RAP NetServerEnum3Request 26 RAP NetServerGetInfoRequest 21 RAP NetServerGetInfoResponse 22 RAP Print Response structures 46 RAP PrintQueue1 Structure 46	RAP TimeOfDayInfo packet 73 References 8 informative 9 normative 9 Relationship to other protocols 10 S Security 120 implementer considerations 120 parameter index 120 Sequencing rules client 88 server 89 Server abstract data model 88 commands (section 2.5.5 21, section 3.2.5 89) higher-layer triggered events 89 initialization 89 local events 113 message processing 89 other local events 113 sequencing rules 89 timer events 113 timers 89 Share commands 30 Standards assignments 12 String field length limit - messages 14 Structures - time 73
Other local events client 88 server 113 Overview (synopsis) 9 P Parameters - security 120 Parameters - security index 120 Preconditions 11 Prerequisites 11 Print commands 36 PrintJobInfo1 packet 52 PrintJobInfo2 packet 54 PrintQueue0 packet (section 2.5.7.8 46, section 2.5.7.8.1 46) PrintQueue5 packet 52 Product behavior 121 Protocol details 86 R RAP NetServerEnum3Request 26 RAP NetServerGetInfoRequest 21 RAP NetServerGetInfoResponse 22 RAP Print Response structures 46 RAP PrintQueue1 Structure 46 RAP Response data marshaling 84	RAP TimeOfDayInfo packet 73 References 8 informative 9 normative 9 Relationship to other protocols 10 S Security 120 implementer considerations 120 parameter index 120 Sequencing rules client 88 server 89 Server abstract data model 88 commands (section 2.5.5 21, section 3.2.5 89) higher-layer triggered events 89 initialization 89 local events 113 message processing 89 other local events 113 sequencing rules 89 timer events 113 timers 89 Share commands 30 Standards assignments 12 String field length limit - messages 14
Other local events client 88 server 113 Overview (synopsis) 9 P Parameters - security 120 Parameters - security index 120 Preconditions 11 Prerequisites 11 Print commands 36 PrintJobInfo1 packet 52 PrintJobInfo2 packet 54 PrintQueue0 packet (section 2.5.7.8 46, section 2.5.7.8.1 46) PrintQueue5 packet 52 Product behavior 121 Protocol details 86 R RAP NetServerEnum3Request 26 RAP NetServerGetInfoRequest 21 RAP NetServerGetInfoResponse 22 RAP Print Response structures 46 RAP PrintQueue1 Structure 46	RAP TimeOfDayInfo packet 73 References 8 informative 9 normative 9 Relationship to other protocols 10 S Security 120 implementer considerations 120 parameter index 120 Sequencing rules client 88 server 89 Server abstract data model 88 commands (section 2.5.5 21, section 3.2.5 89) higher-layer triggered events 89 initialization 89 local events 113 message processing 89 other local events 113 sequencing rules 89 timer events 113 timers 89 Share commands 30 Standards assignments 12 String field length limit - messages 14 Structures - time 73

Time commands 73
Time structures 73
Timer events
 client 88
 server 113
Timers
 client 86
 server 89
Tracking changes 129
Transport 13
Transport - message 13
Triggered events - higher-layer client 86
 server 89

U
User commands 59
V
Vendor-extensible fields 12
Versioning 12