# [MS-PCQ]: Performance Counter Query Protocol

#### **Intellectual Property Rights Notice for Open Specifications Documentation**

- **Technical Documentation.** Microsoft publishes Open Specifications documentation for protocols, file formats, languages, standards as well as overviews of the interaction among each of these technologies.
- **Copyrights.** This documentation is covered by Microsoft copyrights. Regardless of any other terms that are contained in the terms of use for the Microsoft website that hosts this documentation, you may make copies of it in order to develop implementations of the technologies described in the Open Specifications and may distribute portions of it in your implementations using these technologies or your documentation as necessary to properly document the implementation. You may also distribute in your implementation, with or without modification, any schema, IDL's, or code samples that are included in the documentation. This permission also applies to any documents that are referenced in the Open Specifications.
- No Trade Secrets. Microsoft does not claim any trade secret rights in this documentation.
- Patents. Microsoft has patents that may cover your implementations of the technologies described in the Open Specifications. Neither this notice nor Microsoft's delivery of the documentation grants any licenses under those or any other Microsoft patents. However, a given Open Specification may be covered by Microsoft Open Specification Promise or the Community Promise. If you would prefer a written license, or if the technologies described in the Open Specifications are not covered by the Open Specifications Promise or Community Promise, as applicable, patent licenses are available by contacting ipla@microsoft.com.
- Trademarks. The names of companies and products contained in this documentation may be covered by trademarks or similar intellectual property rights. This notice does not grant any licenses under those rights. For a list of Microsoft trademarks, visit www.microsoft.com/trademarks.
- **Fictitious Names.** The example companies, organizations, products, domain names, email addresses, logos, people, places, and events depicted in this documentation are fictitious. No association with any real company, organization, product, domain name, email address, logo, person, place, or event is intended or should be inferred.

**Reservation of Rights.** All other rights are reserved, and this notice does not grant any rights other than specifically described above, whether by implication, estoppel, or otherwise.

**Tools.** The Open Specifications do not require the use of Microsoft programming tools or programming environments in order for you to develop an implementation. If you have access to Microsoft programming tools and environments you are free to take advantage of them. Certain Open Specifications are intended for use in conjunction with publicly available standard specifications and network programming art, and assumes that the reader either is familiar with the aforementioned material or has immediate access to it.

# **Revision Summary**

Date	Revision History	Revision Class	Comments
02/22/2007	0.01		MCPP Milestone 3 Initial Availability
06/01/2007	1.0	Major	Updated and revised the technical content.
07/03/2007	1.0.1	Editorial	Revised and edited the technical content.
07/20/2007	1.0.2	Editorial	Revised and edited the technical content.
08/10/2007	1.1	Minor	Updated the technical content.
09/28/2007	1.2	Minor	Revised a figure.
10/23/2007	1.3	Minor	Added a Windows Behavior note.
11/30/2007	1.3.1	Editorial	Revised and edited the technical content.
01/25/2008	1.3.2	Editorial	Revised and edited the technical content.
03/14/2008	1.3.3	Editorial	Revised and edited the technical content.
05/16/2008	1.3.4	Editorial	Revised and edited the technical content.
06/20/2008	1.3.5	Editorial	Revised and edited the technical content.
07/25/2008	1.3.6	Editorial	Revised and edited the technical content.
08/29/2008	1.4	Minor	Corrected some error codes.
10/24/2008	2.0	Major	Updated and revised the technical content.
12/05/2008	3.0	Major	Updated and revised the technical content.
01/16/2009	4.0	Major	Updated and revised the technical content.
02/27/2009	5.0	Major	Updated and revised the technical content.
04/10/2009	5.1	Minor	Updated the technical content.
05/22/2009	6.0	Major	Updated and revised the technical content.
07/02/2009	6.1	Minor	Updated the technical content.
08/14/2009	6.1.1	Editorial	Revised and edited the technical content.
09/25/2009	6.2	Minor	Updated the technical content.
11/06/2009	6.2.1	Editorial	Revised and edited the technical content.
12/18/2009	6.2.2	Editorial	Revised and edited the technical content.
01/29/2010	6.2.3	Editorial	Revised and edited the technical content.

Date	Revision History	Revision Class	Comments
03/12/2010	7.0	Major	Updated and revised the technical content.
04/23/2010	8.0	Major	Updated and revised the technical content.
06/04/2010	9.0	Major	Updated and revised the technical content.
07/16/2010	9.0.1	Editorial	Changed language and formatting in the technical content.
08/27/2010	9.0.1	No change	No changes to the meaning, language, or formatting of the technical content.
10/08/2010	10.0	Major	Significantly changed the technical content.
11/19/2010	10.0	No change	No changes to the meaning, language, or formatting of the technical content.
01/07/2011	10.0	No change	No changes to the meaning, language, or formatting of the technical content.
02/11/2011	10.0	No change	No changes to the meaning, language, or formatting of the technical content.
03/25/2011	10.0	No change	No changes to the meaning, language, or formatting of the technical content.
05/06/2011	10.0	No change	No changes to the meaning, language, or formatting of the technical content.
06/17/2011	10.1	Minor	Clarified the meaning of the technical content.
09/23/2011	10.1	No change	No changes to the meaning, language, or formatting of the technical content.
12/16/2011	11.0	Major	Significantly changed the technical content.
03/30/2012	11.0	No change	No changes to the meaning, language, or formatting of the technical content.
07/12/2012	11.0	No change	No changes to the meaning, language, or formatting of the technical content.
10/25/2012	11.0	No change	No changes to the meaning, language, or formatting of the technical content.
01/31/2013	11.0	No change	No changes to the meaning, language, or formatting of the technical content.
08/08/2013	12.0	Major	Significantly changed the technical content.
11/14/2013	12.0	No change	No changes to the meaning, language, or formatting of the technical content.
02/13/2014	12.0	No change	No changes to the meaning, language, or formatting of

Date	Revision History	Revision Class	Comments
			the technical content.
05/15/2014	12.0	No change	No changes to the meaning, language, or formatting of the technical content.

## **Contents**

1	Introduction	
	1.1 Glossary	
	1.2 References	8
	1.2.1 Normative References	8
	1.2.2 Informative References	8
	1.3 Overview	8
	1.4 Relationship to Other Protocols	9
	1.5 Prerequisites/Preconditions	
	1.6 Applicability Statement	
	1.7 Versioning and Capability Negotiation	
	1.8 Vendor-Extensible Fields	
	1.9 Standards Assignments	
	S	
2	Messages	10
	2.1 Transport	10
	2.2 Common Data Types	
	2.2.1 RPC_HQUERY	
	2.2.2 PRPC_HQUERY	
	2.2.3 error status t	
	2.2.4 Structures	
	2.2.4.1 PERF COUNTERSET REG INFO	
	2.2.4.2 _PERF_COUNTER_REG_INFO	
	2.2.4.3 _STRING_BUFFER_HEADER	
	2.2.4.4 _STRING_COUNTER_HEADER	20
	2.2.4.5 PERF INSTANCE HEADER	20
	2.2.4.6 _PERF_COUNTER_IDENTIFIER	
	2.2.4.7 _PERF_DATA_HEADER	
	2.2.4.8 _PERF_COUNTER_HEADER	
	2.2.4.9 _PERF_COUNTER_DATA	
	2.2.4.10 PERF MULTI INSTANCES	
	2.2.4.11 PERF MULTI COUNTERS	
3	Protocol Details	24
	3.1 Server Details	
	3.1.1 Abstract Data Model	
	3.1.1.1 Countersets	
	3.1.1.2 Counterset Instances	
	3.1.1.3 Counters	
	3.1.1.4 Providers	
	3.1.1.5 Query handles	
	3.1.2 Timers	
	3.1.3 Initialization	
	3.1.4 Message Processing Events and Sequencing Rules	
	3.1.4.1 PerflibV2 Interface	
	3.1.4.1.1 PerflibV2EnumerateCounterSet (Opnum 0)	
	3.1.4.1.2 PerflibV2QueryCounterSetRegistrationInfo (Opnum 1)	
	3.1.4.1.3 PerflibV2EnumerateCounterSetInstances (Opnum 2)	
	3.1.4.1.4 PerflibV2OpenQueryHandle (Opnum 3)	
	3.1.4.1.5 PerflibV2QueryCounterInfo (Opnum 5)	
	3.1.4.1.6 PerflibV2QueryCounterData (Opnum 6)	
	3.1.4.1.0 FerniovzQueryCounterData (Ophum 6)	20

	3.1.4.1.7 PerflibV2ValidateCounters (Opnum 7)	45
	3.1.4.1.8 PerflibV2CloseQueryHandle (Opnum 4)	
	3.1.5 Timer Events	
	3.1.6 Other Local Events	
3	3.2 Client Details	
	3.2.1 Abstract Data Model	
	3.2.2 Timers	48
	3.2.3 Initialization	48
	3.2.4 Message Processing Events and Sequencing Rules	48
	3.2.5 Timer Events	48
	3.2.6 Other Local Events	48
1	Protocol Examples	40
4	4.1 Querying for Performance Counter Data	49
4 <b>5</b>	4.1 Querying for Performance Counter Data	49 <b>51</b>
4 <b>5</b> 5	Security  5.1 Security Considerations for Implementers	49 <b>51</b> 51
4 <b>5</b> 5	4.1 Querying for Performance Counter Data	49 <b>51</b> 51
4 5 5	Security  5.1 Security Considerations for Implementers	49 51 51
4 5 5 5	Security 5.1 Security Considerations for Implementers 5.2 Index of Security Parameters	49 51 51 51
4 5 5 6	Security 5.1 Security Considerations for Implementers 5.2 Index of Security Parameters Appendix A: Full IDL Appendix B: Product Behavior	49 51 51 51 51
4 5 5 6 7	Security 5.1 Security Considerations for Implementers 5.2 Index of Security Parameters  Appendix A: Full IDL	49 51 52 54

## 1 Introduction

The Performance Counter Query Protocol is a **remote procedure call** (RPC)-based protocol that is used for browsing **performance counters** and retrieving performance counter values from a server.

Sections 1.8, 2, and 3 of this specification are normative and can contain the terms MAY, SHOULD, MUST, MUST NOT, and SHOULD NOT as defined in RFC 2119. Sections 1.5 and 1.9 are also normative but cannot contain those terms. All other sections and examples in this specification are informative.

#### 1.1 Glossary

The following terms are defined in <a>[MS-GLOS]</a>:

Authentication Service (AS)
globally unique identifier (GUID)
Interface Definition Language (IDL)
Network Data Representation (NDR)
opnum
remote procedure call (RPC)
RPC protocol sequence
RPC transport
Unicode
UTF-16
universally unique identifier (UUID)
well-known endpoint

The following terms are specific to this document:

**counterset:** A logical entity consisting of a group of related **performance counters**. For more information, see [MSDN-COUNT].

**performance counter:** A numeric measurement of the performance of one or more computing resources. Bandwidth, Throughputs, and Availability are examples of **performance counters**.

**Performance Log Users Group:** A set of users that have permission granted by the system administrator to collect **performance counter** information.

**Performance Monitor Users Group:** A set of users that have permission granted by the system administrator to collect performance counter information.

**provider:** A logical entity that updates the **performance counter** values. For more information, see [MSDN-COUNT].

system time: Coordinated universal time (UTC) with a resolution in milliseconds.

**system performance time:** A timer that is updated at a hardware-dependent frequency. It has a higher-resolution (more accurate) than **system time**.

**Unicode string:** A **UTF-16** null-terminated string used to encode **Unicode** characters.

MAY, SHOULD, MUST, SHOULD NOT, MUST NOT: These terms (in all caps) are used as described in [RFC2119]. All statements of optional behavior use either MAY, SHOULD, or SHOULD NOT.

#### 1.2 References

References to Microsoft Open Specifications documentation do not include a publishing year because links are to the latest version of the documents, which are updated frequently. References to other documents include a publishing year when one is available.

#### 1.2.1 Normative References

We conduct frequent surveys of the normative references to assure their continued availability. If you have any issue with finding a normative reference, please contact <a href="mailto:dochelp@microsoft.com">dochelp@microsoft.com</a>. We will assist you in finding the relevant information.

[C706] The Open Group, "DCE 1.1: Remote Procedure Call", C706, August 1997, https://www2.opengroup.org/ogsys/catalog/c706

[MS-DTYP] Microsoft Corporation, "Windows Data Types".

[MS-ERREF] Microsoft Corporation, "Windows Error Codes".

[MS-LCID] Microsoft Corporation, "Windows Language Code Identifier (LCID) Reference".

[MS-RPCE] Microsoft Corporation, "Remote Procedure Call Protocol Extensions".

[RFC2119] Bradner, S., "Key words for use in RFCs to Indicate Requirement Levels", BCP 14, RFC 2119, March 1997, <a href="http://www.rfc-editor.org/rfc/rfc2119.txt">http://www.rfc-editor.org/rfc/rfc2119.txt</a>

#### 1.2.2 Informative References

[MS-GLOS] Microsoft Corporation, "Windows Protocols Master Glossary".

[MSDN-AUTHLEV] Microsoft Corporation, "RPC\_C\_AUTHN\_LEVEL\_xxx", http://msdn.microsoft.com/en-us/library/ms678435.aspx

[MSDN-COUNT] Microsoft Corporation, "Performance Counters", <a href="http://msdn.microsoft.com/en-us/library/aa373083.aspx">http://msdn.microsoft.com/en-us/library/aa373083.aspx</a>

[MSFT-COUNTERTYPES] Microsoft Corporation, "Counter Types", March 2003, http://technet2.microsoft.com/WindowsServer/en/library/2c455a3c-6964-432b-9402-40f439b980881033.mspx

[MSDN-IMPLVL] Microsoft Corporation, "RPC\_C\_IMP\_LEVEL\_xxx", <a href="http://msdn.microsoft.com/en-us/library/ms693790.aspx">http://msdn.microsoft.com/en-us/library/ms693790.aspx</a>

[PIPE] Microsoft Corporation, "Named Pipes", <a href="http://msdn.microsoft.com/en-us/library/aa365590.aspx">http://msdn.microsoft.com/en-us/library/aa365590.aspx</a>

#### 1.3 Overview

To effectively manage systems, administrators need the capability to query for performance counter data on the health or state of a particular application or system. Software components that are designed with performance counters are therefore easier to manage and diagnose. The Performance

8 / 58

Counter Query Protocol enables system administrators to query performance counters on a remote server.

The Performance Counter Query Protocol is used to retrieve performance counter information from a server. The protocol allows a client to enumerate the performance counters that are available on the server. The server can use the protocol to return performance counter information, such as localized counter names and description strings, performance counter types (for more information, see <a href="MSDN-COUNT">[MSDN-COUNT]</a>), and instance information if there are multiple instances of a performance counter. The client can also use the protocol to establish a query on the server and add or remove performance counters to it. The client can then repeatedly retrieve performance counter data that is associated with the query by using the protocol.

## 1.4 Relationship to Other Protocols

The Performance Counter Query Protocol relies on RPC for its transport. The Performance Counter Query Protocol is not used by any other protocol.

## 1.5 Prerequisites/Preconditions

The Performance Counter Query Protocol is implemented over RPC, and therefore has those prerequisites that are specified in <a href="MS-RPCE">[MS-RPCE]</a> and that are common to RPC interfaces.

It is assumed that a client has obtained the name or IP address of the server that supports the Performance Counter Query Protocol before invoking the Performance Counter Query Protocol. The protocol also assumes that the client has sufficient security privileges to access files on the server.

## 1.6 Applicability Statement

The Performance Counter Query Protocol is appropriate for querying performance library 2.0-based counter **providers** and their counter data on a server.

## 1.7 Versioning and Capability Negotiation

This document addresses versioning issues in security and authentication methods (as specified in section 2.1 and [MS-RPCE]).

#### 1.8 Vendor-Extensible Fields

The Performance Counter Query Protocol uses Win32 error codes. These values are taken from the Windows error number space that is specified in [MS-ERREF] section 2.2. Vendors SHOULD reuse those values with their indicated meaning because choosing any other value risks a collision in the future.

#### 1.9 Standards Assignments

Parameter	Value	Reference
RPC interface <b>UUID</b>	da5a86c5-12c2-4943-ab30-7f74a813d853	[C706]
Well-known endpoint	\PIPE\winreg	[PIPE]

## 2 Messages

This section specifies common data types and how Performance Counter Query Protocol messages are encapsulated on the wire.

#### 2.1 Transport

The Performance Counter Ouery Protocol uses the nearn np RPC protocol sequence.

The Performance Counter Query Protocol uses an RPC well-known endpoint. The well-known endpoint is a pipe name (for more information, see [PIPE]):

\PIPE\winreg

The Performance Counter Query Protocol uses security information, as specified in [MS-RPCE] section 2.2.1.1.7. The client MUST specify the RPC **Authentication Service (AS)** as SPNEGO or NTLM.

The client MUST use an AS that encrypts all data being transferred to or from the RPC and ensures that the data is from the expected server and has not been modified.

The server MUST perform operations specified by the Performance Counter Query Protocol only if the AS being used encrypts all data being transferred to and from the procedure call and allows the server to perform on the client's behalf.<a><1></a> For more information on how the AS encrypts data, see [MSDN-AUTHLEV].

#### 2.2 Common Data Types

The Performance Counter Query Protocol MUST indicate to the RPC runtime that it is to support the **Network Data Representation (NDR)** transfer syntax only, as specified in <a href="[C706]">[C706]</a> part 4.

In addition to RPC base types and definitions, as specified in <a href="[C706]">[C706]</a> and <a href="[MS-RPCE]">[MS-RPCE]</a>, additional data types are defined in the following sections, <a href="2.2.1">2.2.1</a> through <a href="2.2.3">2.2.3</a>.

#### 2.2.1 RPC\_HQUERY

This type is declared as follows:

```
typedef [context handle] HANDLE RPC HQUERY;
```

RPC\_HQUERY is a context handle used to maintain information about the performance counters that are being queried from the server by the client. The handle is returned by the server when the client initiates communication to query for performance counter data. The client then adds performance counters to a query list, maintained on the server, using the returned handle. When the client queries for the values of the performance counters, the server determines which performance counters to query based on the handle the client passes to the query method. The client closes the handle upon completion of the performance counter query, allowing the server to free the appropriate resources.

## 2.2.2 PRPC\_HQUERY

This type is declared as follows:

10 / 58

[MS-PCQ] — v20140502 Performance Counter Query Protocol

Copyright © 2014 Microsoft Corporation.

**PRPC\_HQUERY** is a pointer to an **RPC\_HQUERY** handle.

#### 2.2.3 error\_status\_t

The type error\_status\_t is the return type from the interface methods; it is represented as an unsigned long. When the interface methods return successfully, the value is 0. Otherwise, it represents the failure that occurred, and its possible values are Win32 error codes, as specified in [MS-ERREF].

#### 2.2.4 Structures

The following structures, sections <u>2.2.4.1</u> through <u>2.2.4.11</u>, are not defined in the **Interface Definition Language (IDL)** file but are necessary to understand the information that is returned by the Performance Counter Query Protocol.

All multibyte data fields in the Performance Counter Query Protocol are little-endian. All the structures MUST begin on 8-byte boundaries, although the data that is contained within the structure need not be aligned to 8-byte boundaries.

## 2.2.4.1 \_PERF\_COUNTERSET\_REG\_INFO

The **\_PERF\_COUNTERSET\_REG\_INFO** structure contains information about the **counterset** and is used when enumerating performance counter information about the server.

```
typedef struct _PERF_COUNTERSET_REG_INFO {
   GUID CounterSetGuid;
   unsigned long CounterSetType;
   unsigned long DetailLevel;
   unsigned long NumCounters;
   unsigned long InstanceType;
} PERF_COUNTERSET_REG_INFO,
   *PPERF_COUNTERSET_REG_INFO;
```

**CounterSetGuid:** A **GUID** uniquely identifying the counterset.

**CounterSetType:** Unused. MUST be set to 0, and MUST be ignored on receipt.

**DetailLevel:** The detail level of the counterset that is used to indicate the intended target audience. The value MUST be one of the following.

Value	Meaning	
0x00000064	Novice level. Designed to be accessed by casual users who do not have detailed system knowledge.	
0x000000C8	Advanced level. Designed to be accessed by information technology (IT) administrators who may be monitoring multiple machines.	

**NumCounters:** The number of counters that are defined in the counterset.

11 / 58

[MS-PCQ] — v20140502 Performance Counter Query Protocol

Copyright © 2014 Microsoft Corporation.

**InstanceType:** There may be a single or multiple active instances of the counterset, and the client must handle these instances differently. A single active instance of a counterset corresponds to a single active instance of a performance counter within that counterset. This field indicates whether the counterset is single, aggregate, or multiple-instance. The value MUST be one of the following.

Value	Meaning
0x00000000	Single instance. Only one instance of the counterset is active on the system at any time while the system is running.
0x00000002	Multiple instances. There may be several instances of the counterset active on the system at any time while the system is running.
0x00000004	Global aggregate. Performs an aggregation operation that is specified in the performance counter definition. The aggregation operation is performed on the client side for each counter in the counterset across all available and active instances of the counterset in the system.
0x00000006	Multiple-instance aggregate. Performs an aggregation operation that is specified in the performance counter definition. The aggregation operation is performed on the client side for each performance counter in the counterset across a client-specified set of instances of that counterset. For example, a client may average the value of counter "A" from counterset instances "1", "2", and "5".
0x0000000C	Global aggregate history. Performs an aggregation operation that is specified in the counter definition. The aggregation operation is performed on the client side for each performance counter in the counterset across all available instances of the counterset. The result of the aggregation operation can then be cached by the consumer and referenced for later use. For example, if a counter is deleted by the server between client queries, the client may use the value of the counter that was obtained in the last query for the aggregation operation.
0x00000016	Instance aggregate. Not implemented.

#### 2.2.4.2 \_PERF\_COUNTER\_REG\_INFO

The **\_PERF\_COUNTER\_REG\_INFO** structure contains information on the counter and is used when enumerating performance counter information on the server.

```
typedef struct _PERF_COUNTER_REG_INFO {
  unsigned long CounterId;
  unsigned long Type;
  unsigned __int64 Attrib;
  unsigned long DetailLevel;
  long DefaultScale;
  unsigned long BaseCounterId;
  unsigned long PerfTimeId;
  unsigned long PerfFreqId;
  unsigned long MultiId;
  unsigned long AggregateFunc;
  unsigned long Reserved;
} PERF_COUNTER_REG_INFO,
*PPERF_COUNTER_REG_INFO;
```

**CounterId:** The numeric identifier of the counter. A performance counter's **CounterId** value MUST be unique within its counterset.

**Type:** The type of counter. The client MAY need to perform numeric operations on the value of the counter that is retrieved from the server in order to use it for analysis. Unless explicitly stated as an instantaneous value, the client MAY need to cache the value of the counter to compare it with the value from the next query. The value MUST be one of the following.

Value	Meaning
PERF_COUNTER_COUNTER 0x10410400	The counter data is a 32-bit value that indicates the rate of events being counted per second. To get the rate, the client takes the difference between counter values from two subsequent queries and divides it by the time difference between the two query time stamps. The unit of time is <b>system time</b> . The value is displayed as a rate of counts per second.
PERF_COUNTER_TIMER 0x20410500	The counter data is a 64-bit value that indicates the percentage of time that the server component updating the counter data was active over the sample interval. The client takes the difference in this value between subsequent queries and divides it by the sample interval; it displays this ratio as a percentage.
PERF_COUNTER_QUEUELEN_TYPE 0x00450400	The counter data is a 32-bit value that indicates the average change in the length of a queue over the sample interval. The client takes the difference in this value between subsequent queries and divides it by the sample interval.
PERF_COUNTER_LARGE_QUEUELEN_TYPE 0x00450500	This counter is similar to PERF_COUNTER_QUEUELEN_TYPE, except that the counter data is a 64-bit value.
PERF_COUNTER_100NS_QUEUELEN_TYPE 0x00550500	This counter is similar to PERF_COUNTER_LARGE_QUEUELEN_TYPE, except that the client assumes its clock is updated at a frequency of 100 nanoseconds for this calculation.
PERF_COUNTER_OBJ_TIME_QUEUELEN_TYPE 0x00650500	The counter data is a 32-bit value that indicates the average change in the length of a queue over the sample interval. The client takes the difference in this value between subsequent queries and divides it by the time difference that the server provides through the <b>PerfTimeId</b> counter, which contains the time stamp, and the PerfFreqId counter, which contains the frequency at which the server updates the time.
PERF_COUNTER_BULK_COUNT 0x10410500	This counter is similar to PERF_COUNTER_COUNTER, except that the counter data is a 64-bit value.
PERF_COUNTER_TEXT 0X00000B00	This counter is not a numeric counter, but rather Unicode text. The value is displayed as text.

Value	Meaning
PERF_COUNTER_RAWCOUNT 0x00010000	The counter data is an instantaneous 32-bit value and is not divided by a sample interval to calculate the average.
PERF_COUNTER_LARGE_RAWCOUNT 0x00010100	This counter is similar to PERF_COUNTER_RAWCOUNT, except that the counter data is a 64-bit value.
PERF_COUNTER_RAWCOUNT_HEX 0x000000000	The counter data is an instantaneous 32-bit value and is not divided by a sample interval to calculate the average. The value is displayed as a hexadecimal number.
PERF_COUNTER_LARGE_RAWCOUNT_HEX 0x00000100	This counter is similar to PERF_COUNTER_RAWCOUNT_HEX, except that the counter data is a 64-bit value.
PERF_SAMPLE_FRACTION 0x20C20400	The counter data is a 32-bit value that is used with another counter to calculate a ratio that is displayed as a percentage. The client takes the difference between this counter data value and divides it by the difference between the data value queries of the BaseCounterId counter.
PERF_SAMPLE_COUNTER 0x00410400	The 32-bit counter data is similar to the PERF_COUNTER_COUNTER, except that the system performance time is used to calculate the sample interval instead of the system time.
PERF_COUNTER_TIMER_INV 0x21410500	The 64-bit counter data is generally used to show inactive time. The client takes the difference in the counter data between two queries and then divides that by the sample interval, which is calculated by using the system performance time. This ratio is then subtracted from 1 and displayed as a percentage.
PERF_ELAPSED_TIME 0x30240500	The 64-bit counter data contains a time value from which the value of the <b>PerfTimeId</b> counter is subtracted. This difference is then divided by the value of the PerfFreqId counter, which contains the frequency at which the server updates the time.
PERF_SAMPLE_BASE 0x40030401	The 32-bit counter data is used as the BaseCounterId for calculations that involve PERF_SAMPLE_FRACTION and MUST be greater than 0.
PERF_AVERAGE_TIMER 0x30020400	The 32-bit counter data is generally used to indicate the average time for an operation. The client takes the difference in the counter data between subsequent queries and divides that by the frequency of the system clock. It then divides this value by the value of the difference between subsequent queries of the BaseCounterId counter, which would contain the number of operations.

Value	Meaning
PERF_AVERAGE_BASE 0x40030402	The 32-bit counter data is used as the BaseCounterId counter in calculations that involve PERF_AVERAGE_TIMER or PERF_AVERAGE_BULK.
PERF_AVERAGE_BULK 0x40020500	The 64-bit counter data is generally used to show an average metric, such as bytes, for an operation. The client takes the difference in this value between subsequent queries and divides that value by the difference in the value of the BaseCounterId counter.
PERF_OBJ_TIME_TIMER 0x20610500	The 64-bit counter data is used as a server-specific timer. The client takes the difference in the counter data between subsequent queries and then divides that by the difference in time. The time difference is calculated by taking the difference of the <b>PerfTimeId</b> counter between subsequent queries and dividing it by the value of the PerfFreqId counter.
PERF_PRECISION_100NS_TIMER 0x20570500	The 64-bit counter data is used as a precise elapsed timer. The client takes the difference in the counter data between subsequent queries and then divides that by the value of the difference in the BaseCounterId counter; the BaseCounterId counter represents a clock time that should be updated at a frequency of 100 nanoseconds.
PERF_PRECISION_SYSTEM_TIMER 0x20470500	The 64-bit counter data is used as an elapsed timer. The client takes the difference in the counter data from subsequent queries and divides it by the difference in the counter data of the BaseCounterId counter, which serves as a timestamp counter. The client assumes the frequency of the clock is the same as the system performance timer.
PERF_PRECISION_OBJECT_TIMER 0x20670500	The 64-bit counter data is used as a precise elapsed timer. The client takes the difference in the counter data between subsequent queries and divides that by the value of the difference in time. This difference is calculated by taking the difference between subsequent queries of the <b>PerfTimeId</b> counter and dividing it by the frequency, which is the value of the PerfFreqId counter.
PERF_100NSEC_TIMER 0x20510500	The 64-bit counter data is used to indicate the ratio of active time over elapsed time. The client takes the difference in the counter data between subsequent queries and then divides that by the sample interval; the frequency of the client clock is assumed to be 100 nanoseconds. The value is displayed as a percentage.
PERF_100NSEC_TIMER_INV 0x21510500	The 64-bit counter data is the inverse of the PERF_100NSEC_TIMER; it shows the ratio of inactive time over elapsed time. The client takes

Value	Meaning
	the difference in this counter value between subsequent queries and then divides it by the sample interval; this result is subtracted from 1 and then displayed as a percentage. The frequency of the client clock in this calculation is assumed to be 100 nanoseconds.
PERF_COUNTER_MULTI_TIMER 0x22410500	The 64-bit counter data is used to indicate the average ratio of active time over elapsed time; it is used when there are multiple instances, such as disks that are being monitored. The client takes the difference in the counter data between subsequent queries and divides it by the sample interval. The client uses the frequency of the system performance time to calculate elapsed time. This ratio is then divided by the value of the MultiId counter and is displayed as a percentage.
PERF_COUNTER_MULTI_TIMER_INV 0x23410500	The 64-bit counter data is the inverse of the PERF_COUNTER_MULTI_TIMER. The client takes the difference in the counter data between subsequent queries and divides it by the sample interval. The client uses the frequency of the system performance time. This value is then subtracted from the value of the MultiId counter and is displayed as a percentage.
PERF_100NSEC_MULTI_TIMER 0x22510500	The 64-bit counter data is used to indicate the average ratio of active time over elapsed time; it is used when there are multiple instances, such as disks that are being monitored. The client takes the difference in the counter data between subsequent queries and divides it by the sample interval. The client uses the frequency of 100 nanoseconds to calculate elapsed time. This ratio is then divided by the value of the MultiId counter and is displayed as a percentage.
PERF_100NSEC_MULTI_TIMER_INV 0x23510500	The 64-bit counter data is the inverse of the PERF_100NSEC_MULTI_TIMER. The client takes the difference in the counter data between subsequent queries and then divides it by the sample interval; the client uses the frequency of 100 nanoseconds to calculate elapsed time. This value is then subtracted from the value of the MultiId counter; it is displayed as a percentage.
PERF_RAW_FRACTION 0x20020400	The 32-bit counter data is used to show a ratio between two values. The client takes the counter data and divides it by the value of the BaseCounterId counter; it displays this ratio as a percentage.
PERF_RAW_BASE 0x40030403	The 32-bit counter data is used by the client in calculations involving the PERF_RAW_FRACTION counter. The client SHOULD NOT display this counter.

Value	Meaning								
PERF_LARGE_RAW_FRACTION 0x20020500	The counter data is similar to PERF_RAW_FRACTION, except that it is a 64-bit value.								
PERF_LARGE_RAW_BASE 0x40030500	The 64-bit counter data is used by the client in calculations that involve PERF_LARGE_RAW_FRACTION, PERF_PRECISION_SYSTEM_TIMER, and PERF_PRECISION_100NS_TIMER counters.								

**Attrib:** The counter attributes describe certain properties that can be combined in certain cases. The value MUST be one or more of the following.

Value	Meaning
0x00000000000000001	Reference. The query on the server MUST dereference the counter to obtain the value. $\leq 2 >$
0x000000000000000000000000000000000000	No display. Instructs the client consumer querying for performance counter data not to display the counter value.
0x00000000000000004	No group separator. Instructs the client consumer querying performance counter data to display the counter values as a single number without commas between digits.
0x00000000000000008	Display as real. Instructs the client consumer querying performance counter to display the counter value as a real number.
0x0000000000000010	Display as hexadecimal. Instructs the client consumer querying performance counter to display the counter value as a hexadecimal number.

Note that only certain combinations of the preceding possible values are allowed.

- The "Reference" value (0x000000000000001) can be specified with any other value.
- The "No display" value (0x0000000000000000) MUST NOT be specified with the "No group separator", "Display as real" or "Display as hex" values.

**DetailLevel:** The detail level of the counter. The value MUST be one of the following.

Value	Meaning
0x00000064	Novice level. Designed to be accessed by casual users who do not have detailed system knowledge.
0x000000C8	Advanced level. Designed to be accessed by IT administrators who may be monitoring multiple machines.

**DefaultScale:** Indicates the amount by which the counter value is scaled. Valid values are from 0xFFFFFFF6 to 0x0000000A (-10 to 10 decimal). For example, if the value of the counter is

0x0000000A (10 decimal) and the default scale is 0x00000002 (2 decimal), the counter value that is calculated by the client MUST be 0x000003E8 (1000 decimal).

**BaseCounterId:** The **CounterId** of another counter in the counterset whose value is used by the client in calculating this counter's value. The type of calculation depends of the type of the performance counter.

For example, the difference in the value between queries of a counter are divided by the difference in the value between queries of the counter whose **CounterId** is BaseCounterId.

The following counter types require a **BaseCounterId**.

Counter type	Base counter type
PERF_AVERAGE_TIMER	PERF_AVERAGE_BASE
PERF_AVERAGE_BULK	PERF_AVERAGE_BASE
PERF_LARGE_RAW_FRACTION	PERF_LARGE_RAW_BASE
PERF_PRECISION_SYSTEM_TIMER	PERF_LARGE_RAW_BASE
PERF_PRECISION_100NS_TIMER	PERF_LARGE_RAW_BASE
PERF_RAW_FRACTION	PERF_RAW_BASE
PERF_SAMPLE_FRACTION	PERF_SAMPLE_BASE

**PerfTimeId:** The **CounterId** of another counter in the counterset whose time value is used to calculate the value of this counter.

In certain cases, such as when calculating rate, it is necessary to gather a time value and take the difference between subsequent queries of this time value to calculate elapsed time on the client. **PerfTimeId** specifies the **CounterId** of the counter, which MUST be of type PERF\_COUNTER\_LARGE\_RAWCOUNT, in the counterset that will contain the time value that is used to calculate the rate of this counter. The following counter types require a **PerfTimeId** (for more information, see [MSFT-COUNTERTYPES]):

- PERF COUNTER OBJ TIME QUEUELEN TYPE
- PERF\_ELAPSED\_TIME
- PERF\_OBJ\_TIME\_TIMER
- PERF PRECISION OBJECT TIMER

**PerfFreqId:** The **CounterId** of another counter in the counterset whose frequency value is used to calculate the value of this counter.

In certain cases, such as when rate is calculated, it is necessary to gather a time value and take the difference between subsequent queries of this time value. The time value is then divided by the frequency at which time is updated to calculate the elapsed time, in seconds, on the client. **PerfFreqId** specifies the **CounterId** of the counter, which MUST be of type PERF\_COUNTER\_LARGE\_RAWCOUNT, in the counterset whose value will contain the frequency at which time is updated to calculate the rate of this counter. The following counter types require a **PerfFreqId** (for more information, see [MSFT-COUNTERTYPES]):

PERF\_COUNTER\_OBJ\_TIME\_QUEUELEN\_TYPE

- PERF\_ELAPSED\_TIME
- PERF\_OBJ\_TIME\_TIMER
- PERF\_PRECISION\_OBJECT\_TIMER

**MultiId:** The **CounterId** of another counter within the current counterset that is used to calculate the value of this counter.

In certain cases, such as when rate counters are scaled, it is necessary to divide the difference in this counter value between queries by an additional value on the client. The **CounterId** of the counter is specified by **MultiId**. It MUST be of type PERF\_COUNTER\_RAWCOUNT in the counterset that is used as a divisor to this counter value. The following counter types require a **MultiId** (for more information, see [MSFT-COUNTERTYPES]):

- PERF\_COUNTER\_MULTI\_TIMER
- PERF 100NSEC MULTI TIMER
- PERF\_100NSEC\_MULTI\_TIMER\_INV
- PERF\_COUNTER\_MULTI\_TIMER\_INV

**AggregateFunc:** The aggregation function to be performed by the client on the counter if the counterset to which the counter belongs is of type Global Aggregate, Multiple Instance Aggregate, or Global Aggregate History. The client specifies across which counter instances the aggregation are performed if the counterset type is Multiple Instance Aggregate; otherwise, the client MUST aggregate values across all instances of the counterset. One of the following values MUST be specified.

Value	Meaning
0x00000000	Undefined.
0x00000001	Total. The sum of the values of the returned counter instances.
0x00000002	Average. The average of the values of the returned counter instances.
0x00000003	Minimum. The minimum value of the returned counter instance values.
0x00000004	Maximum. The maximum value of the returned counter instance values.

**Reserved:** This is a reserved field. It MUST be set to 0, and MUST be ignored on receipt.

#### 2.2.4.3 \_STRING\_BUFFER\_HEADER

The **\_STRING\_BUFFER\_HEADER** structure is used at the beginning of a counter string header block that is returned when retrieving the names or description strings of performance counters. For more information, see Figure 2 in section 3.1.4.1.2.

```
typedef struct _STRING_BUFFER_HEADER {
  DWORD dwSize;
  DWORD dwCounters;
} PERF_STRING_BUFFER_HEADER,
  *PPERF STRING BUFFER HEADER;
```

19 / 58

[MS-PCQ] — v20140502 Performance Counter Query Protocol

Copyright © 2014 Microsoft Corporation.

**dwSize:** The total size, in bytes, of the data that is returned.

dwCounters: The total number of counters in the counterset.

#### 2.2.4.4 \_STRING\_COUNTER\_HEADER

The \_STRING\_COUNTER\_HEADER structure is used in a counter string header block.

```
typedef struct _STRING_COUNTER_HEADER {
  DWORD dwCounterId;
  DWORD dwOffset;
} PERF_STRING_COUNTER_HEADER,
  *PPERF_STRING_COUNTER_HEADER;
```

dwCounterId: The CounterId of the performance counter.

**dwOffset:** The offset from the end of the set of \_STRING\_COUNTER\_HEADER structures to which this structure belongs, to its corresponding name or description. For more information, see figure 2 in section <u>3.1.4.1.2</u>.

## 2.2.4.5 \_PERF\_INSTANCE\_HEADER

The **\_PERF\_INSTANCE\_HEADER** structure is used at the beginning of an instance block that is returned when enumerating counterset instances or when returning performance counter data from multiple instances.

```
typedef struct _PERF_INSTANCE_HEADER {
  unsigned long Size;
  unsigned long InstanceId;
} PERF_INSTANCE_HEADER,
*PPERF_INSTANCE_HEADER;
```

**Size:** The total size, in bytes, of the structure and the instance name.

InstanceId: The counterset instance identifier. Each active instance of a counterset can be identified by the combination of its instance name and instance identifier. Two active instances of a counterset SHOULD NOT have the same combination of instance name and instance identifier. <3>

#### 2.2.4.6 \_PERF\_COUNTER\_IDENTIFIER

The **\_PERF\_COUNTER\_IDENTIFIER** structure is used to identify performance counters when adding or removing counters from a query or when enumerating performance counter metadata on the server.

```
typedef struct _PERF_COUNTER_IDENTIFIER {
  GUID CounterSetGuid;
  unsigned long Status;
  unsigned long Size;
```

20 / 58

[MS-PCQ] — v20140502 Performance Counter Query Protocol

Copyright © 2014 Microsoft Corporation.

```
unsigned long CounterId;
unsigned long InstanceId;
unsigned long Index;
unsigned long Reserved;
} PERF_COUNTER_IDENTIFIER,
*PPERF COUNTER IDENTIFIER;
```

CounterSetGuid: The GUID of the counterset.

**Status:** A Win32 error code that indicates whether the operation was successful. Win32 error codes are specified in <a href="MS-ERREF">[MS-ERREF]</a>.

**Size:** The total size, in bytes, of the structure and the instance name. The structure is followed by the instance name, represented as a **Unicode string**.

CounterId: The numeric identifier of the counter.

**InstanceId:** The instance identifier of the counterset.

Index: The position in which the corresponding counter data is returned from a <u>PerflibV2QueryCounterData (section 3.1.4.1.6)</u> method call. For more information, see PerflibV2QueryCounterInfo (section <u>3.1.4.1.5</u>).

**Reserved:** Clients MUST set this field to 0 and MUST ignore this field on receipt.

## 2.2.4.7 \_PERF\_DATA\_HEADER

The **\_PERF\_DATA\_HEADER** structure is used at the beginning of a sequence of counter header blocks that are returned when the client queries the server for performance counter values.

```
typedef struct _PERF_DATA_HEADER {
  unsigned long dwTotalSize;
  unsigned long dwNumCounter;
  unsigned __int64 PerfTimeStamp;
  unsigned __int64 PerfTime100NSec;
  unsigned __int64 PerfFreq;
  SYSTEMTIME SystemTime;
} PERF_DATA_HEADER,
  *PPERF_DATA_HEADER;
```

**dwTotalSize:** The total size, in bytes, of the data.

**dwNumCounter:** The number of counters whose value is retrieved.

PerfTimeStamp: A high-resolution clock.

**PerfTime100NSec:** The number of 100 nanosecond intervals since January 1, 1601, in Coordinated Universal Time (UTC).

**PerfFreq:** The frequency of a high-resolution clock.

**SystemTime:** The time at which data is collected on the provider side. The format of this field is as specified in [MS-DTYP].

## 2.2.4.8 \_PERF\_COUNTER\_HEADER

The \_PERF\_COUNTER\_HEADER structure is used at the beginning of a counter header block.

```
typedef struct _PERF_COUNTER_HEADER {
  unsigned long dwStatus;
  unsigned long dwType;
  unsigned long dwSize;
  unsigned long Reserved;
} PERF_COUNTER_HEADER,
*PPERFCOUNTERHEADER;
```

**dwStatus:** A Win32 error code that indicates whether the operation was successful. Win32 error codes are specified in [MS-ERREF].

**dwType:** The performance counter type. The value MUST be one of the following.

Value	Meaning
PERF_ERROR_RETURN 0x00000000	An error occurred when the performance counter value was queried.
PERF_SINGLE_COUNTER 0x00000001	The query returned a single-instance performance counter value.
PERF_MULTI_COUNTERS 0x00000002	The query returned multiple performance counter values.
PERF_MULTI_INSTANCES 0x00000004	The query returned values from multiple instances of a performance counter.
PERF_COUNTERSET 0x00000006	The query returned the values of all instances of all performance counters that belong to the counterset.

dwSize: The size, in bytes, of the structure and data.

**Reserved:** MUST be set to 0, and MUST be ignored on receipt.

## 2.2.4.9 \_PERF\_COUNTER\_DATA

The **\_PERF\_COUNTER\_DATA** structure is used in the counter header block.

```
typedef struct _PERF_COUNTER_DATA {
  unsigned long dwDataSize;
  unsigned long dwSize;
} PERF_COUNTER_DATA,
  *PPERF COUNTER_DATA;
```

**dwDataSize:** The size, in bytes, of the performance counter data.

dwSize: The size, in bytes, of the structure and performance counter data.

## 2.2.4.10 \_PERF\_MULTI\_INSTANCES

The \_PERF\_MULTI\_INSTANCES structure is used in the counter header block.

```
typedef struct _PERF_MULTI_INSTANCES {
  unsigned long dwTotalSize;
  unsigned long dwInstances;
} PERF_MULTI_INSTANCES,
  *PPERF_MULTI_INSTANCES;
```

dwTotalSize: The size, in bytes, of the header and data.

dwInstances: The number of instances from which data is collected.

## 2.2.4.11 \_PERF\_MULTI\_COUNTERS

The \_PERF\_MULTI\_COUNTERS structure is used in the counter header block.

```
typedef struct _PERF_MULTI_COUNTERS {
  unsigned long dwSize;
  unsigned long dwCounters;
} PERF_MULTI_COUNTERS,
  *PPERF_MULTI_COUNTERS;
```

dwSize: The size, in bytes, of this structure and the array of Performance Counter IDs.

dwCounters: The number of counters.

#### 3 Protocol Details

The client side of the Performance Counter Query Protocol is simply a pass-through. Therefore, no additional timers or other states are required on the client side of the Performance Counter Query Protocol. Calls made by the higher-layer protocol or application are passed directly to the transport, and the results that are returned by the transport are passed directly back to the higher-layer protocol or application.

#### 3.1 Server Details

The server handles client requests for any of the methods, as specified in section 3.1.4, and operates on the performance counters on the server.

#### 3.1.1 Abstract Data Model

This section describes a conceptual model of possible data organization that an implementation maintains to participate in the Performance Counter Query Protocol. The described organization is provided to facilitate the explanation of how the protocol behaves. This document does not mandate that implementations adhere to this model as long as their external behavior is consistent with what is described in this document.

#### 3.1.1.1 Countersets

Performance counters are organized into countersets. Each counterset is a logical grouping of one or more performance counters. A counterset is identified by a GUID and a name.

For example, a Processor counterset may contain performance counters related to the system processor (CPU).

#### 3.1.1.2 Counterset Instances

Depending on the entity that is updating the performance counter value, multiple instances of a counterset may exist. For example, a single-processor machine has only one instance of a counterset that contains processor-related performance counters; however, a dual-processor machine has two instances.

Each instance of a counterset is identified by a numeric ID and name.

## **3.1.1.3** Counters

Each performance counter in a counterset is identified by a numeric ID; a counter can be uniquely identified on the system by using the counterset GUID, counterset instance name or ID, and counter ID. Each performance counter can have a localized name and description, type, and detail level among other metadata fields. Depending on the type of performance counter, it may be necessary to use the value of other performance counters to calculate the value.

#### 3.1.1.4 Providers

Performance counter values are updated by logical entities called providers. The providers are registered within the system, and they create the counterset instances using implementation-specific mechanisms. For each created instance, the system maintains information about the provider that is updating that instance.

## 3.1.1.5 Query handles

Clients can perform two types of query operations on the server by using the Performance Counter Query Protocol: Browse the counterset and performance counter metadata on the server or query the performance counter values from the counterset instances. When a client requests browsing countersets or performance counter metadata (sections  $\underline{3.1.4.1.1}$ ,  $\underline{3.1.4.1.2}$ , and  $\underline{3.1.4.1.3}$ ), the server does not associate any state with these requests, but simply sends to the client the available metadata on the system.

When a client wants to query the server for performance counter values from counterset instances, it uses the Performance Counter Query Protocol to create an RPC\_HQUERY handle on the server. The server maintains a single table of query handles associating client connections to internal server states related to the connection. For each handle, the server keeps a list of performance counter identifiers (for more information about performance counter identifiers see section 2.2.4.6). The client may add or remove performance counter identifiers from the list, as specified in section 3.1.4.1.7.

When the client makes the query operation (see section 3.1.4.1.6), the server retrieves the performance counter values from the system by using system interfaces; the server passes to these interfaces the list of performance counter identifiers associated with the query handle. For each performance counter identifier, the system retrieves the performance counter value from its corresponding provider and returns it to the server. The server accumulates the values and sends the data to the client.

In addition, the client may just enumerate the performance counter metadata about the performance counters it added to the query handle. In that case, the server returns the performance counter information that is associated with the RPC\_HQUERY handle passed from the client (section 3.1.4.1.5).

In certain cases, aggregation operations, such as addition or an average, can be performed by the client after it retrieves the performance counter values from the server. The counterset identifies whether an aggregation operation should be performed, and each performance counter in the counterset specifies a specific aggregation operation.

For example, a performance counter being queried by the client, associated with the RPC\_HQUERY handle, may belong to a counterset of type Multiple Instance Aggregate. The AggregateFunc property of this performance counter, which is a member of the \_PERF\_COUNTER\_REG\_INFO structure, may be set to value 0x00000001. In this case, all instances that the client queries will be returned; the client component of the performance counter infrastructure will use these values to calculate the total sum of the instances of that performance counter, to pass back to the requesting application.

When the client no longer needs to query the server for performance counter values, it closes the RPC\_HQUERY handle; afterward, the server can free any resources that are associated with the handle.

#### **3.1.2 Timers**

No protocol timers are required—other than the internal ones that are used in remote procedure calls to implement resiliency to network outages, as specified in [MS-RPCE].

#### 3.1.3 Initialization

None.

## 3.1.4 Message Processing Events and Sequencing Rules

The Performance Counter Query Protocol MUST indicate to the RPC runtime that it is to perform a strict NDR data consistency check at target level 6.0, as specified in [MS-RPCE] section 3.

The Performance Counter Query Protocol MUST indicate to the RPC runtime that it is to reject a NULL unique or full pointer with a nonzero conformant value, as specified in [MS-RPCE] section 3.

The Performance Counter Query Protocol MUST indicate to the RPC runtime through the **strict\_context\_handle** attribute that it is to reject use of context handles that are created by a method of a different RPC interface than this one, as specified in [MS-RPCE] section 3.

#### 3.1.4.1 PerflibV2 Interface

The PerflibV2 interface is a set of methods that the client can use to enumerate performance counter metadata and query performance counter values on a server. The client can view all the counters that are installed on the system. After the client has decided which performance counters are of interest, it can open a query on the server and add the necessary counters. The client then queries these counters, upon which the server returns the values of the counters that are specified by the client. The client closes the query on the server once it has queried the counters for the necessary duration.

Methods in RPC Opnum Order

Method	Description
PerflibV2EnumerateCounterSet	Allows a client to enumerate the available countersets on a server.  Opnum: 0
PerflibV2QueryCounterSetRegistrationInfo	Allows a client to enumerate metadata about a counterset or performance counter on a server.  Opnum: 1
PerflibV2EnumerateCounterSetInstances	Retrieves all active instances of a counterset on a server.  Opnum: 2
PerflibV2OpenQueryHandle	Opens a handle that is used to add, remove, or collect performance counters from a server.  Opnum: 3
PerflibV2CloseQueryHandle	Closes the handle that is returned from the <b>PerflibV2OpenQueryHandle</b> method.  Opnum: 4
PerflibV2QueryCounterInfo	Returns information on the performance counters. Opnum: 5
PerflibV2QueryCounterData	Retrieves performance counter data. Opnum: 6
PerflibV2ValidateCounters	Adds or removes performance counters from the query. Opnum: 7

These methods MUST not throw exceptions except for those that are thrown by the underlying RPC protocol, as specified in [MS-RPCE].

Many of these methods return data in buffers whose format is not specified in the IDL file. All structures that are returned in the data buffer MUST begin on 8-byte boundaries, and all multibyte data fields are little-endian.

#### 3.1.4.1.1 PerflibV2EnumerateCounterSet (Opnum 0)

The **PerflibV2EnumerateCounterSet** method allows a client to enumerate the available countersets on a server.

```
error_status_t PerflibV2EnumerateCounterSet(
   [in, string] wchar_t* szMachine,
   [in, range(0, 256)] DWORD dwInSize,
   [out] DWORD* pdwOutSize,
   [out] DWORD* pdwRtnSize,
   [out, size_is(dwInSize), length_is(* pdwOutSize)]
        GUID* lpData
);
```

**szMachine:** A Unicode string specifying a server name, which is passed directly to the counter provider. Counter providers may ignore the server name provided by **szMachine**.

dwInSize: The size of the buffer, in number of GUIDs.

**pdwOutSize:** On output, the number of GUIDs that are returned in the array. The server MUST set this value to zero if the value of **dwInSize** is less than the total number of GUIDs on the server.

**pdwRtnSize:** On output, the total number of GUIDs on the server.

**IpData:** The buffer that returns an array of GUIDs.

**Return Values:** This method MUST return zero (ERROR\_SUCCESS) for success; otherwise, it MUST return one of the standard Windows errors, as specified in <a href="MS-ERREF">[MS-ERREF]</a> section 2.2.

Return value/code	Description						
0x00000000 ERROR_SUCCESS	The return value indicates success.						
0x00000005 ERROR_ACCESS_DENIED	The server returns this value to the client if the authentication level of the client is less than RPC_C_AUTHN_LEVEL_PKT_PRIVACY.						
0x00000008 ERROR_NOT_ENOUGH_MEMORY	This return value is used to indicate when the size of the client-provided buffer is not large enough to accommodate all of the GUID values that are being returned by the server.						
0x0000000E ERROR_OUTOFMEMORY	This return value is used to indicate that the server, while attempting to return all of the appropriate GUIDs to the client, could not allocate memory.						

## 3.1.4.1.2 PerflibV2QueryCounterSetRegistrationInfo (Opnum 1)

The **PerflibV2QueryCounterSetRegistrationInfo** method allows a client to enumerate metadata about a counterset or performance counter on a server.

```
error_status_t PerflibV2QueryCounterSetRegistrationInfo(
   [in, string] wchar_t* szMachine,
   [in] GUID* CounterSetGuid,
   [in] DWORD RequestCode,
   [in] DWORD RequestLCID,
   [in, range(0, 134217728)] DWORD dwInSize,
   [out] DWORD* pdwOutSize,
   [out] DWORD* pdwRtnSize,
   [out, size_is(dwInSize), length_is(* pdwOutSize)]
    unsigned char* lpData
);
```

**szMachine:** A Unicode string specifying a server name, which is passed directly to the counter providers. Counter providers may ignore the server name provided by **szMachine**.

**CounterSetGuid:** The GUID of the counterset whose information needs to be retrieved; this can also be the GUID of the counterset to which the performance counters whose information is being queried belong.

**RequestCode:** The type of information on the counterset to retrieve. The value MUST be one of the following.

Value	Meaning
0x0000001	Return information about the counterset.
0x00000002	Return information about a performance counter.
0x0000003	Return the name of the counterset.
0x0000004	Return the description of the counterset.
0x0000005	Return the names of the performance counters.
0x0000006	Return the descriptions of the performance counters.
0×0000007	Return the name of the provider.
0x00000008	Return the GUID of the provider.
0x0000009	Return the English-language name of the counterset.
0x0000000A	Return the English-language names of the performance counters.

**RequestLCID:** When the value of *RequestCode* is 0x00000003, 0x00000004, 0x00000005, or 0x00000006, RequestLCID specifies the locale ID (as specified in [MS-LCID]), or is set to 0 to instruct the server to use its default language.

When the value of RequestCode is 0x00000002, RequestLCID specifies the counter ID.

When the value of RequestCode is 0x00000001, 0x00000007, 0x000000008, 0x00000009, or 0x0000000A, RequestLCID MUST be set to zero and ignored upon receipt. <4>

28 / 58

dwInSize: The size, in bytes, of the buffer.

pdwOutSize: The size, in bytes, of the data in the buffer pointed to by IpData.

**pdwRtnSize:** The necessary size, in bytes, to retrieve all the requested data.

**IpData:** The buffer that returns the requested data.

**Return Values:** This method MUST return zero (ERROR\_SUCCESS) for success; otherwise, it MUST return one of the standard Windows errors, as specified in <a href="MS-ERREF">[MS-ERREF]</a> section 2.2.

Return value/code	Description
0x00000000 ERROR_SUCCESS	The return value indicates success.
0x00000005 ERROR_ACCESS_DENIED	The server returns this value to the client if the authentication level of the client is less than RPC_C_AUTHN_LEVEL_PKT_PRIVACY.
0x00000057 ERROR_INVALID_PARAMETER	This return value indicates that there was a problem with the parameter that was passed by the client to the server. The server MUST return this value when:
	<ul> <li>RequestCode (the RequestCode is not between 0x00000001 and 0x0000000A inclusive).</li> </ul>
0x00001068 ERROR_WMI_GUID_NOT_FOUND	The server returns this value if it does not have a counterset with the same GUID as the one passed by the client through the <b>CounterSetGuid</b> parameter of the method.  The server will also return this value if it cannot find the GUID of the provider to which the counterset belongs.
0x00000008 ERROR_NOT_ENOUGH_MEMORY	The server will return this value to the client if the RequestCode parameter is valid, but the buffer pointed to by IpData is not of sufficient size.
0x0000106A ERROR_WMI_ITEMID_NOT_FOUND	The server returns this error code when the value of RequestCode is 0x02 and a counterset with the GUID provided through the CounterSetGuid parameter exists, but the counter identifier is not found in the counterset.

The data that this method returns depends on the type of information that is requested, as denoted by the *RequestCode* parameter.

- If the value of *RequestCode* is 0x00000003, 0x00000004, 0x00000005, or 0x00000006, and the language specified by **RequestLCID** is not installed on the server, an error MUST be returned.
- If RequestCode = 0x00000001, the server returns information about the counterset. The server MUST return a <u>PERF\_COUNTERSET\_REG\_INFO</u> structure that is followed by a set of <u>PERF\_COUNTER\_REG\_INFO</u> structures. The number of <u>PERF\_COUNTER\_REG\_INFO</u> structures MUST be equal to the **NumCounters** field of the **PERF\_COUNTERSET\_REG\_INFO** structure.

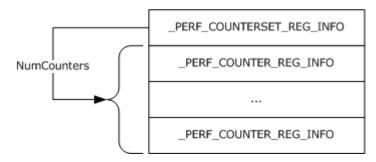


Figure 1: PerflibV2QueryCounterSetRegistrationInfo return if RequestCode = 0x0000001

The following diagram illustrates data size, alignment, and endianness.

00 01 02 03 04 05 06 07 08 09 10 11 12 13 14 15 16 17 18 19 20 21 22 23 24 25 26 2														
<pre>_PERF_COUNTERSET_REG_INFO (row 1, CounterSetGuid)</pre>														
PERF COUNTERSET REG INFO (row 2, CounterSetGuid)														
PERF_COUNTERSET_REG_INFO (row 3, CounterSetGuid)														
PERF_COUNTERSET_REG_INFO (row 4, CounterSetGuid)														
PERF_COUNTERSET_REG_INFO (row 5, CounterSetType)														
PERF_COUNTERSET_REG_INFO (row 6, DetailLevel)														
PERF_COUNTERSET_REG_INFO (row 7, NumCounters)														
PERF COUNTERSET REG INFO (row 8, InstanceType)														
PERF_COUNTER_REG_INFO (row 1, CounterId)														
PERF COUNTER REG INFO (row 2, Type)														
PERF_COUNTER_REG_INFO (row 3, Attrib)														
PERF COUNTER REG INFO (row 4, Attrib)														
PERF_COUNTER_REG_INFO (row 5, DetailLevel)														
PERF COUNTER REG INFO (row 6, DefaultScale)														
PERF_COUNTER_REG_INFO (row 7, BaseCounterId)														
PERF COUNTER REG INFO (row 8, PerfTimeId)														

PERF COUNTER REG INFO (row 9, PerfFreqId)

PERF COUNTER REG INFO (row 10, MultiId)

PERF COUNTER REG INFO (row 11, AggregateFunc)

PERF COUNTER REG INFO (row 12, Reserved)

 If RequestCode = 0x00000002, the server returns information about a performance counter. The server MUST return a \_PERF\_COUNTER\_REG\_INFO structure.

The following diagram illustrates data size, alignment, and endianness.

00	01	02	03	04	05	06	07	08	09	10	11	12	13	14	15	16	17	18	19	20	21	22	23	24	25	26	2
	PERF COUNTER REG INFO (row 1, CounterId)																										
	PERF COUNTER REG INFO (row 2, Type)																										
	PERF COUNTER REG INFO (row 3, Attrib)																										
	PERF COUNTER REG INFO (row 4, Attrib)																										
	PERF COUNTER REG INFO (row 5, DetailLevel)																										
										PE	RF (	cour	NTEF	R RE	G I	NFO	(row	6, <b>C</b>	)efa	ultSo	cale)	)					
									_	PER	F C	OUN'	TER	REC	IN	<u>FO</u> (	row	7, <b>B</b> a	seC	ount	terIc	<b>1</b> )					
										PE	RF	COU	NTE	R R	EG 1	NFC	(rov	v 8,	Perf	Time	eId)						
										_PI	RF	cou	NTE	R R	EG :	INFO	(ro	w 9,	Perf	Frec	ĮΙd)						
											PERF	СО	UNT	ER	REG	INF	<u>o</u> (r	ow 1	0, <b>M</b>	ultiI	(d)						
									۷	PERF	- CO	UNT	ER	REG	IN	<u>o</u> (r	ow 1	1, <b>A</b>	ggre	gate	eFun	ıc)					
										Р	ERF	COL	JNTE	RR	EG	INFO	(ro	w 12	, Re	serv	ed)						

- If RequestCode = 0x00000003, 0x00000004, or 0x00000009, the server returns either the localized name (RequestCode = 0x00000003) or description (RequestCode = 0x00000004). The RequestCode 0x00000009 specifies returning the name as an English-language string. The server MUST return a null-terminated Unicode string.
- If RequestCode = 0x00000005, 0x00000006, or 0x0000000A, the server returns either the localized names (RequestCode = 0x00000005) or descriptions (RequestCode = 0x00000006). The RequestCode 0x0000000A specifies returning the names of the counters as English-language strings. The server MUST return a <a href="String Buffer Header">String Buffer Header</a> structure that is followed by a

set of <u>STRING COUNTER HEADER</u> structures and then a set of null-terminated Unicode strings and MUST be 8-byte aligned. The number of <u>STRING\_COUNTER\_HEADER</u> structures MUST be equal to the **dwCounters** field of the <u>STRING\_BUFFER\_HEADER</u> structure. The offset to the beginning of a string is the size of the <u>STRING\_BUFFER\_HEADER</u> plus the size of the <u>STRING\_COUNTER\_HEADER</u> structures that are multiplied by the number of counters plus the **dwOffset** value of the <u>STRING\_COUNTER\_HEADER</u> structure.

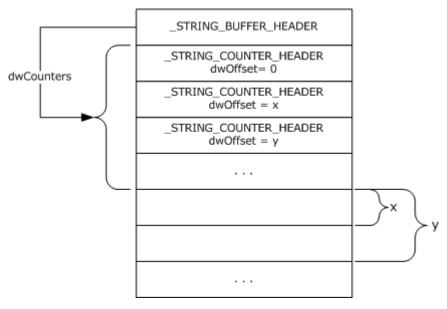
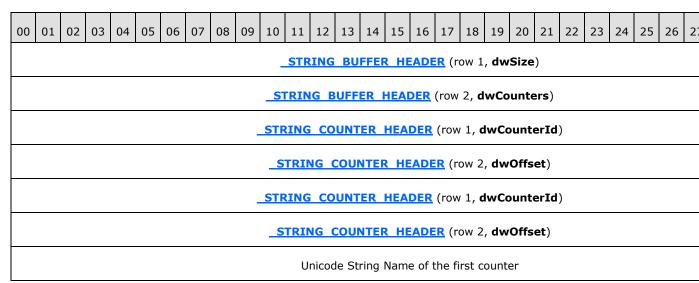


Figure 2: PerflibV2QueryCounterSetRegistrationInfo return if RequestCode = 0x00000005

The following diagram illustrates data size, alignment, and endianness. In this example, the names of two performance counters are returned (STRING\_BUFFER\_HEADER.dwCounters == 2). The name of the first counter is 6 bytes in length, while the name of the second counter is 8 bytes in length.



Name of the First Counter	Unicode String Name of the Second Co
Unicode String Name	of the second counter
Name of the Second Counter	Padding (MUST be uninitialized)

- If RequestCode = 0x00000007, the server returns the name of the performance counter provider. The server MUST return a null-terminated Unicode string.
- If RequestCode = 0x00000008, the server returns the GUID of the performance counter provider.
   The server MUST return a GUID.

## 3.1.4.1.3 PerflibV2EnumerateCounterSetInstances (Opnum 2)

The **PerflibV2EnumerateCounterSetInstances** method retrieves all active instances of the client-specified counterset on the server.

```
error_status_t PerflibV2EnumerateCounterSetInstances(
  [in, string] wchar_t* szMachine,
  [in] GUID* CounterSetGuid,
  [in, range(0, 67108864)] DWORD dwInSize,
  [out] DWORD* pdwOutSize,
  [out] DWORD* pdwRtnSize,
  [out, size_is(dwInSize), length_is(* pdwOutSize)]
    unsigned char* lpData
);
```

**szMachine:** A Unicode string specifying a server name, which is passed directly to the counter providers. Counter providers may ignore the server name provided by **szMachine**.

**CounterSetGuid:** The GUID of the counterset whose instances are to be enumerated.

**dwInSize:** The size, in bytes, of the buffer.

**pdwOutSize:** The total size, in bytes, of the data that is returned and written to the buffer.

pdwRtnSize: The necessary size, in bytes, to retrieve all the requested data.

**IpData:** The buffer that contains the instances information for the counterset.

**Return Values:** This method MUST return zero (ERROR\_SUCCESS) for success; otherwise, it MUST return one of the standard Windows errors, as specified in [MS-ERREF] section 2.2.

Return value/code	Description
0x00000000 ERROR_SUCCESS	The return value indicates success.
0x00000005 ERROR_ACCESS_DENIED	The server returns this value to the client if the authentication level of the client is less than RPC_C_AUTHN_LEVEL_PKT_PRIVACY.
0x00001068 ERROR_WMI_GUID_NOT_FOUND	The server returns this value when it cannot find a counterset with the GUID that was specified by the client

Return value/code	Description
	in the CounterSetGuid parameter.
0x00000008 ERROR_NOT_ENOUGH_MEMORY	The server returns this value to the client when the buffer the client has provided is not large enough to accommodate the instance information.
0x00001069 ERROR_WMI_INSTANCE_NOT_FOUND	The server returns this value to the client when there are no active instances of the counterset whose information can be returned.
0x00001073 ERROR_WMI_INVALID_REGINFO	The server returns this to the client if, for any reason when trying to enumerate counterset instances, the information that the server expected was different than what the applications exposing performance counters returned. For example, the server (through some standard repository), expected information about one instance of a counterset to be returned (because it was specified as a single-instance counterset), but the application actually maintaining the information returned instance information about multiple instances of the counterset.
0x0000000E ERROR_OUTOFMEMORY	The server returns this value to the client if, for any reason as it tries to return the instance information of the specified counterset, it fails to allocate memory.

The server MUST return a data array in which each element is a <a href="PERF\_INSTANCE\_HEADER">PERF\_INSTANCE\_HEADER</a> structure that is followed by a null-terminated Unicode string instance name. The <a href="size">size</a> field of the <a href="perf\_INSTANCE\_HEADER">PERF\_INSTANCE\_HEADER</a> structure plus the space that is occupied by the instance name string; and MUST be an 8-byte multiple.

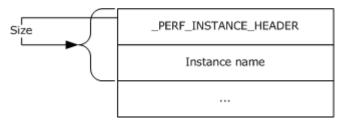


Figure 3: PerflibV2EnumerateCounterSetInstances return

The following diagram illustrates data size, alignment, and endianness. In this example, information about two instances of the counterset is returned by the server. The first instance name is 6 bytes in length, and the second instance name is 8 bytes in length. The two bytes in padding between the end of the first instance name string and the beginning of the next **\_PERF\_INSTANCE\_HEADER** structure MUST be uninitialized and MUST be ignored by the client.

0	0	0 2	0 3	0 4	0 5	0 6	0 7	0 8	0 9	1 0	1	1 2	1 3	1 4	1 5	1	1 7	1 8	1 9	2 0	2	2 2	2 3	2 4	2 5	2 6	2 7	2 8	2	3	3
	PERF INSTANCE HEADER (row 1, Size)																														
	PERF INSTANCE HEADER (row 2, InstanceId)																														

34 / 58

[MS-PCQ] — v20140502 Performance Counter Query Protocol

Copyright © 2014 Microsoft Corporation.

Unicode string for First Instance Name (row 1)								
First Instance Name (row 2) Padding (MUST be uninitialized)								
PERF INSTANCE I	PERF INSTANCE HEADER (row 1, Size)							
PERF INSTANCE HEADER (row 2, InstanceId)								
Unicode string for Second Instance Name (row 1)								
Second Instance Name (row 2)								

## 3.1.4.1.4 PerflibV2OpenQueryHandle (Opnum 3)

The **PerflibV2OpenQueryHandle** method returns a handle to the client that the client then uses to add, remove, and collect performance counters from the server.

```
error_status_t PerflibV2OpenQueryHandle(
   [in, string] wchar_t* szMachine,
   [out] PRPC_HQUERY phQuery
);
```

**szMachine:** A Unicode string specifying a server name, which is passed directly to the counter providers. Counter providers may ignore the server name provided by **szMachine**.

**phQuery:** A handle used by other methods to add, remove, and collect performance counters.

**Return Values:** This method MUST return zero (ERROR\_SUCCESS) for success; otherwise, it MUST return one of the standard Windows errors, as specified in [MS-ERREF] section 2.2.

Return value/code	Description
0x00000000 ERROR_SUCCESS	The return value indicates success.
0x00000005 ERROR_ACCESS_DENIED	The server returns this value to the client if the authentication level of the client is less than RPC_C_AUTHN_LEVEL_PKT_PRIVACY.
0x0000000E ERROR_OUTOFMEMORY	The server returns this value to the client if for any reason memory allocation fails as it tries to allocate memory to begin storing state about the client request.
0x000005AA ERROR_NO_SYSTEM_RESOURCES	The server returns this value if it cannot allocate other system resource to process the client request. This is not specifically memory about the client request or handle.

## 3.1.4.1.5 PerflibV2QueryCounterInfo (Opnum 5)

The **PerflibV2QueryCounterInfo** method returns information on the performance counters that belong to the performance counter query associated with the **RPC\_HQUERY**; these performance counters are associated with **RPC\_HQUERY** by calling the **PerflibV2ValidateCounters** method.

35 / 58

[MS-PCQ] — v20140502 Performance Counter Query Protocol

Copyright © 2014 Microsoft Corporation.

The server MUST return performance counter metadata information, stored in a PERF COUNTER IDENTIFIER structure for each performance counter, for the performance counters that are associated with the RPC\_HQUERY handle.

```
error_status_t PerflibV2QueryCounterInfo(
  [in] RPC_HQUERY hQuery,
  [in, range(0, 67108864)] DWORD dwInSize,
  [out] DWORD* pdwOutSize,
  [out] DWORD* pdwRtnSize,
  [out, size_is(dwInSize), length_is(*pdwOutSize)]
    unsigned char* lpData
);
```

**hQuery:** The handle returned by the <u>PerflibV2OpenQueryHandle</u> method; an exception is thrown or an error is returned by RPC if the handle did not originate from the **PerflibV2OpenQueryHandle** method.

**dwInSize:** The size, in bytes, of the buffer.

**pdwOutSize:** The size, in bytes, of the data that is written to the buffer.

**pdwRtnSize:** The necessary size, in bytes, to retrieve all the requested data.

**IpData:** The buffer that contains the requested counter information.

**Return Values:** This method MUST return zero (ERROR\_SUCCESS) for success; otherwise, it MUST return one of the standard Windows errors, as specified in <a href="MS-ERREF">[MS-ERREF]</a> section 2.2.

Return value/code	Description
0x00000000 ERROR_SUCCESS	The return value indicates success.
0x00000005 ERROR_ACCESS_DENIED	The server returns this value to the client if the authentication level of the client is less than RPC_C_AUTHN_LEVEL_PKT_PRIVACY.
0x00000008 ERROR_NOT_ENOUGH_MEMORY	The server will return this value if the buffer pointed to by <b>IpData</b> is not of sufficient size to return the requested information back to the client.

The server MUST return a data array in which each element is a **\_PERF\_COUNTER\_IDENTIFIER** structure that is followed by a null-terminated Unicode string instance name. The **index** field of the <code>\_PERF\_COUNTER\_IDENTIFIER</code> structure MUST indicate the position of the corresponding <code>\_PERF\_COUNTER\_HEADER</code> block in the array of returned <code>\_PERF\_COUNTER\_HEADER</code> blocks by subsequent PerflibV2QueryCounterData method calls associated with the RPC\_HQUERY handle.

The **status** field of the **\_PERF\_COUNTER\_IDENTIFIER** structure SHOULD be set to a Win32 error code by the server and MUST be ignored by the client. The size field of the **\_PERF\_COUNTER\_IDENTIFIER** structure MUST be an 8-byte multiple.




Figure 4: PerflibV2QueryCounterInfo return

The following diagram illustrates data size, alignment, and endianness. In this example, information about two counters is returned by the server. The first instance name is 6 bytes in length, and the second instance name is 8 bytes in length. The two bytes in padding between the end of the first instance name string and the beginning of the next **\_PERF\_COUNTER\_IDENTIFIER** structure MUST be set to 0 by the server and MUST be ignored by the client.

0	0	0 2	0	0 4	0 5	0	0 7		0 1	1 1						1 7	1 8	1 9	2	2	2 2		2 2	2 2		2 9	3	3
	PERF COUNTER IDENTIFIER (row 1, CounterSetGuid)																											
								PERF	СО	UNT	ER	DE	NT.	IFI	<u>R</u>	(ro	w 2	, C	oun	ter	Set	Guid	)					
							_	PERF	СО	UNT	ER	DE	NT.	IFI	R	(ro	w 3	, C	oun	ter	Set	Guid	)					
								PERF	СО	UN1	ER	DE	NT.	IFI	R	(ro	w 4	, C	oun	ter	Set	Guid	)					
									PERI	: C	DUNT	ER	IC	<u>DEN</u>	TIF	ΙE	<u>R</u> (ı	row	5, \$	Sta	tus	)						
								_	PEF	RF (	OUN	TEF	R I	DE	LT!	[FI	<u>ER</u>	(ro	w 6,	Siz	ze)							
								PE	RF	COL	INTE	R I	DE	NTI	FI	<u>ER</u>	(ro	w 7	, Co	unt	terl	( <b>d</b> )						
								PE	RF (	COU	NTE	I	DEI	NTI	FIE	<u>R</u> (	(rov	v 8,	Ins	star	nce	[d)						
								_	PER	= C	OUN.	ER	II	DEN	TI	FIE	<b>R</b> (	row	9, :	Ind	lex)							
								PE	RF	COU	NTE	R I	DE	NTI	FII	<u>ER</u>	(rov	w 10	0, <b>R</b>	ese	erve	ed)						
									U	nico	de st	ing	of	Inst	and	ce N	Nam	ne (	row	1)								
				I	nsta	ance	e Na	ime (	row	2)									Pad	ldin	g (N	1UST	be	set t	:0 0)			
	PERF COUNTER IDENTIFIER (row 1, CounterSetGuid)																											
	PERF COUNTER IDENTIFIER (row 2, CounterSetGuid)																											
	PERF COUNTER IDENTIFIER (row 3, CounterSetGuid)																											

PERF COUNTER IDENTIFIER (row 4, CounterSetGuid)

PERF COUNTER IDENTIFIER (row 5, Status)

PERF COUNTER IDENTIFIER (row 6, Size)

PERF COUNTER IDENTIFIER (row 7, CounterId)

PERF COUNTER IDENTIFIER (row 8, InstanceId)

PERF COUNTER IDENTIFIER (row 9, Index)

PERF COUNTER IDENTIFIER (row 10, Reserved)

Unicode string of Instance Name (row 1)

Instance Name (row 2)

#### 3.1.4.1.6 PerflibV2QueryCounterData (Opnum 6)

The **PerflibV2QueryCounterData** method retrieves data for the performance counters associated with the query. Performance counters can be added or removed from queries by calling **PerflibV2ValidateCounters**.

```
error_status_t PerflibV2QueryCounterData(
  [in] RPC_HQUERY hQuery,
  [in, range(0, 1073741824)] DWORD dwInSize,
  [out] DWORD* pdwOutSize,
  [out] DWORD* pdwRtnSize,
  [out, size_is(dwInSize), length_is(* pdwOutSize)]
    unsigned char* lpData
);
```

**hQuery:** The handle returned by the <u>PerflibV2OpenQueryHandle</u> method; an exception is thrown or an error is returned by RPC if the handle did not originate from the **PerflibV2OpenQueryHandle** method.

dwInSize: The size, in bytes, of the buffer.

**pdwOutSize:** The size, in bytes, of the data that is returned and written to the buffer.

**pdwRtnSize:** The necessary size, in bytes, to retrieve all the requested data.

**IpData:** The buffer that contains the requested counter information.

**Return Values:** This method MUST return zero (ERROR\_SUCCESS) for success; otherwise, it MUST return one of the standard Windows error codes, as specified in <a href="MS-ERREF">[MS-ERREF]</a> section 2.2.

Return value/code	Description
0x00000000 ERROR_SUCCESS	The return value indicates success.
0x00000005 ERROR_ACCESS_DENIED	The server returns this value to the client if the authentication level of the client is less than RPC_C_AUTHN_LEVEL_PKT_PRIVACY.
0x00000008 ERROR_NOT_ENOUGH_MEMORY	The server will return this value to the client if the size of the buffer pointed to by IpData is not of sufficient size to return the performance counter values to the client.

The server MUST return a <u>PERF\_DATA\_HEADER</u> structure that is followed by a set of <u>PERF\_COUNTER\_HEADER</u> blocks. The format of the <u>PERF\_COUNTER\_HEADER</u> block MUST be determined by the **dwType** field of the <u>PERF\_COUNTER\_HEADER</u> structure.

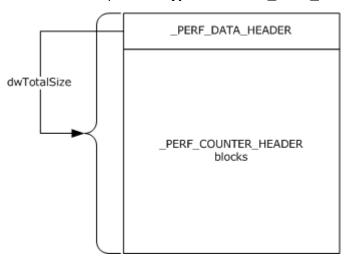


Figure 5: PerflibV2QueryCounterData return

0	0	0 2	0 3	0 4	0 5	0 6	0 7	0 8	0 9	1 0	1	1 2	1 3	1 4	1 5	1 6	1 7	1 8	1 9	2	2	2 2	2 3	2 4	2 5	2 6	2 7	2 8	2 9	3	3
									_ <u>P</u>	ER	F D	AT	A I	IEA	DEI	<b>₹</b> (r	ow	1, <b>c</b>	lwT	ota	lSiz	ze)									
								_	PE	RF	DA	TA	НЕ	AD	<u>ER</u>	(rov	v 2,	dw	/Nu	mC	our	nter	.)								
								_	PE	RF	DA	TA	НЕ	AD	<u>ER</u>	(rov	и 3,	Ре	rfTi	ime	Sta	mp	)								
								_	PE	RF	DA	TA	НЕ	AD	<u>ER</u>	(rov	v 4,	Ре	rfTi	ime	Sta	mp	)								
									PER	F [	DAT	Ά	HE/	DE	<b>R</b> (r	оw	5, I	Per	fTin	ne1	00	NSe	ec)								
									PER	F [	DAT	Ά	HE/	DE	<b>R</b> (1	оw	6, I	Per	fTin	ne1	00	NSe	ec)								

PERF DATA HEADER (row 7, PerfFreq)
PERF DATA HEADER (row 8, PerfFreq)
PERF DATA HEADER (row 9, SystemTime)
PERF DATA HEADER (row 10, SystemTime)
PERF DATA HEADER (row 11, SystemTime)
PERF DATA HEADER (row 12, SystemTime)
PERF DATA HEADER (row 13, SystemTime)
PERF DATA HEADER (row 14, SystemTime)
PERF DATA HEADER (row 15, SystemTime)
PERF DATA HEADER (row 16, SystemTime)
PERF COUNTER HEADER blocks

- If dwType = PERF\_ERROR\_RETURN (0x00000000), the \_PERF\_COUNTER\_HEADER block MUST contain one \_PERF\_COUNTER\_HEADER structure, and the dwStatus field of the structure indicates the error by using a Win32 error code. Win32 error codes are specified in [MS-ERREF].
- If dwType = PERF\_SINGLE\_COUNTER (0x00000001), the \_PERF\_COUNTER\_HEADER block MUST contain a \_PERF\_COUNTER\_HEADER structure that is followed by a \_PERF\_COUNTER\_DATA structure and then followed by the counter value.

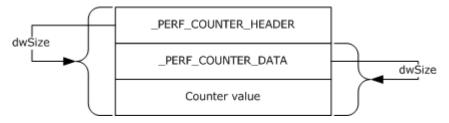
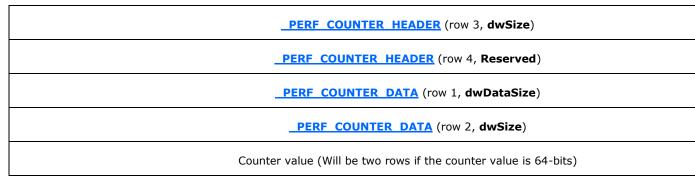


Figure 6: PerflibV2QueryCounterData return if dwType = PERF\_SINGLE\_COUNTER

The following diagram illustrates data size, alignment, and endianness.



40 / 58



If dwType = PERF MULTI COUNTERS (0x00000002), the \_PERF\_COUNTER\_HEADER block MUST contain a \_PERF\_COUNTER\_HEADER structure that is followed by a \_PERF\_MULTI\_COUNTERS structure, followed by an array of performance counter IDs, followed by a sequence of \_PERF\_COUNTER\_DATA blocks. Each \_PERF\_COUNTER\_DATA block MUST contain a \_PERF\_COUNTER\_DATA structure that is followed by the performance counter value. The order of the elements in the array of counter IDs MUST be the same as the order of the corresponding performance counter values. The number of \_PERF\_COUNTER\_DATA structures and the length of the performance counter ID array MUST be equal to the dwCounters field of the \_PERF\_MULTI\_COUNTERS structure.

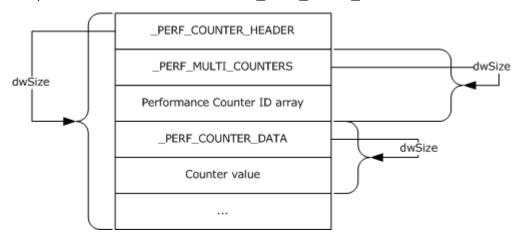
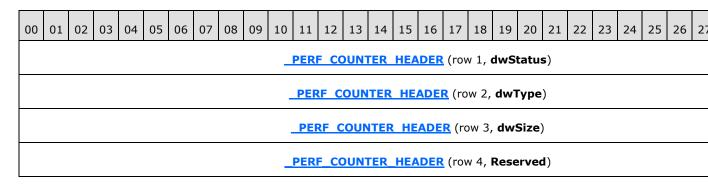


Figure 7: PerflibV2QueryCounterData return if dwType = \_PERF\_MULTI\_COUNTERS



# PERF MULTI COUNTERS (row 1, dwSize) PERF MULTI COUNTERS (row 2, dwCounters) Counter ID array (Each element is one row, number of rows depends on number of counters) PERF COUNTER DATA (row 1, dwDataSize)

PERF COUNTER DATA (row 2, dwSize)

Counter value (Will be two rows if the counter value is 64-bits)

If dwType = \_PERF\_MULTI\_INSTANCES (0x00000004), the \_PERF\_COUNTER\_HEADER block MUST contain a \_PERF\_COUNTER\_HEADER structure that is followed by a \_PERF\_MULTI\_INSTANCES structure and then followed by a sequence of \_PERF\_INSTANCE HEADER blocks. Each \_PERF\_INSTANCE\_HEADER block MUST contain a \_PERF\_INSTANCE\_HEADER structure that is followed by a \_PERF\_COUNTER\_DATA structure and then followed by the performance counter value. The number of \_PERF\_INSTANCE\_HEADER blocks MUST be equal to the dwInstances field of the \_PERF\_MULTI\_INSTANCES structure.

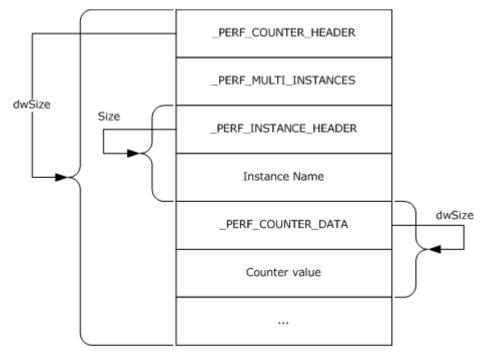


Figure 8: PerflibV2QueryCounterData return if dwType = \_PERF\_MULTI\_INSTANCES

00	01	02	03	04	05	06	07	08	09	10	11	12	13	14	15	16	17	18	19	20	21	22	23	24	25	26	27
										_	PERI	F CC	DUNT	ΓER	HE/	ADER	(rov	v 1, d	dwS	tatus	s)						
										-	PER	RF C	OUN	TER	НЕ	ADE	R (ro	w 2,	dw1	Гуре	)						
											PE	RF C	OUN	ITER	Н	ADE	R (ro	w 3,	dws	Size)	)						
										Ŀ	PERF	CO	UNT	ER	HEA	DER	(row	4, R	lese	rved	, )						
										_ <u>P</u>	ERF	MUI	TI	INS	ΓAN	CES (	(row	1, <b>d</b> v	wTot	talSi	ze)						
										PE	RF	MUL	TI I	INST	ANG	CES (	row	2, <b>dv</b>	vIns	tanc	es)						
											PE	RF	INS	TAN	CE	HEAD	DER	(row	1, <b>S</b> i	ize)							
										_ <u>P</u>	ERF	INS	TAN	ICE	HEA	DER	(row	2, <b>I</b>	nsta	nce	Id)						
											Uı	nicoc	le str	ing c	of In	stanc	e Na	me (	row	1)							
					In	stand	e Na	ıme (	row	2)											Padd	ling (	(MUS	ST be	set t	to 0)	
										_	PER	F C	OUN'	TER	DA	TA (r	ow 1	, dw	Data	Size	<b>=</b> )						
											PI	ERF	COU	JNTE	R [	DATA	(rov	ı 2, <b>c</b>	lwSi	ze)							
									Cou	nter	valu	e (W	ill be	two	row	s if th	ne co	unte	r valı	ue is	64-b	its)					

If dwType = PERF\_COUNTERSET (0x00000006), the \_PERF\_COUNTER\_HEADER block MUST contain the following, in order: a \_PERF\_COUNTER\_HEADER structure, a \_PERF\_MULTI\_COUNTERS structure, the performance counter ID array, a \_PERF\_MULTI\_INSTANCES structure, and a set of \_PERF\_INSTANCE\_HEADER blocks. Each \_PERF\_INSTANCE\_HEADER block MUST contain a \_PERF\_INSTANCE\_HEADER structure that is followed by a sequence of \_PERF\_COUNTER\_DATA blocks, and each \_PERF\_COUNTER\_DATA block MUST contain a \_PERF\_COUNTER\_DATA structure that is followed by the performance counter value. The number of \_PERF\_COUNTER\_DATA blocks MUST be equal to the dwCounters field of the \_PERF\_MULTI\_COUNTERS structure and the length of the performance counter ID array. The order of the elements in the array of counter IDs MUST be the same as the order of the corresponding performance counter values. The number of \_PERF\_INSTANCE\_HEADER blocks MUST be equal to the dwInstances field of the \_PERF\_MULTI\_INSTANCES structure.

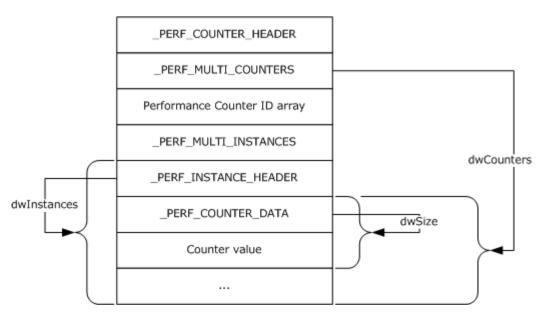


Figure 9: PerflibV2QueryCounterData return if dwType = PERF\_COUNTERSET

00	01	02	03 0	04 05	5 06	07	08	09	10	11	12	13	14	15	16	17	18	19	20	21	22	23	24	25	26 2
									_	PER	F CC	DUN'	TER	HEA	DER	c (rov	v 1, <b>c</b>	dwSt	tatus	s)					
									-	PER	RF_C	OUN	ITER	HE	ADE	R (ro	w 2,	dwT	уре	)					
										PEI	RF C	OUI	NTEF	HE	ADE	R (ro	w 3,	dws	Size	)					
									_	PER	F_CC	DUN'	TER_	HEA	DER	c (rov	v 4, I	Rese	rve	d)					
										PE	RF I	<u> 1UL</u>	TI C	OUN	TER	<u>s</u> (ro	w 1,	dws	Size)	)					
									_ <u>P</u>	ERF	_MU	LTI	COL	JNTE	RS (	(row	2, <b>dv</b>	vCoı	ınte	rs)					
					Coun	iter I	D arr	ay (E	ach	elen	nent	is on	ie roi	w; nu	ımbe	er of r	ows	depe	ends	on n	umbe	er of	coun	iters)	)
									_P	ERF_	<u>MUI</u>	TI	INS	TANG	CES	(row	1, <b>d</b> v	wTot	talSi	ze)					
									PE	RF	MUL	TI.	INS	<u> </u>	ES (	(row	2, <b>dv</b>	vIns	tand	ces)					
										_PE	RF_	INS	TAN	CE_H	IEAL	<u>DER</u>	(row	1, <b>S</b> i	ize)						
									_ <u>P</u>	ERF	INS	TAN	NCE_	HEA	DER	(row	2, <b>I</b>	nsta	nce	Id)					
										PER	F_C	DUN	TER	DAT	<u>A</u> (r	ow 1	, dw	Data	Size	e)					

Counter value (Will be two rows if the counter value is 64-bits)

#### 3.1.4.1.7 PerflibV2ValidateCounters (Opnum 7)

This **PerflibV2ValidateCounters** method either adds or removes performance counters from the query.

```
error_status_t PerflibV2ValidateCounters(
   [in] RPC_HQUERY hQuery,
   [in, range(0, 67108864)] DWORD dwInSize,
   [in, out, size_is(dwInSize)] unsigned char* lpData,
   [in] DWORD dwAdd
);
```

**hQuery:** The handle that is created by the <u>PerflibV2OpenQueryHandle</u> method; an exception is thrown or an error is returned by RPC if the handle did not originate from the **PerflibV2OpenQueryHandle** method.

dwInSize: The size, in bytes, of the buffer.

**IpData:** The buffer that contains the counter information to add to, or remove from, the query. The server will return this buffer after it has attempted to add or remove the specified counters; the **Status** field of each <u>PERF COUNTER IDENTIFIER</u> structure will contain information about whether or not the server was successful.

**dwAdd:** A Boolean value that indicates if counters are being added to, or removed from, the query. If counters are being added, this MUST be set to TRUE; otherwise, it MUST be set to FALSE.

**Return Values:** This method MUST return zero (ERROR\_SUCCESS) for success; otherwise, it MUST return one of the standard Windows error codes, as specified in <a href="MS-ERREF">[MS-ERREF]</a> section 2.2.

Return value/code	Description
0x00000000 ERROR_SUCCESS	The return value indicates success.
0x00000005 ERROR_ACCESS_DENIED	The server returns this value to the client if the authentication level of the client is less than RPC_C_AUTHN_LEVEL_PKT_PRIVACY.
0x00000057 ERROR_INVALID_PARAMETER	The server returns this value to the client for any of the following reasons:
	<ul> <li>dwSize is less than the size of the _PERF_COUNTER_IDENTIFIER structure (this condition would prevent the server from returning information about one counter).</li> </ul>
	<ul> <li>The size of a single _PERF_COUNTER_IDENTIFIER structure that is passed into the buffer by the client is smaller than the</li> </ul>

45 / 58

[MS-PCQ] — v20140502 Performance Counter Query Protocol

Copyright © 2014 Microsoft Corporation.

Return value/code	Description
	expected size of a <b>_PERF_COUNTER_IDENTIFIER</b> structure.
0x0000000E ERROR_OUTOFMEMORY	The server will return this value to the client if, in the process of completing the client's request of adding or removing performance counters from the query, a memory allocation fails.

There are two possible ways that errors can be returned to the client by the server: the first is if the performance counter infrastructure on the server could not successfully add or remove performance counters from the query; the second is if the provider that is exposing the performance counter returns an error, in which case the performance counter infrastructure will simply pass this error back to the client.

When the PerflibV2ValidateCounters method returns, the **Status** field of each **\_PERF\_COUNTER\_IDENTIFIER** sent to the server will have the result of whether or not the server was able to successfully add or remove that particular performance counter from the query that is identified by the handle hQuery.

If the performance counter infrastructure is setting the Status field to an error value, then it MUST be one of the following values.

Return value/code	Description
0x00000000 ERROR_STATUS	The return value indicates success. The counter was either successfully added or removed from the query.
0x00001068 ERROR_WMI_GUID_NOT_FOUND	The server cannot find the GUID that was passed by the client in the CounterSetGuid field of the <b>_PERF_COUNTER_IDENTIFIER</b> structure.
0x0000106A ERROR_WMI_ITEMID_NOT_ FOUND	The server cannot find the counter whose numeric identifier is in the CounterId field of the <b>_PERF_COUNTER_IDENTIFIER</b> structure.
0x00000003 ERROR_PATH_NOT_FOUND	The server cannot find an active instance with the name that was placed after the <b>_PERF_COUNTER_IDENTIFIER</b> structure.
0x000000B7 ERROR_ALREADY_EXISTS	The client tried to add a performance counter that has already been added in a previous call to PerflibV2ValidateCounters.
ERROR_INVALID_PARAMETER 0x00000057	The server will return this value in the Status field of the  _PERF_COUNTER_IDENTIFIER either when the  _PERF_COUNTER_IDENTIFIER is corrupt, or if the server cannot  find the counter to delete from the query that is specified by the  structure.
0x0000000E ERROR_OUTOFMEMORY	The server will return this value to the client if, either in the process of adding or removing a counter from a query, a memory allocation failure occurred.

When this method is called, the buffer MUST contain an array of \_PERF\_COUNTER\_IDENTIFIER blocks that reference the performance counters to add to, or remove from, the query. Each \_PERF\_COUNTER\_IDENTIFIER block MUST contain a \_PERF\_COUNTER\_IDENTIFIER structure; a multiple-instance counter set \_PERF\_COUNTER\_IDENTIFIER structure MUST be followed by a null-terminated Unicode string instance name, while a single-instance counter set

\_PERF\_COUNTER\_IDENTIFIER structure MUST be followed by a string instance name. Setting the **CounterId** field of the **\_PERF\_COUNTER\_IDENTIFIER** structure to 0xFFFFFFFF indicates a wildcard character. Setting the instance name string to "\*" indicates a wildcard character.

When the method returns, the **Status** field of each **\_PERF\_COUNTER\_IDENTIFIER** structure in the array MUST specify if the operation succeeded for the counters that are referenced by that structure.

#### 3.1.4.1.8 PerflibV2CloseQueryHandle (Opnum 4)

The **PerflibV2CloseQueryHandle** method closes the handle that is returned from the **PerflibV2OpenQueryHandle** method.

```
error_status_t PerflibV2CloseQueryHandle(
   [in, out] PRPC_HQUERY phQuery
);
```

**phQuery:** A handle that is created by the **PerflibV2OpenQueryHandle** method. An exception is thrown or an error is returned by RPC if the handle did not originate from the **PerflibV2OpenQueryHandle** method. On method return, *phQuery* MUST be set to NULL.

**Return Values:** This method MUST return zero (ERROR\_SUCCESS) for success; otherwise, it MUST return one of the standard Windows errors, as specified in <a href="MS-ERREF">[MS-ERREF]</a> section 2.2.

Return value/code	Description
0x00000000 ERROR_SUCCESS	The return value indicates success.
0x00000005 ERROR_ACCESS_DENIED	The server returns this value to the client if the authentication level of the client is less than RPC_C_AUTHN_LEVEL_PKT_PRIVACY. The opened handle, <i>phQuery</i> , remains in that state until the client calls <b>PerflibV2CloseQueryHandle</b> with authentication level RPC_C_AUTHN_LEVEL_PKT_PRIVACY.

#### 3.1.5 Timer Events

No timer events are required except for the events that are maintained in the underlying **RPC** transport.

#### 3.1.6 Other Local Events

There are no local events inherently associated with the Performance Counter Query Protocol.

#### 3.2 Client Details

#### 3.2.1 Abstract Data Model

The state information that is required for successful operation of the Performance Counter Query Protocol is primarily stored on the server; other than the handle that is obtained from the <a href="PerflibV2OpenQueryHandle">PerflibV2OpenQueryHandle</a> (section 3.1.4.1.4) method, all information such as the list of performance counters being queried is stored on the server.

47 / 58

[MS-PCQ] — v20140502 Performance Counter Query Protocol

Copyright © 2014 Microsoft Corporation.

If the client simply wants to either enumerate the available countersets or counterset instances on the server, or retrieve information about the counterset or counters that belong to the counterset, it does not need to establish a handle with the server by calling the <code>PerflibV2OpenQueryHandle</code> method. The client can simply call the <code>PerflibV2EnumerateCounterSet</code> (section 3.1.4.1.1), <code>PerflibV2EnumerateCounterSetInstances</code> (section 3.1.4.1.3), or <code>PerflibV2QueryCounterSetRegistrationInfo</code> (section 3.1.4.1.2) methods to retrieve the necessary information from the server.

If the client wants to query for performance counter data, or performance counter metadata associated with a particular query, from the server, then it first creates a handle. The client creates a handle by calling the **PerflibV2OpenQueryHandle**method. The server, upon receiving this call, stores the client machine information it receives from the RPC layer. The server also uses this handle to associate back to the client the performance counter2 that the client adds to the query by calling **PerflibV2ValidateCounters** (section 3.1.4.1.7). The server then returns this handle back to the client. The purpose of the handle is for the server to be able to distinguish between different client performance counter queries; the information that is passed back to the client, in the form of an **RPC HQUERY** (section 2.2.1) handle, only contains the information necessary for the server to distinguish between separate queries. The client does not have knowledge of the contents or structure of the handle. For example, a specific implementation of the Performance Counter Query Protocol MAY return back a 32-bit unsigned numeric identifier as an **RPC\_HQUERY** handle to the client; the client will then use this **RPC\_HQUERY** handle, without explicit knowledge that the representation is a 32-bit unsigned integer, in subsequent communication to the server to query for performance counter data.

When the client has completed its necessary communication with the server, it closes the handle it obtained from the server by calling PerflibV2CloseQueryHandle. This allows the server to free any information it retained with respect to the client's query (such as the list of performance counters that were being queried). The client can also free the memory that is associated with the **RPC\_HQUERY** handle.

#### **3.2.2 Timers**

No protocol timers are required—other than those internal ones that are used in remote procedure calls to implement resiliency to network outages, as specified in <a href="MS-RPCE">[MS-RPCE]</a>.

#### 3.2.3 Initialization

There is no client-side initialization.

#### 3.2.4 Message Processing Events and Sequencing Rules

The Performance Counter Query Protocol MUST indicate to the RPC runtime that it is to perform a strict NDR data consistency check at target level 6.0, as specified in [MS-RPCE] section 3.

The Performance Counter Query Protocol MUST indicate to the RPC runtime that it is to reject a NULL unique or full pointer with a nonzero conformant value, as specified in [MS-RPCE] section 3.

#### 3.2.5 Timer Events

No timer events are required except for the events that are maintained in the underlying RPC transport.

#### 3.2.6 Other Local Events

There are no client-specific local events.

48 / 58

[MS-PCQ] — v20140502 Performance Counter Query Protocol

Copyright © 2014 Microsoft Corporation.

## 4 Protocol Examples

The following example demonstrates the usage of the Performance Counter Query Protocol. The client queries the value of certain performance counters that are organized into one counterset that is found on the server.

### 4.1 Querying for Performance Counter Data

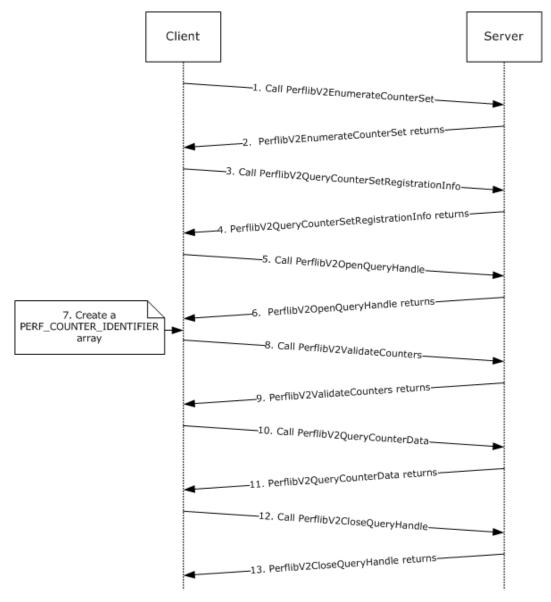


Figure 10: Querying for performance counter data

- 1. The client calls **PerflibV2EnumerateCounterSet** on the server.
- 2. The server returns all the available countersets to the client.

- The client selects a counterset based on GUID and calls
   PerflibV2QueryCounterSetRegistrationInfo
   by using RequestCode = 0x00000001.
- 4. The server returns the counterset information of the counterset that is specified by the GUID in **PerflibV2QueryCounterSetRegistrationInfo**, in addition to information about the performance counters that belong to the counterset.
- 5. To query the performance counter data of certain counters, the client calls <a href="PerflibV2OpenQueryHandle">PerflibV2OpenQueryHandle</a> to open a handle to a query on the server.
- 6. The server returns a handle to a query; the client uses this handle to specify the performance counters whose values should be queried.
- 7. The client, using the information that was returned from **PerflibV2QueryCounterSetRegistrationInfo**, specifies the performance counters from the counterset that should be gueried.
- 8. The client calls **PerflibV2ValidateCounters** with the *dwAdd* parameter set to TRUE to add the counters to the query that is specified by the handle that is returned in step 6.
- 9. The server adds the performance counter information to the query that is specified by the handle and returns.
- 10.The client calls <u>PerflibV2OueryCounterData</u> to retrieve the values of the performance counters that are stored in the query that is specified by the handle.
- 11. The server returns the values of the performance counters in the query that is specified by the handle.
- 12. The client calls **PerflibV2CloseQueryHandle** to close the handle that it obtained in step 6 because it is finished querying the server.
- 13. The server releases all resources that are associated with the query that is specified by the handle and returns.

# **5** Security

The following sections specify security considerations for implementers of the Performance Counter Query Protocol.

## **5.1 Security Considerations for Implementers**

The Performance Counter Query Protocol introduces no security considerations except for those that are applicable to RPC. Specifically, the client MUST use the RPC\_C\_AUTHN\_LEVEL\_PKT\_PRIVACY authentication level.

## **5.2 Index of Security Parameters**

Security parameter	Section
None	N/A

## 6 Appendix A: Full IDL

For ease of implementation, the full IDL is provided below, where "ms-dtyp.idl" is the IDL found in <a href="MS-DTYP1">[MS-DTYP1</a> Appendix A.

```
import "ms-dtyp.idl";
uuid (da5a86c5-12c2-4943-ab30-7f74a813d853),
   pointer default (unique),
    version(1.0)
interface PerflibV2
typedef [context handle] HANDLE RPC HQUERY;
typedef RPC HQUERY * PRPC HQUERY;
error status t
PerflibV2EnumerateCounterSet(
    [ in, string ] wchar t *
                              szMachine,
    [ in, range(0, 256) ] DWORD dwInSize,
   [ out ] DWORD * pdwOutSize, [ out ] DWORD * pdwRtnSize,
    [ out, size_is(dwInSize), length_is(* pdwOutSize) ]
                   GUID * lpData
);
error status t
PerflibV2QueryCounterSetRegistrationInfo(
    [ in, string ] wchar t * szMachine,
    [ in ] GUID * CounterSetGuid,
    [in
                 ] DWORD RequestCode,
    [ in ] DWORD RequestLCID,
    [ in, range(0, 134217728) ] DWORD dwInSize,
    [ out ] DWORD * pdwOutSize, [ out ] DWORD * pdwRtnSize,
    [ out, size is(dwInSize), length is(* pdwOutSize) ] unsigned char *
                            lpData
);
error status t
PerflibV2EnumerateCounterSetInstances(
    [ in, string ] wchar t * szMachine,
    [ in ] GUID * CounterSetGuid,
    [ in, range(0, 67108864) ] DWORD dwInSize,
    [ out ] DWORD * pdwOutSize, [ out ] DWORD * pdwRtnSize,
    [ out, size is(dwInSize), length is(* pdwOutSize) ] unsigned char *
                            lpData
);
error status t
PerflibV2OpenQueryHandle(
   [ in, string ] wchar_t * szMachine,
    [ out ] PRPC HQUERY phQuery
```

52 / 58

[MS-PCQ] — v20140502 Performance Counter Query Protocol

Copyright © 2014 Microsoft Corporation.

```
);
error status t
PerflibV2CloseQueryHandle(
    [ in, out ] PRPC HQUERY phQuery
error_status_t
PerflibV2QueryCounterInfo(
   [ in ] RPC HQUERY hQuery,
    [ in, range(0, 67108864) ] DWORD dwInSize,
   [ out ] DWORD *
                     pdwOutSize,
    [ out ] DWORD *
                     pdwRtnSize,
    [ out, size_is(dwInSize), length_is(* pdwOutSize) ] unsigned char *
                      lpData
);
error_status_t
PerflibV2QueryCounterData(
    [ in ] RPC HQUERY hQuery,
    [ in, range(0, 1073741824) ] DWORD dwInSize,
    [ out ] DWORD * pdwOutSize,
    [ out ] DWORD *
                     pdwRtnSize,
    [ out, size_is(dwInSize), length_is(* pdwOutSize) ] unsigned char *
                      lpData
);
error status t
PerflibV2ValidateCounters(
    [ in ] RPC_HQUERY hQuery,
    [ in, range(0, 67108864) ]
                                DWORD dwInSize,
    [ in, out, size is(dwInSize) ] unsigned char * lpData,
    [ in ] DWORD
                      dwAdd
);
```

## 7 Appendix B: Product Behavior

The information in this specification is applicable to the following Microsoft products or supplemental software. References to product versions include released service packs:

- Windows Vista operating system
- Windows Server 2008 operating system
- Windows 7 operating system
- Windows Server 2008 R2 operating system
- Windows 8 operating system
- Windows Server 2012 operating system
- Windows 8.1 operating system
- Windows Server 2012 R2 operating system

Exceptions, if any, are noted below. If a service pack or Quick Fix Engineering (QFE) number appears with the product version, behavior changed in that service pack or QFE. The new behavior also applies to subsequent service packs of the product unless otherwise specified. If a product edition appears with the product version, behavior is different in that product edition.

Unless otherwise specified, any statement of optional behavior in this specification that is prescribed using the terms SHOULD or SHOULD NOT implies product behavior in accordance with the SHOULD or SHOULD NOT prescription. Unless otherwise specified, the term MAY implies that the product does not follow the prescription.

<1> Section 2.1: A Windows server will impersonate the client; the minimum impersonation level is RPC\_C\_IMP\_LEVEL\_IMPERSONATE. Windows only allows system administrators, members of the Performance Log Users Group, and members of the Performance Monitor Users Group to perform operations that are related to querying performance counter data or metadata. For more information on how an AS allows servers to act on the behalf of clients, see [MSDN-IMPLVL].

<2> Section 2.2.4.2: Windows applications that use the performance counter infrastructure organize the performance counter into countersets. In order to update a performance counter, the application must first create an active instance of that counterset; this in turn will create an active instance of the performance counter that belongs to that counterset. The application can then update that instance of the performance counter with the appropriate values.

On Windows, when an application wants to create an active instance of a counterset, the performance counter infrastructure will allocate memory in the application's process space to store the values of the different performance counters belonging to that instance of the counterset. The application then makes a method call to update a particular performance counter; this function finds the appropriate place in the memory where the counter value for the performance counter being updated resides, and updates that memory with the new value. When a client queries the performance counter value, the performance counter infrastructure simply copies the contents of the memory corresponding to that performance counter instance.

Alternatively, an application may provide a pointer to the performance counter. Thus, when the application creates an instance of the performance counter, the memory space that would normally contain the performance counter value instead contains a pointer to the variable containing the performance counter value. This is done by calling a method that initializes the memory contents of

that performance counter instance to be the address of a variable. Thus, when a client queries for the performance counter, the infrastructure can't simply copy the contents of the memory; it must use that memory as an address to find the actual performance counter value. In order to instruct the infrastructure that the contents of the memory corresponding to a performance counter instance is an address and not the actual performance counter value, the **Attrib** field of the \_PERF\_COUNTER\_REG\_INFO structure that defines the performance counter must be set to Reference (0x0000000000000001).

<3> Section 2.2.4.5: Windows does not enforce that the combination of instance name and instance be unique for a particular counterset.

<a href="<><4> Section 3.1.4.1.2:</a> Windows Vista, Windows Server 2008, Windows 8, Windows Server 2012, Windows 8.1, and Windows Server 2012 R2 incorrectly attempt to load the resources that correspond to *RequestCode* when *RequestCode* equals 0x00000001, 0x00000007, 0x00000008, 0x00000009, or 0x0000000A; if they are unable to do so, Windows returns an error code.

# **8 Change Tracking**

No table of changes is available. The document is either new or has had no changes since its last release.

# 9 Index

A	М
Abatus at data was dal	141
Abstract data model	Massaga processing
client 47	Message processing
server 24	client 48
Applicability 9	server 26
	Messages
С	data types 10
a tilli	structures 11
Capability negotiation 9	transport 10
Change tracking 56	••
Client	N
abstract data model 47	N
initialization 48	Normative references 8
<u>local events</u> 48	
message processing 48	0
sequencing rules 48	
timer events 48	Overview (synopsis) 8
timers 48	
	P
D	
	Parameters - security 51
Data model - abstract	PERF COUNTER DATA structure 22
<u>client</u> 47	PERF COUNTER HEADER structure 22
server 24	PERF COUNTER IDENTIFIER structure 20
Data types 10	PERF COUNTER REG INFO structure 12
	PERF COUNTERSET REG INFO structure 11
E	PERF DATA HEADER structure 21
	PERF INSTANCE HEADER structure 20
error status t 11	PERF MULTI COUNTERS structure 23
Examples	PERF MULTI INSTANCES structure 23
overview 49	PERF STRING BUFFER HEADER structure 19
guerying for performance counter data example	PERF STRING COUNTER HEADER structure 20
49	PerflibV2CloseQueryHandle method 47
	PerflibV2EnumerateCounterSet method 27
F	PerflibV2EnumerateCounterSetInstances method 33
	PerflibV2OpenQueryHandle method 35
<u>Fields - vendor-extensible</u> 9	PerflibV2QueryCounterData method 38
Full IDL 52	PerflibV2QueryCounterInfo method 35
	PerflibV2QueryCounterSetRegistrationInfo method
G	28
	PerflibV2ValidateCounters method 45
Glossary 7	PPERF COUNTER DATA 22
	PPERF COUNTER IDENTIFIER 20
I	PPERF COUNTER REG INFO 12
	PPERF COUNTERSET REG INFO 11
<u>IDL</u> 52	PPERF DATA HEADER 21
<u>Implementers - security considerations</u> 51	PPERF INSTANCE HEADER 20
<u>Informative references</u> 8	PPERF MULTI COUNTERS 23
Initialization	PPERF MULTI INSTANCES 23
<u>client</u> 48	PPERF STRING BUFFER HEADER 19
server 25	PPERF STRING COUNTER HEADER 20
Introduction 7	PPERFCOUNTERHEADER 22
	Preconditions 9
L	Prerequisites 9
	Product behavior 54
Local events	
<u>client</u> 48	Q
server 47	

#### R

References

```
informative 8
  normative 8
Relationship to other protocols 9
Security 51
Sequencing rules
  client 48
server 26
Server
  abstract data model 24
  initialization 25
  local events 47
  message processing 26
  overview 24
  sequencing rules 26
  timer events 47
  timers 25
Standards assignments 9
Structures 11
Т
Timer events
  client 48
  server 47
Timers
  client 48
  server 25
Tracking changes 56
<u>Transport - message</u> 10
```

Vendor-extensible fields 9

Versioning 9