# [MS-OLEDS-Diff]:

# **Object Linking and Embedding (OLE) Data Structures**

#### **Intellectual Property Rights Notice for Open Specifications Documentation**

- Technical Documentation. Microsoft publishes Open Specifications documentation ("this documentation") for protocols, file formats, data portability, computer languages, and standards support. Additionally, overview documents cover inter-protocol relationships and interactions.
- Copyrights. This documentation is covered by Microsoft copyrights. Regardless of any other terms that are contained in the terms of use for the Microsoft website that hosts this documentation, you can make copies of it in order to develop implementations of the technologies that are described in this documentation and can distribute portions of it in your implementations that use these technologies or in your documentation as necessary to properly document the implementation. You can also distribute in your implementation, with or without modification, any schemas, IDLs, or code samples that are included in the documentation. This permission also applies to any documents that are referenced in the Open Specifications documentation.
- No Trade Secrets. Microsoft does not claim any trade secret rights in this documentation.
- Patents. Microsoft has patents that might cover your implementations of the technologies described in the Open Specifications documentation. Neither this notice nor Microsoft's delivery of this documentation grants any licenses under those patents or any other Microsoft patents. However, a given Open Specifications document might be covered by the Microsoft <u>Open</u> <u>Specifications Promise</u> or the <u>Microsoft Community Promise</u>. If you would prefer a written license, or if the technologies described in this documentation are not covered by the Open Specifications Promise or Community Promise, as applicable, patent licenses are available by contacting iplg@microsoft.com.
- License Programs. To see all of the protocols in scope under a specific license program and the associated patents, visit the <u>Patent Map</u>.
- Trademarks. The names of companies and products contained in this documentation might be covered by trademarks or similar intellectual property rights. This notice does not grant any licenses under those rights. For a list of Microsoft trademarks, visit www.microsoft.com/trademarks.
- Fictitious Names. The example companies, organizations, products, domain names, email addresses, logos, people, places, and events that are depicted in this documentation are fictitious. No association with any real company, organization, product, domain name, email address, logo, person, place, or event is intended or should be inferred.

**Reservation of Rights**. All other rights are reserved, and this notice does not grant any rights other than as specifically described above, whether by implication, estoppel, or otherwise.

**Tools**. The Open Specifications documentation does not require the use of Microsoft programming tools or programming environments in order for you to develop an implementation. If you have access to Microsoft programming tools and environments, you are free to take advantage of them. Certain Open Specifications documents are intended for use in conjunction with publicly available standards specifications and network programming art and, as such, assume that the reader either is familiar with the aforementioned material or has immediate access to it.

**Support.** For questions and support, please contact <u>dochelp@microsoft.com</u>.

# **Revision Summary**

Date	Revision History	Revision Class	Comments
4/8/2008	0.1	New	Version 0.1 release
6/20/2008	0.1.1	Editorial	Changed language and formatting in the technical content.
7/25/2008	0.1.2	Editorial	Changed language and formatting in the technical content.
8/29/2008	1.0	Major	Updated and revised the technical content.
10/24/2008	1.0.1	Editorial	Changed language and formatting in the technical content.
12/5/2008	1.1	Minor	Clarified the meaning of the technical content.
1/16/2009	1.1.1	Editorial	Changed language and formatting in the technical content.
2/27/2009	1.1.2	Editorial	Changed language and formatting in the technical content.
4/10/2009	1.1.3	Editorial	Changed language and formatting in the technical content.
5/22/2009	1.1.4	Editorial	Changed language and formatting in the technical content.
7/2/2009	1.1.5	Editorial	Changed language and formatting in the technical content.
8/14/2009	2.0	Major	Updated and revised the technical content.
9/25/2009	3.0	Major	Updated and revised the technical content.
11/6/2009	3.0.1	Editorial	Changed language and formatting in the technical content.
12/18/2009	3.0.2	Editorial	Changed language and formatting in the technical content.
1/29/2010	4.0	Major	Updated and revised the technical content.
3/12/2010	4.0.1	Editorial	Changed language and formatting in the technical content.
4/23/2010	5.0	Major	Updated and revised the technical content.
6/4/2010	5.0.1	Editorial	Changed language and formatting in the technical content.
7/16/2010	5.0.1	None	No changes to the meaning, language, or formatting of the technical content.
8/27/2010	5.0.1	None	No changes to the meaning, language, or formatting of the technical content.
10/8/2010	5.0.1	None	No changes to the meaning, language, or formatting of the technical content.
11/19/2010	5.0.1	None	No changes to the meaning, language, or formatting of the technical content.
1/7/2011	5.0.1	None	No changes to the meaning, language, or formatting of the technical content.
2/11/2011	5.0.1	None	No changes to the meaning, language, or formatting of the technical content.
3/25/2011	5.0.1	None	No changes to the meaning, language, or formatting of the technical content.

Date	Revision History	Revision Class	Comments
5/6/2011	5.0.1	None	No changes to the meaning, language, or formatting of the technical content.
6/17/2011	5.1	Minor	Clarified the meaning of the technical content.
9/23/2011	5.1	None	No changes to the meaning, language, or formatting of the technical content.
12/16/2011	5.1	None	No changes to the meaning, language, or formatting of the technical content.
3/30/2012	5.1	None	No changes to the meaning, language, or formatting of the technical content.
7/12/2012	5.1	None	No changes to the meaning, language, or formatting of the technical content.
10/25/2012	6.0	Major	Updated and revised the technical content.
1/31/2013	6.0	None	No changes to the meaning, language, or formatting of the technical content.
8/8/2013	6.0	None	No changes to the meaning, language, or formatting of the technical content.
11/14/2013	6.0	None	No changes to the meaning, language, or formatting of the technical content.
2/13/2014	6.0	None	No changes to the meaning, language, or formatting of the technical content.
5/15/2014	6.0	None	No changes to the meaning, language, or formatting of the technical content.
6/30/2015	7.0	Major	Significantly changed the technical content.
10/16/2015	7.0	None	No changes to the meaning, language, or formatting of the technical content.
7/14/2016	7.0	None	No changes to the meaning, language, or formatting of the technical content.
6/1/2017	7.0	None	No changes to the meaning, language, or formatting of the technical content.
9/15/2017	8.0	Major	Significantly changed the technical content.
12/1/2017	9.0	Major	Significantly changed the technical content.
9/12/2018	10.0	Major	Significantly changed the technical content.
4/7/2021	11.0	Major	Significantly changed the technical content.
6/25/2021	12.0	Major	Significantly changed the technical content.
4/23/2024	13.0	Major	Significantly changed the technical content.

# **Table of Contents**

1		uction	
		Blossary	
	1.2 R	leferences	
	1.2.1	(Updated Section) Normative References	
	1.2.2	(Updated Section) Informative References	
	1.3 C	Overview	
	1.3.1	Embedded Objects	
	1.3.2	Linked Objects	
	1.3.3	OLE1.0 and OLE2.0 Formats	
	1.3.4	Miscellaneous OLE2.0 Streams	
	1.3.5	Clipboard Formats	
	1.3.5		11
	1.4 R	elationship to Protocols and Other Structures	11
-		pplicability Statement	
-		ersioning and Localization	
		endor-Extensible Fields	
	1.7.1	Registered Clipboard Formats	12
2	Struct	ures	13
		Common Data Types	
	2.1.1	Clipboard Formats	
	2.1.2	CLSID (Packet)	
	2.1.3	FILETINE (Packet)	
	2.1.4	LengthPrefixedAnsiString	
	2.1.5	LengthPrefixedUnicodeString	
	2.1.6	DEVMODEA	15
	2.1.7	DVTARGETDEVICE	18
	2.1.8	MetaFilePresentationDataWidth	19
	2.1.9	MetaFilePresentationDataHeight	
	2.1.10	EnhancedMetaFilePresentationDataWidth	
	2.1.11	EnhancedMetaFilePresentationDataHeight	
	2.1.12	DIBPresentationDataWidth	
	2.1.13	DIBPresentationDataHeight	
2	2.2 C	DLE1.0 Format Structures	
	2.2.1	PresentationObjectHeader	
	2.2.2	StandardPresentationObject	
	2.2.2		
	2.2.2		
	2.2.2		
	2.2.3	GenericPresentationObject	
	2.2.3		23
	2.2.3		
	2.2.3	5 1 5	
	2.2.4	ObjectHeader	
	2.2.5	EmbeddedObject	
	2.2.6	LinkedObject	
4		DLE2.0 Format Structures	
	2.3.1	ClipboardFormatOrAnsiString	
	2.3.2	ClipboardFormatOrUnicodeString	
	2.3.3 2.3.3	OLEStream	
	2.3.3	OLEPresentationStream	
	2.3.4	TOCENTRY	
	2.3.5	OLENativeStream	
	2.3.0	CompObjHeader	
	2.3.7	CompObjStream	
	2.5.0	composition	50

9 9 9 1 2
1 2
2
3
4
5
8
9
ŀ

# **1** Introduction

This document specifies the Object Linking and Embedding (OLE) Data Structures:

- The Object Linking and Embedding (OLE) Data Structures allow data from one application to be stored in the document of another application. The first application is called the creating application and the second application is called the container application. The data itself is called an embedded object.
- The OLE File Format Data Structures also allow a document from one application to reference data that resides in a different application. The first application is called the container application and the second application is called the creating application. The data being referenced is called a linked object.

For example, a user can embed a spreadsheet (which is data that belongs to the spreadsheet application) in a word-processing document. When the word-processing application displays the document to the user, it can establish that the spreadsheet data belongs to the spreadsheet application and the word-processing application can interact with the spreadsheet application to display the spreadsheet data to the user.

Sections 1.7 and 2 of this specification are normative. All other sections and examples in this specification are informative.

#### 1.1 Glossary

This document uses the following terms:

- American National Standards Institute (ANSI) character set: A character set defined by a code page approved by the American National Standards Institute (ANSI). The term "ANSI" as used to signify Windows code pages is a historical reference and a misnomer that persists in the Windows community. The source of this misnomer stems from the fact that the Windows code page 1252 was originally based on an ANSI draft, which became International Organization for Standardization (ISO) Standard 8859-1 [ISO/IEC-8859-1]. In Windows, the ANSI character set can be any of the following code pages: 1252, 1250, 1251, 1253, 1254, 1255, 1256, 1257, 1258, 874, 932, 936, 949, or 950. For example, "ANSI application" is usually a reference to a non-Unicode or code-page-based application. Therefore, "ANSI character set" is often misused to refer to one of the character sets defined by a Windows code page 1252 or character sets defined by code page 950. Windows is now based on Unicode, so the use of ANSI character sets is strongly discouraged unless they are used to interoperate with legacy applications or legacy data.
- **class identifier (CLSID)**: A GUID that identifies a software component; for instance, a DCOM object class or a COM class.
- **clipboard**: A program provided by the operating system that enables local data transfer between applications by using the cut, copy, and paste operations.
- **color matching**: The conversion of a color, sent from its original color space, to its visually closest color in the destination color space. See also Image Color Management (ICM).
- **container application**: An application that creates documents that store reference data from other applications.
- container document: A document that stores or references data from more than one application.
- **creating application**: An application whose data is stored in or referenced by documents from other applications.

dithering: A form of digital halftoning.

- **drive letter**: One of the 26 alphabetical characters A-Z, in uppercase or lowercase, that is assigned to a volume. Drive letters serve as a namespace through which data on the volume can be accessed. A volume with a drive letter can be referred to with the drive letter followed by a colon (for example, C:).
- **embedded object**: An object that is created by using one application and is hosted in a document that was created by using another application. Embedding an object, rather than inserting or pasting it, ensures that the object retains its original format. Users can double-click an embedded object and edit it with the toolbars and menus from the application that was used to create it. See also Object Linking and Embedding (OLE).
- **Image Color Management (ICM)**: Technology that ensures that a color image, graphic, or text object is rendered as closely as possible to its original intent on any device despite differences in imaging technologies and color capabilities between devices.
- **linked object**: An object that is inserted into a document and continues to exist in a separate source file. If the object in the source file changes, the object in the document is updated automatically to reflect those changes.
- **little-endian**: Multiple-byte values that are byte-ordered with the least significant byte stored in the memory location with the lowest address.
- **native data**: The data that constitutes the state of an embedded object. The only entity that can create and process the data is the creating application.
- n-up printing: The act of arranging multiple logical pages on a physical sheet of paper.
- **path**: When referring to a file path on a file system, a hierarchical sequence of folders. When referring to a connection to a storage device, a connection through which a machine can communicate with the storage device.
- **presentation data**: Data that is required to display the linked or embedded object within the container application.
- **printer driver**: The interface component between the operating system and the printer device. It is responsible for processing the application data into a page description language (PDL) that can be interpreted by the printer device.
- **Unicode**: A character encoding standard developed by the Unicode Consortium that represents almost all of the written languages of the world. The Unicode standard [UNICODE5.0.0/2007] provides three forms (UTF-8, UTF-16, and UTF-32) and seven schemes (UTF-8, UTF-16, UTF-16 BE, UTF-16 LE, UTF-32, UTF-32 LE, and UTF-32 BE).
- **Unicode string**: A Unicode 8-bit string is an ordered sequence of 8-bit units, a Unicode 16-bit string is an ordered sequence of 16-bit code units, and a Unicode 32-bit string is an ordered sequence of 32-bit code units. In some cases, it could be acceptable not to terminate with a terminating null character. Unless otherwise specified, all Unicode strings follow the UTF-16LE encoding scheme with no Byte Order Mark (BOM).
- **Universal Naming Convention (UNC)**: A string format that specifies the location of a resource. For more information, see [MS-DTYP] section 2.2.57.

**value**: A data element associated with a key.

**MAY, SHOULD, MUST, SHOULD NOT, MUST NOT:** These terms (in all caps) are used as defined in [RFC2119]. All statements of optional behavior use either MAY, SHOULD, or SHOULD NOT.

# 1.2 References

Links to a document in the Microsoft Open Specifications library point to the correct section in the most recently published version of the referenced document. However, because individual documents in the library are not updated at the same time, the section numbers in the documents may not match. You can confirm the correct section numbering by checking the Errata.

# **1.2.1 (Updated Section)** Normative References

We conduct frequent surveys of the normative references to assure their continued availability. If you have any issue with finding a normative reference, please contact dochelp@microsoft.com. We will assist you in finding the relevant information.

[MS-CFB] Microsoft Corporation, "Compound File Binary File Format".

[MS-DTYP] Microsoft Corporation, "Windows Data Types".

[MS-EMF] Microsoft Corporation, "Enhanced Metafile Format".

[MS-ERREF] Microsoft Corporation, "Windows Error Codes".

[MS-RPRN] Microsoft Corporation, "Print System Remote Protocol".

[MS-WMF] Microsoft Corporation, "Windows Metafile Format".

[RFC2119] Bradner, S., "Key words for use in RFCs to Indicate Requirement Levels", BCP 14, RFC 2119, March 1997, httphttps://www.rfc-editor.org/rfeinfo/rfc2119.txt

#### 1.2.2 (Updated Section) Informative References

[MSDN-ADVF] Microsoft Corporation, "ADVF", http://msdn.microsoft.com/en-us/library/ms693742(VS.85).aspx

[MSDN-COM] Microsoft Corporation, "Component Object Model", http://msdn.microsoft.com/en-us/library/aa286559.aspx

[MSDN-CP] Microsoft Corporation, "Code Page Identifiers", https://docslearn.microsoft.com/enus/windows/desktop/Intl/code-page-identifiers

[MSDN-CREATEDC] Microsoft Corporation, "CreateDC function", http://msdn.microsoft.com/enus/library/dd183490(v=VS.85).aspx

[MSDN-DVAPSECT] Microsoft Corporation, "DVAPSECT enumeration", http://msdn.microsoft.com/enus/library/ms690318(VS.85).aspx

[MSDN-FRMATCLNDX] Microsoft Corporation, "FORMATETC structure", http://msdn.microsoft.com/en-us/library/ms682177(vs.85).aspx

[MSDN-IPersistStream] Microsoft Corporation, "IPersistStream interface", http://msdn.microsoft.com/en-us/library/ms690091.aspx

[MSDN-IStream] Microsoft Corporation, "IStream interface", http://msdn.microsoft.com/en-us/library/aa380034.aspx

[MSDN-OLEUPDATE] Microsoft Corporation, "OLEUPDATE enumeration", http://msdn.microsoft.com/en-us/library/ms679715.aspx

[MSDN-ProgID] Microsoft Corporation, "<ProgID> Key", http://msdn.microsoft.com/enus/library/ms690196.aspx

# 1.3 Overview

The Object Linking and Embedding (OLE) Data Structures enable applications to create documents that contain linked or embedded objects. The file format of an embedded object is different from that of a linked object because the embedded object is required to contain its native data as well as data about its creating application. The linked object, however, is required only to contain a reference to its data. Both embedded and linked objects are required to contain presentation data.

The following sections describe the logical layout of the file formats of embedded and linked objects.

# **1.3.1 Embedded Objects**

The logical layout of a container document that contains an embedded object is shown in the following figure.

Container	Creating Application	Embedded Object	Embedded Object
Application Data	Data	Native Data	Presentation Data

Container Document

#### Figure 1: Embedded object container document

The document contains data that is specific to the container application, an identifier of the creating application, the native data of the embedded object, and the presentation data of the embedded object. The native data allows the container application to pass the object back to its creating application for possible changes.

The container application data is private to the container application and is not specified in this document. The rest of the data that make up the embedded object file format are specified in this document as follows:

Creating Application Identifier

- When using the OLE1.0 Format (section 1.3.3), the creating application identifier is specified in the ClassName field of the ObjectHeader structure (section 2.2.4).
- When using the OLE2.0 Format (section 1.3.3), the creating application identifier is specified as follows:
  - For embedded objects, the creating application identifier is specified by the object class globally unique identifier (GUID) contained in the class identifier (CLSID) field of the Compound File Directory Entry ([MS-CFB] section 2.6.1) of the OLE Compound File Storage object ([MS-CFB] section 1.3) that contains the OLESTREAM structure (section 2.3.3) that specifies the embedded object.
  - For linked objects, the creating application identifier is specified by the object class GUID contained in the **Clsid** field of the OLESTREAM structure (section 2.3.3) that specifies the linked object.

Embedded Object Native Data

 When using the OLE1.0 Format (section 1.3.3), the embedded object native data is specified in the NativeData field of EmbeddedObject structure (section 2.2.5).

- When using the OLE2.0 Format (section 1.3.3), the embedded object native data is specified in the following two ways, which can be used interchangeably:
  - An OLE Compound File Stream object that uses the name "\10le10Native" is created within the OLE Compound File Storage object that corresponds to the linked object or embedded object. The stream object is used to contain the native data, as specified in the NativeData field of the OLENativeStream structure (section 2.3.6).
  - OLE Compound File Stream objects are created by the creating application within the OLE Compound File Storage object that corresponds to the linked object or embedded object. The stream objects are used to contain the native data. Such stream objects are private to the creating application and are not specified in this document.

Embedded Object Presentation Data

- When using the OLE1.0 Format (section 1.3.3), the embedded object presentation data is specified in the **Presentation** field of EmbeddedObject structure (section 2.2.5).
- When using the OLE2.0 Format (section 1.3.3), the embedded object presentation data is specified in OLE Compound File Stream objects with names that contain the prefix "\20lePres" within the OLE Compound File Storage object. The names correspond to the linked object or embedded object. Each of these streams contains an instance of the OLEPresentationStream structure (section 2.3.4).

# 1.3.2 Linked Objects

The logical layout of a container document that contains a linked object is shown in the following figure:

Container	Linked File Source	Linked Object
Application Data	Data	Presentation Data

Container Document

#### Figure 2: Linked object container document

The document contains data that is specific to the container application, data that describes the source file that contains the linked object's native data, and the presentation data for the linked object. The document does not contain the native data of the linked object.

The container application data is private to the container application and is not specified in this document. The rest of the data that make up the linked object format are specified in this document as follows:

Linked File Source Data

- When using the OLE1.0 Format (section 1.3.3), the Linked File Source Data is specified in the **TopicName** and the **NetworkName** fields of the LinkedObject structure (section 2.2.6).
- When using the OLE2.0 Format (section 1.3.3), the Linked File Source Data is specified by the **MonikerStream** field of the OLEStream structure (section 2.3.3).

Linked Object Presentation Data

- When using the OLE1.0 Format (section 1.3.3), the linked object presentation data is specified in the **Presentation** field of the LinkedObject structure (section 2.2.6).
- When using the OLE2.0 Format (section 1.3.3), the linked object presentation data is specified in the OLEPresentationStream structure (section 2.3.4).

# 1.3.3 OLE1.0 and OLE2.0 Formats

There are two different formats for representing linked objects and embedded objects within container documents. The first format is the OLE1.0 Format. This format predates the OLE Compound File technology (as specified in [MS-CFB]). When using the OLE1.0 Format, the linked object and embedded object data is laid out as a sequence of bytes within the container document. The data structures in section 2.2 specify the format of the data within the byte sequence.

The second format is the OLE2.0 Format. This format uses the OLE Compound File technology (as specified in [MS-CFB]). When using the OLE2.0 Format, the container application creates an OLE Compound File Storage object ([MS-CFB] section 1.3) for each linked object or embedded object. The linked object or embedded object data is contained in this storage in the form of OLE Compound File Stream objects ([MS-CFB] section 1.3). The data structures in section 2.3 specify the format of the data contained in the stream objects.

It is required that an application differentiate in advance whether it is processing a file that uses the OLE1.0 Format or the OLE2.0 Format. This information is local to the application and is not specified in this document.

It is strongly advised that implementations of this specification use the OLE2.0 Format when creating container documents. The OLE1.0 Format is specified to allow only for backward-compatible implementations.

#### 1.3.4 Miscellaneous OLE2.0 Streams

In addition to the OLE2.0 streams mentioned in sections 1.3.1 and 1.3.2, a container document can also include another OLE2.0 stream:

CompObjStream (section 2.3.7).

#### **1.3.5 Clipboard Formats**

The users of container applications and creating applications can use the system clipboard to transfer data between applications. All data copied to a system clipboard has to conform to a format specification, known as a Clipboard Format. Each Clipboard Format is identified by a unique numeric format ID.

#### **1.3.5.1 Standard Clipboard Formats**

This specification uses a number of Clipboard Formats called the Standard Clipboard Formats. These are specified in section 2.1.1. A standard Clipboard Format is identified by a numeric ID as specified in section 2.1.1.

#### 1.4 Relationship to Protocols and Other Structures

The OLE2.0 Format uses the OLE Compound File Streams (as specified in [MS-CFB]) to store linked object and embedded object data in container documents.

# **1.5 Applicability Statement**

The OLE File Format specification is appropriate when creating a single container document that contains data from multiple applications. It is applicable when one of the applications is the primary owner of the document and that application will always be asked to process the document first. It is not applicable if there are no applications with primary ownership of the document.

#### 1.6 Versioning and Localization

There is only one version of the OLE File Format Data Structure. This data structure does not define locale-specific processes or data.

This document specifies two types of OLE File Formats: the OLE1.0 Format and the OLE2.0 Format. These two formats are independent and are not differentiated using a versioning mechanism.

#### **1.7 Vendor-Extensible Fields**

The Object Linking and Embedding Data Structures use HRESULT error codes. These values are taken from the Windows error number space as specified in [MS-ERREF]. Vendors SHOULD<1> reuse those values with their indicated meaning. Choosing any other value runs the risk of a collision in the future.

#### 1.7.1 Registered Clipboard Formats

Vendors can create their own Clipboard Formats, called Registered Clipboard Formats. A Registered Clipboard Format is identified by a string that contains the name of the Clipboard Format (as specified in section 2.1.1). Vendors can define their own Registered Clipboard Formats provided that the string that identifies the Registered Clipboard Format is prefixed with the "OleExternal" string literal.

# 2 Structures

Field types in packet diagrams are defined by the packet diagram and the field descriptions. All of the fields in packet diagrams use little-endian byte ordering unless otherwise stated. There is no alignment padding between fields unless otherwise specified.

This protocol uses the following types specified in [MS-DTYP]:

Туре	Reference
HRESULT	[MS-DTYP] section 2.2.18
LONG	[MS-DTYP] section 2.2.27
FILETIME	[MS-DTYP] section 2.3.3

Data structures in this document make use of ANSI characters. This structure specification does not mandate the use of any particular ANSI code page. <2>

# 2.1 Common Data Types

This section describes the structures that are common to both the OLE1.0 Format and the OLE2.0 Format.

#### 2.1.1 Clipboard Formats

Standard Clipboard Formats and Registered Clipboard Formats (see sections 1.3.5.1 and 1.7.1 for more details) are used to identify presentation data formats.

A standard clipboard format identifier is of type unsigned long.

A registered clipboard format is identified by a LengthPrefixedAnsiString (section 2.1.4) or a LengthPrefixedUnicodeString (section 2.1.5).

The Object Linking and Embedding (OLE) Data Structures: Structure Specification defines the following standard clipboard format values to be used to identify presentation data formats:

Name	Value	Presentation Data Format
CF_BITMAP	0x00000002	Bitmap16 Object structure (as specified in [MS-WMF] section 2.2.2.1)
CF_METAFILEPICT	0x00000003	Windows metafile (as specified in [MS-WMF] section 1.3.1)
CF_DIB	0x0000008	DeviceIndependentBitmap Object structure (as specified in [MS-WMF] section 2.2.2.9)
CF_ENHMETAFILE	0x0000000E	Enhanced Metafile (as specified in [MS-EMF] section 1.3.1)

In addition, an application or higher level protocol MAY supply registered clipboard formats (section 1.7.1) to identify custom presentation data formats.

# 2.1.2 CLSID (Packet)

The packet version of the CLSID structure represents a class identifier (CLSID) in a serialized manner.

0	1	2	3	4	5	6	7	8	9	1 0	1	2	3	4	5	6	7	8	9	2 0	1	2	3	4	5	6	7	8	9	3 0	1
Data1																															
	Data2 Data3																														
															Dat	ta4															

- **Data1 (4 bytes):** This MUST be identical in meaning to the **Data1** field specified in [MS-DTYP] section 2.3.4.
- **Data2 (2 bytes):** This MUST be identical in meaning to the **Data2** field specified in [MS-DTYP] section 2.3.4.
- **Data3 (2 bytes):** This MUST be identical in meaning to the **Data3** field specified in [MS-DTYP] section 2.3.4.
- **Data4 (8 bytes):** This MUST be identical in meaning to the **Data4** field specified in [MS-DTYP] section 2.3.4.

#### 2.1.3 FILETIME (Packet)

The FILETIME (Packet) structure represents a FILETIME as specified in [MS-DTYP] section 2.3.3.

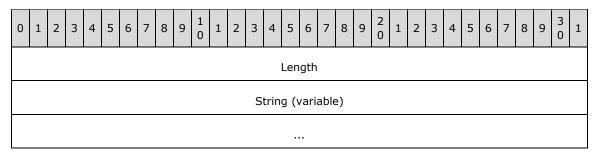
0	1	2	3	4	5	6	7	8	9	1 0	1	2	3	4	5	6	7	8	9	2 0	1	2	3	4	5	6	7	8	9	3 0	1
													d	wLo	wD	ate	Tim	e													
	dwHighDateTime																														

**dwLowDateTime (4 bytes):** This MUST be identical in meaning to the **dwLowDateTime** field specified in [MS-DTYP] section 2.3.3.

**dwHighDateTime (4 bytes):** This MUST be identical in meaning to the **dwHighDateTime** field specified in [MS-DTYP] section 2.3.3.

#### 2.1.4 LengthPrefixedAnsiString

This structure specifies a null-terminated American National Standards Institute (ANSI) character set string.



**Length (4 bytes):** This MUST be set to the number of ANSI characters in the **String** field, including the terminating null character. Length MUST be set to 0x00000000 to indicate an empty string.

**String (variable):** This MUST be a null-terminated ANSI string.

#### 2.1.5 LengthPrefixedUnicodeString

This structure specifies a Unicode string.

0	1	2	З	4	5	6	7	8	9	1 0	1	2	3	4	5	6	7	8	9	2 0	1	2	3	4	5	6	7	8	9	3 0	1
															Len	gth															
	String (variable)																														

**Length (4 bytes):** This MUST be set to the number of bytes in the **String** field, including the terminating null character. Length MUST be set to 0x00000000 to indicate an empty string.

**String (variable):** (Optional.) This MUST be a Unicode string.

#### 2.1.6 DEVMODEA

This structure is identical to the DEVMODE structure specified in [MS-RPRN] section 2.2.1.1.1, except for the **dmDeviceName** and **dmFormName** fields:

0	1	2	3	4	5	6	7	8	9 1 0	1	2	3	4	5	6	7	8	9	2 0	1	2	3	4	5	6	7	8	9	3 0	1
											dr	nDe	/ice	Na	me (	(32	byt	es)												
											d	mFo	rmN	lan	ne (	32 I	byte	es)												
					d	lmS	pec	Vers	ion											dı	mD	rive	rVe	ersic	on					
						(	dms	Size												C	lm[	Driv	erE	xtra	а					
													d	lmF	Field	s														
					C	dm0	Orie	entat	on												dm	Рар	erS	Size						
					d	mP	ape	erLen	gth											C	dmF	Pape	erW	'idtł	ı					

dmScale	dmCopies
dmDefaultSource	dmPrintQuality
dmColor	dmDuplex
dmYResolution	dmTTOption
dmCollate	reserved0
reser	rved1
reser	rved2
reser	rved3
dm	Nup
reser	rved4
dmICM	Method
dmICN	٩Intent
dmMec	diaType
dmDith	nerType
reser	rved5
reser	rved6
reser	rved7
reser	rved8

dmDeviceName (32 bytes): This field is a 32-element array of 8-bit ANSI characters.

dmFormName (32 bytes): This field is a 32-element array of 8-bit ANSI characters.

- **dmSpecVersion (2 bytes):** The version of initialization data specification on which the DEVMODE structure is based.
- **dmDriverVersion (2 bytes):** For printers, an optional, implementation-defined version of the printer driver.
- **dmSize (2 bytes):** The size, in bytes, of the DEVMODE structure. The size MUST NOT include the length of any private, printer driver–specific data that might follow the DEVMODE structure's public fields.
- **dmDriverExtra (2 bytes):** The size, in bytes, of the private printer driver data that follows this structure.

- **dmFields (4 bytes):** A bitfield that specifies the fields of the DEVMODE structure that have been initialized. If a bit is set, the corresponding field MUST be initialized and MUST be processed on receipt. If a bit is not set, the value of the corresponding field SHOULD be set to zero and MUST be ignored on receipt.
- **dmOrientation (2 bytes):** For printers, the orientation for output. If the DM\_ORIENTATION bit is set in **dmFields**, this value MUST be specified.
- **dmPaperSize (2 bytes):** For printers, the size of the output media. If the DM\_PAPERSIZE bit is set in **dmFields**, this value MUST be specified. The value of this field SHOULD be one of the following, or it MAY be a device-specific value that is greater than or equal to 0x0100.
- dmPaperLength (2 bytes): If the DM\_PAPERLENGTH bit is set in the dmFields field, the value of this field specifies the length of the paper, in tenths of a millimeter, to use in the printer for which the job is destined.
- dmPaperWidth (2 bytes): If the DM\_PAPERWIDTH bit is set in the dmFields field, the value of this field specifies the width of the paper, in tenths of a millimeter, to use in the printer for which the job is destined.
- **dmScale (2 bytes):** If the DM\_SCALE bit is set in the **dmFields** field, the value of this field specifies the percentage factor by which the printed output is to be scaled.
- **dmCopies (2 bytes):** If the DM\_COPIES bit is set in the **dmFields** field, the value of this field specifies the number of copies to be printed, if the device supports multiple-page copies.
- **dmDefaultSource (2 bytes):** If the DM\_DEFAULTSOURCE bit is set in the **dmFields** field, the value of this field specifies the paper source.
- **dmPrintQuality (2 bytes):** If the DM\_PRINTQUALITY bit is set in the **dmFields** field, the value of this field specifies the printer resolution. The value of this field MUST be either a positive value that specifies a device-dependent resolution in dots per inch (DPI) or one of the following four predefined device-independent values that are mapped to a device-specific resolution in an implementation-specific manner.
- **dmColor (2 bytes):** If the DM\_COLOR bit is set in the **dmFields** field, the value of this field specifies the color mode to use with color printers.
- **dmDuplex (2 bytes):** If the DM\_DUPLEX bit is set in the **dmFields** field, the value of this field specifies duplex or double-sided printing for printers that are capable of duplex printing.
- **dmYResolution (2 bytes):** If the DM\_YRESOLUTION bit is set in the **dmFields**, the value of this field specifies the y-resolution, in dots per inch, of the printer.
- **dmTTOption (2 bytes):** If the DM\_TTOPTION bit is set in the **dmFields** field, the value of this field specifies how TrueType fonts MUST be printed.
- **dmCollate (2 bytes):** If the DM\_COLLATE bit is set in the **dmFields** field, the value of this field specifies whether collation MUST be used when printing multiple copies.
- reserved0 (2 bytes): A value that SHOULD be zero and MUST be ignored on receipt.
- reserved1 (4 bytes): A value that SHOULD be zero and MUST be ignored on receipt.
- reserved2 (4 bytes): A value that SHOULD be zero and MUST be ignored on receipt.
- reserved3 (4 bytes): A value that SHOULD be zero and MUST be ignored on receipt.
- **dmNup (4 bytes):** If the DM\_NUP bit is set in the **dmFields**, the value of this field specifies the responsibility for performing page layout for N-Up Printing.

reserved4 (4 bytes): A value that SHOULD be zero and MUST be ignored on receipt.

- **dmICMMethod (4 bytes):** If the DM\_ICMMETHOD bit is set in the **dmFields** field, the value of this field specifies how Image Color Management (ICM) is handled. For a non-ICM application, this field determines if ICM is enabled or disabled. For ICM applications, the system examines this field to determine how to handle ICM support. For values see [MS-RPRN]section 2.2.2.1.
- **dmICMIntent (4 bytes):** If the DM\_ICMINTENT bit is set in the **dmFields** field, the value of this field specifies which color matching method, or intent, MUST be used by default. This field is primarily for non-ICM applications. ICM applications can establish intents by using the ICM functions. For values see [MS-RPRN]section 2.2.2.1.
- **dmMediaType (4 bytes):** If the DM\_MEDIATYPE bit is set in the **dmFields** field, the value of this field specifies the type of media to print on. For values see [MS-RPRN]section 2.2.2.1.
- **dmDitherType (4 bytes):** If the DM\_DITHERTYPE bit is set in the **dmFields** field, the value of this field specifies how dithering is to be done. For values see [MS-RPRN]section 2.2.2.1.

reserved5 (4 bytes): A value that SHOULD be zero and MUST be ignored on receipt.

reserved6 (4 bytes): A value that SHOULD be zero and MUST be ignored on receipt.

reserved7 (4 bytes): A value that SHOULD be zero and MUST be ignored on receipt.

reserved8 (4 bytes): A value that SHOULD be zero and MUST be ignored on receipt.

# 2.1.7 DVTARGETDEVICE

The DVTARGETDEVICE structure specifies information about a device (such as a display or printer device) that renders the presentation data.

0	1 2	3	4	5	6	7	8	9	1 0	1	2	3	4	5	5 6	7	8	9	2 0	1	2	3	4	5	6	7	8	9	3 0	1
				Dri	iver	Naı	meC	OffS	et											De	vic	eNa	me	Offs	Set					
				Po	ortN	lam	neOf	fSe	t											Ex	tDe	vMo	ode	Offs	Set					
											D	riv	erN	ar	me (v	aria	able	e)												
	DriverName (variable)																													
	 DeviceName (variable)																													
												Por	tNa	m	e (va	arial	ble)													
											E	xtD	ev№	10	de (v	/aria	able	2)												

- **DriverNameOffSet (2 bytes):** This MUST be set to the offset, in bytes, from the beginning of the structure to the **DriverName** field. If this field is set to 0x0000, the **DriverName** field MUST NOT be present.
- **DeviceNameOffSet (2 bytes):** This MUST be set to the offset, in bytes, from the beginning of the structure to the **DeviceName** field. If this field is set to 0x0000, the **DeviceName** field MUST NOT be present.
- **PortNameOffSet (2 bytes):** This MUST be set to the offset, in bytes, from the beginning of the structure to the **PortName** field. If this field is set to 0x0000, the **PortName** field MUST NOT be present.
- **ExtDevModeOffSet (2 bytes):** This MUST be set to the offset, in bytes, from the beginning of the structure to the **ExtDevMode** field. If this field is set to 0x0000, the **ExtDevMode** field MUST NOT be present. Any gaps between the end of this field and the beginning of the next field MUST be ignored on processing.
- **DriverName (variable):** This MUST be a null-terminated ANSI string that contains a hint on how to display or print presentation data. The creator of this data structure MUST NOT assume that it will be understood during processing. On processing, the hint MAY be ignored. Any gaps between the end of this field and the beginning of the next field MUST be ignored on processing.<3>
- **DeviceName (variable):** This MUST be a null-terminated ANSI string that contains a hint on how to display or print presentation data. The creator of this data structure MUST NOT assume that it will be understood during processing. On processing, the hint MAY be ignored. Any gaps between the end of this field and the beginning of the next field MUST be ignored on processing. This field is optional.<4>
- **PortName (variable):** This MUST be a null-terminated ANSI string that contains any arbitrary value and MUST be ignored on processing. Any gaps between the end of this field and the beginning of the next field MUST be ignored on processing. This field is optional.
- **ExtDevMode (variable):** This MUST contain a DEVMODEA structure (as specified in section 2.1.6). This field is optional.

#### 2.1.8 MetaFilePresentationDataWidth

This MUST be a long value that contains the width of a metafile (as specified in [MS-WMF] section 1.3.1) in logical units. The MM\_ANISOTROPIC mapping mode (as specified in [MS-WMF] section 2.1.1.16) MUST be used to convert the logical units to physical units.

#### 2.1.9 MetaFilePresentationDataHeight

This MUST be a long value that contains the height of a metafile (as specified in [MS-WMF] section 1.3.1) in logical units. The **MM\_ANISOTROPIC** mapping mode (as specified in [MS-WMF] section 2.1.1.16) MUST be used to convert the logical units to physical units.

#### 2.1.10 EnhancedMetaFilePresentationDataWidth

This MUST be a long value that contains the width of an Enhanced metafile (as specified in [MS-EMF] section 1.3.1) in logical units. The MM\_HIMETRIC mapping mode (as specified in [MS-EMF] section 2.1.21) MUST be used to convert the logical units to physical units.

# 2.1.11 EnhancedMetaFilePresentationDataHeight

This MUST be a long value that contains the height of an enhanced metafile (as specified in [MS-EMF] section 1.3.1) in logical units. The MM\_HIMETRIC mapping mode (as specified in [MS-EMF] section 2.1.21) MUST be used to convert the logical units to physical units.

#### 2.1.12 DIBPresentationDataWidth

This MUST be a long value that contains the width of a Device Independent Bitmap object (as specified in [MS-WMF] section 2.2.2.9) in logical units. The MM\_HIMETRIC mapping mode (as specified in [MS-WMF] section 2.1.1.16) MUST be used to convert the logical units to physical units.

#### 2.1.13 DIBPresentationDataHeight

This MUST be a **long** value that contains the height of a Device Independent Bitmap object (as specified in [MS-WMF] section 2.2.2.9) in logical units. The MM\_HIMETRIC mapping mode (as specified in [MS-WMF] section 2.1.1.16) MUST be used to convert the logical units to physical units.

#### 2.2 OLE1.0 Format Structures

This section specifies the data structures that constitute the OLE1.0 Format.

#### 2.2.1 PresentationObjectHeader

The PresentationObjectHeader structure specifies the header for different types of presentation data structures.

0	1	2	3	4	5	6	7	8	9	1 0	1	2	3	4	5	6	7	8	9	2 0	1	2	З	4	5	6	7	8	9	3 0	1
														OL	.EVe	ersi	on														
														F	orm	atI	D														
												C	Clas	sNa	me	e (va	aria	ble	)												

**OLEVersion (4 bytes):** This can be set to any arbitrary value and MUST be ignored on processing.

FormatID (4 bytes): This MUST be set to 0x0000000 or 0x00000005. If this is set to 0x00000000, the ClassName field MUST NOT be present and this structure MUST NOT be contained by another structure. If this is a value other than 0x0000000 or 0x00000005, the PresentationObjectHeader structure is invalid.<5>

Value	Meaning
0x00000000	The <b>ClassName</b> field MUST NOT be present.
0x00000005	The <b>ClassName</b> field is present.

**ClassName (variable):** This MUST be a LengthPrefixedAnsiString (section 2.1.4) that identifies the type of the presentation data structure that follows the PresentationObjectHeader.

There are two types of presentation objects. These are specified in sections 2.2.2 and 2.2.3.

### 2.2.2 StandardPresentationObject

A StandardPresentationObject structure contains a PresentationObjectHeader structure (section 2.2.1). The **ClassName** field of the PresentationObjectHeader MUST be set to the case-sensitive values "METAFILEPICT", "DIB", or "BITMAP".

0	1	2	3	4	5	6	7	8	9	1 0	1	2	3	4	5	6	7	8	9	2 0	1	2	3	4	5	6	7	8	9	3 0	1
													He	eade	er (	vari	iabl	e)													
																•															
															Wio	dth															
															Hei	ght															

- **Header (variable):** This MUST be a PresentationObjectHeader (section 2.2.1). The **FormatID** field of the Header MUST NOT be set to 0x00000000 and the **ClassName** field of the Header MUST be set to the case-sensitive values "METAFILEPICT", "BITMAP", or "DIB". The **ClassName** field identifies the type of the presentation data structure that follows the StandardPresentationObject.
- Width (4 bytes): This MUST be set to the width of the presentation object. If the ClassName field of the Header is set to the case-sensitive value "METAFILEPICT", this MUST be a MetaFilePresentationDataWidth (section 2.1.8). If the ClassName field of the Header is set to either the case-sensitive value "BITMAP" or the case-sensitive value "DIB", this MUST be a DIBPresentationDataWidth (section 2.1.12).
- Height (4 bytes): This MUST be set to the height of the presentation object multiplied by the LONG (as specified in [MS-DTYP] section 2.2.27) value -1. If the ClassName field of the Header is set to the case-sensitive value "METAFILEPICT", this MUST be a MetaFilePresentationDataHeight (section 2.1.9). If the ClassName field of the Header is set to either the case-sensitive value "BITMAP" or the case-sensitive value "DIB", this MUST be a DIBPresentationDataHeight (section 2.1.13).

There are three types of StandardPresentationObject. These are specified as follows.

#### 2.2.2.1 MetaFilePresentationObject

The MetaFilePresentationObject structure specifies a presentation data type that is used to display linked objects or embedded objects in container applications. The presentation data is in the form of a Windows metafile (as specified in [MS-WMF] section 1.3.1).

0	1	2	3	4	5	6	7	8	9	1 0	1	2	3	4	5	6	7	8	9	2 0	1	2	3	4	5	6	7	8	9	3 0	1
													He	eade	er (	vari	iabl	e)													
	Header (variable) 																														
												F	Pres	ent	atic	nD	ata	Size	e												
						Re	eser	rvec	11													Re	eser	rveo	12						
						Re	eser	rvec	13													Re	eser	rveo	14						

PresentationData (variable)

- **Header (variable):** This MUST be a StandardPresentationObject (section 2.2.2). The **ClassName** field of the contained PresentationObjectHeader (section 2.2.1) MUST be set to the case-sensitive value "METAFILEPICT".
- PresentationDataSize (4 bytes): This MUST be an unsigned long integer set to the sum of the size, in bytes, of the PresentationData field and the number 8. If this field contains the value 8, the PresentationData field MUST NOT be present.
- **Reserved1 (2 bytes):** Reserved. This can be set to any arbitrary value and MUST be ignored on processing.
- **Reserved2 (2 bytes):** Reserved. This can be set to any arbitrary value and MUST be ignored on processing.
- **Reserved3 (2 bytes):** Reserved. This can be set to any arbitrary value and MUST be ignored on processing.
- **Reserved4 (2 bytes):** Reserved. This can be set to any arbitrary value and MUST be ignored on processing.
- **PresentationData (variable):** This MUST be an array of bytes that contain a metafile (as specified in [MS-WMF] section 1.3.1).

# 2.2.2.2 BitmapPresentationObject

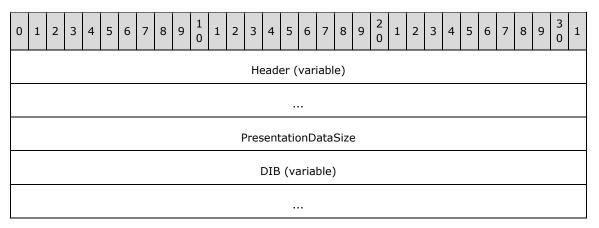
The BitmapPresentationObject structure specifies a presentation data type that is used to display linked objects or embedded objects in container applications. The presentation data is in the form of a Bitmap16 Object structure (as specified in [MS-WMF] section 2.2.2.1).

0	1	2	3	4	5	6	7	8	9	1 0	1	2	3	4	5	6	7	8	9	2 0	1	2	3	4	5	6	7	8	9	3 0	1
													He	ead	er (	vari	iabl	e)													
												F	Pres	ent	atio	onD	ata	Size	9												
													Bi	tma	ър (	vari	iabl	e)													

- **Header (variable):** This MUST be a StandardPresentationObject (section 2.2.2). The **ClassName** field of the contained PresentationObjectHeader (section 2.2.1) MUST be set to the case-sensitive value "BITMAP".
- **PresentationDataSize (4 bytes):** This MUST be an unsigned long integer set to the size, in bytes, of the **Bitmap** field. If this field has the value 0, the **Bitmap** field MUST NOT be present.
- **Bitmap (variable):** This MUST be a Bitmap16 Object structure as specified in [MS-WMF] section 2.2.2.1.

# 2.2.2.3 DIBPresentationObject

The DIBPresentationObject structure specifies a presentation data type that is used to display linked objects or embedded objects in container applications. The presentation data is in the form of a DeviceIndependentBitmap object structure (as specified in [MS-WMF] section 2.2.2.9).



- **Header (variable):** This MUST be a StandardPresentationObject (section 2.2.2). The **ClassName** field of the contained PresentationObjectHeader (section 2.2.1) MUST be set to the case-sensitive value "DIB".
- **PresentationDataSize (4 bytes):** This MUST be an unsigned long integer set to the size, in bytes, of the **DIB** field. If this field has the value 0, the **DIB** field MUST NOT be present.
- **DIB (variable):** This MUST be a DeviceIndependentBitmap Object structure as specified in [MS-WMF] section 2.2.2.9.

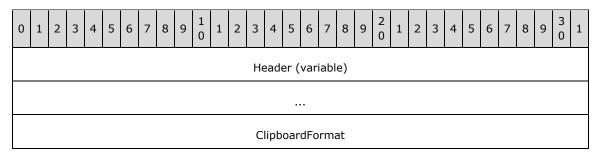
#### 2.2.3 GenericPresentationObject

A GenericPresentationObject structure contains a PresentationObjectHeader structure (section 2.2.1). The **ClassName** field of the PresentationObjectHeader MUST NOT be set to "METAFILEPICT", "DIB", or "BITMAP".

There are two types of GenericPresentationObject: the StandardClipboardFormatPresentationObject (section 2.2.3.2) and the RegisteredClipboardFormatPresentationObject (section 2.2.3.3).

#### 2.2.3.1 ClipboardFormatHeader

The ClipboardFormatHeader structure specifies the header for the two types of GenericPresentationObject described as follows:

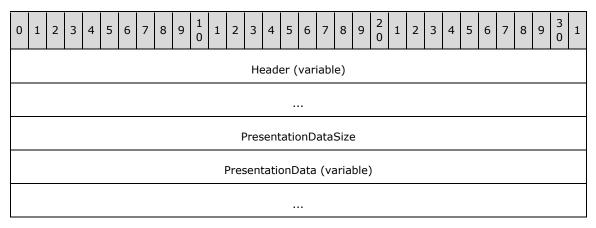


**Header (variable):** This MUST be a PresentationObjectHeader (section 2.2.1). The **FormatID** field of the PresentationObjectHeader MUST NOT be set to 0x00000000 and the **ClassName** field of the **Header** MUST NOT be set to "METAFILEPICT", "DIB", or "BITMAP".

**ClipboardFormat (4 bytes):** If this is set to 0x0000000, the ClipboardFormatHeader structure MUST be contained by a RegisteredClipboardFormatPresentationObject (see section 2.2.3.3). Otherwise, the ClipboardFormatHeader structure MUST be contained by a StandardClipboardFormatPresentationObject (see section 2.2.3.2). A value other than 0x00000000 MUST identify a standard clipboard format (section 1.3.5.1).

## 2.2.3.2 StandardClipboardFormatPresentationObject

The StandardClipboardFormatPresentationObject structure specifies a presentation data type that is used to display linked objects or embedded objects in container applications. The presentation data is identified using a standard clipboard format (section 1.3.5.1).



**Header (variable):** This MUST be a ClipboardFormatHeader (see section 2.2.3.1). The **ClipboardFormat** field MUST be set to a value other than 0x00000000.

- **PresentationDataSize (4 bytes):** This MUST be an unsigned long integer set to the size, in bytes, of the **PresentationData** field.
- **PresentationData (variable):** This MUST be an array of bytes that contains the presentation data. The format of the data is identified by the Clipboard Format contained in the **Header** field.

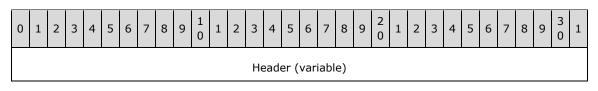
If the Clipboard Format contains CF\_DIB (section 2.1.1), the **Data** field MUST contain a DeviceIndependentBitmap Object structure (as specified in [MS-WMF] section 2.2.2.9).

If the Clipboard Format contains CF\_METAFILEPICT (section 2.1.1), the **Data** field MUST contain a Windows metafile (as specified in [MS-WMF] section 1.3.1). If, after processing the Data field the end of the stream has not been reached, then the **Reserved2** field MUST be present.

If the Clipboard Format contains CF\_ENHMETAFILE (section 2.1.1), the **Data** field MUST contain an enhanced metafile (as specified in [MS-EMF] section 1.3.1).

#### 2.2.3.3 RegisteredClipboardFormatPresentationObject

The RegisteredClipboardFormatPresentationObject structure specifies a presentation data type that is used to display linked objects or embedded objects in container applications. The presentation data is identified using a registered Clipboard Format (section 1.7.1).



- **Header (variable):** This MUST be a ClipboardFormatHeader (see section 2.2.3.1). The **ClipboardFormat** field MUST be set to 0x00000000.
- **StringFormatDataSize (4 bytes):** This MUST be set to the size, in bytes, of the **StringFormatData** field.
- **StringFormatData (variable):** This MUST be a LengthPrefixedAnsiString (section 2.1.4) or a LengthPrefixedUnicodeString (section 2.1.5), either of which contain a registered clipboard format name (section 1.7.1).
- **PresentationDataSize (4 bytes):** This MUST be set to the size in, bytes, of the **PresentationData** field.
- **PresentationData (variable):** This MUST be an array of bytes that contains the presentation data that is supplied by an application or a higher-level protocol.

#### 2.2.4 ObjectHeader

The ObjectHeader structure specifies the headers for the LinkedObject (section 2.2.6) and EmbeddedObject (section 2.2.5) structures.

0	1	2	3	4	5	6	7	8	9	1 0	1	2	3	4	5	6	7	8	9	2 0	1	2	3	4	5	6	7	8	9	3 0	1
														OL	.EVe	ersi	on														
	FormatID																														
	FormatID ClassName (variable)																														
																•															
												Т	орі	cNa	me	e (va	aria	ble	)												
												]	ten	nNa	me	(va	aria	ble)	)												

...

OLEVersion (4 bytes): This can be set to any arbitrary value and MUST be ignored on receipt.

FormatID (4 bytes): This MUST be set to 0x00000001 or 0x00000002. Otherwise, the ObjectHeader structure is invalid.<6>

If this field is set to 0x00000001, the ObjectHeader structure MUST be contained by a LinkedObject structure (see section 2.2.6). If this field is set to 0x00000002, the ObjectHeader structure MUST be contained by an EmbeddedObject structure (see section 2.2.5).

Value	Meaning
0x0000001	The ObjectHeader structure MUST be followed by a LinkedObject structure.
0x0000002	The ObjectHeader structure MUST be followed by an EmbeddedObject structure.

**ClassName (variable):** This MUST be a LengthPrefixedAnsiString (section 2.1.4) that contains a value identifying the creating application. The value is mapped to the creating application in an implementation-specific manner.<7>

**TopicName (variable):** This MUST be a LengthPrefixedAnsiString (section 2.1.4).

If the ObjectHeader structure is contained by an EmbeddedObject structure (see section 2.2.5), the TopicName field SHOULD contain an empty string and MUST be ignored on processing.

If the ObjectHeader structure is contained by a LinkedObject structure (see section 2.2.6), the **TopicName** field MUST contain the absolute path name of the linked file. The path name either MUST start with a drive letter or MUST be in the Universal Naming Convention (UNC) format.

**ItemName (variable):** This MUST be a LengthPrefixedAnsiString (section 2.1.4).

If the ObjectHeader structure is contained by an EmbeddedObject structure (see section 2.2.5), the **ItemName** field SHOULD contain an empty string and MUST be ignored on processing.

If the ObjectHeader structure is contained by a LinkedObject structure (see section 2.2.6),the **ItemName** field MUST contain a string that is used by the application or higher-level protocol to identify the item within the file to which is being linked. The format and meaning of the **ItemName** string is specific to the creating application and MUST be treated by other parties as an opaque string when processing this data structure. An example of such an item is an individual cell within a spreadsheet application.

#### 2.2.5 EmbeddedObject

The EmbeddedObject structure specifies how an embedded object is laid out in a container document.

0	1	2	З	4	5	6	7	8	9	1 0	1	2	З	4	5	6	7	8	9	2 0	1	2	3	4	5	6	7	8	9	3 0	1
	Header (variable)																														
													Ν	lati	veD	ata	Siz	е													
												Ν	lati	veD	Data	ı (v	aria	ble	)												

Presentation (variable)	

Header (variable): This MUST be an ObjectHeader (section 2.2.4). The FormatID field of the Header MUST be set to 0x00000002.

NativeDataSize (4 bytes): This MUST be set to the size of the NativeData field, in bytes.

NativeData (variable): This must be an array of bytes that contains the native data.

**Presentation (variable):** This MUST be a MetaFilePresentationObject (section 2.2.2.1), a BitmapPresentationObject (section 2.2.2.2), a DIBPresentationObject (section 2.2.2.3), a StandardClipboardFormatPresentationObject (section 2.2.3.2), or a RegisteredClipboardFormatPresentationObject (section 2.2.3.3).

#### 2.2.6 LinkedObject

The LinkedObject structure specifies how a linked object is laid out in a container document.

0	1	2	3	4	5	6	7	8	9	1 0	1	2	3	4	5	6	7	8	9	2 0	1	2	3	4	5	6	7	8	9	3 0	1
													He	ead	er (	var	iabl	e)													
												Ne	etwo	orkľ	Van	ne (	var	iabl	le)												
														R	ese	erve	d														
													Lir	าkU	pda	ateC	pti	on													
												Ρ	rese	enta	atio	n (\	/ari	able	e)												

Header (variable): This MUST an ObjectHeader structure (section 2.2.4). The FormatID field of the Header MUST be set to 0x00000001.

NetworkName (variable): This MUST be a LengthPrefixedAnsiString (section 2.1.4).

If the **TopicName** field of the ObjectHeader structure contains a path that starts with a drive letter and if the drive letter is for a remote drive, the **NetworkName** field MUST contain the path name of the linked file in the Universal Naming Convention (UNC) format.

Reserved (4 bytes): This MUST be set to 0x0000000.

[MS-OLEDS-Diff] - v20240423 Object Linking and Embedding (OLE) Data Structures Copyright © 2024 Microsoft Corporation Release: April 23, 2024

- **LinkUpdateOption (4 bytes):** This field contains an implementation-specific hint supplied by the application or higher-level protocol responsible for creating the data structure. The hint MAY be ignored on processing of this data structure.<8>
- **Presentation (variable):** This MUST be a MetaFilePresentationObject (section 2.2.2.1), a BitmapPresentationObject (section 2.2.2.2), a DIBPresentationObject (section 2.2.2.3), a StandardClipboardFormatPresentationObject (section 2.2.3.2), or a RegisteredClipboardFormatPresentationObject (section 2.2.3.3).

# 2.3 OLE2.0 Format Structures

This section describes the data structures that constitute the OLE2.0 Format. The OLE2.0 Format is specified using Compound File Streams (as specified in [MS-CFB]).

# 2.3.1 ClipboardFormatOrAnsiString

The ClipboardFormatOrAnsiString structure specifies either a standard clipboard format (section 1.3.5.1) or a registered clipboard format as an ANSI string.

0	1	2	3	4	5	6	7	8	9	1 0	1	2	3	4	5	6	7	8	9	2 0	1	2	3	4	5	6	7	8	9	3 0	1
													Μ	lark	erC	)rLe	engt	:h													
											Fo	orm	atO	rAr	isiS	trin	g (י	vari	able	e)											

**MarkerOrLength (4 bytes):** If this is set to 0x00000000, the **FormatOrAnsiString** field MUST NOT be present. If this field is set to 0xFFFFFFF or 0xFFFFFFE, the **FormatOrAnsiString** field MUST be 4 bytes in size and MUST contain a standard clipboard format identifier (section 2.1.1).

If this set to a value other than 0x00000000, the **FormatOrAnsiString** field MUST be set to a null-terminated ANSI string containing the name of a registered clipboard format (section 2.1.1) and the **MarkerOrLength** field MUST be set to the number of ANSI characters in the **FormatOrAnsiString** field, including the terminating null character.

Value	Meaning
0x00000000	The FormatOrAnsiString field MUST NOT be present.
0xffffffe	The <b>FormatOrAnsiString</b> field MUST be 4 bytes in size and MUST contain a standard clipboard format (section 1.3.5.1).
0×ffffffff	The <b>FormatOrAnsiString</b> field MUST be 4 bytes in size and MUST contain a standard clipboard format (section 1.3.5.1).

FormatOrAnsiString (variable): This MUST be set to a value as specified by the MarkerOrLength field.

# 2.3.2 ClipboardFormatOrUnicodeString

The ClipboardFormatOrUnicodeString structure specifies either a standard clipboard format identifier (section 2.1.1) or a registered clipboard format as a Unicode string.

0	1	2	3	4	5	6	7	8	9	1 0	1	2	3	4	5	6	7	8	9	2 0	1	2	3	4	5	6	7	8	9	3 0	1
													Μ	lark	erC	rLe	ngt	h													
											Fori	nat	Orl	Jnic	ode	eStr	ing	(va	arial	ble)											

**MarkerOrLength (4 bytes):** If this is set to 0x00000000, the **FormatOrUnicodeString** field MUST NOT be present. If this is set to 0xffffffff or 0xfffffffe, the **FormatOrUnicodeString** field MUST be 4 bytes in size and MUST contain a standard clipboard format identifier (section 2.1.1).

Otherwise, the **FormatOrUnicodeString** field MUST be set to a Unicode string containing the name of a registered clipboard format (section 2.1.1) and the **MarkerOrLength** field MUST be set to the number of Unicode characters in the **FormatOrUnicodeString** field, including the terminating null character.

Value	Meaning
0xFFFFFFE	Indicates a standard clipboard format.
0xFFFFFFF	Indicates a standard clipboard format.
0x0000001 — 0xffffffd	Indicates a registered clipboard format.

FormatOrUnicodeString (variable): This MUST be set to a value as specified by the MarkerOrLength field.

#### 2.3.3 OLEStream

The OLEStream structure is contained inside an **OLE Compound File Stream** object ([MS-CFB] section 1.3). The name of this Compound File Stream object is "\10le". The stream object is contained within the **OLE Compound File Storage** object ([MS-CFB] section 1.3) corresponding to the linked object or embedded object (see section 1.3.3). The OLEStream structure specifies whether the storage object is for a linked object or an embedded object. When this structure specifies a storage object for a linked object, it also specifies the reference to the linked object.

0	1	2	3	4	5	6	7	8	9	1 0	1	2	3	4	5	6	7	8	9	2 0	1	2	3	4	5	6	7	8	9	3 0	1
														١	/ers	sion	I														
															Fla	gs															
													Lir	۱kU	pda	teC	)pti	on													
														Re	eser	vec	11														
											R	lese	erve	edM	onił	kers	Stre	eam	Siz	e											
										F	Rese	erve	edM	oni	kers	Stre	eam	1 (v	aria	ble	)										
																•															

RelativeSourceMonikerStreamSize (optional)
RelativeSourceMonikerStream (variable)
AbsoluteSourceMonikerStreamSize (optional)
AbsoluteSourceMonikerStream (variable)
ClsidIndicator (optional)
Clsid (16 bytes, optional)
ReservedDisplayName (variable)
Reserved2 (optional)
LocalUpdateTime
LocalCheckUpdateTime
RemoteUpdateTime

Version (4 bytes): This MUST be set to 0x02000001. Otherwise, the OLEStream structure is invalid.<9>

Flags (4 bytes): If this field is set to 0x00000001, the OLEStream structure MUST be for a linked object and the CLSID field of the Compound File Directory Entry ([MS-CFB] section 2.6.1) of the OLE Compound File Storage object ([MS-CFB] section 1.3) MUST be set to CLSID\_StdOleLink ({00000300-0000-0000-C000-0000000046}). If this field is set to 0x00000000, then the OLEStream structure MUST be for an embedded object and the CLSID field of the Compound File Directory Entry ([MS-CFB] section 2.6.1) of the OLE Compound File Storage object ([MS-CFB] section 1.3) MUST be set to the object class GUID of the creating application.

Value	Meaning
0x0000001	The OLEStream structure MUST be for a linked object.
0x00000000	The OLEStream structure MUST be for an embedded object.
0x00001000	This bit is set as an implementation-specific hint supplied by the application or by a higher- level protocol that creates the data structure. The bit MAY be ignored on processing of this data structure. A server implementation which does not ignore this bit MAY cache the storage when the bit is set.<10>

- **LinkUpdateOption (4 bytes):** This field contains an implementation-specific hint supplied by the application or by a higher-level protocol that creates the data structure. The hint MAY be ignored on processing of this data structure.<11>
- Reserved1 (4 bytes): This MUST be set to 0x00000000. Otherwise, the OLEStream structure is invalid.<12>
- **ReservedMonikerStreamSize (4 bytes):** This MUST be set to the size, in bytes, of the **ReservedMonikerStream** field plus the size of this field. If this field has a value 0x0000000, the **ReservedMonikerStream** field MUST NOT be present.
- **ReservedMonikerStream (variable):** This MUST be a MONIKERSTREAM structure (section 2.3.3.1) that can contain any arbitrary value and MUST be ignored on processing.

**Note** The fields that follow MUST NOT be present if the OLEStream structure is for an embedded object.

- RelativeSourceMonikerStreamSize (4 bytes): This MUST be set to the size, in bytes, of the RelativeSourceMonikerStream field plus the size of this field. If this field has a value 0x00000000, the RelativeSourceMonikerStream field MUST NOT be present.
- **RelativeSourceMonikerStream (variable):** This MUST be a MONIKERSTREAM structure (section 2.3.3.1) that specifies the relative path to the linked object.
- AbsoluteSourceMonikerStreamSize (4 bytes): This MUST be set to the size, in bytes, of the AbsoluteSourceMonikerStream field plus the size of this field. This field MUST NOT contain the value 0x00000000.
- **AbsoluteSourceMonikerStream (variable):** This MUST be a MONIKERSTREAM structure (section 2.3.3.1) that specifies the full path to the linked object.

If the **RelativeSourceMonikerStream** field is present, it MUST be used by the container application instead of the **AbsoluteSourceMonikerStream**. If the **RelativeSourceMonikerStream** field is not present, the **AbsoluteSourceMonikerStream** MUST be used by the container application.

- **ClsidIndicator (4 bytes):** This MUST be the LONG (as specified in section 2.2.27 of [MS-DTYP]) value -1. Otherwise the OLEStream structure is invalid.<13>
- **Clsid (16 bytes):** This MUST be the CLSID (Packet) (section 2.1.2) containing the object class GUID of the creating application.
- **ReservedDisplayName (variable):** This MUST be a LengthPrefixedUnicodeString (section 2.1.5) that can contain any arbitrary value and MUST be ignored on processing.
- Reserved2 (4 bytes): This can contain any arbitrary value and MUST be ignored on processing.
- **LocalUpdateTime (8 bytes):** This MUST be a FILETIME (Packet) (section 2.1.3) that contains the time when the container application last updated the **RemoteUpdateTime** field.
- **LocalCheckUpdateTime (8 bytes):** This MUST be a FILETIME (Packet) (section 2.1.3) that contains the time when the container application last checked the update time of the linked object.
- **RemoteUpdateTime (8 bytes):** This MUST be a FILETIME (Packet) (section 2.1.3) that contains the time when the linked object was last updated.

#### 2.3.3.1 MONIKERSTREAM

The MONIKERSTREAM structure specifies the reference to the linked object.

0	1	2	3	4	5	6	7	8	9	1 0	1	2	3	4	5	6	7	8	9	2 0	1	2	3	4	5	6	7	8	9	3 0	1
													С	lsid	(1	5 by	/tes	5)													
																•															
												S	trea	am[	Data	a (v	aria	able	e)												
																•															

**Clsid (16 bytes):** This MUST be the packetized CLSID (section 2.1.2) of an implementation-specific object capable of processing the data contained in the **StreamData** field.

**StreamData (variable):** This MUST be an array of bytes that specifies the reference to the linked object. The value of this array is interpreted in an implementation-specific manner.<14>

#### 2.3.4 OLEPresentationStream

The OLEPresentationStream structure is contained inside an OLE Compound File Stream object ([MS-CFB] section 1.3) within the OLE Compound File Storage object ([MS-CFB] section 1.3) that corresponds to the linked object or embedded object (see section 1.3.3). There MUST be no more than 999 presentation streams in the storage object. The name of the stream is a concatenation of the prefix "\20lePres" followed by three numeric characters, each of which is in the range of numbers from '0'-'9'. Some examples of stream names are "\20lePres000", "\20lePres123", and "\20lePres999". The OLEPresentationStream structure specifies the presentation data for linked and embedded objects.

AnsiClipboardFormat (variable)
TargetDeviceSize
TargetDevice (variable)
Aspect
Lindex
Advf
Width

Не	ight
Si	ze
Data (v	variable)
Reserved2	(18 bytes)
	TocSignature
	TocCount
	TocEntry (variable)
	-

**AnsiClipboardFormat (variable):** This MUST be a ClipboardFormatOrAnsiString structure (section 2.3.1) that contains the Clipboard Format of the presentation data. If the **MarkerOrLength** field of the ClipboardFormatOrAnsiString structure contains 0x0000000, the OLEPresentationStream structure is invalid.<15>

If the **MarkerOrLength** field contains a value other than 0xFFFFFFFF or 0xFFFFFFFE, the value MUST NOT be greater than 0x00000201. Otherwise, the OLEPresentationStream structure is invalid.<16>

If the **FormatOrAnsiString** field of the ClipboardFormatOrAnsiString structure contains the value CF\_BITMAP (section 1.3.5.1), the OLEPresentationStream structure is invalid.<17>

**TargetDeviceSize (4 bytes):** This MUST be set to a value greater than or equal to 0x00000004. If this is set to 0x00000004, the **TargetDevice** field MUST NOT be present. Otherwise, this MUST contain the size of the **TargetDevice** field in bytes.

Value	Meaning
0x0000004	The <b>TargetDevice</b> field MUST NOT be present.
0x0000005 — 0xFFFFFFF	MUST be the size of the <b>TargetDevice</b> field in bytes.

- **TargetDevice (variable):** This field MUST contain a DVTARGETDEVICE structure (as specified in section 2.1.7).
- **Aspect (4 bytes):** This field contains an implementation-specific hint on how to render the presentation data on the screen. It MAY be ignored on processing.<18>
- **Lindex (4 bytes):** This field contains an implementation-specific hint on how to render the presentation data on the screen. It MAY be ignored on processing. <19>

**Advf (4 bytes):** This field contains an implementation-specific hint on how to render the presentation data on the screen. It MAY be ignored on processing.<20>

Reserved1 (4 bytes): This can contain any arbitrary value and MUST be ignored on processing.

Width (4 bytes): This MUST contain the width in pixels of the presentation data.

If the **FormatOrAnsiString** field of **AnsiClipboardFormat** contains CF\_DIB (section 2.1.1), this MUST be a DIBPresentationWidth (section 2.1.12).

If the **FormatOrAnsiString** field of **AnsiClipboardFormat** contains CF\_METAFILEPICT (section 2.1.1), this MUST be a MetaFilePresentationDataWidth (section 2.1.8).

If the **FormatOrAnsiString** field of **AnsiClipboardFormat** contains CF\_ENHMETAFILE (section 2.1.1), this MUST be a EnhancedMetaFilePresentationDataWidth (section 2.1.10).

Height (4 bytes): This MUST contain the height in pixels of the presentation data.

If the **FormatOrAnsiString** field of **AnsiClipboardFormat** contains CF\_DIB (section 2.1.1), this MUST be a DIBPresentationDataHeight (section 2.1.13).

If the **FormatOrAnsiString** field of **AnsiClipboardFormat** contains CF\_METAFILEPICT (section 2.1.1), this MUST be a MetaFilePresentationDataHeight (section 2.1.9).

If the **FormatOrAnsiString** field of **AnsiClipboardFormat** contains CF\_ENHMETAFILE (section 2.1.1), this MUST be a EnhancedMetaFilePresentationDataHeight (section 2.1.11).

Size (4 bytes): This MUST contain the size, in bytes, of the Data field.

**Data (variable):** This MUST contain the presentation data.

If the **FormatOrAnsiString** field of **AnsiClipboardFormat** contains CF\_DIB (section 2.1.1), the **Data** field MUST contain a DeviceIndependentBitmap Object structure as specified in [MS-WMF] section 2.2.2.9.

If the **FormatOrAnsiString** field of **AnsiClipboardFormat** contains CF\_METAFILEPICT (section 2.1.1), the **Data** field MUST contain a Windows metafile, as specified in [MS-WMF] section 1.3.1. If, after processing the **Data** field the end of the stream has not been reached, then the **Reserved2** field MUST be present.

If the **FormatOrAnsiString** field of **AnsiClipboardFormat** contains CF\_ENHMETAFILE (section 2.1.1), the **Data** field MUST contain an Enhanced metafile as specified in [MS-WMF] section 1.3.1.

If the **FormatOrAnsiString** field of **AnsiClipboardFormat** contains the name of a registered clipboard format (section 2.1.1), the format of the **Data** field is specified by the application or the higher level protocol.

- **Reserved2 (18 bytes):** This field MUST be present if the **FormatOrAnsiString** field of **AnsiClipboardFormat** contains CF\_METAFILEPICT (section 2.1.1). Otherwise, this field MUST NOT be present. This field can contain any arbitrary value and MUST be ignored on receipt.
- **TocSignature (4 bytes):** If this field does not contain the value 0x494E414E, the **TocEntry** field MUST NOT be present.
- **TocCount (4 bytes):** This MUST contain the number of elements in the **TocEntry** array. If 0, the **TocEntry** structure MUST NOT be present.
- **TocEntry (variable):** This MUST contain an array of TOCENTRY structures (section 2.3.5). The number of structures MUST be specified in the **TocCount** field. The first octet of an array element MUST immediately follow the last octet of the previous element without any alignment gaps.

# 2.3.5 TOCENTRY

The TOCENTRY structure is used to specify the additional values of the attributes of the OLEPresentationStream structure.

An OLEPresentationStream structure, if present, MUST have one or more values for attributes such as the Clipboard Format and the target device.

0	1	2	3	4	5	6	7	8	9	1 0	1	2	3	4		5 6	7	8	ç	) 2 0	1	2	3	4	5	6	7	8	9	3 0	1
	AnsiClipboardFormat (variable)																														
TargetDeviceSize																															
Aspect																															
	Lindex																														
	Tymed																														
Reserved1																															
															_	 Advf															
														R		serve	d2														
												-																			
_												lä	arge	etDe	ev	/ice (	var	labl	e)												

**AnsiClipboardFormat (variable):** This MUST be a ClipboardFormatOrAnsiString structure (section 2.3.1) containing the Clipboard Format of the presentation data.

TargetDeviceSize (4 bytes): This MUST contain the size, in bytes, of the TargetDevice field.

- **Aspect (4 bytes):** This field contains an implementation-specific hint on how to render the presentation data on the screen. It MAY be ignored on processing.<21>
- **Lindex (4 bytes):** This field contains an implementation-specific hint on how to render the presentation data on the screen. It MAY be ignored on processing.<22>

Tymed (4 bytes): This field MUST be ignored on processing.

**Reserved1 (12 bytes):** This can contain any arbitrary value and MUST be ignored on processing.

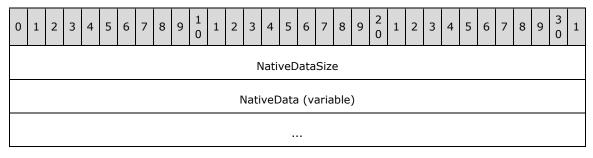
**Advf (4 bytes):** This field contains an implementation-specific hint on how to render the presentation data on the screen. It MAY be ignored on processing.<23>

**Reserved2 (4 bytes):** This can contain any arbitrary value and MUST be ignored on processing.

**TargetDevice (variable):** This field MUST contain a DVTARGETDEVICE structure (as specified in section 2.1.7).

#### 2.3.6 OLENativeStream

The OLENativeStream structure is contained inside an **OLE Compound File Stream** object ([MS-CFB] section 1.3). The **OLE Compound File Stream** object is named "\10le10Native". The stream object is contained within the OLE Compound File Storage object ([MS-CFB] section 1.3) that corresponds to the linked object or embedded object (see section 1.3.3). This stream is present when native data from a container document in the OLE1.0 format is converted to the OLE2.0 format. The OLENativeStream structure specifies the native data for OLE1.0 embedded objects.



NativeDataSize (4 bytes): This MUST be set to the size, in bytes, of the NativeData field.

NativeData (variable): This MUST be set to an array of bytes that contains the native data.

#### 2.3.7 CompObjHeader

The CompObjHeader structure specifies the header of the CompObjStream structure (section 2.3.8).

0	1	2	3	4	5	6	7	8	9	1 0	1	2	3	4	5	6	7	8	9	2 0	1	2	3	4	5	6	7	8	9	3 0	1
	Reserved1																														
	Version																														
Reserved2 (20 bytes)																															

Reserved1 (4 bytes): This can be set to any arbitrary value and MUST be ignored on processing.

Version (4 bytes): This can be set to any arbitrary value and MUST be ignored on processing.

Reserved2 (20 bytes): This can be set to any arbitrary value and MUST be ignored on processing.

#### 2.3.8 CompObjStream

The CompObjStream structure is contained inside of an **OLE Compound File Stream** (as specified in [MS-CFB]). The **OLE Compound File Stream** has the name "\1CompObj". The CompObjStream

structure specifies the Clipboard Format and the display name of the linked object or embedded object.

0	1	2	3	4	5	6	7	8	9	1 0	1	2	3	4	5	5 6	7	8	9	2 0	1	2	3	4	5	6	7	8	9	3 0	1
	Header (28 bytes)																														
	AnsiUserType (variable)																														
	AnsiClipboardFormat (variable)																														
	Reserved1 (variable)																														
												Uı	nico	deM	1aı	rker	· (va	riab	le)												
											ι	Uni	icod	eUs	er	Тур	e (v	aria	ble)												
										ι	Jnic	cod	leCli	pbo	ar	rdFo	rma	t (v	aria	ble	)										
	Reserved2 (variable)																														

Header (28 bytes): This MUST be a CompObjHeader structure (section 2.3.7).

- **AnsiUserType (variable):** This MUST be a LengthPrefixedAnsiString structure (section 2.1.4) that contains a display name of the linked object or embedded object.
- AnsiClipboardFormat (variable): This MUST be a ClipboardFormatOrAnsiString structure (section 2.3.1) that contains the Clipboard Format of the linked object or embedded object. If the MarkerOrLength field of the ClipboardFormatOrAnsiString structure contains a value other than 0x00000000, 0xffffffff, or 0xfffffffe, the value MUST NOT be greater than 0x00000190. Otherwise the CompObjStream structure is invalid.<24>
- **Reserved1 (variable):** If present, this MUST be a LengthPrefixedAnsiString structure (section 2.1.4). If the **Length** field of the LengthPrefixedAnsiString contains a value of 0 or a value that is greater

than 0x00000028 , the remaining fields of the structure starting with the **String** field of the LengthPrefixedAnsiString MUST be ignored on processing.

If the **String** field of the LengthPrefixedAnsiString is not present, the remaining fields of the structure starting with the **UnicodeMarker** field MUST be ignored on processing.

Otherwise, the **String** field of the LengthPrefixedAnsiString MUST be ignored on processing.

- **UnicodeMarker (variable):** If this field is present and is NOT set to 0x71B239F4, the remaining fields of the structure MUST be ignored on processing.
- **UnicodeUserType (variable):** This MUST be a LengthPrefixedUnicodeString structure (section 2.1.5) that contains a display name of the linked object or embedded object.
- UnicodeClipboardFormat (variable): This MUST be a ClipboardFormatOrUnicodeString structure (section 2.3.2) that contains a Clipboard Format of the linked object or embedded object. If the MarkerOrLength field of the ClipboardFormatOrUnicodeString structure contains a value other than 0x00000000, 0xffffffff, or 0xfffffffe, the value MUST NOT be more than 0x00000190. Otherwise, the CompObjStream structure is invalid. <25>
- **Reserved2 (variable):** This MUST be a LengthPrefixedUnicodeString (section 2.1.5). The **String** field of the LengthPrefixedUnicodeString can contain any arbitrary value and MUST be ignored on processing.

# **3** Structure Examples

## 3.1 OLEStream Structure - Embedded Object

This section describes the binary layout of an OLEStream (section 2.3.3) structure that represents an embedded object.

00000000	01 00 00 02 00 00 00 00 00 00 00 00 00 00

Byte offset	Field name	Field value
0x00000000	Version	0x02000001
0x00000004	Flags	0x00000000 (embedded object)
0x0000008	LinkUpdateOption	0x0000000
0x0000000C	Reserved	0x0000000

## 3.2 OLEStream Structure - Linked Object

This section describes the binary layout of an OLEStream (section 2.3.3) structure that represents a linked object.

00000000	01 00 00 02 01 00 00 00-01 00 00 00 00 00 00 00
00000010	00 00 00 00 55 00 00 00-03 03 00 00 00 00 00 00U
00000020	c0 00 00 00 00 00 00 46-01 00 09 00 00 00 74 65Fte
00000030	73 74 2E 78 6C 73 00 FF-FF AD DE 00 00 00 00 st.xls
00000040	00 00 00 00 00 00 00 00 00 00 00 00 00
00000050	00 00 00 10 00 00 00 00 00 00 00 00 00 0
00000060	
00000070	00 00 00 00 00 C0 00 00-00 00 00 00 46 00 00 18F
00000080	00 00 00 45 3A 5C 6F 6C-65 64 73 5C 65 78 63 65E:\oleds\exce
00000090	6C 5C 74 65 73 74 2E 78-6C 73 00 FF FF AD DE 00 1\test.xls
0A000000	00 00 00 00 00 00 00 00-00 00 00 00 00 0
00000B0	00 00 00 17 02 00 00 2E-00 00 00 03 00 45 00 3AE.:
00000000	00 5C 00 6F 00 6C 00 65-00 64 00 73 00 5C 00 65 .\.o.l.e.d.s.\.e
00000D0	00 78 00 63 00 65 00 6C-00 5C 00 74 00 65 00 73 .x.c.e.l.\.t.e.s
000000E0	00 74 00 2E 00 78 00 6C-00 73 00 DD 01 00 00 05 .tx.l.s
000000F0	00 4C 00 00 01 14 02-00 00 00 00 00 00 00 00 .L
00000100	00 00 00 00 46 83 00 00-00 20 08 00 00 7d 69 d0F}i.
00000100	31 C4 AF C8 01 D6 CB D2-31 C4 AF C8 01 E0 5B 7E 1
	•
00000120	A2 C4 AF C8 01 00 58 00-00 00 00 00 01 00 00X
00000130	00 00 00 00 00 00 00 00-00 00 00 00 00 db 00 14
00000140	00 1F 50 E0 4F D0 20 EA-3A 69 10 A2 D8 08 00 2BP.O:i+
00000150	30 30 9D 19 00 2F 45 3A-5C 00 00 00 00 00 00 00 00/E:\
00000160	00 00 00 00 00 00 00 00-00 00 00 00 36 00 31 00
00000170	00 00 00 00 A6 38 ED 9E-10 08 6F 6C 65 64 73 008oleds.
00000180	22 00 03 00 04 00 EF BE-8C 38 78 0E A6 38 ED 9E "8x8
00000190	14 00 00 00 6F 00 6C 00-65 00 64 00 73 00 00 00o.l.e.d.s
000001A0	14 00 36 00 31 00 00 00-00 00 a6 38 08 B3 10 086.18
000001B0	65 78 63 65 6C 00 22 00-03 00 04 00 EF BE 99 38 excel."8
000001C0	B2 0A A6 38 08 B3 14 00-00 00 65 00 78 00 63 008e.x.c.
000001C0 000001D0	65 00 6C 00 00 14 00-40 00 32 00 00 58 00 00 e.l@.2
000001E0	A6 38 37 B3 20 08 74 65-73 74 2E 78 6C 73 00 00 .87test.xls
	28 00 03 00 04 00 EF BE-A6 38 33 AF A6 38 33 AF (
000001F0	
00000200	14 00 00 00 74 00 65 00-73 00 74 00 2E 00 78 00t.e.s.tx.
00000210	6C 00 73 00 00 00 18 00-00 00 50 00 00 00 1C 00 1.sP
00000220	00 00 01 00 00 00 1C 00-00 00 37 00 00 00 00 007
00000230	00 00 4F 00 00 00 1B 00-00 00 03 00 00 00 E1 99O
00000240	1E 18 10 00 00 00 4E 65-77 20 56 6F 6C 75 6D 65New Volume
00000250	00 45 3A 5C 6F 6C 65 64-73 5C 65 78 63 65 6C 5C .E:\oleds\excel\
00000260	74 65 73 74 2E 78 6C 73-00 00 60 00 00 03 00 test.xls`
00000270	00 A0 58 00 00 00 00 00-00 00 78 78 78 78 78 78Xxxxxxx
00000280	78 78 78 00 00 00 00 00-00 00 B6 F5 56 97 AB 4A xxxVJ
00000290	6A 40 B6 b1 84 E1 8D D1-76 EE AC 14 D9 7D 90 18 j@v}
00000230	DD 11 BA D5 00 0B DB CA-27 8E B6 F5 56 97 Ab 4A
000002B0	6A 40 B6 B1 84 E1 8D D1-76 EE AC 14 D9 7D 90 18 j@v}
000002B0	DD 11 BA D5 00 0B DB CA-27 8E 00 00 00 00 FF FF
000002D0	FF FF 20 08 02 00 00 00-00 00 c0 00 00 00 00
000002E0	00 46 00 00 00 FF FF-FF FF F0 4E 44 26 C8 AF .FND&
000002F0	C8 01 60 B9 45 27 C8 AF-C8 01 F0 4e 44 26 C8 AF`.E'ND&
00000300	C8 01

Byte offset	Field name	Field value
0x00000000	Version	0x02000001
0x00000004	Flags	0x00000001 (linked object)
0x0000008	LinkUpdateOption	0x00000001
0x0000000C	Reserved	0×0000000

Byte offset	Field name	Field value
0x00000010	ReservedMonikerStreamSize	0×0000000
0x00000014	RelativeSourceMonikerStreamSize	0×0000055
0x0000018	RelativeSourceMonikerStream.Clsid	{00000303-0000-0000-C000-00000000046}
0x00000028	RelativeSourceMonikerStream.StreamData	
0x00000069	AbsoluteSourceMonikerStreamSize	0x00000265
0x000006D	AbsoluteSourceMonikerStream.Clsid	{00000303-0000-0000-C000-00000000046}
0x0000007D	AbsoluteSourceMonikerStream. StreamData	
0x000002CE	ClsidIndicator	0xFFFFFFF
0x000002D2	Clsid	{00020820-0000-0000-c000-00000000046}
0x000002E2	ReservedDisplayName.Length	0×0000000
0x000002E6	Reserved2	0xFFFFFFF
0x000002EA	LocalUpdateTime.dwLowDateTime	0x26444EF0
0x000002EE	LocalUpdateTime.dwHighDateTime	0x01C8AFC8 (05/06/2008 15:25:55:039)
0x000002F2	LocalCheckUpdateTime.dwLowDateTime	0x2745B960
0x000002F6	LocalCheckUpdateTime.dwHighDateTime	0x01C8AFC8 (05/06/2008 15:25:56:726)
0x000002FA	RemoteUpdateTime.dwLowDateTime	0x26444EF0
0x000002FE	RemoteUpdateTime.dwHighDateTime	0x01C8AFC8 (05/06/2008 15:25:55:039)

## 3.3 OLEPresentationStream Structure

This section describes the binary layout of the OLEPresentationStream (section 2.3.4)structure.

00000000	FF	FF	FF	FF	08	00	00	00-04	00	00	00	01	00	00	00	
00000010	FF	FF	FF	FF	02	00	00	00-00	00	00	00	91	74	00	00	t
00000020	Α7	42	00	00	40	4E	21	00-28	00	00	00	68	04	00	00	.B@N!.(h
0000030	85	02	00	00	01	00	18	00-00	00	00	00	18	$4\mathrm{E}$	21	00	N!.
0000040	C4	0E	00	00	C4	ΟE	00	00-00	00	00	00	00	00	00	00	
00000050	FF	FF	FF	FF	$\mathbf{F}\mathbf{F}$	$\mathbf{F}\mathbf{F}$	$\mathbf{F}\mathbf{F}$	FF-FF	FF	FF	$\mathbf{F}\mathbf{F}$	$\mathbf{F}\mathbf{F}$	FF	FF	$\mathbf{F}\mathbf{F}$	
0000060	FF	FF	FF	FF	$\mathbf{F}\mathbf{F}$	$\mathbf{F}\mathbf{F}$	$\mathbf{F}\mathbf{F}$	FF-FF	FF	FF	$\mathbf{F}\mathbf{F}$	$\mathbf{F}\mathbf{F}$	FF	FF	$\mathbf{F}\mathbf{F}$	
0000070	FF	FF	$\mathbf{F}\mathbf{F}$	$\mathbf{F}\mathbf{F}$	FF	$\mathbf{F}\mathbf{F}$	$\mathbf{F}\mathbf{F}$	FF-FF	$\mathbf{F}\mathbf{F}$							
00214E58	FF	FF	FF	FF	FF	FF	FF	FF-FF	$\mathbf{F}\mathbf{F}$	FF	FF	FF	FF	$\mathbf{F}\mathbf{F}$	FF	
00214E68	4E	41	4E	49	01	00	00	00-FF	$\mathbf{F}\mathbf{F}$	FF	FF	03	00	00	00	NANI
00214E78	00	00	00	00	01	00	00	00-FF	$\mathbf{F}\mathbf{F}$	FF	FF	20	00	00	00	
00214E98	95	74	00	00	AA	42	00	00-16	00	00	00	02	00	00	00	.tB
00214EA8	18	00	00	00												

1

Byte offset	Field name	Field value
0x00000000	AnsiClipboardFormat.MarkerOrLength	0xFFFFFFF
0x00000004	AnsiClipboardFormat.FormatOrAnsiString	0x00000008 (CF_DIB)
0x0000008	TargetDeviceSize	0x0000004
0x000000C	Aspect	0x0000001
0x00000010	Lindex	0xFFFFFFF
0x00000014	Advf	0x0000002
0x00000018	Reserved1	0x0000000
0x0000001C	Width	0x00007491
0x00000020	Height	0x000042A7
0x00000024	Size	0x00214E40
0x00000028	Data	
	Data	
0x00214E68	TocSignature	0x494E414E
0x00214E6C	TocCount	0×0000001

## 3.4 TOCENTRY Structure

Т

This section describes the binary layout of the TOCENTRY (section 2.3.5) structure.

00000000	FF FF FF FF 03 00 00 00-00 00 00 01 00 00 00
0000010	FF FF FF FF 20 00 00 00-95 74 00 00 AA 42 00 00tB
00000020	16 00 00 02 00 00 00-18 00 00 00

Byte offset	Field name	Field value
0x00000000	AnsiClipboardFormat.MarkerOrLength	0xFFFFFFFF
0x00000004	AnsiClipboardFormat.FormatOrAnsiString	0x00000003 (CF_METAFILEPICT)
0x0000008	TargetDeviceSize	0x0000000
0x000000C	Aspect	0x0000001
0x00000010	Lindex	0xFFFFFFFF
0x00000014	Tymed	0x0000020

Т

Byte offset	Field name	Field value
0x0000018	Reserved1[0]	0x00007495
0x0000001C	Reserved1[1]	0x000042AA
0x00000020	Reserved1[2]	0x0000016
0x00000024	Advf	0x0000002
0x00000028	Reserved2	0x0000018

## 3.5 OLENativeStream Structure

This section describes the binary layout of the OLENativeStream (section 2.3.6) structure.

00000000	80	F3	01	00	42	4D	6E	F3-01	00	00	00	00	00	36	00	BMn6.
0000010	00	00	28	00	00	00	С8	00-00	00	D5	00	00	00	01	00	(
0000020	18	00	00	00	00	00	38	F3-01	00	00	00	00	00	00	00	8
0000030	00	00	00	00	00	00	00	00-00	00	FF	FF	FF	FF	FF	FF	
00000040	FF	FF	$\mathbf{F}\mathbf{F}$	FF	FF	$\mathbf{F}\mathbf{F}$	FF	FF-FF	FF	$\mathbf{F}\mathbf{F}$	$\mathbf{F}\mathbf{F}$	FF	$\mathbf{F}\mathbf{F}$	FF	FF	
	• •	•														

Byte offset	Field name	Field value
0x00000000	NativeDataSize	0x0001F380
0x00000004	NativeData	

# 4 Security Considerations

None.

# 5 (Updated Section) Appendix A: Product Behavior

The information in this specification is applicable to the following Microsoft products or supplemental software. References to product versions include updates to those products.

- Windows NT 4.0 operating system
- Windows 2000 operating system
- Windows XP operating system
- Windows Server 2003 operating system
- Windows Vista operating system
- Windows Server 2008 operating system
- Windows 7 operating system
- Windows Server 2008 R2 operating system
- Windows 10 operating system
- Windows Server 2016 operating system
- Windows Server operating system
- Windows Server 2019 operating system
- Windows Server 2022 operating system
- Windows 11 operating system

#### Windows Server 2025 operating system

Exceptions, if any, are noted in this section. If an update version, service pack or Knowledge Base (KB) number appears with a product name, the behavior changed in that update. The new behavior also applies to subsequent updates unless otherwise specified. If a product edition appears with the product version, behavior is different in that product edition.

Unless otherwise specified, any statement of optional behavior in this specification that is prescribed using the terms "SHOULD" or "SHOULD NOT" implies product behavior in accordance with the SHOULD or SHOULD NOT prescription. Unless otherwise specified, the term "MAY" implies that the product does not follow the prescription.

<1> Section 1.7: Windows only uses the values in [MS-ERREF].

<2> Section 2: The Windows implementation of this structure uses the default system code page as the ANSI code page for this structure. For more information, see [MSDN-CP].

<3> Section 2.1.7: In Windows, this field contains the name of the display or the printer driver as described in [MSDN-CREATEDC].

<4> Section 2.1.7: In Windows, this field contains the name of the display or the printer driver as described in [MSDN-CREATEDC].

<5> Section 2.2.1: Windows will fail processing a PresentationObjectHeader structure with error CONVERT10\_E\_OLESTREAM\_FMT (as specified in [MS-ERREF]) if the **FormatID** field is a value other than 0x00000000 or 0x00000005.

<6> Section 2.2.4: Windows will fail to process an ObjectHeader structure with error CONVERT10\_E\_OLESTREAM\_FMT (as specified in [MS-ERREF]) if the **FormatId** field is a value other than 0x00000001 or 0x00000002.

<7> Section 2.2.4: In Windows the **ClassName** field contains the ProgID (see [MSDN-ProgID]) of a Component Object Model (COM) component (see [MSDN-COM]) belonging to the creating application.

<8> Section 2.2.6: In Windows, this field contains values from the **OLEUPDATE** enumeration as described in [MSDN-OLEUPDATE].

<9> Section 2.3.3: Windows will fail processing an OLEStream structure with error DV\_E\_CLIPFORMAT (as specified in [MS-ERREF]) if the value of the **Version** field is not 0x02000001.

<10> Section 2.3.3: Windows caches the storage when the bit is set.

<11> Section 2.3.3: In Windows, this field contains values from the OLEUPDATE enumeration as described in [MSDN-OLEUPDATE].

<12> Section 2.3.3: Windows will fail to process such a structure with error DV\_E\_CLIPFORMAT (as specified in [MS-ERREF]) if the value of this field is not 0x02000001.

<13> Section 2.3.3: Windows will fail processing such a structure with the error E\_FAIL (as specified in [MS-ERREF]) if this field contains a value other than the LONG (as specified in section 2.2.27 of [MS-DTYP]) value -1.

<14> Section 2.3.3.1: In Windows, the CLSID present in the **StreamData** field is that of a COM (see [MSDN-COM]) object that implements the IPersistStream interface (see [MSDN-IPersistStream]) On receipt, Windows activates the COM object, obtains the IPersistStream interface and calls the Load method of the interface passing an IStream object reference (see [MSDN-IStream]) that encapsulates the **StreamData** field.

<15> Section 2.3.4: Windows will fail to process the structure with the error DV\_E\_CLIPFORMAT (as specified in [MS-ERREF]) if the **MarkerOrLength** field contains 0x0000000.

<16> Section 2.3.4: Windows will fail to process the structure with the error DV\_E\_CLIPFORMAT (as specified in [MS-ERREF]) if the **MarkerOrLength** field contains a value other than 0xffffffff or 0xfffffffe and the value is greater than 0x00000201.

<17> Section 2.3.4: Windows will fail to process the structure with the error DV\_E\_CLIPFORMAT (as specified in [MS-ERREF]) if the **FormatOrAnsiString** field contains the value CF\_BITMAP.

<18> Section 2.3.4: In Windows, this field contains values from the **DVASPECT** enumeration as described in [MSDN-DVAPSECT].

 $<\!19\!>$  Section 2.3.4: In Windows, this field contains the lindex value as described in [MSDN-FRMATCLNDX].

<20> Section 2.3.4: In Windows, this field contains values from the **ADVF** enumeration as described in [MSDN-ADVF].

<21> Section 2.3.5: In Windows, this field contains values from the **DVASPECT** enumeration as described in [MSDN-DVAPSECT]

<22> Section 2.3.5: In Windows, this field contains the FORMATETCLINDEX value as described in [MSDN-FRMATCLNDX].

<23> Section 2.3.5: In Windows, this field contains values from the **ADVF** enumeration as described in [MSDN-ADVF].

<24> Section 2.3.8: Windows will fail to process the structure with the error DV\_E\_CLIPFORMAT (as specified in [MS-ERREF]) if the **MarkerOrLength** field contains a value other than 0x00000000, 0xffffffff, or 0xfffffffe and the value is greater than 0x00000190.

<25> Section 2.3.8: Windows will fail to process the structure with the error **DV\_E\_CLIPFORMAT** (as specified in [MS-ERREF]) if the **MarkerOrLength** field of the ClipboardFormatOrUnicodeString structure contains a value other than 0x0000000, 0xffffffff, or 0xfffffffe and the value is greater than 0x00000190.

# 6 Change Tracking

This section identifies changes that were made to this document since the last release. Changes are classified as Major, Minor, or None.

The revision class **Major** means that the technical content in the document was significantly revised. Major changes affect protocol interoperability or implementation. Examples of major changes are:

- A document revision that incorporates changes to interoperability requirements.
- A document revision that captures changes to protocol functionality.

The revision class **Minor** means that the meaning of the technical content was clarified. Minor changes do not affect protocol interoperability or implementation. Examples of minor changes are updates to clarify ambiguity at the sentence, paragraph, or table level.

The revision class **None** means that no new technical changes were introduced. Minor editorial and formatting changes may have been made, but the relevant technical content is identical to the last released version.

The changes made to this document are listed in the following table. For more information, please contact dochelp@microsoft.com.

Section	Description	Revision class
5 Appendix A: Product Behavior	Added Windows Server 2025 to the list of applicable products.	Major

# 7 Index

### A

Applicability 12

### В

BitmapPresentationObject packet 22

## С

Change tracking 48 Clipboard Format 11 ClipboardFormatHeader packet 23 ClipboardFormatOrAnsiString packet 28 ClipboardFormatOrUnicodeString packet 28 CLSID packet 13 Common data types 13 Common data types and fields 13 CompObjHeader packet 36 CompObjStream packet 36

## D

Data types 13 Data types and fields - common 13 Details common data types and fields 13 DEVMODEA packet 15 DIBPresentationObject packet 23 DVTARGETDEVICE packet 18

### Е

Embedded objects 9 EmbeddedObject packet (section 2.2.5 26, section 2.2.6 27) Examples OLENativeStream Structure 43 OLEPresentationStream Structure 41 OLEStream Structure - Embedded Object 39 OLEStream Structure - Linked Object 39 TOCENTRY Structure 42 Examples - overview 39

## F

Fields - vendor-extensible 12 FILETIME packet 14 Format Clipboard 11 OLE1.0 (section 1.3.3 11, section 2.2 20) OLE2.0 (section 1.3.3 11, section 2.3 28)

## G

Glossary 6

## I

Implementer - security considerations 44 Informative references 8 Introduction 6

[MS-OLEDS-Diff] - v20240423 Object Linking and Embedding (OLE) Data Structures Copyright © 2024 Microsoft Corporation Release: April 23, 2024 L

LengthPrefixedAnsiString packet 14 LengthPrefixedUnicodeString packet 15 Linked objects 10 Localization 12

#### Μ

MetaFilePresentationObject packet 21 MONIKERSTREAM packet 31

### Ν

Normative references 8

### 0

ObjectHeader packet 25 Objects embedded 9 linked 10 OLE1.0 Format (section 1.3.3 11, section 2.2 20) OLE2.0 Format (section 1.3.3 11, section 2.3 28) OLE2.0 streams 11 OLENativeStream packet 36 OLENativeStream Structure example 43 OLEPresentationStream packet 32 OLEPresentationStream Structure example 41 OLEStream packet 29 OLEStream Structure - Embedded Object example 39 OLEStream Structure - Linked Object example 39 Overview 13 Overview (synopsis) 9

### Ρ

PresentationObjectHeader packet 20 Product behavior 45

### R

References 8 informative 8 normative 8 RegisteredClipboardFormatPresentationObject packet 24 Relationship to protocols and other structures 11

### S

Security 44 Security - implementer considerations 44 StandardClipboardFormatPresentationObject packet 24 StandardPresentationObject packet 21 Streams - OLE2.0 11 Structures overview 13

### Т

TOCENTRY packet 35 TOCENTRY Structure example 42 Tracking changes 48

[MS-OLEDS-Diff] - v20240423 Object Linking and Embedding (OLE) Data Structures Copyright © 2024 Microsoft Corporation Release: April 23, 2024

#### V

Vendor-extensible fields 12 Versioning 12