# [MS-NAPOD]: Network Access Protection Protocols Overview

#### **Intellectual Property Rights Notice for Open Specifications Documentation**

- Technical Documentation. Microsoft publishes Open Specifications documentation for protocols, file formats, languages, standards as well as overviews of the interaction among each of these technologies.
- **Copyrights.** This documentation is covered by Microsoft copyrights. Regardless of any other terms that are contained in the terms of use for the Microsoft website that hosts this documentation, you may make copies of it in order to develop implementations of the technologies described in the Open Specifications and may distribute portions of it in your implementations using these technologies or your documentation as necessary to properly document the implementation. You may also distribute in your implementation, with or without modification, any schema, IDL's, or code samples that are included in the Open Specifications.
- **No Trade Secrets.** Microsoft does not claim any trade secret rights in this documentation.
- Patents. Microsoft has patents that may cover your implementations of the technologies described in the Open Specifications. Neither this notice nor Microsoft's delivery of the documentation grants any licenses under those or any other Microsoft patents. However, a given Open Specification may be covered by Microsoft <u>Open Specification Promise</u> or the <u>Community Promise</u>. If you would prefer a written license, or if the technologies described in the Open Specifications are not covered by the Open Specifications Promise or Community Promise, as applicable, patent licenses are available by contacting iplg@microsoft.com.
- Trademarks. The names of companies and products contained in this documentation may be covered by trademarks or similar intellectual property rights. This notice does not grant any licenses under those rights. For a list of Microsoft trademarks, visit <u>www.microsoft.com/trademarks</u>.
- Fictitious Names. The example companies, organizations, products, domain names, email addresses, logos, people, places, and events depicted in this documentation are fictitious. No association with any real company, organization, product, domain name, email address, logo, person, place, or event is intended or should be inferred.

**Reservation of Rights.** All other rights are reserved, and this notice does not grant any rights other than specifically described above, whether by implication, estoppel, or otherwise.

**Tools.** The Open Specifications do not require the use of Microsoft programming tools or programming environments in order for you to develop an implementation. If you have access to Microsoft programming tools and environments you are free to take advantage of them. Certain Open Specifications are intended for use in conjunction with publicly available standard specifications and network programming art, and assumes that the reader either is familiar with the aforementioned material or has immediate access to it.

[MS-NAPOD] — v20140502 Network Access Protection Protocols Overview

Copyright © 2014 Microsoft Corporation.

This document provides an overview of the Network Access Protection Protocols Overview Protocol Family. It is intended for use in conjunction with the Microsoft Protocol Technical Documents, publicly available standard specifications, network programming art, and Microsoft Windows distributed systems concepts. It assumes that the reader is either familiar with the aforementioned material or has immediate access to it.

A Protocol System Document does not require the use of Microsoft programming tools or programming environments in order to implement the Protocols in the System. Developers who have access to Microsoft programming tools and environments are free to take advantage of them.

#### Abstract

Network Access Protection (NAP) verifies the identities of users and the proper software configuration of client computers and system states, such as anti-virus software and anti-malware, through network access processes. Network access protection also provides mechanisms for the client to remediate problem states, such as out-of-date software or loading new anti-virus signatures. The Microsoft Windows® client and server operating systems implement a set of network access protection protocol standards, such as the Protocol Bindings for SoH [TNC-IF-TNCCSPBSoH]. That protocol is encapsulated in several other lower-level network protocols, including the Dynamic Host Configuration Protocol (DHCP) Extensions for Network Access Protection (NAP) [MS-DHCPN], the Protected Extensible Authentication Protocol [MS-PEAP], and the Remote Authentication Dial In User Service (RADIUS) [RFC2865].

This document describes the intended functionality of the NAP protocols and how they interact. It provides examples of some of the common user scenarios. It does not restate the processing rules and other details that are specific for each protocol. These details are described in the protocol specifications for each of the protocols and data structures.

Date	Revision History	Revision Class	Comments
03/30/2012	1.0	New	Released new document.
07/12/2012	1.0	No change	No changes to the meaning, language, or formatting of the technical content.
10/25/2012	1.0	No change	No changes to the meaning, language, or formatting of the technical content.
01/31/2013	1.0	No change	No changes to the meaning, language, or formatting of the technical content.
08/08/2013	2.0	Major	Significantly changed the technical content.
11/14/2013	2.0	No change	No changes to the meaning, language, or formatting of the technical content.
02/13/2014	2.0	No change	No changes to the meaning, language, or formatting of the technical content.
05/15/2014	2.0	No change	No changes to the meaning, language, or formatting of the technical content.

## **Revision Summary**

[MS-NAPOD] — v20140502 Network Access Protection Protocols Overview

Copyright © 2014 Microsoft Corporation.

[MS-NAPOD] — v20140502 Network Access Protection Protocols Overview

Copyright © 2014 Microsoft Corporation.

# Contents

1	Introduction	. 5
1	.1 Conceptual Overview	. 5
	1.1.1 Network Access Protection Concepts	
1	.2 Supported Deployment Scenarios	
	1.2.1 VPN Server	
	1.2.2 Network Access Devices/Servers	
	1.2.3 DHCP Servers	
	1.2.4 IPsec-Protected Networks	11
	1.2.5 Terminal Services Networks	
1	.3 Glossary	
	.4 References	
-		- /
2	Functional Architecture	20
2	.1 Overview	20
	2.1.1 Requesting Network Access	
	2.1.1.1 Overview	
	2.1.1.2 Internal Architecture	
	2.1.2 Relevant Standards	
	2.1.3 Relationship Between Standards and Microsoft Extensions	
2	.2 Protocol Summary	
	.3 Environment	
_	2.3.1 Dependencies on This System	
	2.3.2 Dependencies on Other Systems/Components	28
2	.4 Assumptions and Preconditions	
	.5 Use Cases	
-	2.5.1 Health Validation	
	2.5.2 Request Network Access	
	2.5.3 Remediation	
2	.6 Versioning, Capability Negotiation, and Extensibility	
	.7 Error Handling	
_	.8 Coherency Requirements	
	.9 Security	
	.10 Additional Considerations	
2		54
3	Examples	35
	.1 Example 1: Validate Health of NAP Client for IPsec Communication	
-	.2 Example 2: Validate Health of NAP Client for DHCP Communication	
4	Microsoft Implementations	43
	.1 Product Behavior	
		-
5	Change Tracking	44
6	Index	45

# **1** Introduction

This document provides an overview of the functionality and relationships of the protocols used in Network Access Protection (NAP). NAP verifies the identities of users and the proper software configuration of client computers and operating system states, such as anti-virus software and anti-malware, through network access processes.

NAP extends the Internet Engineering Task Force (IETF) network access architecture. Its primary extension is the introduction of client health evaluation as part of the process of determining network access. NAP uses underlying standards-based protocols for network access.

# **1.1 Conceptual Overview**

The Windows client/server operating systems implement a set of NAP protocols. These protocols are used when a client attempts to gain access to an enterprise network, such as an enterprise-based wireless LAN, **VPN server**, or an enterprise-wired Ethernet that is using DHCP or IEEE 802.1x [IEEE802.1X]. A goal of NAP is to allow enterprise network access to client systems that are properly configured and have performed security checks, such as anti-virus scanning with up-to-date anti-virus signatures.

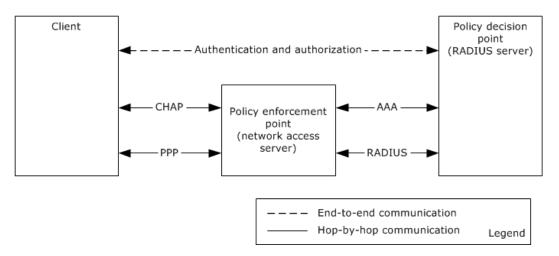
The IETF defines an architecture for network access based on the following three considerations:

- Data link protocols (Point-to-Point Protocol (PPP) as defined in [RFC1661] and Layer Two Tunneling Protocol (L2TP) as defined in [RFC2661])
- Authentication, Authorization, and Accounting (AAA) Protocols as defined in [RFC2903] (Remote Authentication Dial-In User Service (RADIUS) as defined in [RFC2866] and DIAMETER protocols)
- Policy Control (<u>[RFC2748]</u>)

In the IETF architecture, there are well-defined roles for the following:

- Client: Requests network access from a policy enforcement point (PEP).
- PEP: Performs network access control.
- Policy decision point (PDP): Makes access control decisions.

Common deployment of the IETF architecture consists of a host computer acting as a client, a dialup **network access server (NAS)** acting as a PEP, and a RADIUS server supplying the role of a PDP. In the dial-up case, the Network Access Protocol between the client and the PEP is PPP as specified in [RFC1661]. The process of **authentication** and **authorization** runs logically end-toend between the client and the PDP. The actual protocol mechanisms are **hop-by-hop** where the client only communicates with the NAS data link protocols and the NAS communicates with the RADIUS server to perform the actual authentication and authorization decisions.



#### Figure 1: IETF architecture for network access

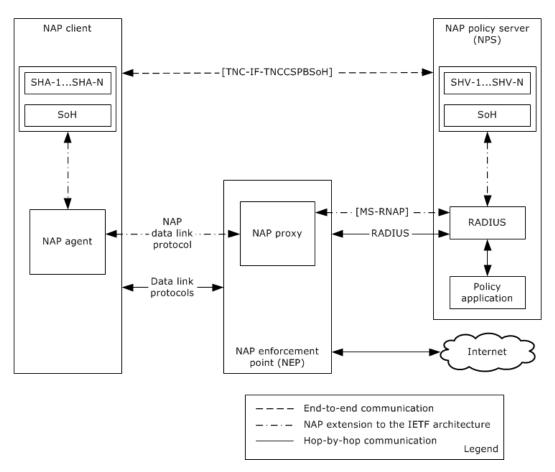
NAP is a minor extension of the IETF network access architecture. The primary extension is the introduction of client health evaluation as part of the process of determining network access. NAP uses underlying standards-based protocols for network access. NAP uses the authentication and authorization extension mechanisms of the data link protocols to implement the NAP health evaluation process. As such, the NAP architecture extends the IETF roles as follows:

- NAP enforcement point (NEP, an instance of a PEP): Performs network access control.
- NAP health policy Server (NPS) (an instance of a PDP): Formulates access control decisions, including health state evaluation.
- NAP client: Requests network access from the corresponding NEP/PEP, including client health information.

A secondary extension of NAP is that improperly configured clients or clients without a recent security scan may be directed to reconfigure their software or run up-to-date security software before the clients are allowed access to the enterprise network. This process is called **remediation**.

The NAP protocols allow verification of user and machine identities and checking a client's health state prior to allowing the client access to network resources. The health state can include the proper configuration of software, proper updates of systems software, access limits for specific hardware platforms, and executing security checking software on the client, such as anti-virus software and anti-malware to verify that a client computer is safe to use the network.

NAP has a pluggable architecture that allows client and server plug-ins to contribute to the evaluation of the client's statement of health (SoH). A client plug-in is called a system health agent (SHA) and the corresponding server side plug-in is called a system health validator (SHV). Windows-specific SHA and SHVs are described in [MS-WSH]. Other software packages, such as anti-virus software, can install an SHA to perform virus scanning and an SHV to keep track of the current version of signature files and acceptable results from a client scan.



### Figure 2: NAP extension to IETF architecture for network access

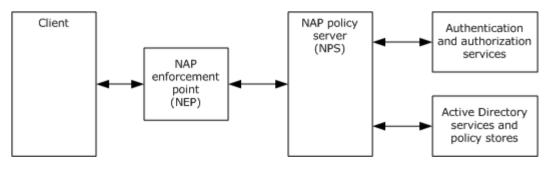
NAP introduces the primary NAP protocol, the Protocol Bindings for SoH [TNC-IF-TNCCSPBSoH], which operates between the NAP client and the NAP policy server. The client determines its state of health and then uses the SOH protocol to request validation of its health state by the NAP policy server. The SOH protocol is designed as a simple request/response protocol to work end-to-end between the NAP client and NAP policy server. It is designed to be encapsulated and transported by the NAP data link protocols in a hop-by-hop manner so that intervening NASes can establish network access state based on the results of the SOH protocol running between the NAP client and NAP policy server. Network access state can include allowing full enterprise network access or allowing only partial connectivity so that the NAP client has access to only those servers required for remediation. The Vendor-Specific RADIUS Attributes for Network Access Protection (NAP) Data Structure (RNAP) [MS-RNAP] allows the NAP communication to NAP policy servers.

## **1.1.1 Network Access Protection Concepts**

The following diagram depicts the NAP components.

[MS-NAPOD] — v20140502 Network Access Protection Protocols Overview

Copyright © 2014 Microsoft Corporation.



#### Figure 3: NAP components

Network Access Protection provides access control to networks based on an extensible list of constraints. The constraints come from an enterprise network administrator's policy for the network. The NAP client is a component on the client that aggregates the SoH of a client computer from multiple SHAs providing health information. For each SHA on the client, there is a corresponding SHV on the NPS. Successful evaluation of these constraints for a client by the SHVs on the NPS indicates that the client is healthy. There can be SHAs regarding the configuration of software, the configuration of client-based firewalls, the results of running anti-virus scans, the versions of security software, and so on.

A NAP client communicates with a NEP, an entity that either grants or restricts access to the enterprise network. In the enterprise network deployments, NEPs include VPN access servers, wireless LAN access servers, wired Ethernet switches, DHCP servers, and Remote Desktop gateways. In IPsec-capable networks, the logical NEP function is distributed across a certificate server and the IPsec component on all network servers in the network.

An NEP makes requests to an NPS to evaluate the health of the client making a network access request. Based on the evaluation of the client's health by the NPS, a NEP can either grant full or restricted network access to the client. Restricted access may include denying all access. An NPS may depend on Active Directory services [MS-ADOD] for identity information and authentication services [MS-AUTHSOD] and other group policy information [MS-GPOD] [MS-GPNAP].

An NPS may also direct the client to remediate any failures in health evaluation. Remediation may include upgrading the configuration of the client-based firewall, updating a software component to the latest version, and installing an updated set of anti-virus signatures and running a full scan. The client can take these directives, perform the required remediation, and then retry requesting network access with a new SoH.

## **1.2 Supported Deployment Scenarios**

NAP is implemented for the following network access deployment scenarios and their related data link protocols:

- VPN servers that implement either the Point-to-Point Tunneling Protocol (PPTP) Profile [MS-PTPT] or the Layer Two Tunneling Protocol (L2TP) [RFC2661].
- Network access devices that support IEEE 802.1x [IEEE802.1X].
- DHCP servers that implement the Dynamic Host Configuration Protocol (DHCP) Extensions for Network Access Protection (NAP) [MS-DHCPN].
- Internet Protocol security (IPsec) protected network resources that implement the Security Architecture for the Internet Protocol [RFC2401], the Windows Client Certificate Enrollment Protocol [MS-WCCE], and the Health Certificate Enrollment Protocol [MS-HCEP].

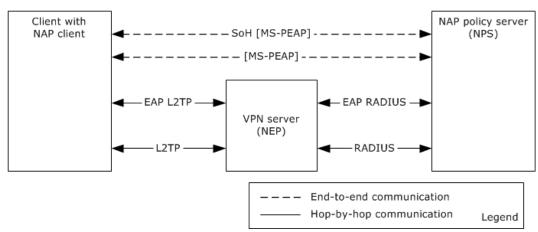
Remote Desktops that implement the Remote Desktop Gateway Server Protocol [MS-TSGU].

In each scenario, the client uses data link protocols that are specific to the network configuration. A client may have more than one simultaneous network configuration. The authentication and authorization phase for the base network access protocol for the scenario is extended to perform a Network Access Protection authorization where the client and NPS have an **end-to-end statement of health (SoH)** request/response exchange. The SoH is hop-by-hop transported, where the first hop is from the client to the **NAP enforcement point (NEP)**, and the second hop is from the NEP to the NAP health policy Server (NPS).

The first hop of transport of the SoH is specific to the scenario's base network access protocol. The client sends its SoH and the NEP then forwards the SoH to the NPS by using the RADIUS protocol. The NPS evaluates that SoH against the enterprise's network policy thereby determining the client's health, then the NPS sends an **SoHR** to the NEP either granting or restricting access. For each SHA on the client that contributed to the SoH, there is a corresponding SHV on the NPS that contributes to the SoHR. When restricting access, the NPS may optionally return a set of remediations that are required to be performed by the client prior to re-attempting network access. If remediations by the client are required, then a NPS may direct the NEP to provide some limited form of network access, such as a restricted virtual LAN (VLAN) or IP filtered access for the client to access network-based resources for remediation. This information is transported from the NPS to NEP by using RADIUS attributes [MS-RNAP].

The main protocol for NAP is the Protocol Bindings for SoH (SOH) [TNC-IF-TNCCSPBSoH]. Communicating SoH/SoHR messages between the NAP client and the NPS is accomplished by tunneling SOH [TNC-IF-TNCCSPBSoH] over the available protocols on a per-hop basis. If the NEP supports EAP, which is common for VPN and LAN switches, then SoH/SoHR messages are transported end-to-end by using the Protected Extensible Authentication Protocol (PEAP) [MS-PEAP] transport between the NAP client and the NPS. The PEAP protocol is an EAP method; therefore, on each hop, the SoH message is simply transported in EAP. A major feature of the PEAP protocol is that it provides strong cryptographic protection for communication between the NAP client and the NPS.

## 1.2.1 VPN Server



The following diagram shows how NAP is deployed with a VPN server.

### Figure 4: NAP deployment with VPN server

VPN servers are IP-based servers that are connected to the public Internet and which allow mobile computers, such as laptops, to securely tunnel enterprise-based traffic to enterprise networks

[MS-NAPOD] — v20140502 Network Access Protection Protocols Overview

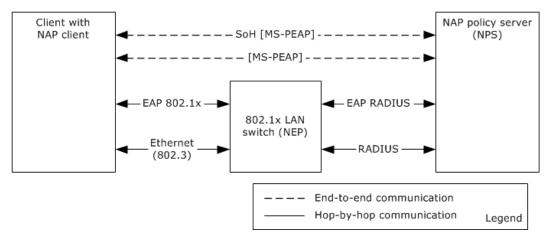
Copyright © 2014 Microsoft Corporation.

behind the VPN servers. There is a wide variety of base VPN server protocols, including the Layer Two Tunneling Protocol (L2TP) [RFC2661], the Point-to-Point Tunneling Protocol (PPTP) Profile [MS-PTPT], IP over SSL/HTTPS, and many vendor specific solutions [RFC2341]. VPN servers use EAP for their authentication and authorization protocols. EAP allows a variety of AAA protocols as it provides an extensible framework for AAA.

If the NPS determines that the client requires remediation, the NEP may install IP filters to allow the client to access network resources required for remediation, such as software distribution servers, **Group Policy servers**, or configuration file servers. After remediation, the client may retry gaining full access to the network to remove filtering.

# **1.2.2 Network Access Devices/Servers**

The following diagram shows how NAP is deployed with network access devices.



#### Figure 5: NAP deployment with network access devices

Network Access Devices are Layer Two ([ISO/IEC-7498-1]) network switches that use IEEE 802.1x access protocols to control access to enterprise networks such as wireless network access and wired Ethernet switches. A client authenticates and gets authorization from the Network Access Device by using the 802.1x protocol. NAP extends this authentication and authorization phase by using EAP ([RFC2716]) and EAP transports the SoH request/response protocol ([TNC-IF-TNCCSPBSoH]) between the client and Network Access Device, and then the Network Access Device uses RADIUS to transport the next hop from Network Access Device to the Network Policy Server. The NAP health policy server (NPS) evaluates the client's SoH request against network policy constraints.

If the NPS determines that the client requires remediation, the NAP enforcement point (NEP) does one of the following:

- Installs IP filters.
- Puts the client on a restricted remediation network such as a virtual LAN, to allow the client to
  access network resources required for remediation, such as software distribution servers with upto-date software, group policy servers, or configuration file servers.

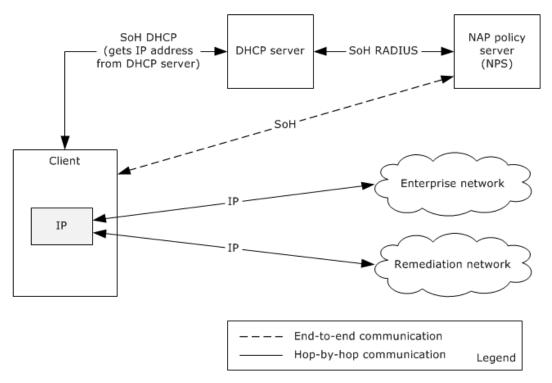
After remediation the client can retry to gain full access to the enterprise network.

## **1.2.3 DHCP Servers**

The following diagram shows how NAP is deployed with a DHCP Server.

[MS-NAPOD] — v20140502 Network Access Protection Protocols Overview

Copyright © 2014 Microsoft Corporation.



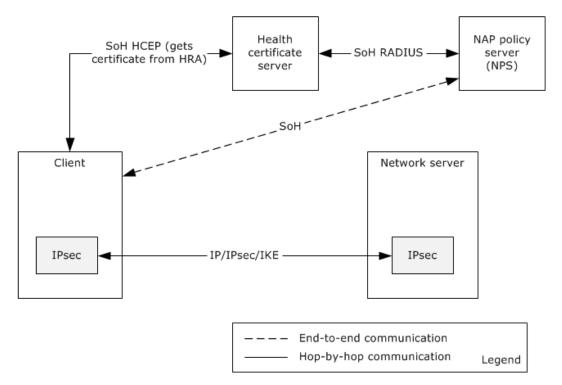
#### Figure 6: NAP deployment with DHCP server

Some enterprise networks control network access at Layer Three by controlling IP address assignment with DHCP ([RFC2131]). In this scenario, the SoH/SoHR is transported from the client to the DHCP server by using a DHCP option ([MS-DHCPN]). The DHCP server uses RADIUS to communicate with the NPS. Based on the policy evaluation by the NPS, the DHCP server can grant the client an IP address to use on the enterprise network, refuse to grant an IP address, or assign an IP address to a remediation network. The remediation network has servers that allow the client to perform remediation for updated software, new virus signatures used by anti-virus checkers, or scripts to configure host based firewalls on the client.

If the NPS determines that the client requires remediation, the DHCP server can give the client an IP address that has limited access to network resources to enable the client to access resources required to perform remediation. These resources can include software distribution servers, Group Policy servers, or configuration file servers. After remediation, the client retries accessing the network to obtain a new IP address that has full access to the enterprise network.

### **1.2.4 IPsec-Protected Networks**

The following diagram shows how NAP is deployed with IPsec-protected networks.



### Figure 7: NAP deployment with IPsec-protected networks

Internet Protocol security (IPsec) provides for fine-grained end-to-end protection among clients and network server resources, such as web, file, print, and application servers in an enterprise network. NAP uses a certificate-based approach to enable NAP for IPsec-protected networks. A NAP client requests a certificate using the Health Certificate Enrollment Protocol (HCEP) [MS-HCEP] and in the request sends the client's SoH, as defined in [MS-HCEP]. The certificate-granting server uses a NAP policy server to evaluate the client's health. If the client's health meets the enterprise network policy constraints, the certificate server grants the client a signed certificate for network access.

When a client accesses a network server, the client presents the health certificate to the network server. The certificate can be used by networked servers in the enterprise to validate the client's health. A client only requires one health certificate and usually obtains this certificate when the client's IP layer is initialized. Each client and network server has a NEP component in the IPsec layer and the IPsec layer in the network server can use the client certificate to determine whether the client should have IP access to the network server.

When a client initiates IP traffic with a network resource it starts an IPsec session with the destination network server. In that IPsec session initiation, the client starts an Internet Key Exchange (IKE) ([RFC2409] and [MS-IKEE]) to establish mutual authentication and to enable authorization of communication between the client and network server. The certificate containing the validated SoH for the client is used in the authentication and authorization phase of the IPsec/IKE protocols. The destination server can use the certificate to determine whether to authorize access to the server by allowing IPsec traffic with the client.

If the NPS determines that the client requires remediation the certificate server does not generate a health certificate for generic access to enterprise-networked resources. Resources required by clients, such as software distribution servers and file servers with configuration scripts, can be configured to not require a health certificate, and thus, the client can perform remediation by using

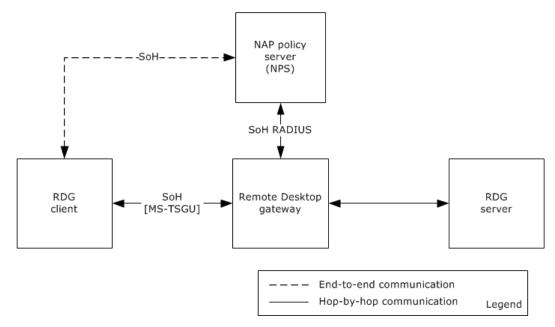
[MS-NAPOD] — v20140502 Network Access Protection Protocols Overview

Copyright © 2014 Microsoft Corporation.

non-IPsec data transport. After remediation, the client can retry an HCEP request to obtain a health certificate from the certificate server and then access enterprise-networked resources.

## **1.2.5** Terminal Services Networks

The following diagram shows how NAP is deployed with Remote Desktop networks.



#### Figure 8: NAP deployment with Remote Desktop networks

A **Remote Desktop Gateway client (RDG client)** can have its access to a remote desktop authorized by a Remote Desktop gateway [MS-TSGU]. NAP can use the Remote Desktop Gateway Server Protocol's authentication and authorization protocol phases for the evaluation of the client's SoH. The SoH request and SoHR are transported over the Remote Desktop Gateway Server Protocol. The Remote Desktop gateway then communicates with an NPS to evaluate the client's health. This gateway uses the response from the NPS to either grant or deny access, and it may also direct the client to a set of remediation servers to fix software configuration, virus signatures, and so on.

## 1.3 Glossary

The following terms are defined in [MS-GLOS]:

Active Directory authentication authorization domain domain controller (DC) Dynamic Host Configuration Protocol (DHCP) Extensible Authentication Protocol (EAP) globally unique identifier (GUID) Group Policy Group Policy server health policy server

[MS-NAPOD] — v20140502 Network Access Protection Protocols Overview

health registration authority (HRA) health state Hypertext Transfer Protocol over Secure Sockets Layer (HTTPS) Internet Protocol security (IPsec) Internet Protocol version 4 (IPv4) little-endian **Network Access Protection (NAP)** network access server (NAS) policy **Remote Authentication Dial-In User Service (RADIUS)** remediation server statement of health (SoH) statement of health response (SoHR) Secure Sockets Layer (SSL) Unicode Universal Naming Convention (UNC)

The following terms are defined in [MS-RNAP]:

#### vendor-specific attribute (VSA)

The following terms are defined in [MS-WSH]:

#### remediation

The following terms are specific to this document:

- **data link protocols:** Often called Layer Two protocols, data link protocols exist in the protocol layer just above the physical layer relative to the OSI protocol model. Data link protocols provide communication between two devices. Because there are many different ways to connect devices, there are many different data link protocols. Examples of data link protocols include PPP [2716], PPTP [MS-PTPT], IEEE 802 [IEEE802.1X], Wi-Fi, and IPsec.
- **DHCPN client:** A DHCP client that supports Network Access Protection, as specified in <u>MS-DHCPN</u>.
- **DHCPN server:** A DHCP server that supports Network Access Protection, as specified in <u>[MS-DHCPN]</u>.
- **DIAMETER:** An authentication, authorization, and accounting (AAA) protocol for computer networks and an alternative to **RADIUS**. The Diameter Base Protocol [RFC3588] defines the minimum requirements for an AAA protocol.
- **Dynamic Host Configuration Protocol (DHCP) Extensions for Network Access Protection** (NAP) Protocol: A protocol that extends the DHCP protocol [RFC2131] to include support for Network Access Protection, as specified in [MS-DHCPN].
- **EAP over LAN (EAPoL):** A network port authentication protocol used in IEEE 802.1X and developed to provide a generic network sign-on for accessing network resources. EAPoL is a simple encapsulation that can run over any LAN.
- **end-to-end:** A transport mechanism where application-specific functions reside on the end nodes or hosts of a network rather than in intermediary nodes, provided that the functions can be implemented "completely and correctly" in the end hosts.
- **HCPE client:** An HTTP client that supports Network Access Protection and X.509 certificate processing, as specified in [MS-HCEP].

[MS-NAPOD] — v20140502 Network Access Protection Protocols Overview

Copyright © 2014 Microsoft Corporation.

- **HCPE server:** An HTTP server that supports Network Access Protection and X.509 certificate retrieval, as specified in [MS-HCEP].
- **Health Certificate Enrollment Protocol (HCEP):** A protocol that extends the HTTP protocol [RFC2616] to include support for Network Access Protection, as specified in [MS-HCEP].
- **health:** The condition of a computer with respect to the state and configuration of securityrelated components, operating system updates, applications, and configuration settings. For example, whether the latest updates (especially security-related) for the operating system and prescribed security applications or tools are installed, as well as the use and configuration of security technologies, such as anti-malware software and host-based firewalls.
- **healthy:** A system is deemed to be healthy, or compliant, when its **health** is compliant with the system health requirements of the enterprise. Unhealthy, or noncompliant, implies a system that is not compliant with system health requirements.
- **health requirement server:** A computer that provides current system health state for NAP health policy servers. For example, a health requirement server for an anti-virus program that tracks the latest version of the anti-virus signature file.
- **hop-by-hop:** A transport mechanism in which chunks of data are forwarded from node to node in a network using a store-and-forward manner involving a source node, destination node, and intermediate nodes. Hop-by-hop transport enables data to be forwarded even when the path between the source and destination nodes is not permanently connected during communication.
- **NAP administration server:** A component of the NAP health policy server. The NAP administration server facilitates communication between the NAP health policy server and the system health validator (SHV). The NAP administration server component is provided with the NAP platform.
- **NAP agent:** The main software component on the NAP client. It is responsible for executing NAPrelated operations, such as fetching the NAP configuration, creating the correlation ID, determining which transport protocol to use, and so on.
- **NAP client:** A computer capable of examining and reporting on its health, and requesting for and using network resources. The NAP client is the set of NAP components installed and running on a Windows client. The NAP client is responsible for executing NAP-related operations on the client side. The NAP client is also responsible for collecting health information on the client, composing the health information into an SoH [TNC-IF-TNCCSPBSoH], and sending the SoH to a NEP.
- **NAP data link protocol:** A NAP-capable protocol that transports NAP information between the NAP client and the NAP enforcement point (NEP). These protocols include [MS-DHCPN], [MS-HCEP], and [MS-TSGU].
- **NAP enforcement point (NEP):** A computer acting as a server that enforces Network Access Protection. Examples of NEPs are VPN Servers, DHCP Servers, Remote Desktop gateways, 802.1x Routers, and Health Registration Authority Servers.
- **NAP health policy server (NPS):** A computer acting as a server that stores health requirement policies and provides health state validation for NAP clients.
- **NAP protocol gateway:** The main software component on the NAP enforcement point (NEP). It is responsible for transferring data from the NAP data link protocol (as defined in [MS-DHCPN], [MS-HCEP], [MS-TSGU]) servers to the [MS-RNAP] client, or vice-versa.

[MS-NAPOD] — v20140502 Network Access Protection Protocols Overview

Copyright © 2014 Microsoft Corporation.

- **policy decision point (PDP):** The point where policy decisions are made. In the case of NAP, this is the NAP health policy server [RFC2753].
- **policy enforcement point (PEP):** The point where the policy decisions are actually enforced [RFC2753].
- **policy engine:** The main software component on the NAP health policy server (NPS). It is responsible for executing the connection, network and health policies, as well as sending the SoH message to the SOH protocol [TNC-IF-TNCCSPBSoH] server for validation.
- **Protected Extensible Authentication Protocol (PEAP):** An extension to the Extensible Authentication Protocol (EAP) that adds security services to the EAP methods.
- **restricted network:** A network on which noncompliant systems are placed, preventing their access to compliant systems. The restricted network may contain remediation servers so that noncompliant clients can update their configurations to comply with system health requirements.
- **Remote Desktop Gateway client (RDG client):** A client that facilitates the access of authorized users of remote computers on the private network accessible via Internet, using the Remote Desktop Gateway Server Protocol [MS-TSGU].
- **Remote Desktop Gateway server (RDG server):** A server that allows authorized remote users from the Internet to connect to resources on a private network via the Remote Desktop Gateway Server Protocol [MS-TSGU].
- **Remote Desktop Gateway Server Protocol:** A protocol that is primarily used for tunneling client-to-server traffic across firewalls when the Remote Desktop Gateway server (RDG server) is deployed in the perimeter network of an intranet, as specified in [MS-TSGU].
- **statement of health ReportEntry (SoH ReportEntry):** A collection of data that represents a specific aspect of the **health state** of a client.
- statement of health response ReportEntry (SoHR ReportEntry): A collection of data that represents the evaluation of a specific aspect of the health state of a client, according to network policies.
- system health agent (SHA): The client components that make declarations on a specific aspect of the client health state and generate an SoH ReportEntry.
- system health validator (SHV): The server counterpart to the system health agent (SHA), which is responsible for verifying the declarations of client health state made by the respective SHA. The SHV generates an SoHR ReportEntry.
- Vendor-Specific RADIUS Attributes for Network Access Protection (NAP) Data Structure (RNAP): The Microsoft RADIUS VSAs that are implemented in the Windows operating system as specified in [MS-RNAP].
- virtual private network (VPN): A network that provides secure access to a private network over public infrastructure.
- **VPN client:** A client that makes remote resources of another network available in a secure way.
- **VPN connection:** A connection that transfers private data across the public network using the routing infrastructure of the Internet.

[MS-NAPOD] — v20140502 Network Access Protection Protocols Overview

Copyright © 2014 Microsoft Corporation.

**VPN server:** A server that makes remote resources of another network available in a secure way.

- **Windows Client Certificate Enrollment Protocol (WCCE):** A protocol used by a health registration authority (HRA) to obtain a signed health certificate for issuing to NAP clients that are compliant with health policy in an IPsec configuration, as specified in <u>[MS-WCCE]</u>.
- **Windows Security Health Agent (WSHA):** Reports the system security health state (Windows Security Center) to the Windows Security Health Validator (WSHV), as specified in <u>[MS-WSH]</u>.
- **Windows Security Health Validator (WSHV):** Responds to the report received from the Windows Security Health Agent (WSHA). If the status reported by the WSHA does not comply with the defined security health policy, the response from the WSHV includes quarantine and remediation instructions as specified in [MS-WSH].

The following protocol abbreviations are used in this document:

AAA: Authentication, Authorization, and Accounting (AAA) Protocols, as defined in [RFC2903].

**DHCPN:** Dynamic Host Configuration Protocol (DHCP) Extensions for Network Access Protection (NAP) Protocol, as defined in [MS-DHCPN].

HCEP: Health Certificate Enrollment Protocol, as defined in [MS-HCEP].

L2TP: Layer Two Tunneling Protocol, as defined in [RFC2661].

**PEAP:** Protected Extensible Authentication Protocol, as defined in [MS-PEAP].

PPP: Point-to-Point Protocol (PPP), as defined in [RFC1661].

**PPTP:** Point-to-Point Tunneling Protocol (PPTP) Profile, as defined in [MS-PTPT].

**RNAP:** Vendor-Specific RADIUS Attributes for Network Access Protection (NAP) Data Structure (RNAP), as defined in [MS-RNAP].

**SOH:** Protocol Bindings for SoH, as defined in [TNC-IF-TNCCSPBSoH].

### 1.4 References

References to Microsoft Open Specification documents do not include a publishing year because links are to the latest version of the documents, which are updated frequently. References to other documents include a publishing year when one is available.

[IEEE802.1X] Institute of Electrical and Electronics Engineers, "IEEE Standard for Local and Metropolitan Area Networks - Port-Based Network Access Control", December 2004, http://ieeexplore.ieee.org/iel5/9828/30983/01438730.pdf

[ISO/IEC-7498-1] ISO/IEC, "Information technology -- Open Systems Interconnection -- Basic Reference Model -- The Basic Model", ISO/IEC 7498-1, November 1994, http://www.iso.org/iso/iso\_catalogue/catalogue\_tc/catalogue\_detail.htm?csnumber=20269

**Note** There is a charge to download the specification.

[MS-ADOD] Microsoft Corporation, "Active Directory Protocols Overview".

[MS-APDS] Microsoft Corporation, "Authentication Protocol Domain Support".

[MS-AUTHSOD] Microsoft Corporation, "Authentication Services Protocols Overview".

[MS-NAPOD] — v20140502 Network Access Protection Protocols Overview

Copyright © 2014 Microsoft Corporation.

[MS-CERSOD] Microsoft Corporation, "Certificate Services Protocols Overview".

[MS-DHCPM] Microsoft Corporation, "<u>Microsoft Dynamic Host Configuration Protocol (DHCP) Server</u> <u>Management Protocol</u>".

[MS-DHCPN] Microsoft Corporation, "<u>Dynamic Host Configuration Protocol (DHCP) Extensions for</u> <u>Network Access Protection (NAP)</u>".

[MS-GLOS] Microsoft Corporation, "Windows Protocols Master Glossary".

[MS-GPNAP] Microsoft Corporation, "Group Policy: Network Access Protection (NAP) Extension".

[MS-GPOD] Microsoft Corporation, "Group Policy Protocols Overview".

[MS-HCEP] Microsoft Corporation, "Health Certificate Enrollment Protocol".

[MS-IKEE] Microsoft Corporation, "Internet Key Exchange Protocol Extensions".

[MS-PEAP] Microsoft Corporation, "Protected Extensible Authentication Protocol (PEAP)".

[MS-PTPT] Microsoft Corporation, "Point-to-Point Tunneling Protocol (PPTP) Profile".

[MS-RDSOD] Microsoft Corporation, "Remote Desktop Services Protocols Overview".

[MS-RNAP] Microsoft Corporation, "<u>Vendor-Specific RADIUS Attributes for Network Access Protection</u> (NAP) Data Structure".

[MS-SNTP] Microsoft Corporation, "Network Time Protocol (NTP) Authentication Extensions".

[MS-TLSP] Microsoft Corporation, "Transport Layer Security (TLS) Profile".

[MS-TSGU] Microsoft Corporation, "Terminal Services Gateway Server Protocol".

[MS-WCCE] Microsoft Corporation, "Windows Client Certificate Enrollment Protocol".

[MS-WSH] Microsoft Corporation, "<u>Windows Security Health Agent (WSHA) and Windows Security</u> <u>Health Validator (WSHV) Protocol</u>".

[RFC1661] Simpson, W., Ed., "The Point-to-Point Protocol (PPP)", STD 51, RFC 1661, July 1994, http://www.ietf.org/rfc/rfc1661.txt

[RFC2131] Droms, R., "Dynamic Host Configuration Protocol", RFC 2131, March 1997, http://www.ietf.org/rfc/rfc2131.txt

[RFC2132] Alexander, S., and Droms, R., "DHCP Options and BOOTP Vendor Extensions", RFC 2132, March 1997, <u>http://www.ietf.org/rfc/rfc2132.txt</u>

[RFC2315] Kaliski, B., "PKCS #7: Cryptographic Message Syntax Version 1.5", RFC 2315, March 1998, <u>http://www.ietf.org/rfc/rfc2315.txt</u>

[RFC2341] Valencia, A., Littlewood, M., and Kolar, T., "Cisco Layer Two Forwarding (Protocol) "L2F"", RFC 2341, May 1998, <u>http://www.ietf.org/rfc/rfc2341.txt</u>

[RFC2401] Kent, S., and Atkinson, R., "Security Architecture for the Internet Protocol", RFC 2401, November 1998, <u>http://www.ietf.org/rfc/rfc2401.txt</u>

[RFC2409] Harkins, D., and Carrel, D., "The Internet Key Exchange (IKE)", RFC 2409, November 1998, <u>http://www.ietf.org/rfc/rfc2409.txt</u>

[MS-NAPOD] — v20140502 Network Access Protection Protocols Overview

Copyright © 2014 Microsoft Corporation.

[RFC2548] Zorn, G., "Microsoft Vendor-Specific RADIUS Attributes", RFC 2548, March 1999, http://www.ietf.org/rfc/rfc2548.txt

[RFC2616] Fielding, R., Gettys, J., Mogul, J., et al., "Hypertext Transfer Protocol -- HTTP/1.1", RFC 2616, June 1999, <u>http://www.ietf.org/rfc/rfc2616.txt</u>

[RFC2661] Townsley, W., Valencia, A., Rubens, A., et al., "Layer Two Tunneling Protocol L2TP", RFC 2661, August 1999, <u>http://www.ietf.org/rfc/rfc2661.txt</u>

[RFC2716] Aboba, B., and Simon, D., "PPP EAP TLS Authentication Protocol", RFC 2716, October 1999, <u>http://www.ietf.org/rfc/rfc2716.txt</u>

[RFC2748] Durham, D., Boyle, J., Cohen, R., et al., "The COPS (Common Open Policy Service) Protocol", RFC 2748, January 2000, <u>http://www.ietf.org/rfc/rfc2748.txt</u>

[RFC2753] Yavatkar, R., Pendarakis, D., and Guerin, R., "A Framework for Policy-based Admission Control", RFC 2753, January 2000, <u>http://www.ietf.org/rfc/rfc2753.txt</u>

[RFC2865] Rigney, C., Willens, S., Rubens, A., and Simpson, W., "Remote Authentication Dial In User Service (RADIUS)", RFC 2865, June 2000, <u>http://www.ietf.org/rfc/rfc2865.txt</u>

[RFC2866] Rigney, C., "RADIUS Accounting", RFC 2866, June 2000, http://www.ietf.org/rfc/rfc2866.txt

[RFC2903] de Laat, C., Gross, G., Gommans, L., et al., "Generic AAA Architecture", RFC 2903, August 2000, <u>http://www.ietf.org/rfc/rfc2903.txt</u>

[RFC3280] Housley, R., Polk, W., Ford, W., and Solo, D., "Internet X.509 Public Key Infrastructure Certificate and Certificate Revocation List (CRL) Profile", RFC 3280, April 2002, http://www.ietf.org/rfc/rfc3280.txt

[RFC3579] Aboba, B., and Calhoun, P., "RADIUS (Remote Authentication Dial In User Service) Support For Extensible Authentication Protocol (EAP)", RFC 3579, September 2003, <u>http://www.ietf.org/rfc/rfc3579.txt</u>

[RFC3588] Calhoun, P., Loughney, J., Guttman, E., et al., "Diameter Base Protocol", RFC 3588, September 2003, <u>http://www.ietf.org/rfc/rfc3588.txt</u>

[RFC3748] Aboba, B., Blunk, L., Vollbrecht, J., et al., "Extensible Authentication Protocol (EAP)", RFC 3748, June 2004, <u>http://www.ietf.org/rfc/rfc3748.txt</u>

[RFC4306] Kaufman, C., "Internet Key Exchange (IKEv2) Protocol", RFC 4306, December 2005, http://www.ietf.org/rfc/rfc4306.txt

[RFC4559] Jaganathan, K., Zhu, L., and Brezak, J., "SPNEGO-based Kerberos and NTLM HTTP Authentication in Microsoft Windows", RFC 4559, June 2006, <u>http://www.ietf.org/rfc/rfc4559.txt</u>

[TNC-IF-TNCCSPBSoH] TCG, "TNC IF-TNCCS: Protocol Bindings for SoH", version 1.0, May 2007, http://www.trustedcomputinggroup.org/resources/tnc iftnccs protocol bindings for soh version 1 0/

[TNC-IF-TNCCSTLVB] TCG, "TNC IF-TNCCS: TLV Binding", version 2.0, January 2010, http://www.trustedcomputinggroup.org/files/resource\_files/495CA3DD-1D09-3519-AD0043966E821ECB/IF-TNCCS\_TLVBinding\_v2\_0\_r16a.pdf

[MS-NAPOD] — v20140502 Network Access Protection Protocols Overview

Copyright © 2014 Microsoft Corporation.

# 2 Functional Architecture

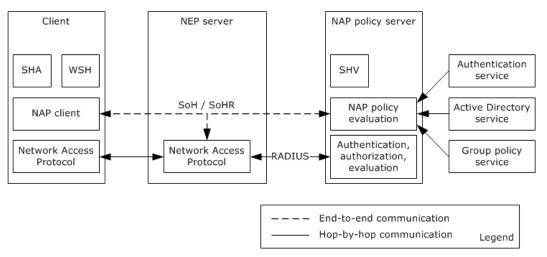
NAP provides network management and control services for the following tasks:

- Network administrators configure network access policies, including health requirements for clients. These policies impact the behavior of NPS and NEP.
- Network access requests by a client are authenticated and authorized when a network interface is initialized or there is a change in network configuration. Authorization takes the network access policies into account. Network interfaces may initialize due to an external event, such as plugging an Ethernet cable into an Ethernet switch port, or through user demand, such as when a user requests VPN access to an enterprise network.
- Clients can attempt to correct their health status via remediation to gain subsequent access to the network.

This document focuses on the network access request task.

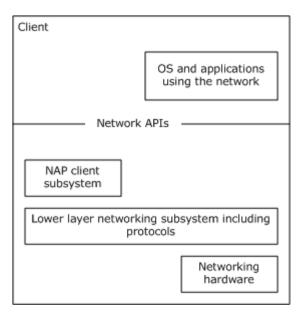
## 2.1 Overview

The following figure shows the high-level interactions between the NAP components and other external services, such as the Authentication service, **Active Directory** service, and **Group Policy** service.



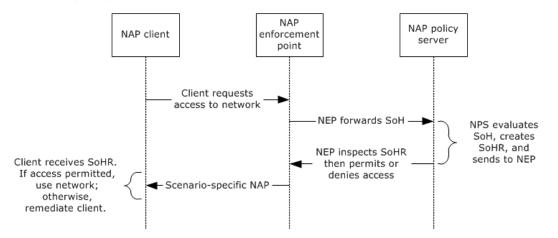
#### Figure 9: NAP interaction with other systems and components

NAP affects the network layer in the system from a higher level. The following figure shows NAP operating on the client computer.



#### Figure 10: Client component relationship

The **NAP data link protocol** controls client access to the network by operating between the client and a NEP. All system and user application networking on the client may be affected by the NAP data link protocol because the NAP data link protocol determines access to the network. NAP works with the authentication and authorization phases of the NAP data link protocol that runs when the client's networking subsystem is being initialized or reconfigured. At this time, the NAP client requests the health state from all **system health agents (SHA)** and creates a statement of health (SoH). The SoH is then encapsulated based on the NAP data link protocol and communicated to the NEP. The NEP asks the NPS to evaluate the client's SoH against the health policy for the network. The NPS generates an SoHR and sends the SoHR back to the NEP. The NEP may use the SoHR from the NPS to deny or restrict network access by the client. The NEP sends the SoHR back to the NAP client by using the NAP data link protocol. The following figure shows the interaction between the NAP client, NEP, and NPS.



#### Figure 11: Interaction between NAP client, NAP enforcement point, and NAP policy server

NAP supports the following data link protocols:

[MS-NAPOD] — v20140502 Network Access Protection Protocols Overview

Copyright © 2014 Microsoft Corporation.

Release: Thursday, May 15, 2014

21 / 45

- IEEE 802.1x for wired and wireless LANS
- L2TP and PPTP for VPN access, Authentication and Authorization supported by EAP [RFC3748]
- DHCP for IP networks that use DHCP for IP configuration management of clients
- IPsec for IP-based networks that support IPsec
- Remote Desktop Gateway Server Protocol

For each NAP data link protocol, there is a corresponding method for transporting the SoH over the access protocol as follows:

- IEEE 802.1x supporting EAP over LAN (EAPoL): SoH is encapsulated in PEAP over EAPoL
- VPN protocols supporting EAP: SoH is encapsulated in PEAP over EAP
- DHCP: SoH is encapsulated as DHCP options [MS-DHCPN]
- IPsec: SoH is encapsulated in a certificate request and the SoH response (SoHR) is encoded in a certificate [MS-HCEP]
- Remote Desktop: SoH is transported in the Remote Desktop Gateway Server Protocol [MS-TSGU]

## **NAP Policy Server (NPS)**

NAP policy servers are RADIUS servers [RFC2865]. NAP provides mechanisms to encapsulate SoH requests/responses (SoHRs) on top of RADIUS exchanges between a NEP and NPS. An NPS may use Authentication Services [MS-AUTHOD], Active Directory service [MS-ADOD], and Group Policy servers [MS-GPOD] [MS-GPNAP] to evaluate a client's SoH. The NPS may also log NAP transactions.

When a NEP is communicating with an NPS, the NEP is acting as a RADIUS client and the NPS is acting as a RADIUS server. RADIUS has direct support for using EAP [RFC3579]. In the cases where the client/NEP communication is not transported over EAP, SoH messages are directly transported as RADIUS attributes. It should be noted that these encapsulations place limits on the size of SoH messages.

NPSes support the extensible model for System Health Validators (SHVs) by using an API. Each SHV registers with a callback interface when it is configured into the NPS. When a RADIUS request contains an SoH that includes content for a particular SHV, the corresponding SHV is invoked by the NPS with that content as a parameter of the invocation. An SHV may send content back in its part of the response to the SoH request with information related to remediation of the client with respect to the SHA. In this manner, SOH is implicitly a transport for SHA/SHV communication through the SOH request/response protocol. It should be noted that the SOH request/response mechanism is a simple, two-legged protocol: one request and one corresponding response [TNC-IF-TNCCSPBSoH].

### Policy Backend Databases

There are several backend services used by the NPS. Authentication services [MS-AUTHSOD] are used to authenticate user and client machine identities. Active Directory service [MS-ADOD] is used to store user and machine based policies and to group users and machines into logical groupings to simplify administration. Group Policy servers [MS-GPOD] are used to configure, manage, and distribute policies across clients and replicated servers.

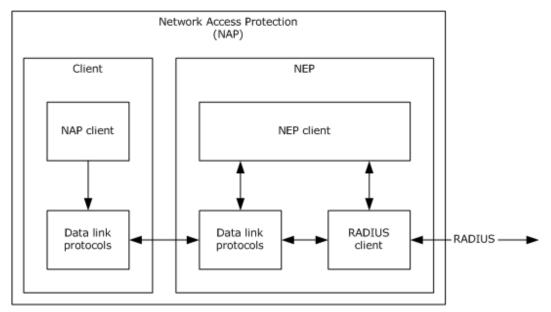
## 2.1.1 Requesting Network Access

This section describes the network access authentication and authorization process used by NAP. Network access authentication and authorization is used as follows:

- To optionally identify user and machine identities.
- To allow the NPS to use user and machine identities to determine network access policy with respect to permitting or denying network access.
- To extend the authentication and authorization steps of the data link protocols to allow for the SOH request/response protocol. In the request phase, the client creates an SoH and sends it to the NPS to use to determine if the client should have network access. The NPS sends the SoH response (SoHR) back to the client via the NEP, and the NEP can grant or limit network access based on the SoH response (SoHR).

## 2.1.1.1 Overview

The following figure depicts the black box diagram for the NAP architecture. In the figure, the components on the client computer are the NAP client, the Network Access protocol components that implement the data link protocols, and the components on the NEP: for example, a NEP consists of data link protocols, and a RADIUS client component for communication with a NPS. The NAP client calls the low-level data link protocols to send the Statement of Health to the NEP, and to send any other parameters required for network access, such as authentication credentials for user and machine identities.



#### Figure 12: Black box diagram for the NAP architecture

## 2.1.1.2 Internal Architecture

The following figure depicts the client architecture of NAP. The data link and NAP protocols are as follows:

### NAP protocols:

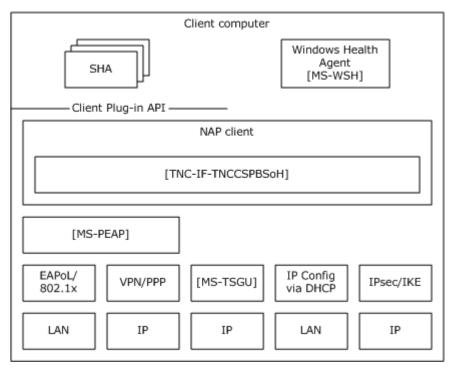
[MS-NAPOD] — v20140502 Network Access Protection Protocols Overview

Copyright © 2014 Microsoft Corporation.

- Protocol Bindings for SoH [TNC-IF-TNCCSPBSoH]
- Windows Security Health Agent (WSHA) and Windows Security Health Validator (WSHV) Protocol [MS-WSH]
- Authentication Protocol Domain Support [MS-APDS] with NTLM pass-through [RFC4559]

## Data link protocols:

- Protected Extensible Authentication Protocol (PEAP) [MS-PEAP]
- PPP EAP TLS Authentication Protocol [RFC2716]
- IEEE Standard for Local and Metropolitan Area Networks Port-Based Network Access Control [IEEE802.1X]
- Dynamic Host Configuration Protocol (DHCP) Extensions for Network Access Protection (NAP) [MS-DHCPN]
- Health Certificate Enrollment Protocol [MS-HCEP]
- Remote Desktop Gateway Server Protocol [MS-TSGU]



### Figure 13: White box diagram of client architecture for multiple scenarios/protocols

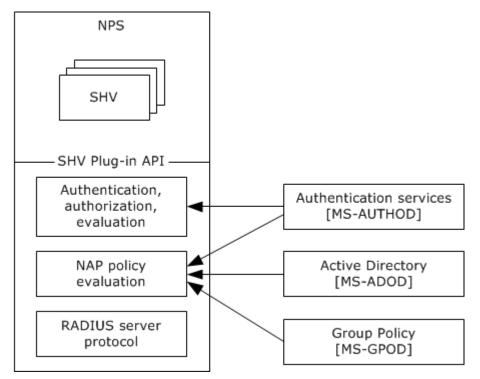
In the client, there are five parallel NAP data link protocol stacks that support the five scenarios for NAP (section 1.2) and across these stacks many of the components are shared. For example, PEAP [MS-PEAP] is used for the 802.1x scenarios and also for the VPN scenario. For this reason, it should be noted that stacks can execute simultaneously as the client can have multiple network interfaces, or the network administrator can configure a layered approach to NAP. The latter situation can occur when NAP is used for wired Ethernet access using the IEEE 802.1x stack and fine-grained, end-to-end IPsec NAP enforcement for all client/server communication being used with the IPsec stack.

[MS-NAPOD] — v20140502 Network Access Protection Protocols Overview

Copyright © 2014 Microsoft Corporation.

An NPS is a RADIUS server that has been extended for NAP. As such, NAP-related RADIUS attributes [MS-RNAP] from a network access RADIUS request are passed to a NAP policy evaluation engine that processes the SoH request. In the SoH request, there may be sections from several SHAs on the client. The corresponding SHV for each equivalent SHA is invoked to process its section of the SoH request and provides a portion of the SoH response (SoHR). The NAP policy evaluation engine uses several external services, such as authentication services and Active Directory services. NAP related policies may be stored in Active Directory or in files.

The following figure depicts the server-side NAP architecture for an NPS.



## Figure 14: Server-side NAP architecture for NPS

# 2.1.2 Relevant Standards

The NAP protocols use and extend the following standards:

- Dynamic Host Configuration Protocol [RFC2131]
- PPP EAP TLS Authentication Protocol [RFC2716]
- Security Architecture for the Internet Protocol [RFC2401] and The Internet Key Exchange (IKEv2) [RFC4306], X.509 Certificates
- IEEE Standard for Local and Metropolitan Area Networks Port-Based Network Access Control [IEEE802.1X] and EAPoL
- Remote Authentication Dial In User Service (RADIUS) [RFC2865]

[MS-NAPOD] — v20140502 Network Access Protection Protocols Overview

Copyright © 2014 Microsoft Corporation.

 Protocol Bindings for SoH [TNC-IF-TNCCSPBSoH] adopted by the Trusted Computing Group (TCG) as an interoperable implementation of the Trusted Network Connect Protocol IF-TNCCS [TNC-IF-TNCCSTLVB] [TNC-IF-TNCCSPBSoH]

## 2.1.3 Relationship Between Standards and Microsoft Extensions

For details about these relationships, refer to the Normative References section of the individual protocol technical documents.

## **DHCP Extensions for NAP** [MS-DHCPN]:

- Details the DHCP vendor-specific options used for transport of the SoH request and NAP data and how the SoH response (SoHR) is transported over DHCP.
- Details the DHCP options used for transport of remediation information.

## **RADIUS Protocol Extensions for NAP** [MS-RNAP]:

- Details the RADIUS attributes used by NAP on a per-scenario basis.
- Details the RADIUS attributes used to transport the SoH request.
- Details the RADIUS attributes used to transport remediation information to a NEP from the NPS.

## Health Certificate Enrollment Protocol [MS-HCEP]:

 Details the certificate enrollment protocol and X.509 certificates used by NAP for IPsec-protected networks.

### **Protected Extensible Authentication Protocol** [MS-PEAP]:

 Details a TLS protected end to end authentication method between client and NPS that is implemented as an EAP method [RFC2716].

## 2.2 Protocol Summary

The following tables provide a comprehensive list of the NAP member protocols, where the protocols are grouped according to their primary purpose for NAP deployment.

Protocol name	Description	Short name
Dynamic Host Configuration Protocol (DHCP) Extensions for Network Access Protection (NAP)	DHCP is used by clients to configure their IP stack including address, DNS hosts, and so on.	[ <u>MS-</u> DHCPN]
Microsoft Dynamic Host Configuration Protocol (DHCP) Server Management Protocol	As previously mentioned, DHCP is used by clients to configure their IP stack including their IP address, DNS servers, gateways, and so on. This document details extensions and implementation decisions made by Microsoft.	[ <u>MS-</u> DHCPM]

The following protocols enable NAP for IP Configuration access.

The following protocols enable NAP for VPN access and LAN access.

[MS-NAPOD] — v20140502 Network Access Protection Protocols Overview

Copyright © 2014 Microsoft Corporation.

Protocol name	Description	Short name
Protected Extensible	PEAP specifies the EAP method for end-to-end TLS-	<u>[MS-</u>
Authentication Protocol (PEAP)	protected EAP between the client/NEP and NPS [RFC2716].	<u>PEAP]</u>

The following protocols enable NAP for IPsec access.

Protocol name	Description	Short name
Health Certificate Enrollment Protocol (HCEP)	HCEP details how the client enrolls for a health certificate based on its SoH. This certificate is then used by the IPsec layer to perform network access enforcement.	[ <u>MS-</u> <u>HCEP]</u>
Internet Key Exchange Protocol	This document details extensions to and differences from the IETF IKE standards as made by Microsoft.	[ <u>MS-</u> IKEE]

The following protocols enable NAP for Remote Desktop access.

Protocol name	Description	Short name
Remote Desktop Gateway Server Protocol	Remote Desktop is a Microsoft Protocol that allows thin clients to run displays from a terminal server supporting many clients.	[ <u>MS-</u> TSGU]

The following protocols are used by NAP policy servers (NPS).

Protocol name	Description	Short name
Vendor-Specific RADIUS Attributes for Network Access Protection (NAP) Data Structure (RADIUS)	RADIUS allows for NAP communication to NAP policy servers.	[ <u>MS-</u> <u>RNAP]</u>

The following protocols enable SoH communication.

Protocol name	Description	Short name
Protocol Bindings for SoH	Specifies the format and message exchange of SoH request and SoH response (SoHR) messages.	[TNC-IF- TNCCSPBSoH]
Windows Security Health Agent (WSHA) and Windows Security Health Validator (WSHV) Protocol	The WSHA reports the system security health state (Windows Security Center) to the WSHV which responds with quarantine and remediation instructions if the status reported is not compliant with the defined security health policy.	[MS-WSH]

# 2.3 Environment

The following sections identify the context in which the system exists. This includes the systems that use the interfaces provided by this system of protocols, other systems that depend on this system, and, as appropriate, how components of the system communicate.

[MS-NAPOD] — v20140502 Network Access Protection Protocols Overview

Copyright © 2014 Microsoft Corporation.

27 / 45

# 2.3.1 Dependencies on This System

Because NAP determines whether or not a client has access to the network, any system or protocol that accesses the network is influenced by this system. In general, applications and OS software are not direct consumers of interfaces from NAP because the NAP protocols strictly manage low-level network connectivity. As such, a client's network layer can be thought of as a customer of NAP functionality. NAP functionality is invoked based on network initialization and configuration change events in the client's system.

**Windows Update:** NAP policies usually mandate keeping operating system software up-to-date. As such, remediation may require a client to update its software.

**Remote Desktop Services System:** The functionality for securely connecting remote clients and servers, for channeling communication between components of remote clients and servers, and for managing servers as specified in [MS-RDSOD]. This system depends on the services of **NAP** to gain access in the Remote Desktop system.

## 2.3.2 Dependencies on Other Systems/Components

NAP depends on the following systems:

- Active Directory System [MS-ADOD]
- Public Key Infrastructure (PKI) [MS-CERSOD]
- Group Policy [MS-GPOD]

## 2.4 Assumptions and Preconditions

The following assumptions and preconditions apply to this document.

- Information regarding network topology and/or addresses for the external server systems is configured or discoverable.
- One or more of the following external server systems has been set up and configured:
  - Active Directory
  - DNS
  - Network Time Protocol Services [MS-SNTP]
- If using Group Policy, a domain controller (DC) has been set up and configured to support the domain infrastructure.
- The user account for the authenticating client has been created and provisioned on the DC.
- The client and server machines have been joined to the domain.
- Higher-layer protocols and service implementations are configured and running on the authenticating client and server systems, such as Group Policy [MS-GPOD].

## 2.5 Use Cases

The following is the list of use cases which are described in detail in the following sections.

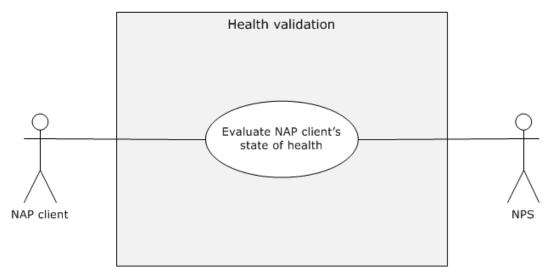
Health Validation

Copyright © 2014 Microsoft Corporation.

<sup>[</sup>MS-NAPOD] — v20140502 Network Access Protection Protocols Overview

- Request Network Access
- Remediation

## 2.5.1 Health Validation



### Figure 15: Client Computer Health Validation use case

Context of Use: Applies when the NAP client is attempting to connect to a network.

**Goal:** Evaluate the NAP client's state of health.

#### Actors

NAP client

The NAP client is the primary actor which triggers this use case. The NAP client is a Client computer that performs the network access use case by performing the role of the client in the authentication and authorization processes of the NAP data link protocols.

NAP health policy server (NPS)

The NPS uses the authentication information and SoH of the NAP client to determine whether or not the Client computer meets the requirements for network access.

## Stakeholders

Client computer

The **Client computer** is used to access and manipulate protected network resources. Client computers use the NAP protocols to communicate with the network to gain generic access to the network.

### Preconditions

- The Client computer and the NPS can communicate with each other.
- The NAP-related policies are expressed in a policy database used by the NPS.

[MS-NAPOD] — v20140502 Network Access Protection Protocols Overview

Copyright © 2014 Microsoft Corporation.

• The NPS can communicate with Authentication Services and Active Directory.

#### **Main Success Scenario**

- 1. Trigger: The NAP client accumulates the SoH from a collection of SHAs including the Windows SHA <u>[MS-WSH]</u> and sends the SoH to the NPS.
- 2. The NPS validates the Client computer's health and sends the success SoHR message.

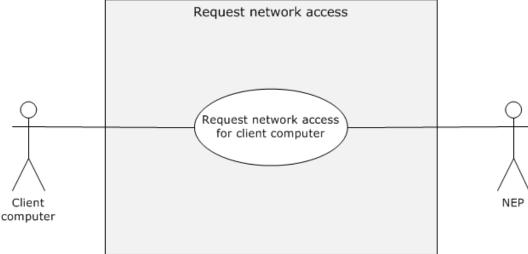
#### Extensions: None.

### **Alternate Scenario - Health Validation Failure**

- 1. Trigger: The following scenario occurs when NAP health validation fails due to poor health of the NAP client as evaluated by the NPS.
- 2. The NPS communicates an SoH response (SoHR) to the NAP enforcement point (NEP) indicating which portions of the NAP client's health have failed verification.
- 3. The NEP communicates the SoH response (SoHR) back to the NAP client.
- 4. The NEP provides sufficient network connectivity to the NAP client to allow the NAP client to perform remediation using limited network resources.
- 5. The NAP client uses the information in the SoH response (SoHR) to perform appropriate remediation.
- 6. The NAP client re-attempts NAP with the NEP to gain full permission to the network.

Post-Condition: The NEP has state that grants the Client computer network access.





### Figure 16: Client computer gaining network access use case

**Context of Use:** This use case occurs when the Client computer requires specific network access from a NAP enforcement point (NEP).

Goal: To gain network access for a Client computer.

[MS-NAPOD] — v20140502 Network Access Protection Protocols Overview

Copyright © 2014 Microsoft Corporation.

#### Actors

#### Client computer

A Client computer is used to access and manipulate protected network resources. Client computers use the NAP protocols to communicate with the network to gain generic access to the network.

NEP

A NEP controls a Client computer's network access. A NEP uses the NAP services from a Network policy server to determine whether or not the client is sufficiently healthy to have network access.

#### Stakeholders: None.

#### Preconditions

- The identities of the user and the Client computer are configured in the account databases, such as Active Directory.
- The Client computer and the NEP can communicate with each other.
- The NAP-related policies are expressed in a policy database used by the NPS.
- The NEP is configured to use NAP and supports the NAP extensions to data link protocols.
- The NEP and the NPS can communicate with each other by using RADIUS.
- The NPS can communicate with Authentication Services and Active Directory.
- The NEP maintains a state that grants the Client computer network access.

Success Guarantee: The NEP provides network access to the Client computer.

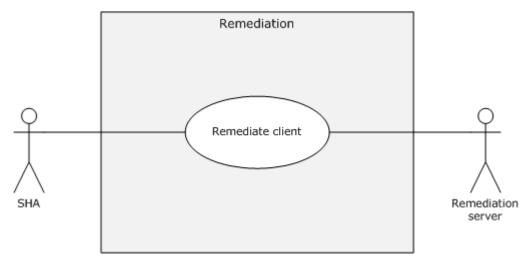
#### Main Success Scenario

- 1. Trigger: The Client computer attempts to access a resource on a network protected by a NEP.
- 2. The NEP permits the Client computer's network access.
- 3. The Client computer can access network resources over the network interface

**Post-Condition:** The NEP allows network access to the Client computer.

### Extensions: None.

## 2.5.3 Remediation



#### Figure 17: Remediation use case

**Context of Use:** This use case is employed when the client is noncompliant with the network policy and it is directed by **system health validators (SHV)** on the NPS to remediate its' configuration.

**Goal:** To remediate the client based on the health evaluation response. The exact method of remediation depends on the specifics of the SHA/SHV. However, this document uses the **WSHA/WSHV** as described in [MS-WSH], as an example.

#### Actors

SHA

The SHA is the primary actor which triggers this use case. SHA is a component that maintains and reports one or multiple elements of system health. For example, there might be an SHA for antivirus signatures and an SHA for operating system updates. An SHA can use a locally-installed system health component to assist in system health management functions in conjunction with a remediation server.

Remediation server

Noncompliant computers can access the Remediation servers on the restricted network to obtain the necessary updates, anti-virus signatures, and other software or configuration instructions necessary to become compliant.

#### Stakeholders

#### Client computer

The Client computer is used to access and manipulate protected network resources. Client computers use the NAP protocols to communicate with the network to gain generic access to the network.

#### Preconditions

• The NAP client components on the Client computer are deployed and configured correctly by the client administrator.

[MS-NAPOD] — v20140502 Network Access Protection Protocols Overview

Copyright © 2014 Microsoft Corporation.

• The Client computer is not healthy; it is noncompliant with the enterprise network policy.

## **Main Success Scenario**

- 1. Trigger: The SHA receives the failed health evaluation results.
- 2. The SHA determines the steps required to remediate from the SoHR.
- 3. The SHA performs remediation using the Remediation server.

**Post-Condition:** Remediation is attempted and the health state of the client is re-evaluated.

Extensions: None.

## 2.6 Versioning, Capability Negotiation, and Extensibility

There is no capability negotiation that is associated with this system. Any deviations from a specific version's implementation of these protocol specifications are documented in the respective protocol document. Capability negotiations between client and server implementations of these protocols are specified in the System Versioning and Capability Negotiation sections in their respective technical documents (TDs). For more details, see sections 1.7 of the member protocol technical documents listed in section 2.2 of this document.

# 2.7 Error Handling

The NAP protocols do not handle errors at the system level for cross-protocol error states. The individual protocol documents describe the errors that the protocols return and what they mean for the system. How to handle the errors, based on the protocol descriptions, is determined by the implementer.

## 2.8 Coherency Requirements

None.

# 2.9 Security

The NEP and the NAP health policy server (NPS) have a trust relationship which may have to be configured and protected.

The NAP/client system does not provide any security mechanism against tampering, spoofing, and replay attacks of the SoH message [TNC-IF-TNCCSPBSoH] or its contents sent to the NAP policy server (NPS). Considerations for network deployment should include how to avoid network tampering attacks. The NPS blindly trusts the SoH messages received on the NEP channel and has no means to verify the integrity of the SoH message. Network deployment should consider integrity mechanisms.

Implementers and network operations personnel deploying NAP should be aware that no special effort is made by NAP to protect SOH [TNC-IF-TNCCSPBSoH] in the general cases. As such, NAP depends on secure network infrastructure for NEP and NPS, as do all deployments of the IETF AAA architecture.

In the case of HCEP, the NAP client requires that the X.509 certificate use SSL as specified in [MS-TLSP].

[MS-NAPOD] — v20140502 Network Access Protection Protocols Overview

Copyright © 2014 Microsoft Corporation.

# 2.10 Additional Considerations

None.

[MS-NAPOD] — v20140502 Network Access Protection Protocols Overview

Copyright © 2014 Microsoft Corporation.

# **3** Examples

## 3.1 Example 1: Validate Health of NAP Client for IPsec Communication

This example demonstrates the use cases described in sections 2.5.1 and 2.5.3.

The sequence described in this example details how IPsec enforcement is applied to a NAP client that has only a single SHA.

## Prerequisites

- The underlying network infrastructures, such as the NAP data link protocol, name and address
  resolution, and routing services, are configured correctly.
- The NAP client is enabled and correctly configured.
- Preconditions have been satisfied, as defined in <u>[TNC-IF-TNCCSPBSoH]</u> and <u>[MS-RNAP]</u> section 1.5.

## Initial System State

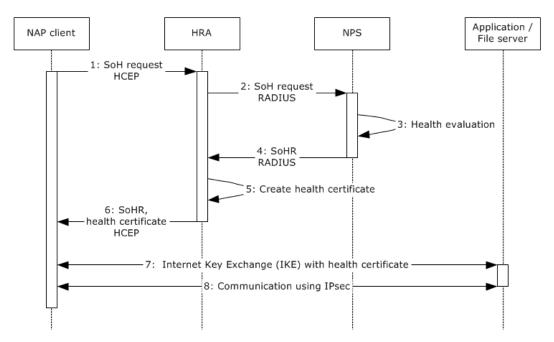
There is no health certificate issued for the NAP client.

## **Final System State**

A health certificate is obtained by the NAP client that can be used for NAP with Internet Key Exchange (IKE) [RFC2409] [MS-IKEE] to establish mutual authentication and to enable authorization of communication between the client and network server. The sequence diagram below illustrates the client health validation for the NAP client.

This example is divided into two tasks:

- 1. Obtain a health certificate and gain authorization using the health certificate via IKE, and use IPsec transports for the client and server.
- 2. Upon failure to obtain a health certificate, perform remediation and retry obtaining the health certificate.



### Figure 18: Sequence diagram detail for Task 1

#### **Sequence of Events**

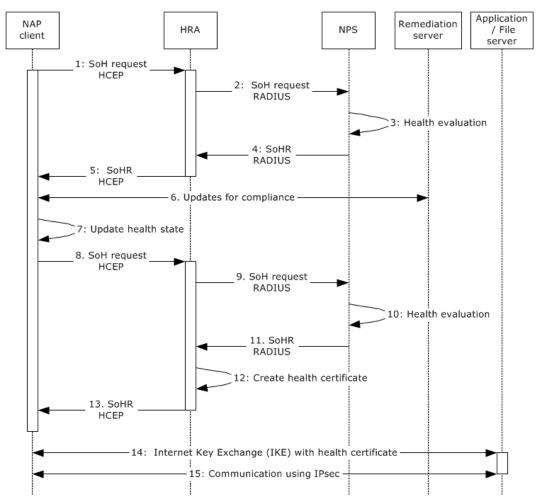
- 1. When the NAP client starts, it sends its current SoH [TNC-IF-TNCCSPBSoH] as a payload to the HCEP Request message ([MS-HCEP] section 2.2.1), indicating its current health state to the HRA.
- The HRA passes the SoH information to the NPS using RADIUS to enable evaluation of the SoH. The HRA uses RADIUS [RFC2865]) with the Vendor-Specific RADIUS Attributes for Network Access Protection (NAP) Data Structure (RNAP) [MS-RNAP].
- 3. The NPS server evaluates the SoH of the NAP client and determines that the NAP client is compliant with the enterprise network policy.
- 4. The NPS server sends the SoH response (SoHR) [TNC-IF-TNCCSPBSoH] to the HRA indicating that the NAP client is compliant. The HRA uses RADIUS [RFC2865]) with RNAP [MS-RNAP].
- 5. HRA obtains an X.509-based health certificate for the NAP client. The HRA requests a certificate authority (CA) to issue a certificate. The Microsoft implementation of the HRA uses the Windows Client Certificate Enrollment Protocol [MS-WCCE] to request and receive the certificate. This health certificate is used in conjunction with IPsec settings to authenticate the NAP client when it initiates IPsec-protected communication with other compliant NAP clients on an intranet.
- The HRA sends an HCEP response, the payload of which contains an SoH response (SoHR) [TNC-IF-TNCCSPBSoH], and if the client is compliant with health policies, it also includes a PKCS #7 message [RFC2315] with possibly an X.509 certificate [RFC3280].
- 7. The NAP client initiates an IPsec communication with a server (Application/File Server) which has obtained a health certificate. Both computers authenticate each other using Internet Key Exchange (IKE), as specified in [MS-IKEE] and their respective health certificates. Both IPsec peers validate each other's certificate and do a secret key exchange which is subsequently used to sign and/or encrypt the IPsec communication.

[MS-NAPOD] — v20140502 Network Access Protection Protocols Overview

Copyright © 2014 Microsoft Corporation.

8. The NAP client and Application/File server start communicating and the data traffic is protected by using IPsec.

This task explains the message exchange between the NAP client, the HRA, the NPS, and the remediation server when a non-compliant NAP client requests a health certificate.



### Figure 19: Sequence diagram details for Task 2

### **Sequence of Events**

- 1. When the NAP client starts, it sends its current SoH [TNC-IF-TNCCSPBSoH] as a payload to the HCEP Request message ([MS-HCEP] section 2.2.1) indicating its current health state to the HRA.
- 2. The HRA passes the SoH information to the NPS server so that the SoH can be evaluated. The HRA uses RADIUS [RFC2865] with RNAP [MS-RNAP].
- 3. The NPS server evaluates the SoH of the NAP client and determines that the NAP client is noncompliant with the enterprise network policy.
- The NPS server sends the SoH response (SoHR) [TNC-IF-TNCCSPBSoH] to the HRA indicating that the NAP client is non-compliant. The SoH response (SoHR) includes health remediation instructions. The HRA uses RADIUS [RFC2865] with RNAP [MS-RNAP].

[MS-NAPOD] — v20140502 Network Access Protection Protocols Overview

Copyright © 2014 Microsoft Corporation.

Release: Thursday, May 15, 2014

37 / 45

- 5. The HRA sends an HCEP response to the NAP client, the payload of which contains an SoH response (SoHR) [TNC-IF-TNCCSPBSoH].
- 6. The NAP client communicates with the remediation server to obtain the required updates. For example, the SHA might call the Microsoft Windows Server Update Service and obtain the latest operating system or it might call the Windows Security Service and enable the firewall.
- 7. The NAP client updates its health status by invoking the SHAs and constructing a new SoH.
- 8. The NAP client sends a new SoH request to the HRA, as described in step 1.
- 9. The HRA passes the SoH request to the NPS, as described in step 2.
- 10. The NPS server evaluates the SoH of the NAP client and verifies that the NAP client is compliant.
- 11.The NPS server sends the SoH response (SoHR) [TNC-IF-TNCCSPBSoH] to the HRA indicating that the NAP client is compliant. The HRA uses RADIUS [RFC2865]) with RNAP [MS-RNAP].
- 12.The HRA creates an X.509-based health certificate for the NAP client. The HRA requests a CA to issue a certificate. The Microsoft implementation of the HRA uses the Windows Client Certificate Enrollment Protocol [MS-WCCE] to request and receive the certificate. This health certificate is used in conjunction with IPsec settings to authenticate the NAP client when it initiates IPsec-protected communication with other compliant NAP clients on an intranet.
- 13.The HRA sends an HCEP response to the NAP client, the payload of which contains an SoH response (SoHR) [TNC-IF-TNCCSPBSoH], and if the client is compliant with health policies, it also includes a PKCS #7 message [RFC2315] with possibly an X.509 certificate [RFC3280].
- 14.The client computer initiates an IPsec communication with a server (Application/File Server) which has obtained a health certificate. Both computers authenticate each other using Internet Key Exchange (IKE), as specified in [MS-IKEE] and their health certificates. Both IPsec peers validate each other's certificate and do a secret key exchange which is subsequently used to encrypt the IPsec communication.
- 15. The NAP client and Application/File server start communicating and the data traffic is protected using IPsec.

## 3.2 Example 2: Validate Health of NAP Client for DHCP Communication

This example demonstrates the use case described in sections 2.5.1 and 2.5.3.

The sequence described in this example details how DHCP enforcement works for a NAP client that has only a single SHA.

### Prerequisites

- The underlying network infrastructures, such as the data link protocols (i.e., Ethernet or WiFi), name and address resolution, and routing services, are configured correctly.
- The NAP client is enabled and correctly configured by the client administrator.
- The DHCP server is NAP enabled.
- Preconditions have been satisfied, as defined in [MS-RNAP] section 1.5.

#### **Initial System State**

The Client computer either does not have an IPv4 address or has to renew its IPv4 address.

Copyright © 2014 Microsoft Corporation.

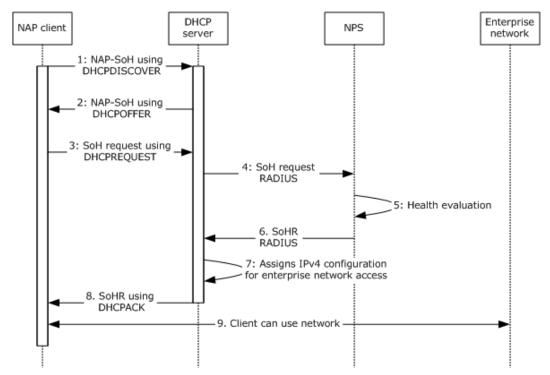
#### **Final System State**

The client obtains the **IPv4** address.

This example is divided into two tasks:

- 1. Request and obtain an IPv4 address for network access.
- 2. Request and obtain an IPv4 address after remediation.

This task explains the steps involved in obtaining an IPv4 address for a compliant client.



### Figure 20: Sequence diagram detail for Task 1

#### **Sequence of Events**

- When the NAP client starts, it sends a NAP-SoH (NAP Statement of Health) message (<u>MS-DHCPN</u>] section 2.2.1.1) within the vendor-specific option (<u>RFC2132</u>] section 8.4) in a DHCPDISCOVER message to determine whether the DHCP server is NAP-enabled.
- A NAP-enabled DHCP server receives the DHCPDISCOVER message that includes the NAP-SoH. The DHCP server then indicates that it supports NAP by responding with a DHCPOFFER message that includes a NAP-SoH containing the text "NAP" inside the vendor-specific option ([RFC2132] section 8.4).
- 3. The NAP client sends a DHCPREQUEST message to the selected DHCP server. The message contains the SoH [TNC-IF-TNCCSPBSoH] within the NAP-SoH option that is encapsulated inside the DHCP vendor-specific option.

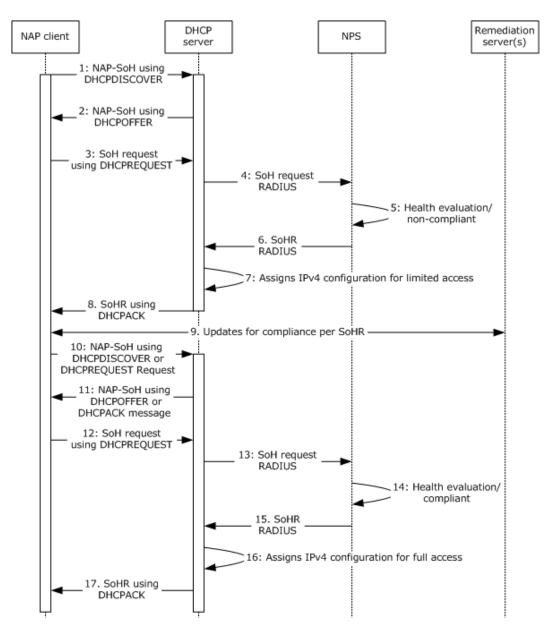
[MS-NAPOD] — v20140502 Network Access Protection Protocols Overview

Copyright © 2014 Microsoft Corporation.

- The DHCP server passes the SoH information to the NPS server to determine whether the SoH is valid. The DHCP server acts as a RADIUS [RFC2865]) client with NAP extensions [MS-RNAP] to communicate with the NPS.
- 5. The NPS server evaluates the SoH of the NAP client and determines that the NAP client is compliant.
- The NPS server sends the SoH response (SoHR) [TNC-IF-TNCCSPBSoH] to the DHCP server indicating that the NAP client is compliant. The NPS uses RADIUS [RFC2865]) with RNAP [MS-RNAP].
- 7. The DHCP server assigns the client computer a complete IPv4 address configuration. The client computer is given an IPv4 address that has access to the enterprise network, as defined by the group policy.
- 8. The DHCP server responds with the network configuration options and includes an appropriate SoH response (SoHR) (obtained from the health policy server) in the DHCP acknowledgment message (DHCPACK).
- 9. The NAP client can access to the enterprise network.

This task explains the message exchange between the NAP client, the DHCP server, the NPS, and the remediation server when a noncompliant NAP client requests an IPv4 address.

Copyright © 2014 Microsoft Corporation.



### Figure 21: Sequence diagram detail for Task 2

#### **Sequence of Events**

- When the NAP client starts, it sends an NAP-SoH (<u>[MS-DHCPN]</u> section 2.2.1.1) within the vendor-specific option (<u>[RFC2132]</u> section 8.4) in a DHCPDISCOVER message to determine whether the DHCP server is NAP-enabled.
- 2. A NAP-enabled DHCP server receives the DHCPDISCOVER message that includes the NAP-SoH. The DHCP server then indicates that it supports NAP by responding with a DHCPOFFER message that includes a NAP-SoH containing the text "NAP" inside the vendor-specific option ([RFC2132] section 8.4).

[MS-NAPOD] — v20140502 Network Access Protection Protocols Overview

Copyright © 2014 Microsoft Corporation.

Release: Thursday, May 15, 2014

41 / 45

- 3. The NAP client sends a DHCPREQUEST message to the selected DHCP server. The message contains the SoH [TNC-IF-TNCCSPBSoH] within the NAP-SoH option that is encapsulated inside the vendor-specific option.
- 4. The DHCP server passes the SoH information to the NPS server to determine whether the SoH is valid. The DHCP server uses a RADIUS request [RFC2865] with RNAP [MS-RNAP].
- 5. The NPS server evaluates the SoH of the NAP client and determines that the NAP client is noncompliant with the enterprise network policy.
- 6. The NPS server sends the SoH response (SoHR) [TNC-IF-TNCCSPBSoH] to the DHCP server indicating that the NAP client is non-compliant. The NPS uses a corresponding RADIUS response [RFC2865] with RNAP [MS-RNAP]. The NPS server sends a set of IPv4 packet filters corresponding to the IPv4 address of the remediation server group to restrict the traffic of the DHCP client.
- 7. The DHCP server assigns the NAP client an IP address configuration. The NAP client's access may be restricted to the IPv4 addresses of the remediation servers.
- The DHCP server responds with the network configuration options and includes an appropriate SoH response (SoHR) (obtained from the health policy server) in the DHCP acknowledgment message (DHCPACK).
- 9. The NAP client communicates with the remediation server to obtain the required updates and configuration instructions.
- 10.The NAP client updates its health status by calling the SHAs and constructing a new SoH. The NAP client sends a new NAP-SoH to discover NAP-enabled DHCP servers, as described in step 1. The NAP client can also use DHCPREQUEST to check if the server is NAP-enabled.
- 11.A NAP-enabled DHCP server receives the DHCPDISCOVER message and responds, as described in step 2. If the NAP client has sent DHCPREQUEST in step 10, then a NAP-enabled server indicates that it supports NAP by responding with a DHCPACK message that includes a NAP-SoH containing the text "NAP ([MS-DHCPN] section 3.2.5.2.4).
- 12. The NAP client sends a new DHCPREQUEST message with an updated SoH to the selected DHCP server, as described in step 3.
- 13. The DHCP server passes the updated SoH information to the NPS, as described in step 4.
- 14. The NPS server evaluates the updated SoH of the NAP client and determines that the NAP client is compliant.
- 15.The NPS server sends the SoH response (SoHR) [TNC-IF-TNCCSPBSoH] to the DHCP server indicating that the NAP client is compliant. The NPS uses RADIUS [RFC2865] with RNAP [MS-RNAP].
- 16.If the client's health state is compliant with the enterprise network policy, the DHCP server assigns an IPv4 address configuration for enterprise network access to the NAP client. The NAP client is given an IPv4 address that has access to the network, as defined by the group policy.
- 17.The DHCP server responds with the network configuration options and includes an appropriate SoH response (SoHR) (obtained from the health policy server) in the DHCP acknowledgment message (DHCPACK).

[MS-NAPOD] — v20140502 Network Access Protection Protocols Overview

Copyright © 2014 Microsoft Corporation.

# 4 Microsoft Implementations

There are no variations in the behavior of the NAP System in different versions of Windows beyond those described in the specifications of the protocols supported by the system, as listed in section 2.2.

The information in this specification is applicable to the following Microsoft products:

- Windows XP operating system
- Windows Server 2003 operating system
- Windows Vista operating system
- Windows Server 2008 operating system
- Windows 7 operating system
- Windows Server 2008 R2 operating system
- Windows 8 operating system
- Windows Server 2012 operating system
- Windows 8.1 operating system
- Windows Server 2012 R2 operating system

Exceptions, if any, are noted below. If a service pack number appears with the product version, behavior changed in that service pack. The new behavior also applies to subsequent service packs of the product unless otherwise specified.

## 4.1 Product Behavior

None.

# 5 Change Tracking

No table of changes is available. The document is either new or has had no changes since its last release.

[MS-NAPOD] — v20140502 Network Access Protection Protocols Overview

Copyright © 2014 Microsoft Corporation.

# 6 Index

## A

Applicable protocols 26 Architecture 20 Assumptions 28

#### С

Capability negotiation 33 Change tracking 44 Coherency requirements 33 Communications with other systems 28 within the system 28 Component dependencies 28 Concepts 20 Considerations additional 34 security 33

## D

Dependencies with other systems 28 within the system 28

### Е

Error handling 33 Examples validate health of NAP client fir IPsec 35 validate health of NAP client for DHCP 38 Extensibility - overview 33 External dependencies 28

## F

<u>Functional architecture</u> 20 Functional requirements - overview (<u>section 1.1</u> 5, <u>section 2.1</u> 20)

#### G

Glossary 13

#### Ι

Implementations - Microsoft 43 Implementer - security considerations 33 Informative references 17 Initial state 28 Introduction 5

#### Μ

Microsoft implementations 43

#### 0

Overview summary of protocols 26 Overview (synopsis) 5

#### Ρ

Preconditions 28 Product behavior 43

# R

References 17 Requirements <u>coherency</u> 33 <u>overview</u> 20 preconditions 28

## S

Security considerations 33 System architecture 20 System dependencies with other systems 28 within the system 28 System errors 33 System overview - introduction 5 System requirements - overview (section 1.1 5, section 2.1 20)

# Т

Table of protocols 26 Tracking changes 44

## U

Use cases - overview 28

## V

Versioning <u>Microsoft implementations</u> 43 <u>overview</u> 33

[MS-NAPOD] — v20140502 Network Access Protection Protocols Overview

Copyright © 2014 Microsoft Corporation.