[MS-CDP]:

Connected Devices Platform Protocol Version 3

Intellectual Property Rights Notice for Open Specifications Documentation

- **Technical Documentation.** Microsoft publishes Open Specifications documentation ("this documentation") for protocols, file formats, data portability, computer languages, and standards support. Additionally, overview documents cover inter-protocol relationships and interactions.
- **Copyrights**. This documentation is covered by Microsoft copyrights. Regardless of any other terms that are contained in the terms of use for the Microsoft website that hosts this documentation, you can make copies of it in order to develop implementations of the technologies that are described in this documentation and can distribute portions of it in your implementations that use these technologies or in your documentation as necessary to properly document the implementation. You can also distribute in your implementation, with or without modification, any schemas, IDLs, or code samples that are included in the documentation. This permission also applies to any documents that are referenced in the Open Specifications documentation.
- No Trade Secrets. Microsoft does not claim any trade secret rights in this documentation.
- Patents. Microsoft has patents that might cover your implementations of the technologies described in the Open Specifications documentation. Neither this notice nor Microsoft's delivery of this documentation grants any licenses under those patents or any other Microsoft patents. However, a given Open Specifications document might be covered by the Microsoft Open Specifications Promise or the Microsoft Community Promise. If you would prefer a written license, or if the technologies described in this documentation are not covered by the Open Specifications Promise or Community Promise, as applicable, patent licenses are available by contacting iplq@microsoft.com.
- **License Programs**. To see all of the protocols in scope under a specific license program and the associated patents, visit the <u>Patent Map</u>.
- **Trademarks**. The names of companies and products contained in this documentation might be covered by trademarks or similar intellectual property rights. This notice does not grant any licenses under those rights. For a list of Microsoft trademarks, visit www.microsoft.com/trademarks.
- **Fictitious Names**. The example companies, organizations, products, domain names, email addresses, logos, people, places, and events that are depicted in this documentation are fictitious. No association with any real company, organization, product, domain name, email address, logo, person, place, or event is intended or should be inferred.

Reservation of Rights. All other rights are reserved, and this notice does not grant any rights other than as specifically described above, whether by implication, estoppel, or otherwise.

Tools. The Open Specifications documentation does not require the use of Microsoft programming tools or programming environments in order for you to develop an implementation. If you have access to Microsoft programming tools and environments, you are free to take advantage of them. Certain Open Specifications documents are intended for use in conjunction with publicly available standards specifications and network programming art and, as such, assume that the reader either is familiar with the aforementioned material or has immediate access to it.

Support. For questions and support, please contact <u>dochelp@microsoft.com</u>.

Revision Summary

Date	Revision History	Revision Class	Comments
7/14/2016	1.0	New	Released new document.
3/16/2017	2.0	Major	Significantly changed the technical content.
6/1/2017	3.0	Major	Significantly changed the technical content.
9/12/2018	4.0	Major	Significantly changed the technical content.
6/25/2021	5.0	Major	Significantly changed the technical content.
4/29/2022	6.0	Major	Significantly changed the technical content.

Table of Contents

1	In			5
	1.1		Glossary	5
	1.2			6
	1.2	2.1	Normati	ve References7
	1	2.2	Informa	tive References7
	1.3		Overview	7
	1.3	3.1	Setup	7
	1.3	3.2		ry7
	1.3	3.3		ión8
	1.4		Relationship	to Other Protocols8
	1.5			s/Preconditions8
	1.6			Statement 8
	1.7			and Capability Negotiation8
	1.8		Vendor-Exte	ensible Fields8
	1.9			Assignments8
_				-
				9
	2.1			9
	2.2			ntax9
		2.1	Namesp	aces
		2.2		n Data Types9
				ders9
				Common Header9
				covery Messages
				UDP: Presence Request
				UDP: Presence Response
				Bluetooth: Advertising Beacon
				nection Messages
				Connection Header
				Connection Request
				Connection Response
				Device Authentication Request
				Device Authentication Response
				User-Device Authentication Request
				User-Device Authentication Response
				Authentication Done Request
				Authentication Done Response
				Authentication Failure
				Upgrade Request
				Upgrade Response
				Upgrade Finalization
				Upgrade Finalization Response
				Transport Request
				Transport Confirmation
				Upgrade Failure
				Device Info Message
				Device Info Response Message
				sion Messages
				Ack Messages
		2.		App Control Messages
			2.2.2.4.2.1	Launch Uri Messages
			2.2.2.4.2.2	Launch Uri for Target Messages
			2.2.2.4.2.3	Launch Uri Result
			2.2.2.4.2.4	App Service Messages
			2.2.2.4.2.5	App Services Result

		2.2.2.4.2.6		
		2.2.2.4.2.7		
		2.2.2.4.2.8		34
		2.2.2.4.2.9		3!
	2.3	Directory Serv	ice Schema Elements	3!
3	Proto	ocol Details		36
_	3.1			30
	3.1.1	Abstract D	ata Model	
	3.1	.1.1 CDP S	ervice	36
	3.1			36
			ction Manager Object	
	3.1			
	3.1.2			
	3.1.3			39
	_			39
				40
	3.1.4			45
	3.1.5			Rules 45
	_			4
				4!
				46
	3.1.6			46
	3.1.7			46
4	Proto			47
	4.1			47
	4.1.1			47
	4.1.2			48
				49
	4.2.1			49
	4.2.2			5
	4.2.3			52
	4.2.4			5
	4.2.5			55
	4.2.6			57
	4.2.7			
	4.2.8		·	59
5				61
	5.1			62
	5.2	Index of Secu	ity Parameters	6:
6	Anne	ndix A: Produ	ct Behavior	62
7	Chan	ge Tracking		63
Q	Indo	~		6/

1 Introduction

The Connected Devices Platform Service Protocol provides a way for devices such as PC's and smartphones to discover and send messages between each other. It provides a transport-agnostic means of building connections among all of a user's devices and allows them to communicate over a secure protocol. There are multiple ways for users to authenticate and when **authentication** is successful, the two devices can communicate over any available transport.

Sections 1.5, 1.8, 1.9, 2, and 3 of this specification are normative. All other sections and examples in this specification are informative.

1.1 Glossary

This document uses the following terms:

Advanced Encryption Standard (AES): A block cipher that supersedes the Data Encryption Standard (DES). AES can be used to protect electronic data. The AES algorithm can be used to encrypt (encipher) and decrypt (decipher) information. **Encryption** converts data to an unintelligible form called ciphertext; decrypting the ciphertext converts the data back into its original form, called plaintext. AES is used in symmetric-key cryptography, meaning that the same **key** is used for the **encryption** and decryption operations. It is also a block cipher, meaning that it operates on fixed-size blocks of plaintext and ciphertext, and requires the size of the plaintext as well as the ciphertext to be an exact multiple of this block size. AES is also known as the Rijndael symmetric encryption algorithm [FIPS197].

authentication: The ability of one entity to determine the identity of another entity.

base64 encoding: A binary-to-text encoding scheme whereby an arbitrary sequence of bytes is converted to a sequence of printable ASCII characters, as described in [RFC4648].

Beacon: A management frame that contains all of the information required to connect to a network. In a WLAN, Beacon frames are periodically transmitted to announce the presence of the network.

big-endian: Multiple-byte values that are byte-ordered with the most significant byte stored in the memory location with the lowest address.

Bluetooth (BT): A wireless technology standard which is managed by the Bluetooth Special Interest Group and that is used for exchanging data over short distances between mobile and fixed devices.

Bluetooth Low Energy (BLE): A low energy version of Bluetooth that was added with Bluetooth 4.0 to enable short burst, short range communication that preserves power but allows proximal devices to communicate.

cipher block chaining (CBC): A method of encrypting multiple blocks of plaintext with a block cipher such that each ciphertext block is dependent on all previously processed plaintext blocks. In the CBC mode of operation, the first block of plaintext is XOR'd with an Initialization Vector (IV). Each subsequent block of plaintext is XOR'd with the previously generated ciphertext block before encryption with the underlying block cipher. To prevent certain attacks, the IV must be unpredictable, and no IV should be used more than once with the same key. CBC is specified in [SP800-38A] section 6.2.

encryption: In cryptography, the process of obscuring information to make it unreadable without special knowledge.

Hash-based Message Authentication Code (HMAC): A mechanism for message authentication using cryptographic hash functions. HMAC can be used with any iterative cryptographic hash

- function (for example, MD5 and SHA-1) in combination with a secret shared key. The cryptographic strength of HMAC depends on the properties of the underlying hash function.
- **initialization vector**: A data block that some modes of the AES cipher block operation require as an additional initial data input. For more information, see [SP800-38A].
- **key**: In cryptography, a generic term used to refer to cryptographic data that is used to initialize a cryptographic algorithm. **Keys** are also sometimes referred to as keying material.
- **Microsoft Account**: A credential for Windows devices and Microsoft services used to sign in users and connect all of their Microsoft-related products.
- **private key**: One of a pair of keys used in public-key cryptography. The private key is kept secret and is used to decrypt data that has been encrypted with the corresponding public key. For an introduction to this concept, see [CRYPTO] section 1.8 and [IEEE1363] section 3.1.
- **public key**: One of a pair of keys used in public-key cryptography. The public key is distributed freely and published as part of a digital certificate. For an introduction to this concept, see [CRYPTO] section 1.8 and [IEEE1363] section 3.1.
- **salt**: An additional random quantity, specified as input to an encryption function that is used to increase the strength of the encryption.
- **session key**: A relatively short-lived symmetric key (a cryptographic key negotiated by the client and the server based on a shared secret). A **session key's** lifespan is bounded by the session to which it is associated. A **session key** has to be strong enough to withstand cryptanalysis for the lifespan of the session.
- **SHA-256**: An algorithm that generates a 256-bit hash value from an arbitrary amount of input data.
- **TCP/IP**: A set of networking protocols that is widely used on the Internet and provides communications across interconnected networks of computers with diverse hardware architectures and various operating systems. It includes standards for how computers communicate and conventions for connecting networks and routing traffic.
- **Uniform Resource Identifier (URI)**: A string that identifies a resource. The URI is an addressing mechanism defined in Internet Engineering Task Force (IETF) Uniform Resource Identifier (URI): Generic Syntax [RFC3986].
- **User Datagram Protocol (UDP)**: The connectionless protocol within TCP/IP that corresponds to the transport layer in the ISO/OSI reference model.
- **UTF-8**: A byte-oriented standard for encoding Unicode characters, defined in the Unicode standard. Unless specified otherwise, this term refers to the UTF-8 encoding form specified in [UNICODE5.0.0/2007] section 3.9.
- web service: A service offered by a server to other devices, to allow communication over the web.
- MAY, SHOULD, MUST, SHOULD NOT, MUST NOT: These terms (in all caps) are used as defined in [RFC2119]. All statements of optional behavior use either MAY, SHOULD, or SHOULD NOT.

1.2 References

Links to a document in the Microsoft Open Specifications library point to the correct section in the most recently published version of the referenced document. However, because individual documents in the library are not updated at the same time, the section numbers in the documents may not match. You can confirm the correct section numbering by checking the Errata.

1.2.1 Normative References

We conduct frequent surveys of the normative references to assure their continued availability. If you have any issue with finding a normative reference, please contact dochelp@microsoft.com. We will assist you in finding the relevant information.

[MS-DTYP] Microsoft Corporation, "Windows Data Types".

[RFC2119] Bradner, S., "Key words for use in RFCs to Indicate Requirement Levels", BCP 14, RFC 2119, March 1997, https://www.rfc-editor.org/rfc/rfc2119.html

1.2.2 Informative References

None.

1.3 Overview

With multiple possible transports for Connected Devices Platform V3 service, the protocol defines the discovery system to authenticate and verify users and devices as well as the message exchange between two devices. There will be user-intent to initiate discovery – where a device will listen to broadcasts and authorize device. This device becomes a client in our architecture and the discovered device becomes the host. When a connection is authorized, a transport channel is created between the client and host so that clients can start exchanging messages with the host.

Clients can launch **URIs** and build app services connections between hosts. The following diagram provides an overview of the app communication channels between two devices running the Connected Apps & Devices Platform.




Figure 1: Proximal Communication over CDP Protocol

Launch and Messaging between two devices can occur over proximal connections. Device B (target) acts as the host for the Launch or App Service which can accept incoming client connections from Windows, Android, or iOS devices (source).

1.3.1 Setup

Prior to CDP being used, each device sets up a key-pair to secure communications. A key-pair is the association of a **public key** and its corresponding **private key** when used in cryptography.

1.3.2 Discovery

As described earlier, a client first sends a presence request to the network via broadcast and multicast and starts listening over **Bluetooth Low Energy (BLE)**. This can include parameters and properties to any host that receives the broadcast, which the host can use to evaluate whether to respond. The client then receives unicast responses and can generate the list of available devices. In terms of BLE, devices are constantly advertising a thumbprint that a listener can understand.

1.3.3 Connection

After a device is discovered, the client sends a protocol message to verify that the protocol is supported between both devices. The client derives a **session key** and a **public key** and sends a connection request. The host receives this request and derives the session key before responding. Finally, the client initiates authorization – the server provides authorization schemes and the client constructs the payload and completes the challenge. The server returns the pairing state and then devices are connected for launch and message exchange.

1.4 Relationship to Other Protocols

None.

1.5 Prerequisites/Preconditions

Peers have to be able to communicate with one of our **web services** in order to obtain information about other devices singed in with the same **Microsoft Account**. In order to fully establish a channel with this protocol, two devices have to be signed-in with the same Microsoft Account. This is a restriction that can be later loosened within the protocol's implementation.

1.6 Applicability Statement

The Connected Devices Platform Service Protocol provides a way for devices such as PCs and smartphones to discover and send messages between each other. It provides a transport-agnostic means of building connections among all of a user's devices, whether available through available transports.

1.7 Versioning and Capability Negotiation

This document is focused on the third version of the protocol (V3)—the protocol version is contained in the header of the messages.

1.8 Vendor-Extensible Fields

None.

1.9 Standards Assignments

None

2 Messages

2.1 Transport

As stated earlier in this document, this protocol can be used for multiple transports. A specific transport is not defined for these messages. **Bluetooth Low Energy (BLE)**, **Bluetooth**, and LAN are all currently supported.

However, the general requirements for a transport are as follows:

• The transport MUST be able to provide the size of each message, independently of its payload, to the component that implements the protocol. Messages are sent and received over the transport on ports that are analogous to ports in **TCP/IP**. Well-known ports allow two peers to establish initial communication.

2.2 Message Syntax

2.2.1 Namespaces

None.

2.2.2 Common Data Types

The data types in the following sections are as specified in [MS-DTYP].


2.2.2.1 Headers

The methods in this protocol use the following headers as part of the information exchanged, prior to any requests or responses that are included in the exchange.

2.2.2.1.1 Common Header

Each channel is responsible for defining its own inner protocol and message types.

Message deserialization is split into two phases. The first phase consists of parsing the header, validating authenticity, deduping, and decryption. The inner buffer is sent to the owner to manage the second part of the deserialization.



SessionID									
	ChannelID								
Next Header	Next Header Next Header Size Paylo								
	HMAC (va	riable)							

Signature (2 bytes): Fixed signature, which is always 0x3030 (0011 0000 0011 0000 binary).

MessageLength (2 bytes): Entire message length in bytes including signature.

Version (1 byte): Protocol version the sender is using. For this protocol version, this value is always 3. Lower values indicate older versions of the protocol not covered by this document.

MessageType (1 byte): Indicates current message type.

Value	Meaning
0	None
1	Discovery
2	Connect
3	Control
4	Session
5	Ack

MessageFlags (2 bytes): A value describing the message properties.

Value	Meaning
ShouldAck 0x0001	The caller expects ACK to be sent back to confirm that the message has been received.
HasHMAC 0x0002	The message contains a hashed message authentication code which will be validated by the receiver. If not set, the HMAC field is not present. See "HMAC" below.
SessionEncrypted 0x0004	If true, indicates that the message is encrypted at the session level. This is false for non-session messages (which don't require encryption/decryption).
WakeTarget 0x0008	If true, indicates whether the remote application should be woken up. $\leq 1 >$

SequenceNumber (4 bytes): Current message number for this session.

RequestID (8 bytes): A monotonically increasing number, generated on the sending side, that uniquely identifies the message. It can then be used to correlate response messages to their corresponding request messages.

FragmentIndex (2 bytes): Current fragment for current message.

FragmentCount (2 bytes): Number of total fragments for current message.

SessionID (8 bytes): ID representing the session.

ChannelID (8 bytes): Zero if the SessionID is zero.

Next Header (1 byte): If an additional header record is included, this value indicates the type. Some values are implementation-specific. <2>

Value	Meaning
0	No more headers.
1	ReplyTold. If included, the payload would contain a Next Header Size-sized ID of the message to which this message responds.
2	Correlation vector. A uniquely identifiable payload meant to identify communication over devices.

Value	Meaning
3	Watermark ID. Identifies the last seen message that both participants can agree upon.

Next Header Size (1 byte): Amount of data in the next header record (so clients can skip).

Payload (variable): The encrypted payload.

HMAC (variable): Not present if MessageFlags::HasHMAC is not set. Only required for Control and Session messages.

Each channel is responsible for defining its own inner protocol and message types.

Message deserialization will therefore be split into two phases. With the first phase consisting of the parsing header, validating authenticity, deduping and decryption. The inner buffer will be passed up to the owner to manage the second part of the deserialization.

2.2.2.2 Discovery Messages

For **User Datagram Protocol (UDP)**, a device sends out a presence request and a second device responds with presence response message. For **Bluetooth**, devices advertise over a **beacon**, which does not require discovery.

2.2.2.1 UDP: Presence Request

This is the **UDP** presence request message – any device can subscribe to and respond to these messages in order to participate in the Connected Devices Protocol message exchange.

0	1	2	3	4	5	6	7	8	9	1	1	2	3	4	5	6	7	8	9	2	1	2	3	4	5	6	7	8	9	3	1
	MessageType DiscoveryType																														

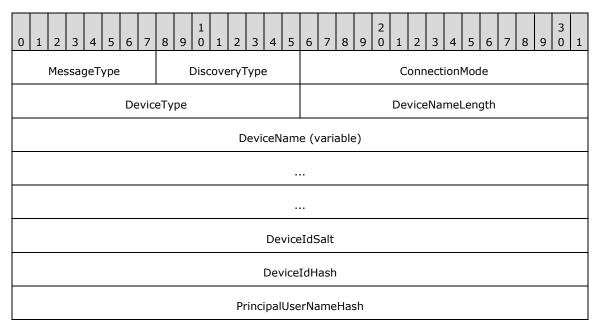
MessageType (1 byte): Indicates current message type – in this case, Discovery, with a value of 1, as specified in the Common Header, section 2.2.2.1.1.

DiscoveryType (1 byte): Indicates type of discovery message, in this case, Presence Request.

Value	Meaning					
0	Presence Request					
1	Presence Response					

2.2.2.2 UDP: Presence Response

When a device receives a presence request, it responds with a presence response to notify that it's available.



MessageType (1 byte): Indicates current message type – in this case, Discovery (1).

DiscoveryType (1 byte): Indicates type of discovery message, in this case, Presence Response (1).

ConnectionMode (2 bytes): Displays types of available connections.

Value	Meaning						
0	None						
1	Proximal						
2	Legacy						

DeviceType (2 bytes): SKU of the device

Value	Meaning					
1	Xbox One					
6	Apple iPhone					

Value	Meaning								
7	Apple iPad								
8	Android device								
9	Windows 10 Desktop								
11	Windows 10 Phone								
12	Linux device								
13	Windows IoT								
14	Surface Hub								

DeviceNameLength (2 bytes): Length of the machine name of the device.

DeviceName (variable): This is character representation of the name of the device. The size of the list is bounded by the previous message.

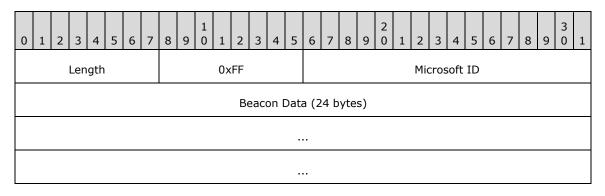
DeviceIdSalt (4 bytes): A randomly generated **salt**.

DeviceIdHash (4 bytes): Salted **SHA-256** hash of the internal CDP device ID. This is used to correlate the advertising device to a list of known devices without advertising the full device ID.

PrincipalUserNameHash (4 bytes): Salted SHA-256 Hash of the logged on user's account email. Calculated by using the **DeviceIdSalt**. and **PrincipalUserNameHash**.<a>3>

2.2.2.3 Bluetooth: Advertising Beacon

This is the basic **beacon** structure:




Length (1 byte): Set to 30 (0x1E).

0xFF (1 byte): Fixed value 0xFF.

Microsoft ID (2 bytes): Set to 0006

Beacon Data (24 bytes): The beacon data section is further broken down. Note that the Scenario and Subtype Specific Data section requirements will differ based on the Scenario and Subtype.



Scenario Type (1 byte): Set to 1

Version and Device Type (1 byte): The high two bits are set to 00 for the version number; the lower6 bits are set to Device Type values as in section 2.2.2.2:

Value	Meaning
1	Xbox One
6	Apple iPhone
7	Apple iPad
8	Android device
9	Windows 10 Desktop
11	Windows 10 Phone
12	Linus device
13	Windows IoT
14	Surface Hub

Version and Flags (1 byte): The high 3 bits are set to 001; the lower 3 bits to 00000.

Reserved (1 byte): Currently set to zero.

Salt (4 bytes): Four random bytes.

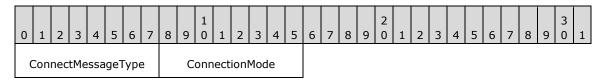
Device Hash (16 bytes): SHA256 Hash of Salt plus Device Thumbprint. Truncated to 16 bytes.

2.2.2.3 Connection Messages

These are the messages during **authentication** of a connection when a device is discovered.

2.2.2.3.1 Connection Header

The Connection Header is common for all Connection Messages.



ConnectMessageType (1 byte): Indicates the current connection type, which can be one of the following values.

Value	ConnectionType	Meaning
0	ConnectRequest	Device issued connection request
1	ConnectResponse	Response to connection request
2	DeviceAuthRequest	Initial authentication (Device Level)
3	DeviceAuthResponse	Response to initial authentication
4	UserDeviceAuthRequest	Authentication of user and device combination (depending on authentication model)
5	UserDeviceAuthResponse	Response to authentication of a user and device combination (depending on authentication model)
6	AuthDoneRequest	Authentication completed message
7	AuthDoneRespone	Authentication completed response
8	ConnectFailure	Connection failed message
9	UpgradeRequest	Transport upgrade request message

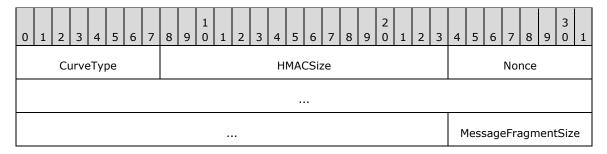
Value	ConnectionType	Meaning
10	UpgradeResponse	Transport upgrade response message
11	UpgradeFinalization	Transport upgrade finalization request message
12	UpgradeFinalizationResponse	Transport upgrade finalization response message
13	TransportRequest	Transport details request message
14	TransportConfirmation	Transport details response message
15	UpgradeFailure	Transport upgrade failed message
16	DeviceInfoMessage	Device information request message
17	DeviceInfoResponseMessage	Device information response message

ConnectionMode (1 byte): Displays the types of available connections, which can be one of the following values.

Value	Meaning
0	None
1	Proximal
2	Legacy

2.2.2.3.2 Connection Request

Client initiates a connection request with a host device.



	PublicKeyX (variable)								
PublicKe	/YLength	PublicKeyY (variable)							

CurveType (1 byte): The type of elliptical curve used, which can be the following value.

Value	Meaning
0	CT_NIST_P256_KDF_SHA512

HMACSize (2 bytes): The expected size of HMAC (see Encryption section <u>3.1.3.1</u> for details).

Nonce (8 bytes): Random values (see Encryption section 3.1.3.1 for details).

MessageFragmentSize (4 bytes): The maximum size of a single message fragment (Fixed Value of 16384).

PublicKeyXLength (2 bytes): The length of PublicKeyX.

PublicKeyX (variable): A fixed-length key that is based on PublicKeyXLength.

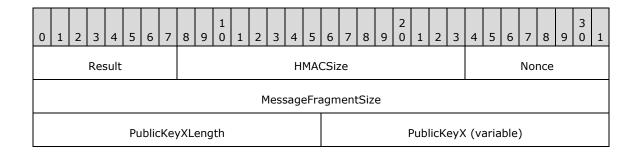
PublicKeyYLength (2 bytes): The length of PublicKeyY.

PublicKeyY (variable): A fixed-length key that is based on PublicKeyYLength.

2.2.2.3.3 Connection Response

The host responds with a connection response message including device information.

Only the Result is sent if the Result is anything other than PENDING.



	:
PublicKeyYLength	PublicKeyY (variable)
	::

Result (1 byte): The result of the connection request, which can be one of the following values.

Value	Meaning
0	Success
1	Pending
2	Failure_Authentication
3	Failure_NotAllowed

HMACSize (2 bytes): The expected size of HMAC (see Encryption section 3.1.3.1 for details).

Nonce (8 bytes): Random values (see Encryption section 3.1.3.1 for details).

MessageFragmentSize (4 bytes): The maximum size of a single message fragment (Fixed Value of 16384).

PublicKeyXLength (2 bytes): The length of **PublicKeyX**, which is sent only if the connection is successful.

PublicKeyX (variable): A fixed-length key that is based on the curve type from connect request, which is sent only if the connection is successful. This is the X component of the key.

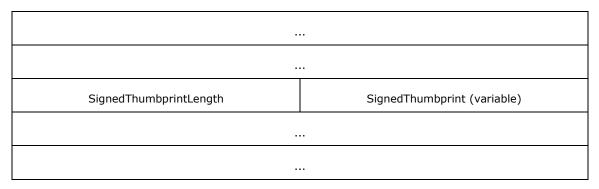
PublicKeyYLength (2 bytes): The length of **PublicKeyY**, which is sent only if the connection is successful.

PublicKeyY (variable): A fixed-length key that is based on the curve type from connect request, which is sent only if the connection is successful. This is the Y component of the key.

2.2.2.3.4 Device Authentication Request

For all authentication, client devices send their device certificate, which is self-signed.





DeviceCertLength (2 bytes): The length of Cert.

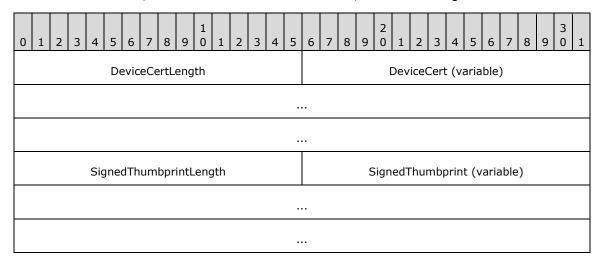
DeviceCert (variable): A Device Certificate.

SignedThumbprintLength (2 bytes): The length of Thumbprint.

SignedThumbprint (variable): A signed Device Cert Thumbprint.

2.2.2.3.5 Device Authentication Response

For all authentication, hosts send their device certificate, which is self-signed.



DeviceCertLength (2 bytes): The length of DeviceCert.

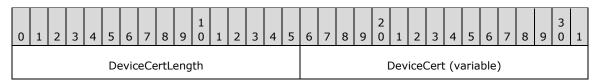
DeviceCert (variable): A device certificate.

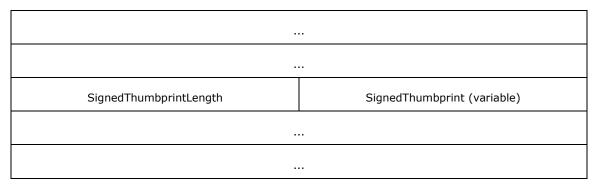
SignedThumbprintLength (2 bytes): The length of SignedThumbprint.

SignedThumbprint (variable): A signed **DeviceCer**t thumbprint.

2.2.2.3.6 User-Device Authentication Request

If authentication policy requires user-device authentication, the user-device certificate is sent with the request.





DeviceCertLength (2 bytes): The length of DeviceCert.

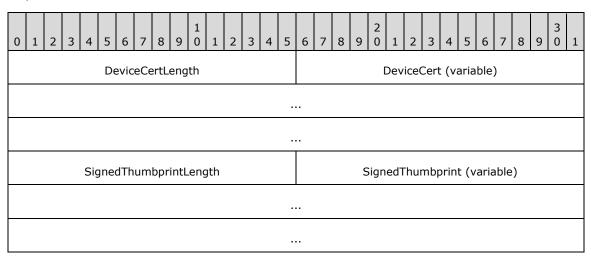
DeviceCert (variable): A User-Device Certificate.

SignedThumbprintLength (2 bytes): The length of SignedThumbprint.

SignedThumbprint (variable): A signed User-Device Cert Thumbprint.

2.2.2.3.7 User-Device Authentication Response

If authentication policy requires user-device authentication, the user-device certificate is sent with the request.



DeviceCertLength (2 bytes): The length of DeviceCert.

DeviceCert (variable): A User-Device Certificate.

SignedThumbprintLength (2 bytes): The length of **Thumbprint**.

SignedThumbprint (variable): A signed User-Device Cert Thumbprint.

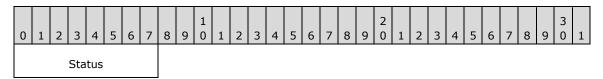
2.2.2.3.8 Authentication Done Request

Message to acknowledge that Authentication was completed.

Empty Payload.

2.2.2.3.9 Authentication Done Response

Message to respond with the status of authentication at the completion of the authentication process, to indicate the type of failure, if any, encountered.



Status (1 byte): Indicates the status of authentication, which can be one of the following values.

Value	Meaning
0	Success
1	Pending
2	Failure_Authentication
3	Failure_NotAllowed
4	Failure_Unknown

2.2.2.3.10 Authentication Failure

If the authentication process itself fails to complete, an empty payload is returned.

2.2.2.3.11 Upgrade Request

This message transports the upgrade request.

0	1	2	3	4	5	6	7	8	9	1	1	2	3	4	5	6	7	8	9	2	1	2	3	4	5	6	7	8	9	3	1
	UpgradeId																														
					М	eta	data	a Le	engt	:h											E	∃nd∣	poir	ntTy	/peː	1					
	EndpointType1Data Length																														
	EndpointType1Data																														

EndpointType2							
EndpointType	EndpointType2Data Length						
EndpointType2Data							

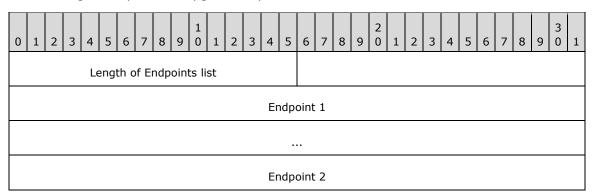
UpgradeId (16 bytes): A random GUID identifying this upgrade process across transports.

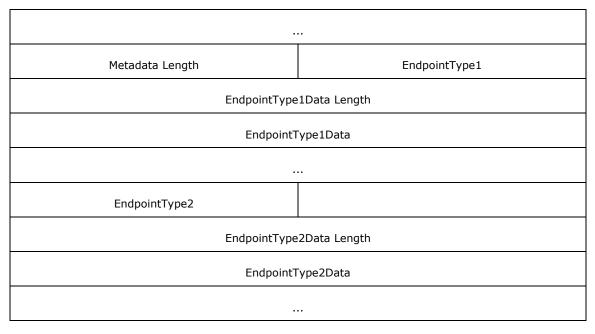
Metadata: Transport-defined data that is size-prefixed for each transport endpoint type (see the following table) available on the device. The overall section is also prefixed with the two-byte Metadata Length field to indicate how many such endpoint type-to-data mappings are present.

Endpoint Type	Value
Unknown	0
Udp	1
Тср	2
Cloud	3
Ble	4
Rfcomm	5
WifiDirect	6

2.2.2.3.12 Upgrade Response

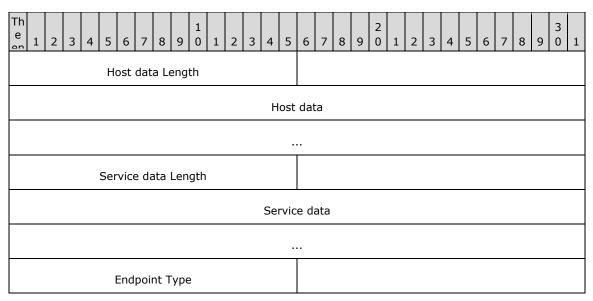
This message transports the upgrade response.





HostEndpoints: A length-prefixed list of endpoint structures (see following) that are provided by each transport on the host device.

Metadata: Transport defined data that is size prefixed for each transport endpoint type available on the device. The overall section is also prefixed with the size to indicate how many such endpoint type-to-data mappings are present.



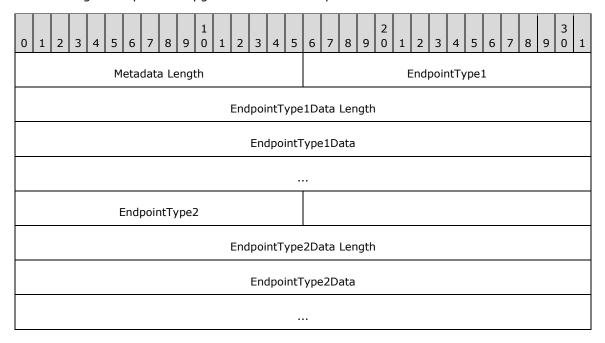
Host: Length-prefixed data that defines the name of the host.

Service: Length-prefixed data that defines the name of the service on the host.

EndpointType (2 bytes): An enumeration that defines the type of endpoint. See section $\underline{2.2.2.3.11}$ for values.

2.2.2.3.13 Upgrade Finalization

This message transport the upgrade finalization request.




Metadata: Transport-defined data that is size-prefixed for each transport endpoint type available on the device. The overall section is also prefixed with the size to indicate how many such endpoint type-to-data mappings are present. See section <u>2.2.2.3.11</u> for values of endpoint types.

2.2.2.3.14 Upgrade Finalization Response

This message acknowledges that the transport upgrade was completed. It contains an empty payload.

2.2.2.3.15 Transport Request

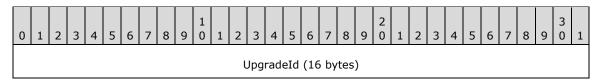
This message transports the details of the upgrade.




UpgradeId (16 bytes): A random GUID identifying this upgrade process across this transport.

2.2.2.3.16 Transport Confirmation

This response message confirms the details of the upgrade.





UpgradeId (16 bytes): A random GUID identifying this upgrade process across this transport.

2.2.2.3.17 Upgrade Failure

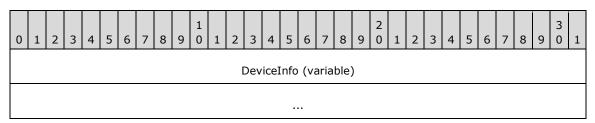
Message to indicate that the transport upgrade failed. It contains either an empty payload or a single implementation-specific field.



FailureReason (4 bytes): An implementation-specific < 4> field containing the HRESULT returned following upgrade. A value of zero indicates success.

2.2.2.3.18 Device Info Message

This message requests information from the device.



DeviceInfo (variable): A variable length payload to specify information about the source device.

2.2.2.3.19 Device Info Response Message

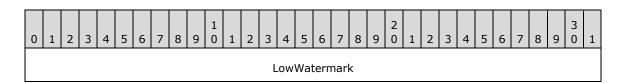
Message to acknowledge that the device information message was received. It contains an empty payload.

2.2.2.4 Session Messages

These messages are sent across during an active session between two connected and authenticated devices.

2.2.2.4.1 Ack Messages

These messages acknowledge receipt of a message.



ProcessedCount	Processed (variable)
RejectedCount	Rejected (variable)
	:

LowWatermark (4 bytes): The sequence number of the latest acknowledged message.

ProcessedCount (2 bytes): Number of entries in the processed list.

Processed (variable, 4 bytes per list item): The sequence numbers of messages that were processed.

RejectedCount (2 bytes): Number of entries in the rejected list.

Rejected (variable, 4 bytes per list item): The sequence numbers of messages that were rejected.

2.2.2.4.2 App Control Messages

There are nine types of app control messages that are used.



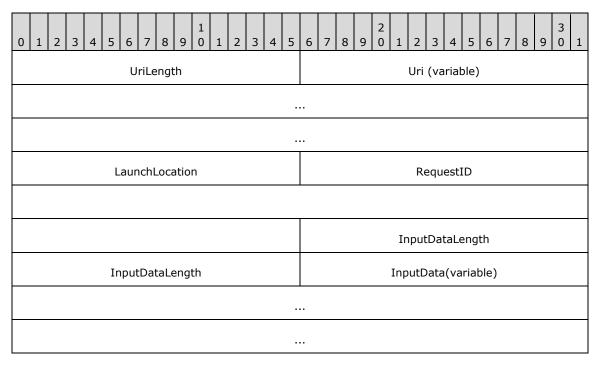
Message Type (1 byte): Indicates the type of app control message, which can be one of the following values.

Value	Meaning
0	LaunchUri
1	LaunchUriResult
2	LaunchUriForTarget
6	CallAppService
7	CallAppServiceResponse

Value	Meaning
8	GetResource
9	GetResourceResponse
10	SetResource
11	SetResourceResponse

2.2.2.4.2.1 Launch Uri Messages

These messages allow you to launch apps on CDP-enabled devices—this simply launches using the LaunchURIAsync API in Windows.



UriLength (2 bytes): Length of the Uri, not including the null terminator of the string.

Uri (variable): Uri to launch on remote device.

LaunchLocation (2 bytes): One of the following values.

Value	Meaning
Full 0	The launched title occupies the full screen.

Value	Meaning
Fill 1	The launched title occupies most of the screen, sharing it with a snapped-location title.
Snapped 2	The launched title occupies a small column on the left or right of the screen.
StartView 3	The launched title is in the start view.
SystemUI 4	The launched title is the system UI.
Default 5	The active title is in its default location.

RequestID (8 bytes): A 64-bit arbitrary number identifying the request. The response ID in the response payload can then be used to correlate responses to requests.

InputDataLength (4 bytes): Length, in bytes, of InputData.

InputData (variable): Optional. BOND.NET serialized data that is passed as a value set to the app launched by the call.

2.2.2.4.2.2 Launch Uri for Target Messages

These messages allow you to launch apps on targeted CDP-enabled devices.

0	1	2	3	4	5	6	7	8	9	1 0	1	2	3	4	5	6	7	8	9	2	1	2	3	4	5	6	7	8	9	3	1
	UriLength													Uri (variable)																	
					L	aur	nchl	_oca	atio	n						RequestID															
							•									PackageIdLength															
												ı	Pac	kag	eId	(vā	aria	ble))												

InstanceId	AlternateIdLength									
AlternateId (variable)										
TitleId										
FacadeNameLength FacadeName (variable)										
InputDa	taLength									
InputData	(variable)									
···										

UriLength (2 bytes): Length of the Uri, not including the null terminator of the string.

Uri (variable): Uri to launch on remote device.

LaunchLocation (2 bytes): One of the following values.

Value	Meaning
Full 0	The launched title occupies the full screen.
Fill 1	The launched title occupies most of the screen, sharing it with a snapped-location title.
Snapped 2	The launched title occupies a small column on the left or right of the screen.
StartView 3	The launched title is in the start view.
SystemUI 4	The launched title is the system UI.
Default	The active title is in its default location.

Value	Meaning
5	

RequestID (8 bytes): A 64-bit arbitrary number identifying the request. The response ID in the response payload can then be used to correlate responses to requests.

PackageIdLength (2 bytes): Length, in bytes of the **PackageId**, not including the null terminator of the string.

PackageId (variable): The ID of the package of the app that hosts the app service.

InstanceId (2 bytes): The ID of the instance.

AlternateIdLength (2 bytes): Length, in bytes of the alternate ID for the package, not including the null terminator of the string.

AlternateId (variable): The alternate ID of the package of the app that hosts the app service.

TitleId (4 bytes): The ID of the Title.

FacadeNameLength (2 bytes): Length, in bytes of the **FacadeName**, not including the null terminator of the string.


FacadeName (variable): The name of the Facade.

InputDataLength (4 bytes): Length, in bytes, of InputData.

InputData (variable): Optional. BOND.NET serialized data that is passed as a value set to the app launched by the call.

2.2.2.4.2.3 Launch Uri Result

This returns the result of the LaunchUriAsync API call on the second device.



LaunchUriResult (4 bytes): The HRESULT returned by the call, zero if successful.

ResponseID (8 bytes): Number corresponding to the request ID from the Launch URI message that resulted in this response. This is used to correlate requests and responses.

InputDataLength (4 bytes): Length, in bytes, of InputData.

InputData (variable): Optional. BOND.NET serialized data that is passed as a value set from the app launched by the call.

2.2.2.4.2.4 App Service Messages

These messages allow background invocation of background services within apps.

0	1	2	3	4	5	6	7	8	9	1 0	1	2	3	4	5	5 6	7	8	9	2 0	1	2	3	4	5	6	7	8	9	3 0	1
	PackageNameLength PackageName (variable)																														
	AppServiceNameLength AppServiceName (variable)																														
	·																														
													Ir	put	tD	ataLe	eng	th													
													Inp	utD	at	ta (va	iria	ble))												
	Inpı	utM	ess	age	For	ma	t																								

PackageNameLength (2 bytes): The length of **PackageName**, not including the null terminator of the string..

PackageName (variable): The package name, in chars, of the app that hosts the app service.

AppServiceNameLength (2 bytes): The length of **AppServiceName**, not including the null terminator of the string.

AppServiceName (variable): The name, in chars, of the app service.

InputDataLength (4 bytes): The length of the InputData field.

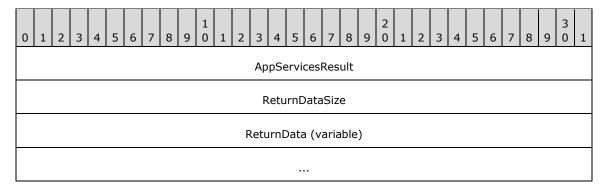
InputData (variable): The list of parameters that is sent to the app service for execution.

InputMessageFormat (1 byte): An implementation-specific<5> field containing one of the following values:

Value	Meaning
JSON 0	The input data for the app service is in JSON format.
ValueSet 1	BOND.NET serialized data.

2.2.2.4.2.5 App Services Result

This returns the result of the App Services API call from the second device.



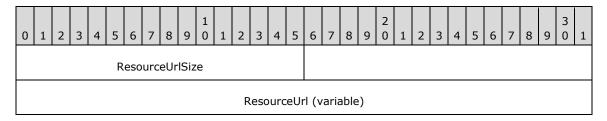
AppServicesResult (4 bytes): An HRESULT, where 0x00000000 is returned for success.

ReturnDataSize (4 bytes): The size, in bytes, of the **ReturnData** field, not including the null terminator of the string.

ReturnData (variable): The **UTF-8**-encoded response returned from the application app service.

2.2.2.4.2.6 Get Resource

This message requests a resource using the ResourceURL.



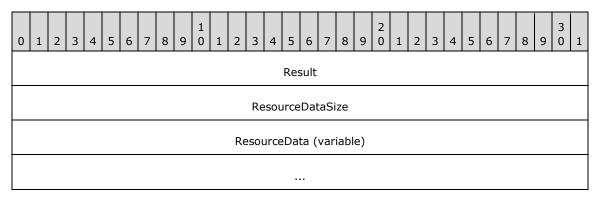
...

ResourceUrlSize (2 bytes): The size, in bytes, of the ResourceUrl field.

ResourceUrl (variable): The **UTF-8**-encoded URL that represents the application instance ID and the resource ID. Conforms to <app id>/<resource id>.

2.2.2.4.2.7 Get Resource Response

This message returns the response from the service.



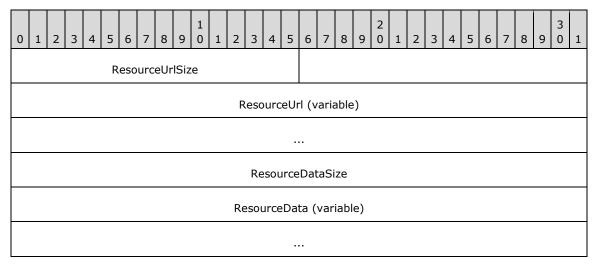
Result (4 bytes): An HRESULT, where 0x00000000 is returned for success in returning the resource data.

ResourceDataSize (4 bytes): The size, in bytes, of the **ResourceData** field.

ResourceData (variable): The UTF-8-encoded response returned from the application app service.

2.2.2.4.2.8 Set Resource

This message transports resource data to be set on the service.



ResourceUrlSize (2 bytes): The size, in bytes. of the ResourceUrl field.

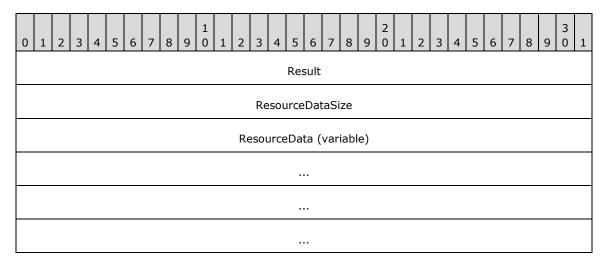
ResourceUrl (variable): The **UTF-8**-encoded URL that represents the application instance ID and the resource ID. Conforms to <app id>/<resource id>.

ResourceDataSize (4 bytes): The size, in bytes, of the ResourceData field.

ResourceData (variable): The UTF-8-encoded resource data to be set on the application app service.

2.2.2.4.2.9 Set Resource Response

This message returns an HRESULT with the status of the set-resource request.



Result (4 bytes): An HRESULT, where 0x00000000 is returned for success in setting the resource data for the specific resource ID on the application app service.

ResourceDataSize (4 bytes): The size, in bytes, of the **ResourceData** field.

ResourceData (variable): An implementation-specific optional serialized BOND.NET response for the set resource request. <6>

2.3 Directory Service Schema Elements

None.

3 Protocol Details

3.1 Peer Details

This section defines peer roles in the Connected Devices Platform V3 Service Protocol.

In a socket-based connection between two peer applications, one peer has the role of client, and the other peer has the role of host. The roles are distinguished as follows:

- The device that performs discovery (and initiates connection) is the client. For UDP, this device sends the **Presence Request** message as well as the **Connection Request** message. For BLE, this device scans for beacons.
- The host is the peer that is discovered (and is the connection target). For UDP, this device
 receives the Presence Request message and sends back a Presence Response message. It
 also receives the Connection Request message and responds. For BLE, this is the device that
 advertises its beacon.

During a connection, these two devices communicate by sending messages back and forth and requesting/requiring **Ack** messages when necessary. All messages during a connection are contained in **Session Messages**.

3.1.1 Abstract Data Model

This section describes a conceptual model of possible data organization that an implementation maintains to participate in this protocol. The described organization is provided to facilitate the explanation of how the protocol behaves. This document does not mandate that implementations adhere to this model as long as their external behavior is consistent with that described in this document.

The abstract data model defines the **peers**, **client** and **host**, as well as the **session** (connections between a **client** and **host**), and **connections**. When one device discovers another, the device can trigger a **connection**. If the connection is successful, based on authentication, each peer creates a **session**. At this point, the objects act more as **peers** than **clients** and **hosts**.

3.1.1.1 CDP Service

The Connected Devices Platform service, **CDPService**, contains the entire state of the protocol described in this object.

3.1.1.2 Discovery Object

The **Discovery** object encapsulates the state for the discovery of one peer from another. Again, the discovering peer is the client and the discovered peer is the host.

Roles: One peer is the client and the other peer is the host.

- The client is the peer that sends the Presence Request message and waits for the Presence Response Message.
- The host is the peer that receives the Presence Request message and sends the Presence Response Message.

Client State: The current role of the **Discovery** object. For the client, the state can be one of the following values:

Value	Meaning								
Waiting for Presence Response	The object has published the Presence Request message (section <u>2.2.2.2.1</u>) and is waiting to receive the Presence Response message (section <u>2.2.2.2.2</u>).								
Ready	The object has received the Presence Response message and has the basic information it needs to request a connection with the other peer.								

Host State: The current role of the **Discovery** object. For the host, the state can be one of the following values:

Value	Meaning
Waiting for Presence Request	The object is waiting to receive the Presence Response message (section 2.2.2.2.2).
Ready	The object has sent the Presence Response message and has sent the basic information it to facilitate a connection request.

3.1.1.3 Connection Manager Object

The **Connection Manager** object encapsulates the state for the connection between one peer and another. Again, the connecting peer is the client and the peer hosting the connection is the host.

Roles: One peer is the client and the other peer is the host.

- The client is the peer that sends the **Connection Request** message and waits for the **Connection Response Message**.
- The host is the peer that receives the Connection Request message and sends the Connection Response Message.

Client State: The current role of the **Connection Manager** object. For the client, the state can be one of the following values:

Value	Meaning
Waiting for Connection Response	The object has published the Connection Request message (section 2.2.2.3.2) and is waiting to receive the Connection Response message (section 2.2.2.3.3).
Connection Failed	The connection has failed – either the Connection Request message (section 2.2.2.3.2) has timed out or Authentication has failed.
Waiting for Authentication Response	The object has received the Connection Response message (section 2.2.2.3.3) and has published the Authentication Request message
Ready	The object has received the Authentication Response message and is ready to initiate the session with the peer.

Host State: The current role of the **Connection Manager** object. For the host, the state can be one of the following values:

Value	Meaning
Waiting for Connection Request	The object has published the Presence Response message (section 2.2.2.2.2) and is waiting to receive the Connection Request message (section 2.2.2.3.2).
Waiting for Authentication Request	The object has received the Connection Request message and has published the Connection Response message – which contains an Authentication Challenge. It's waiting for an Authentication Request .
Connection Failed	The object has received the Authentication Request and the connecting device has failed authentication.
Ready	The object has published the Authentication Response message and is ready to engage in a session with the peer.

3.1.1.4 Session Object

A **Session** object encapsulates the state for a socket-based connection between two peer applications.

Role: The role of the **Session** object. Both peers essentially play the same role since either can initiate or receive a message.

State: The current state of the **Session** object. The state can be one of the following.

Value	Meaning
WaitingForAck	A Session object transitions to this state immediately prior to publishing a Session message. This is not always required for each type of message.
WaitingForTransmit	A Session object transitions to this state when beginning to publish the Session ACK message.
Ready	The Session object is ready to be used by an application for peer-to-peer communication. A client Session object transitions to this state after receiving the Session ACK message. A server Session object transitions to this state after successfully transmitting the Session ACK message.
Terminated	The Session object has been terminated by the application, or it timed out.

3.1.2 Timers

Heartbeat timer: The heartbeat timer is used to track whether a **session** is still alive. If two peers are not actively sending or receiving messages, heartbeat timers verify the connection between the two peers is still alive.

Message Timer: A timeout indicating that we have not received the requested ACK for a particular message. While sending a message, an ACK can be requested – if it is, the service starts a timer to verify that a response is received in time.

3.1.3 Initialization

The **CDPService** MUST be initialized prior to being useful for any discovery, connection, or sessions; initializing at system startup and signing in with a user account is sufficient. On initialization:

- Generation of Device Certificate (on system boot) this certificate is used as part of authentication between two devices.
- Generation of User-Device Certificate (on system sign-in) this certificate is used as part of authentication between two devices with the same user.

3.1.3.1 Encryption

During connection establishment, the first connect message from each side is used to trade, amongst other things, random 64-bit nonces. The initiator of the connection is referred to as the client, and his nonce is referred to as the clientNonce. The target of the connection is referred to as the host, and his nonce is referred to as the hostNonce.

The signed thumbprint (from the certificates setup during initialization) that is sent is a **SHA-256** hash of (hostNonce | clientNonce | cert), where | is the append operator.

Also after the first connection messages are exchanged, an ephemeral Diffie-Hellman secret is created. This secret is then passed into a standard HKDF algorithm to obtain a cryptographically random buffer of 64 bytes. The first 16 bytes are used to create an **encryption key**, the next 16 bytes are used to create an **initialization vector** (IV) key (both are **Advanced Encryption Standard (AES)** 128-bit in **cipher block chaining (CBC)** mode), and the final 32 bytes are used to create a hash (SHA-256) with a shared secret that is meant to be used for message authentication (**Hash-based Message Authentication Code (HMAC)**). All messages after the initial connection message exchange are encrypted and verified using a combination of these objects.

The examples in section $\underline{4}$ are unencrypted payloads. Described here is the transformation each message goes through to becoming encrypted.

The payload of each message is considered to be the content beyond the "EndAdditionalHeaders" marker. The payload is prepended with the total size of the payload as an unsigned 4-byte integer. This modified payload's length is then rounded up to a multiple of the encryption algorithm's block length (16 bytes) and is referred to as the to-be-encrypted payload length. The difference between the to-be-encrypted payload length and the modified payload length is referred to as the padding length. The modified payload is then padded to the to-be-encrypted payload length by appending the padding length repeatedly in the remaining space.

The initialization vector for a message is created by encrypting with the IV key the 16-byte payload of the message's session ID, sequence number, fragment number, and fragment count, each in **big-endian** format. This initialization vector is then used with the encryption key as the two parts of the AES-128 CBC algorithm to encrypt the aforementioned to-be-encrypted payload. This payload is the encrypted payload and is of the same length as the to-be-encrypted payload. Once this is completed, the message flag field is binary **OR'd** with the hexadecimal number 0x4 to indicate that it contains an encrypted payload.

The unencrypted header and the entire encrypted message is then hashed with the HMAC algorithm and appended onto the final message. The message flag field is binary **OR'd** with the hexadecimal number 0x2 to indicate that it has a HMAC and should be verified.

The message size field is then set to the sum of the length of the message header (everything before the payload), the encrypted payload length, and the hash length.

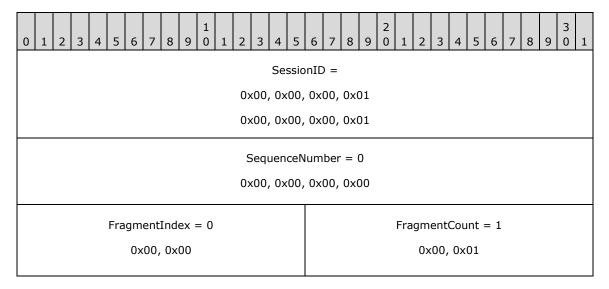
3.1.3.1.1 Encryption Example

The following is an example of the process to convert an unencrypted message to an encrypted message.

Unencrypted Message

0	1 2	3	4	5	6	7	8	9	1 0	1	2	3	4	5	6	7	8	9	2 0	1	2	3	4		-	6	7	8	9	3	1
	Signature = $0x30$, $0x30$											MessageLength = 45 bytes 0x00, 0x2D																			
														UXUU, UXZU																	
	Ver	sion	= 0	x03			Μ	1ess	age	Тур	e =	Сс	nne	ct					Me	ess	age	eFla	ags	s =	No	one	9				
										0x	02										0x	00,	, 0:	×00							
											S	Seq	uen	cel	Nun	nber	· = (0													
											0>	، 00	, 0x	00	, 0×	:00,	0x0	00													
												ı	Req	ues	stID) = ()														
											0>	۷00	, 0x	00	, 0×	:00,	0x0	00													
											0>	(00	, 0x	00	, 0×	:00,	0x0	00													
			F	Frag	me	ntI	[no	dex	= 0										F	rag	gme	ent	Со	unt	=	: 1					
				(0x0	0,	0	×00							0x00, 0x01																
													Se	ssi	onI	D=															
											0>	٥00	, 0x	00	, 0×	:00,	0x0	01													
											0>	< 00	, 0x	00	, 0×	:00,	0x0)1													
													Cha	nn	elID) = ()														
											0>	، 00	, 0x	00	, 0×	00,	0x0	00													
											0>	، 00	, 0x	00	0, 0x00, 0x00																
	EndAdditionalHeaders = 0x00, 0x00 ConnectionMode = Proximal																														
	0x00, 0x01																														
	Mes Auth	Don	eTyp eRed	e = ques	st																										
		J.	50																												

Encrypt, using **AES** 128-bit algorithm in **CBC** mode with the IV key as described above, the concatenated values of the SessionId, SequenceNumber, FragmentIndex, and FragmentCount.



The output of this encryption will be referred to as the initialization vector.

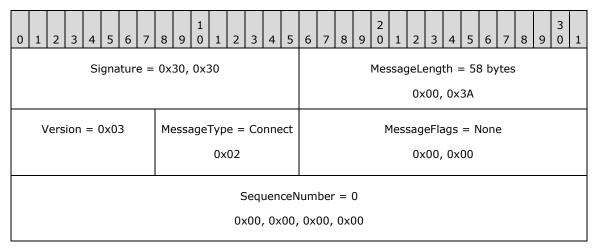
Before encrypting the message payload, the unencrypted payload size is prepended to the payload, and then padded to a length that is a multiple of AES 128-bit CBC's block size (16 bytes). The padding is appended to the new payload and padding value is the difference between the intermediate payload size and the final payload size. Changes from the previous message are marked with **bold**.

0 1 2 3 4 5 6 7	8 9 0 1 2 3 4 5	6 7 8 9 0 1 2 3 4 5 6 7 8 9 0 1										
Signature =	0x30, 0x30	MessageLength = 58 bytes										
	0x00, 0x3A											
Version = 0x03	MessageType = Connect	ct MessageFlags = None										
	0x02	0x00, 0x00										
SequenceNumber = 0												
	0x00, 0x00,	0x00, 0x00										
	Reques	tID = 0										
	0x00, 0x00,	0x00, 0x00										
	0x00, 0x00, 0x00, 0x00											
Fragment	Index = 0	FragmentCount = 1										
0x00, 0x00 0x00, 0x01												

SessionID = 0x00, 0x00, 0x00, 0x01												
0x00, 0x00, 0x00, 0x01												
ChannelID = 0												
		0x00, 0x00										
	0x00, 0x00, 0x00, 0x00											
EndAdditionalHead	ders = 0x00, 0x00											
	_	dSize = 0x00, 0x03										
ConnectionMo 0x00,		MessageType = AuthDoneRequest	Padding = 7 0x07									
Padding = 7	Padding = 7	Padding = 7	Padding = 7									
0×07	0x07	0x07	0x07									
Padding = 7 0x07	Padding = 7 0x07											

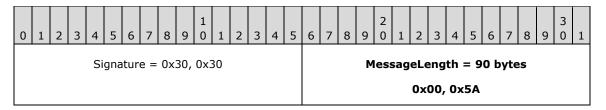
This new payload is then encrypted by using AES 128-bit CBC using the encryption key and the aforementioned initialization vector (an input of the algorithm). The changes are in **bold**.

Encrypted Message



	Reques	tID = 0									
0x00, 0x00, 0x00, 0x00											
0x00, 0x00, 0x00, 0x00											
FragmentIndex = 0 FragmentCount = 1											
0x00,	0x00	0×00,	, 0x01								
	Sessio	nID =									
	0x00, 0x00,	0x00, 0x01									
	0x00, 0x00,										
	Channe	IID = 0									
	0x00, 0x00,	0x00, 0x00									
	0x00, 0x00,										
EndAdditionalHead	ders = 0x00, 0x00										
Encrypted	Encrypted	Encrypted	Encrypted								
Encrypted	Encrypted	Encrypted	Encrypted								
Encrypted	Encrypted	Encrypted	Encrypted								

Finally, the entire message is hashed with a **SHA-256** HMAC algorithm, where the secret key comes from the aforementioned secret exchange. This hash is then appended to the message and the message size is updated accordingly. The changes are in **bold**.



Version = 0x03	MessageType = Connect 0x02		ags = None , 0x00											
		lumber = 0												
	0x00, 0x00, 0x00, 0x00													
	RequestID = 0													
	0x00, 0x00, 0x00, 0x00													
	0×00, 0×00, 0×00, 0×00													
Fragment	FragmentIndex = 0 FragmentCount = 1													
0×00	, 0x00	0×00,	, 0x01											
	SessionID =													
	0x00, 0x00, 0x01													
	0x00, 0x00,	0x00, 0x01												
	Channe	eIID = 0												
	0x00, 0x00,	0x00, 0x00												
	0x00, 0x00,	0x00, 0x00												
EndAdditionalHea	ders = 0x00, 0x00													
Encrypted	Encrypted	Encrypted	Encrypted											
Encrypted	Encrypted	Encrypted	Encrypted											
Encrypted	Encrypted	Encrypted	Encrypted											
Encrypted	Encrypted													

SHA 256 Hash (32 bytes)

3.1.4 Higher-Layer Triggered Events

When **CDPService** is inactive for a specific duration (defined by the idle timer), it automatically shuts down to save the system resources. The service wakes up again when there's traffic detected on a specific port or when it's activated through some other means.

3.1.5 Message Processing Events and Sequencing Rules

When a message is received, the type of message is handled and disambiguated at the first level – the three primary message types are Discovery, Connect, and Session respectively. Session messages have to be preceded by Discovery and/or Connect message. If the device is already known (by IP or other means), a discovery message may not be necessary. Message processing is different from the client and host. Each message is verified to make sure the message is of valid format and used sequence numbers are thrown away to prevent handling the same messages twice.

3.1.5.1 Discovery

If the message is a discovery message, the service will do the following, depending on if it is client and host. A client initiates this segment by sending a PresenceRequest message.

Client

1. Send a PresenceRequest to the original device.

Host

- 1. Verifies the message is a CDP message of type PresenceRequest.
- 2. Send a PresenceResponse back to the original device.

3.1.5.2 Connection

If the message is a discovery message, the service will do the following, depending on if it is client and host. A client initiates this segment by sending a ConnectionRequest message. The client either needs to discover or already know the endpoint that it is attempting to start a connection with.

Host

- 1. Verify the message is a Connection message.
- 2. Determine Session ID for the connection.
- 3. Determine type of connection (legacy).
- 4. Determine type of connection message. These must flow in order from ConnectionRequest -> DeviceAuthenticationRequest -> UserDeviceAuthenticationRequest (if necessary) -> AuthenticationDoneRequest. The host will send back appropriate Response messages for each type of message. If anything fails, the connection is dropped.
- 5. Establish a session when Authentication completes successfully with the given Session ID.

Client

- 1. Verify the message is a Connection Response message.
- Read Response results to verify the Response has a successful status and then send the next Request message. This again flows in the order above: ConnectionRequest -> DeviceAuthenticationRequest -> UserDeviceAuthenticationRequest (if necessary) -> AuthenticationDoneRequest.

3.1.5.3 Session

Host

- 1. Retrieve session ID and verify the session ID has a matching session.
- 2. Reset heartbeat timer as a result of receiving a message, which verifies the connection still exists.
- 3. The message is processed and the corresponding API is called (LaunchUriAsync, AppServices, etc.). At this point, a host implementation can take any action on the host device as a result of the message.

Client

- Wait for messages responses from Host device and optionally request Ack's to determine whether message gets acknowledged.
- 2. Reset heartbeat timer as a result of receiving a message, which verifies the connection still exists.

3.1.6 Timer Events

The following timer events are associated with the timers defined by this protocol (section 3.1.2).

Heartbeat timer: The heartbeat timer is used to track whether a **session** is still alive. If the heartbeat timer fires during a session, the session is ended.

Message Timer: A timeout indicating that we have not received the requested ACK for a particular message. If this timer fires, the message is resent.

3.1.7 Other Local Events

None.

4 Protocol Examples

The following scenario shows a successful connection established between two peers, Peer A and Peer B.

In the following examples, the hostname of Peer A is "devicers1 -2" and the hostname of Peer B is "devicers1 -1".

Peer A has a 32-byte device ID that has a **base64 encoding** representation of "D3kXI3RR9kYneA2AQuqEgjmeJ21uyCvAAJ5kNjyJx+c=".

Peer B has a 32-byte device ID that has a base64 encoding representation of "I6+4vOa41cFV+CvBEbJtoY5xRfqDoo63I90QGa+HAUw=".

4.1 Discovery

4.1.1 Discovery Presence Request

When discovery on Peer A is activated, it sends the following message, a **Discovery Presence Request**, on all available transports. On IP networks, it chooses to send to the well-defined port 5050. MessageLength = 43 bytes.

0	1	2	3	4	5	6	7	8	9	1 0	1	2	3	4	5	6 7 8 9 0 1 2 3 4 5 6 7 8 9 0								_	1					
Signature = 0x30, 0x30											MessageLength = 43 bytes																			
															0x	00,	0x:	2B												
Version = 0x03 MessageType = Discovery MessageFlags = None																														
											0x	01										0x	:00,	0x	00					
												S	Sequ	uen	ce	Num	ber	=	0											
												0>	(00,	. 0x	:00), 0x	00,	0x0	00											
													F	Req	ue	stID	= ()												
												0>	(00,	. 0x	00), 0x	00,	0x0	00											
												0>	(00,	. 0x	:00), 0x	00,	0x0	00											
					Fra	gm	ent	Ind	dex =	= 0											Fra	gm	ent	Cou	nt :	= 1				
						0x	:00,	0x	×00													0x	:00,	0x	01					
														Se	ssi	ionI[) =													
	0x00, 0x00, 0x00, 0x00																													
	0x00, 0x00, 0x00, 0x00																													

ChannelID = 0												
0x00, 0x00, 0x00, 0x00												
0x00, 0x00, 0x00, 0x00												
EndAdditionalHeaders = 0x00, 0x00	DiscoveryType = PresenceRequest 0x00											

4.1.2 Discovery Presence Response

When Peer B receives the Discovery Presence Request from Peer A, it proceeds to respond with a **Discovery Presence Response**. On IP networks, this is sent from the well-defined port 5050. MessageLength = 97 bytes.

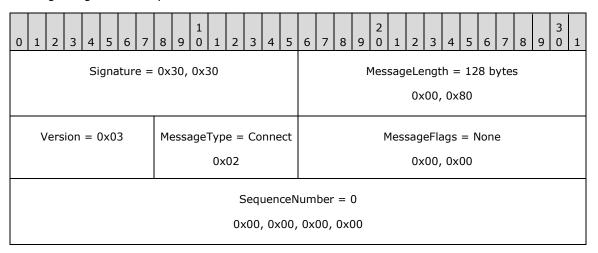
0 1 2 3 4 5 6 7	8 9 0 1 2 3 4 5	6 7 8 9 0 1 2 3 4 5 6 7 8 9 0 1							
Signature =	= 0x30, 0x30	MessageLength = 97 bytes							
		0x00, 0x61							
Version = 0x03	MessageType = Discovery	MessageFlags = None							
	0x01	0x00, 0x00							
	Sequence!	lumber = 0							
	0x00, 0x00	0x00, 0x00							
	RequestID = 0								
	0x00, 0x00	0x00, 0x00							
	0x00, 0x00	0x00, 0x00							
Fragment	tIndex = 0	FragmentCount = 1							
0x00	, 0x00	0x00, 0x01							
	Session	onID =							
	0x00, 0x00	0x00, 0x00							
	0x00, 0x00, 0x00, 0x00								
	ChannelID = 0								
0x00, 0x00, 0x00, 0x00									
	0x00, 0x00	0x00, 0x00							

EndAdditionalHeaders = 0x00, 0x00	DiscoveryType = PresenceResponse 0x01							
ConnectionMode = Proximal 0x00, 0x01	DeviceType = Windows10Desktop 0x00, 0x09							
DeviceNameLength = 11 bytes 0x00, 0x0B								
DeviceName = "devicers1-1" (null-terminated) 0x64, 0x65, 0x76, 0x69 0x63, 0x65, 0x72, 0x73								
DeviceIdSalt = 0xD	DeviceIdSalt = $0xD6$, $0xE7$, $0x60$, $0x2D$							
DeviceIdHash = SHA256 hash of device id, salted, 32-bytes $0x11,\ 0x16,\ 0x6D,\ 0x8B,$ $0x4C,\ 0x02,\ 0x7A,\ 0x54$								


4.2 Connection

4.2.1 Connection Request

MessageLength = 128 bytes.

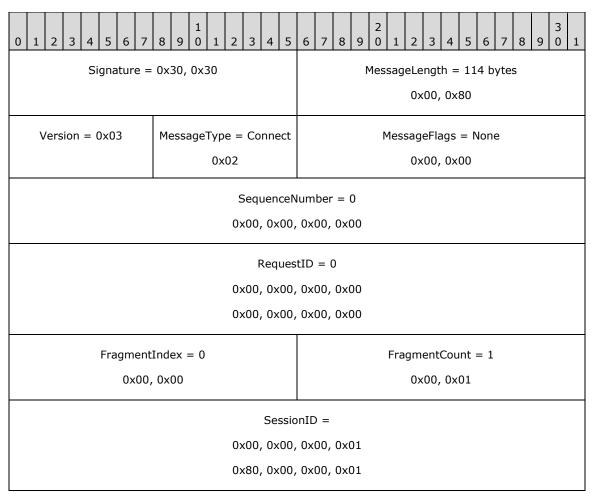


RequestID = 0										
0x00, 0x00, 0x00, 0x00										
0x00, 0x00, 0x00, 0x00										
FragmentIndex = 0 FragmentCount = 1										
0x00,	0x00	0x00, 0x01								
SessionID =										
0x00, 0x00, 0x00 0x00, 0x00, 0x00										
	0x00, 0x00,	0x00, 0x01								
	Channe	HID = 0								
	0x00, 0x00,	0x00, 0x00								
	0x00, 0x00,	0x00, 0x00								
EndAdditionalHeaders = 0x00, 0x00										
		0x00, 0x01								
MessageType =	CurveType = CT NIST	HMACSize = 32								
ConnectionRequest 0x00	P256 KDF SHA512 0x00	0x00, 0x20								
	None									
	0x99, 0x1A,									
	0x7D, 0xE3,	UX41, UX82								
	MessageFragme	entSize = 16384								
	0x00, 0x00,	0x40, 0x00								
PublicKeyXl	ength = 32									
0x00, 0x20										
	Publick	KeyX =								
	0x83, 0xB5,	0x2D, 0xA8,								
0xF5, 0x06, 0xD3, 0x01										



4.2.2 Connection Response

MessageLength = 114 bytes.




ConnectionMode = Proximal							
0x00, 0x01 HMACSize = 32 0x00, 0x20							
0x00, 0x01 HMACSize = 32 0x00, 0x20							
0x00, 0x01 HMACSize = 32 0x00, 0x20							
HMACSize = 32 0x00, 0x20							
0x00, 0x20							
84							
34							
34							
34							
o 4							
_							
PublicKeyYLength = 32 0x00, 0x20 PublicKeyY = 0xB4, 0x13, 0xFA, 0xAA, 0x67, 0x1E, 0xE5, 0x92							

4.2.3 Device Authentication Request

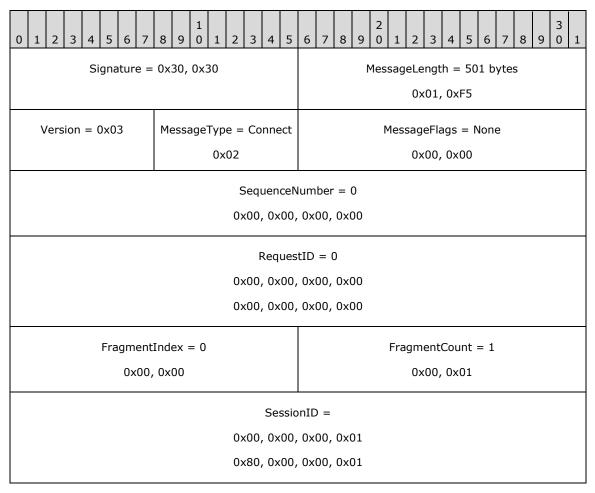
MessageLength = 500 bytes.

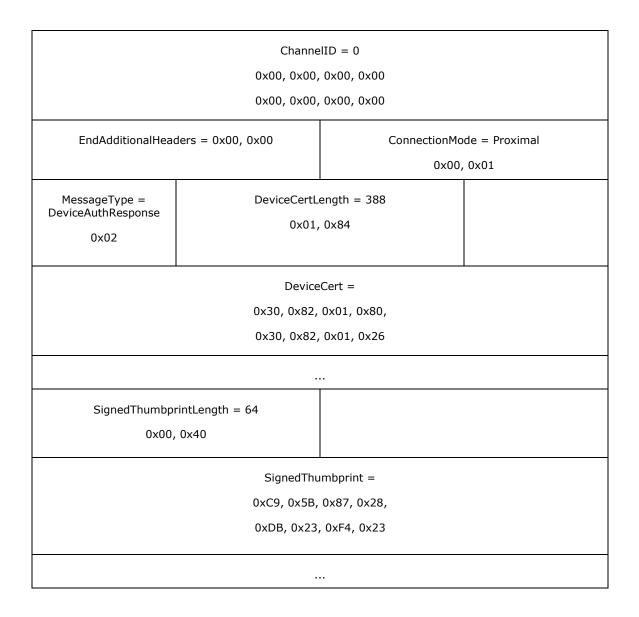
Signature = 0x30, 0x30 MessageLength = 500 bytes 0x01, 0xF4 Version = 0x03 MessageType = Connect 0x02 MessageFlags = None 0x00, 0x00								
Version = 0x03MessageType = Connect 0x02MessageFlags = None 0x00, 0x00								
0x02 0x00, 0x00								
Communication C								
SequenceNumber = 0								
0x00, 0x00, 0x00, 0x00								
RequestID = 0								
0x00, 0x00, 0x00, 0x00								
0x00, 0x00, 0x00								
FragmentIndex = 0 FragmentCount = 1	FragmentCount = 1							
0x00, 0x00								
SessionID =								
0x00, 0x00, 0x00, 0x01								
0x80, 0x00, 0x00, 0x01								
ChannelID = 0								
0×00, 0×00, 0×00								
0x00, 0x00, 0x00, 0x00								
EndAdditionalHeaders = 0x00, 0x00 ConnectionMode = Proximal								
0x00, 0x01								
MessageType = DeviceCertLength = 387								
DeviceAuthRequest 0x01, 0x83 0x02								
0.02								
DeviceCert =								
0x30, 0x82, 0x01, 0x7F,								
0x30, 0x82, 0x01, 0x26								



4.2.4 Device Authentication Response

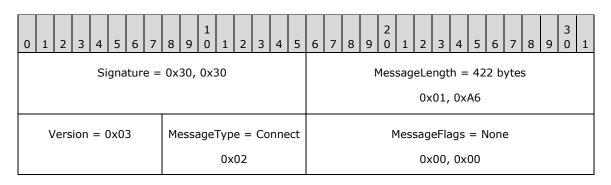
MessageLength = 501 bytes.





4.2.5 User Device Authentication Request

MessageLength = 422 bytes



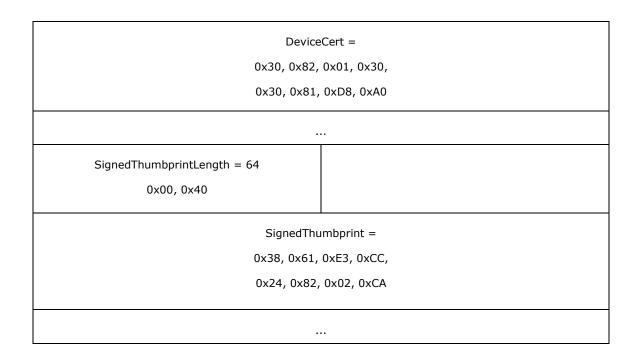
	SequenceN	lumber = 0							
	0x00, 0x00,	0x00, 0x00							
	Reques	tID = 0							
0x00, 0x00, 0x00, 0x00									
0x00, 0x00, 0x00, 0x00									
FragmentIndex = 0 FragmentCount = 1									
0×00,			. 0x01						
	Sessio	nID =							
	0x00, 0x00,	0x00, 0x01							
	0x00, 0x00,	0x00, 0x01							
	Channe	HID = 0							
	0x00, 0x00,	0x00, 0x00							
	0x00, 0x00,	0x00, 0x00							
EndAdditionalHead	ders = 0x00, 0x00	ConnectionMo	de = Proximal						
	,	0×00, 0×01							
MessageType =	DeviceCert I	_ength = 309							
UserDeviceAuthRequest	0x01,								
0x04	0,017	, 0,55							
	Dovise	Cost -							
	Device 0x30, 0x82,								
	0x30, 0x81,								
	0,50, 0,01,	0xD0, 0xA0							
SignedThumbp	rintLength = 64								
0x00,	0x40								
	SignedThu	ımbprint =							
	0xC9, 0x5B,								
0xDB, 0x23, 0xF4, 0x23									

...

4.2.6 User Device Authentication Response

MessageLength = 421 bytes

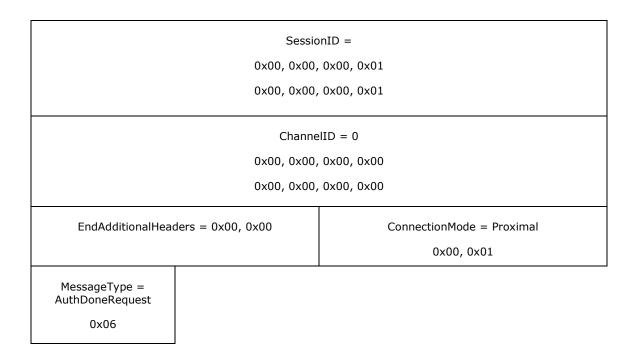
0 1 2 3 4 5 6 7 Signature =	0x30, 0x30	6 7 8 9 0 1 2 3 4 5 6 7 8 9 0 1 MessageLength = 421 bytes							
		0x01, 0xA5							
Version = 0x03	MessageType = Connect 0x02	MessageFlags = None $0x00, 0x00$							
	SequenceN 0x00, 0x00,								
	Reques 0x00, 0x00, 0x00, 0x00,	0x00, 0x00							
Fragment	Index = 0	FragmentCount = 1							
0x00,	0x00	0x00, 0x01							
		onID = , 0x00, 0x01							
	0x00, 0x00,	0x00, 0x01							
	Channe	IID = 0							
	0x00, 0x00, 0x00, 0x00,								
EndAdditionalHead	ders = 0x00, 0x00	ConnectionMode = Proximal $0x00, 0x01$							
MessageType = UserDeviceAuthResponse 0x05	DeviceCertLo								



4.2.7 Authentication Done Request

MessageLength = 45 bytes.

0	1	2	3	4	5	6	7	8	9	1	1	2	3	4	5	6	7	8	9	2	1	2	3	4	5	6	7	8	9	3	1
	Signature = 0x30, 0x30														N	es	sag	geLe	engt	:h =	= 4!	5 by	/tes	6							
																						0x	00,	0x	2D						
	١	Vers	ion	= (0x0	3		М	essa	age ⁻	Тур	e =	Со	nne	ct					M	1es:	sag	eFla	gs	= 1	lone	е				
											0x	02										0x	00,	0x	00						
												٥	Sequ	uen	ceN	um	ber	= ()												
												0:	۲00,	, 0x	00,	0x	00,	0x0	00												
													F	Req	ues	tID	= ()													
												0:	۲00,	, 0x	00,	0x	00,	0x0	00												
	0x00, 0x00								00,	0x	00,	0x0	00																		
	FragmentIndex = 0														Fra	gm	ent(Cou	ınt	= 1											
	0x00, 0x00														0x	00,	0x	01													



4.2.8 Authentication Done Response

MessageLength = 46 bytes.

0	1	2	3	4	5	6	7	8	9	1	1	2	3	4	5	6	7	8	9	2 0	1	2	3	4	5	6	7	8	9	3	1
Signature = 0x30, 0x30										MessageLength = 46 bytes																					
																						0x	:00,	0x	2E						
	,	Vers	ion	= (0x0	3		Ме	essa	age ⁻	Тур	e =	Со	nne	ct					N	1es:	sag	eFla	ags	= N	lon	e				
											0x	02										0x	00,	0x	00						
												S	Sequ	uen	ceN	lum	ber	= (0												
												0x	(00,	. 0x	00,	0x	00,	0x0	00												
													F	Req	ues	tID	= ()													
												0x	00,	0x	00,	0x	00,	0x0	00												
	0x00, 0x00								00,	0x(00,	0x0	00																		
	FragmentIndex = 0														Fra	gm	ent	Cou	ınt :	= 1											
	0x00, 0x00															0x	:00,	0x	01												

F								
	Sessio	onID =						
0x00, 0x00, 0x00, 0x01								
0x80, 0x00, 0x00, 0x01								
ChannelID = 0								
	0x00, 0x00,	0x00, 0x00						
	0x00, 0x00,	0x00, 0x00						
EndAdditionalHead	ders = 0x00, 0x00	ConnectionMode = Proximal 0x00, 0x01						
MessageType = AuthDoneResponse 0x07	Status = Success 0x00							

5 Security

5.1 Security Considerations for Implementers

None.

5.2 Index of Security Parameters

None.

6 Appendix A: Product Behavior

The information in this specification is applicable to the following Microsoft products or supplemental software. References to product versions include updates to those products.

The terms "earlier" and "later", when used with a product version, refer to either all preceding versions or all subsequent versions, respectively. The term "through" refers to the inclusive range of versions. Applicable Microsoft products are listed chronologically in this section.

Windows Client

- Windows 10 v1607 operating system
- Windows 11 operating system

Windows Server

Windows Server 2016 operating system

Exceptions, if any, are noted in this section. If an update version, service pack or Knowledge Base (KB) number appears with a product name, the behavior changed in that update. The new behavior also applies to subsequent updates unless otherwise specified. If a product edition appears with the product version, behavior is different in that product edition.

Unless otherwise specified, any statement of optional behavior in this specification that is prescribed using the terms "SHOULD" or "SHOULD NOT" implies product behavior in accordance with the SHOULD or SHOULD NOT prescription. Unless otherwise specified, the term "MAY" implies that the product does not follow the prescription.

<1> Section 2.2.2.1.1: Not supported in client versions earlier than Windows 10 v1809 operating system, or in Windows Server 2016.

<2> Section 2.2.2.1.1: In Windows 10 v1607 the only valid values are: 0 (No more headers) and 1 (ReplyToId).

<3> Section 2.2.2.2.2: The **PrincipalUserNameHash** filed is available only on Windows 11, version 22H2 operating system and later.

<4> Section 2.2.2.3.17: Not supported in client versions earlier than Windows 10 v1809, or in Windows Server 2016.

 \leq 5> Section 2.2.2.4.2.4: Not supported in client versions earlier than Windows 10 v1809, or in Windows Server 2016.

<6> Section 2.2.2.4.2.9: Not supported in client versions earlier than Windows 10 v1809, or in Windows Server 2016.

7 Change Tracking

This section identifies changes that were made to this document since the last release. Changes are classified as Major, Minor, or None.

The revision class **Major** means that the technical content in the document was significantly revised. Major changes affect protocol interoperability or implementation. Examples of major changes are:

- A document revision that incorporates changes to interoperability requirements.
- A document revision that captures changes to protocol functionality.

The revision class **Minor** means that the meaning of the technical content was clarified. Minor changes do not affect protocol interoperability or implementation. Examples of minor changes are updates to clarify ambiguity at the sentence, paragraph, or table level.

The revision class **None** means that no new technical changes were introduced. Minor editorial and formatting changes may have been made, but the relevant technical content is identical to the last released version.

The changes made to this document are listed in the following table. For more information, please contact dochelp@microsoft.com.

Section	Description	Revision class
2.2.2.2.2 UDP: Presence Response	Added description of PrincipalUserNameHash field.	Major

8 Index

A	Handan assumen
	Header - common
Abstract data model 36	<u>all methods</u> 9 Connection Messages 16
Applicability 8	
Authentication	<u>Higher-layer triggered events – CDPService</u> activation 45
at system startup 39	activation 45
with user account sign-in 39	-
<u>Authentication done request - example</u> 58	I
<u>Authentication done response - example</u> 59	
	<u>Implementer - security considerations</u> 61
C	Index of security parameters 61
	<u>Informative references</u> 7
Capability negotiation 8	<u>Initialization - Connected Devices Platform service</u> 39
Change tracking 63	Introduction 5
Common Data Types message 9	
Common header	M
all methods 9	• •
Connection Messages 16	Message processing
Connected Devices Platform service	connection 45
initialization 39	discovery 45
overview 36	overview 45
Connection	session 46
header 16	
	Messages
message processing 45	Common Data Types 9
messages 16	connection 16
overview 8	discovery 12
Connection request - example 49	Namespaces 9
Connection response - example 51	session
	<u>ack</u> 26
D	app control 27
	<u>transport</u> 9
<u>Data model - abstract</u> 36	
<u>Device authentication request - example</u> 52	N
<u>Device authentication response - example 54</u>	
<u>Directory service schema elements</u> 35	Namespaces message 9
Discovery	Normative references 7
message processing 45	
messages 12	0
overview 7	-
<u>Discovery presence request - example</u> 47	Object
Discovery presence response - example 48	Connection Manager 37
	Discovery 36
E	Session 38
	Overview
Elements - directory service schema 35	abstract data model 36
Encryption	connection 8 discovery 7
example 40	
overview 39	encryption 39
Examples	protocol details 36
encryption 40	protocol examples 47
overview 47	setup 7
	Overview (synopsis) 7
F	_
	Р
Fields - vendor-extensible 8	
	Parameters - security index 61
G	Preconditions 8
	Prerequisites 8
Glossary 5	Product behavior 62
Giossai y	Protocol details - overview 36

Protocol examples - overview 47

Н

R

```
References 6
  informative 7
  normative 7
Relationship to other protocols 8
Roles (<u>section 3.1.1.2</u> 36, <u>section 3.1.1.3</u> 37)
S
Schema elements - directory service 35
Security
  implementer considerations 61
  parameter index 61
Sequencing rules - overview 45
Session
  message processing 46
  messages 26
Session messages
  ack 26
  app control 27
Setup 7
Standards assignments 8
State
  client (section 3.1.1.2 36, section 3.1.1.3 37)
  host (section 3.1.1.2 36, section 3.1.1.3 37)
  session 38
State values
  Connection Manager object 37 Discovery object 36
  Session object 38
T
Timer
  heartbeat 38
  message 38
Timer events
  heartbeat 46
  message 46
Tracking changes 63
Transport 9
Triggered events - CDPService activation 45
<u>User device authentication request - example</u> 55
User device authentication response - example 57
V
Vendor-extensible fields 8
Versioning 8
```