# [MC-DTCXA]:

## **MSDTC Connection Manager: OleTx XA Protocol**

Intellectual Property Rights Notice for Open Specifications Documentation

- **Technical Documentation.** Microsoft publishes Open Specifications documentation ("this documentation") for protocols, file formats, data portability, computer languages, and standards support. Additionally, overview documents cover inter-protocol relationships and interactions.
- Copyrights. This documentation is covered by Microsoft copyrights. Regardless of any other terms that are contained in the terms of use for the Microsoft website that hosts this documentation, you can make copies of it in order to develop implementations of the technologies that are described in this documentation and can distribute portions of it in your implementations that use these technologies or in your documentation as necessary to properly document the implementation. You can also distribute in your implementation, with or without modification, any schemas, IDLs, or code samples that are included in the documentation. This permission also applies to any documents that are referenced in the Open Specifications documentation.
- No Trade Secrets. Microsoft does not claim any trade secret rights in this documentation.
- Patents. Microsoft has patents that might cover your implementations of the technologies described in the Open Specifications documentation. Neither this notice nor Microsoft's delivery of this documentation grants any licenses under those patents or any other Microsoft patents. However, a given Open Specifications document might be covered by the Microsoft Open Specifications Promise or the Microsoft Community Promise. If you would prefer a written license, or if the technologies described in this documentation are not covered by the Open Specifications Promise or Community Promise, as applicable, patent licenses are available by contacting iplq@microsoft.com.
- **License Programs**. To see all of the protocols in scope under a specific license program and the associated patents, visit the Patent Map.
- **Trademarks**. The names of companies and products contained in this documentation might be covered by trademarks or similar intellectual property rights. This notice does not grant any licenses under those rights. For a list of Microsoft trademarks, visit <a href="https://www.microsoft.com/trademarks">www.microsoft.com/trademarks</a>.
- **Fictitious Names**. The example companies, organizations, products, domain names, email addresses, logos, people, places, and events that are depicted in this documentation are fictitious. No association with any real company, organization, product, domain name, email address, logo, person, place, or event is intended or should be inferred.

**Reservation of Rights**. All other rights are reserved, and this notice does not grant any rights other than as specifically described above, whether by implication, estoppel, or otherwise.

**Tools**. The Open Specifications documentation does not require the use of Microsoft programming tools or programming environments in order for you to develop an implementation. If you have access to Microsoft programming tools and environments, you are free to take advantage of them. Certain Open Specifications documents are intended for use in conjunction with publicly available standards specifications and network programming art and, as such, assume that the reader either is familiar with the aforementioned material or has immediate access to it.

**Support.** For questions and support, please contact dochelp@microsoft.com.

# **Revision Summary**

Date	Revision History	Revision Class	Comments
8/10/2007	0.1	Major	Initial Availability
9/28/2007	0.2	Minor	Clarified the meaning of the technical content.
10/23/2007	0.2.1	Editorial	Changed language and formatting in the technical content.
11/30/2007	0.2.2	Editorial	Changed language and formatting in the technical content.
1/25/2008	0.2.3	Editorial	Changed language and formatting in the technical content.
3/14/2008	0.2.4	Editorial	Changed language and formatting in the technical content.
5/16/2008	0.2.5	Editorial	Changed language and formatting in the technical content.
6/20/2008	1.0	Major	Updated and revised the technical content.
7/25/2008	1.1	Minor	Clarified the meaning of the technical content.
8/29/2008	2.0	Major	Updated and revised the technical content.
10/24/2008	2.1	Minor	Clarified the meaning of the technical content.
12/5/2008	2.1.1	Editorial	Changed language and formatting in the technical content.
1/16/2009	2.2	Minor	Clarified the meaning of the technical content.
2/27/2009	2.3	Minor	Clarified the meaning of the technical content.
4/10/2009	3.0	Major	Updated and revised the technical content.
5/22/2009	4.0	Major	Updated and revised the technical content.
7/2/2009	5.0	Major	Updated and revised the technical content.
8/14/2009	6.0	Major	Updated and revised the technical content.
9/25/2009	7.0	Major	Updated and revised the technical content.
11/6/2009	8.0	Major	Updated and revised the technical content.
12/18/2009	9.0	Major	Updated and revised the technical content.
1/29/2010	9.1	Minor	Clarified the meaning of the technical content.
3/12/2010	9.1.1	Editorial	Changed language and formatting in the technical content.
4/23/2010	9.2	Minor	Clarified the meaning of the technical content.
6/4/2010	10.0	Major	Updated and revised the technical content.
7/16/2010	11.0	Major	Updated and revised the technical content.
8/27/2010	12.0	Major	Updated and revised the technical content.
10/8/2010	13.0	Major	Updated and revised the technical content.
11/19/2010	14.0	Major	Updated and revised the technical content.
1/7/2011	14.1	Minor	Clarified the meaning of the technical content.

Date	Revision History	Revision Class	Comments
2/11/2011	15.0	Major	Updated and revised the technical content.
3/25/2011	16.0	Major	Updated and revised the technical content.
5/6/2011	16.0	None	No changes to the meaning, language, or formatting of the technical content.
6/17/2011	16.1	Minor	Clarified the meaning of the technical content.
9/23/2011	16.1	None	No changes to the meaning, language, or formatting of the technical content.
12/16/2011	17.0	Major	Updated and revised the technical content.
3/30/2012	17.0	None	No changes to the meaning, language, or formatting of the technical content.
7/12/2012	17.0	None	No changes to the meaning, language, or formatting of the technical content.
10/25/2012	17.0	None	No changes to the meaning, language, or formatting of the technical content.
1/31/2013	17.0	None	No changes to the meaning, language, or formatting of the technical content.
8/8/2013	17.1	Minor	Clarified the meaning of the technical content.
11/14/2013	17.1	None	No changes to the meaning, language, or formatting of the technical content.
2/13/2014	17.1	None	No changes to the meaning, language, or formatting of the technical content.
5/15/2014	17.1	None	No changes to the meaning, language, or formatting of the technical content.
6/30/2015	18.0	Major	Significantly changed the technical content.
10/16/2015	18.0	None	No changes to the meaning, language, or formatting of the technical content.
7/14/2016	19.0	Major	Significantly changed the technical content.
6/1/2017	20.0	Major	Significantly changed the technical content.
9/15/2017	21.0	Major	Significantly changed the technical content.
9/12/2018	22.0	Major	Significantly changed the technical content.

# **Table of Contents**

_				
			<sup>/</sup>	
			ces	
	1.2.1		native References	
	1.2.2		rmative References	
			N	
	1.3.1		narios	
			OleTx Resource Managers Enlisting with XA Transaction Managers	
		3.1.1.1	Transaction Enlistment and Completion	
		3.1.1.2	Transaction Recovery	
	1.3.		XA Resource Managers Enlisting with Transaction Managers	
		3.1.2.1	Transaction Recovery	25
		3.1.2.2	Two-Pipe Model	
		1.3.1.2.3	5 5	
		3.1.2.3	One-Pipe Model	20
		1.3.1.2.3	·	30
		1.3.1.2.		
	1.3.2		S	
			XA Resource Manager Bridge Role	
	_		XA Superior Transaction Manager Role	
		2.3	Transaction Manager Role	35
		3.2.3.1	XA Resource Manager Bridge Facet	
		3.2.3.2		
	1.4	Relation	ship to Other Protocols	
			sites/Preconditions	
	1.6	<b>Applicab</b>	ility Statement	36
	1.7	Versionii	ng and Capability Negotiation	
	1.8			
			Extensible Fields	36
				36
	1.9	Standard	Extensible Fields	36 36
2	1.9 Mess	Standardardardardardardardardardardardardard	Extensible Fieldsds Assignments	36 36 <b>37</b>
2	1.9 <b>Mess</b> 2.1	Standard ages Transpor	Extensible Fieldsds Assignments	36 36 <b>37</b> 37
2	1.9 <b>Mess</b> 2.1	Standard ages Transpor Message	Extensible Fields ds Assignments rt	36 36 <b>37</b> 37 37
2	1.9 <b>Mess</b> 2.1 2.2	Standard ages Transpor Message Com	Extensible Fieldsds Assignments	36 36 <b>37</b> 37 37 37
2	1.9 Mess 2.1 2.2 2.2.1	Standard ages Transpool Message Com 1.1	Extensible Fields ds Assignments rt Syntax mon Structures	36 37 37 37 37 37
2	1.9 Mess 2.1 2.2 2.2.1 2.2.	Standard ages Transpol Message Com 1.1   1.2	Extensible Fields ds Assignments rt Syntax mon Structures MESSAGE_PACKET	36 36 37 37 37 37 38
2	1.9  Mess 2.1 2.2 2.2.1 2.2. 2.2.	Standard  ages Transpor Message Com 1.1 1.2 1.3 1.4	Extensible Fields ds Assignments.  rt e Syntax mon Structures MESSAGE_PACKET XA_BQUAL_1 XA_XID XA_UOW	36 36 37 37 37 37 38 38 40
2	1.9 <b>Mess</b> 2.1 2.2 2.2.1 2.2. 2.2. 2.2.	Standard  ages Transpor Message Com 1.1 1.2 1.3 1.4 Enur	Extensible Fields ds Assignments. extensible Fields ds Assignments. extensible Fields extensible Field	36 37 37 37 37 37 38 38 40 40
2	1.9 <b>Mess</b> 2.1 2.2 2.2.1 2.2. 2.2. 2.2. 2.2. 2.2.	Standard  ages Transpor Message Com 1.1 1.2 1.3 1.4 Enur 2.1	Extensible Fields ds Assignments  rt Syntax mon Structures MESSAGE_PACKET XA_BQUAL_1 XA_XID XA_UOW meration Connection Types	36 36 37 37 37 37 38 40 40 40
2	1.9 <b>Mess</b> 2.1 2.2 2.2.1 2.2. 2.2. 2.2. 2.2. 2.2.	Standard  ages Transpor Message Com 1.1   1 1.2   2 1.3   2 1.4   2 Enur 2.1   Conr	Extensible Fields ds Assignments. extensible Fields ds Assignments. extensible Fields ds Assignments. extensible Fields	36 36 37 37 37 37 38 38 40 40 40
2	1.9 <b>Mess</b> 2.1 2.2 2.2.1 2.2. 2.2. 2.2. 2.2. 2.2.	Standard  ages Transpor Message Com 1.1   1.2   1.3   1.4   Enur 2.1   Conr Mana	Extensible Fields ds Assignments. extensible Fields ds Assignments. extensible Fields extensible Field	36 36 37 37 37 37 38 38 40 40 40
2	1.9 <b>Mess</b> 2.1 2.2 2.2.1 2.2. 2.2. 2.2. 2.2. 2.2.	Standard  ages Transpor Message Com 1.1 1.2 1.3 1.4 Enur 2.1 Conr Mana 3.1	Extensible Fields ds Assignments. extensible Fields ds Assignments. extensible Fields extensible Field	36 36 37 37 37 37 38 38 40 40 40 40
2	1.9 <b>Mess</b> 2.1 2.2 2.2.1 2.2. 2.2. 2.2. 2.2. 2.2.	Standard  ages Transport Message Com 1.1   1.2   1.3   1.4   2.1   Conr Mana 3.1   3.2   Conr 3.2   Conr Mana 3.1   3.2   Conr Mana 3.2   Conr Mana 3.1   3.2   Conr Mana 3.2   Conr Mana 3.1   3.2   Conr Mana 3.2   Conr Mana 3.2   Conr Mana 3.3   Conr Mana 3.3   Conr Mana 3.1   Conr Mana 3.2   Conr Mana 3.3   Conr Mana 3.3   Conr Mana 3.3   Conr Mana 3.4   Conr Mana 3.5   Conr Mana 3.7   Conr Mana 3.8   Conr Mana 3.9   Conr Mana 3.1   Conr Mana 3.1   Conr Mana 3.2   Conr Mana 3.2   Conr Mana 3.3   Conr Mana 3.3   Conr Mana 3.4   Conr Mana 3.5   Conr Mana 3.7   Conr Mana 3.7   Conr Mana 3.8   Conr Mana 3.9   Conr Mana 3.1   Conr Mana 3.1   Conr Mana 3.2   Conr Mana 3.3   Conr Mana 3.3   Conr Mana 3.4   Conr Mana 3.5   Conr Mana	Extensible Fields ds Assignments. extensible Fields extensible Fie	36 36 37 37 37 37 38 38 40 40 40 40 41
2	1.9 Messi 2.1 2.2 2.2.1 2.2. 2.2. 2.2. 2.2. 2.2.	Standard  ages Transport Message	Extensible Fields ds Assignments. extensible Fields exte	36 36 37 37 37 37 38 40 40 40 41 41 41
2	1.9 <b>Mess</b> : 2.1 2.2 2.2.1 2.2. 2.2. 2.2. 2.2. 2.2.	Standard  ages Transport Message	Extensible Fields ds Assignments.  rt syntax mon Structures MESSAGE_PACKET XA_BQUAL_1 XA_XID XA_VID XA_UOW meration Connection Types nection Types Relevant to XA Resource Manager Bridges and XA Resource ager Bridge Facets Versioning CONNTYPE_XATM_OPEN XATMUSER_MTAG_E_RMNONEXISTENT XATMUSER_MTAG_E_RMNOTAVAILABLE	36 37 37 37 37 38 38 40 40 40 41 41 41
2	1.9 Messi 2.1 2.2 2.2.1 2.2. 2.2. 2.2. 2.2. 2.2.	Standard  ages Transport Message	Extensible Fields ds Assignments.  rt syntax mon Structures MESSAGE_PACKET XA_BQUAL_1 XA_XID XA_UOW meration Connection Types nection Types Relevant to XA Resource Manager Bridges and XA Resource ager Bridge Facets Versioning CONNTYPE_XATM_OPEN XATMUSER_MTAG_E_RMNONEXISTENT XATMUSER_MTAG_E_RMNOTAVAILABLE XATMUSER_MTAG_E_RMOPENFAILED	36 37 37 37 37 38 38 40 40 40 41 41 41 42
2	1.9  Messi 2.1 2.2 2.2.1 2.2. 2.2. 2.2. 2.2. 2.2.	Standard  ages Transport Message Com 1.1 1.2 1.3 1.4 Enur 2.1 Conr Man 3.1 3.2 2.3.2.1 2.3.2.2 2.3.2.3 2.3.2.4	Extensible Fields  ds Assignments  rt  Syntax  mon Structures  MESSAGE_PACKET  XA_BQUAL_1  XA_XID  XA_UOW  meration  Connection Types  nection Types Relevant to XA Resource Manager Bridges and XA Resource ager Bridge Facets  Versioning  CONNTYPE_XATM_OPEN  XATMUSER_MTAG_E_RMNONEXISTENT  XATMUSER_MTAG_E_RMOPENFAILED  XATMUSER_MTAG_E_RMPROTOCOL	36 37 37 37 37 38 40 40 40 41 41 41 42 42
2	1.9 Messi 2.1 2.2 2.2.1 2.2. 2.2. 2.2.2 2.	Standard  ages Transport Message Com 1.1 1.2 1.3 1.4 Enur 2.1 Conr Man 3.1 3.2 2.3.2.1 2.3.2.2 2.3.2.3 2.3.2.4 2.3.2.5	Extensible Fields  ds Assignments  rt  Syntax  mon Structures  MESSAGE_PACKET  XA_BQUAL_1  XA_XID  XA_UOW  meration  Connection Types  nection Types Relevant to XA Resource Manager Bridges and XA Resource ager Bridge Facets  Versioning  CONNTYPE_XATM_OPEN  XATMUSER_MTAG_E_RMNONEXISTENT  XATMUSER_MTAG_E_RMOPENFAILED  XATMUSER_MTAG_E_RMPROTOCOL  XATMUSER_MTAG_E_RMPROTOCOL  XATMUSER_MTAG_RMOPEN	36 37 37 37 37 37 38 38 40 40 41 41 41 42 42 42
2	1.9  Messi 2.1 2.2 2.2.1 2.2.2	Standard  ages Transport Message Com 1.1 1.2 1.3 1.4 Enur 2.1 Conr Man 3.1 3.2 2.3.2.1 2.3.2.2 2.3.2.3 2.3.2.4 2.3.2.5 2.3.2.6	Extensible Fields ds Assignments  rt syntax mon Structures MESSAGE_PACKET XA_BQUAL_1 XA_XID XA_UOW meration Connection Types nection Types Relevant to XA Resource Manager Bridges and XA Resource ager Bridge Facets Versioning CONNTYPE_XATM_OPEN XATMUSER_MTAG_E_RMNONEXISTENT XATMUSER_MTAG_E_RMOPENFAILED XATMUSER_MTAG_E_RMPROTOCOL XATMUSER_MTAG_E_RMPROTOCOL XATMUSER_MTAG_RMOPEN XATMUSER_MTAG_RMOPEN XATMUSER_MTAG_RMOPEN XATMUSER_MTAG_RMOPEN XATMUSER_MTAG_RMOPEN	36 37 37 37 37 37 38 38 40 40 41 41 41 42 42 42 43
2	1.9  Messi 2.1 2.2 2.2.1 2.2.2	Standard  ages Transpool Message	Extensible Fields ds Assignments  rt syntax mon Structures MESSAGE_PACKET XA_BQUAL_1 XA_XID XA_UOW meration Connection Types nection Types Relevant to XA Resource Manager Bridges and XA Resource ager Bridge Facets Versioning CONNTYPE_XATM_OPEN XATMUSER_MTAG_E_RMNONEXISTENT XATMUSER_MTAG_E_RMOPENFAILED XATMUSER_MTAG_E_RMPROTOCOL XATMUSER_MTAG_E_RMOPEN XATMUSER_MTAG_E_RMOPEN XATMUSER_MTAG_RMOPEN XATMUSER_MTAG_ERMOPEN XATMUSER_MTAG_ERMOPEN XATMUSER_MTAG_RMOPEN XATMUSER_MTAG_RMOPEN XATMUSER_MTAG_RMOPEN XATMUSER_MTAG_RMOPENOK CONNTYPE_XATM_OPENONEPIPE	36 37 37 37 37 37 38 40 40 40 41 41 42 42 42 43 44
2	1.9 Messi 2.1 2.2. 2.2. 2.2. 2.2. 2.2. 2.2. 2.2.	Standard  ages Transpool Message	Extensible Fields ds Assignments  rt syntax mon Structures MESSAGE_PACKET XA_BQUAL_1 XA_XID XA_UOW meration Connection Types nection Types Relevant to XA Resource Manager Bridges and XA Resource ager Bridge Facets Versioning CONNTYPE_XATM_OPEN XATMUSER_MTAG_E_RMNONEXISTENT XATMUSER_MTAG_E_RMOPENFAILED XATMUSER_MTAG_E_RMPROTOCOL XATMUSER_MTAG_ERMOPEN XATMUSER_MTAG_ERMOPEN XATMUSER_MTAG_RMOPEN XATMUSER_MTAG_RMOPEN XATMUSER_MTAG_RMOPEN XATMUSER_MTAG_RMOPEN XATMUSER_MTAG_RMOPENOK CONNTYPE_XATM_OPENONEPIPE XATMUSER_MTAG_E_CONFIGLOGWRITEFAILED	36 37 37 37 37 37 38 40 40 40 41 41 42 42 43 44 44
2	1.9 Messi 2.1 2.2. 2.2. 2.2. 2.2. 2.2. 2.2. 2.2.	Standard  ages Transpool Message	Extensible Fields ds Assignments  rt syntax mon Structures MESSAGE_PACKET XA_BQUAL_1 XA_XID XA_UOW meration Connection Types nection Types Relevant to XA Resource Manager Bridges and XA Resource ager Bridge Facets Versioning CONNTYPE_XATM_OPEN XATMUSER_MTAG_E_RMNONEXISTENT XATMUSER_MTAG_E_RMOPENFAILED XATMUSER_MTAG_E_RMPROTOCOL XATMUSER_MTAG_E_RMOPEN XATMUSER_MTAG_E_RMOPEN XATMUSER_MTAG_RMOPEN XATMUSER_MTAG_ERMOPEN XATMUSER_MTAG_ERMOPEN XATMUSER_MTAG_RMOPEN XATMUSER_MTAG_RMOPEN XATMUSER_MTAG_RMOPEN XATMUSER_MTAG_RMOPENOK CONNTYPE_XATM_OPENONEPIPE	36 37 37 37 37 38 38 40 40 41 41 42 42 43 44 44 45

2.2.3.3.4 XATMUSER_MTAG_E_RMCLOSETMERROR	45
2.2.3.3.5 XATMUSER_MTAG_E_RMCLOSETMNOTAVAILABLE	
2.2.3.3.6 XATMUSER_MTAG_E_RMCLOSEUNEXPECTED	
2.2.3.3.7 XATMUSER_MTAG_RMCLOSE	
2.2.3.3.8 XATMUSER_MTAG_RMCLOSEOK	
2.2.3.4 CONNTYPE_XATM_ENLIST	47
2.2.3.4.1 XATMUSER_MTAG_E_ENLISTMENTDUPLICATE	
2.2.3.4.2 XATMUSER_MTAG_E_ENLISTMENTFAILED	48
2.2.3.4.3 XATMUSER_MTAG_E_ENLISTMENTIMPFAILED	
2.2.3.4.4 XATMUSER_MTAG_E_ENLISTMENTNOMEMORY	
2.2.3.4.5 XATMUSER_MTAG_E_ENLISTMENTRMNOTFOUND	
2.2.3.4.6 XATMUSER_MTAG_E_ENLISTMENTRMRECOVERING	
2.2.3.4.7 XATMUSER_MTAG_E_ENLISTMENTRMUNAVAILABLE	
2.2.3.4.9 XATMUSER_MTAG_E_LINEISTMENTTOOLATE	
2.2.3.4.10 XATMUSER MTAG ENLISTMENTOK	
2.2.4 Connection Types Relevant to XA Superior Transaction Managers and XA	51
Subordinate Transaction Manager Facets	52
2.2.4.1 Versioning	52 52
2.2.4.2 CONNTYPE_XAUSER_CONTROL	52 52
2.2.4.2.1 XAUSER_CONTROL_MTAG_CREATE	52 52
2.2.4.2.2 XAUSER CONTROL MTAG CREATE NO MEM	53
2.2.4.2.3 XAUSER_CONTROL_MTAG_CREATED	
2.2.4.2.4 XAUSER_CONTROL_MTAG_RECOVER	
2.2.4.2.5 XAUSER_CONTROL_MTAG_RECOVER_NO_MEM	
2.2.4.2.6 XAUSER_CONTROL_MTAG_RECOVER_REPLY	
2.2.4.3 CONNTYPE_XAUSER_XACT_START	56
2.2.4.3.1 XAUSER_XACT_MTAG_START	
2.2.4.3.2 XAUSER_XACT_MTAG_START_DUPLICATE	
2.2.4.3.3 XAUSER_XACT_MTAG_START_LOG_FULL	58
2.2.4.3.4 XAUSER_XACT_MTAG_START_NO_MEM	58
2.2.4.3.5 XAUSER_XACT_MTAG_STARTED	59
2.2.4.4 CONNTYPE_XAUSER_XACT_BRANCH_START	
2.2.4.5 CONNTYPE_XAUSER_XACT_OPEN	59
2.2.4.5.1 XAUSER_XACT_MTAG_ABORT	
2.2.4.5.2 XAUSER_XACT_MTAG_COMMIT	
2.2.4.5.3 XAUSER_XACT_MTAG_OPEN	
2.2.4.5.4 XAUSER_XACT_MTAG_OPEN_NOT_FOUND	
2.2.4.5.5 XAUSER_XACT_MTAG_OPENED	
2.2.4.5.6 XAUSER_XACT_MTAG_PREPARE	
2.2.4.5.7 XAUSER_XACT_MTAG_PREPARE_ABORT	
2.2.4.5.8 XAUSER_XACT_MTAG_PREPARE_SINGLEPHASE_INDOUBT	
2.2.4.5.9 XAUSER_XACT_MTAG_REQUEST_COMPLETED	
2.2.4.5.10 XAUSER_XACT_MTAG_REQUEST_FAILED_BAD_PROTOCOL	
2.2.4.6.1 XAUSER_XACT_MTAG_READONLY	
2.2.4.7.1 XAUSER_XACT_MTAG_RESUME	
2.2.4.7.1 XAUSER_XACT_MTAG_RESUME_DONE	65
2.2.4.7.3 XAUSER_XACT_MTAG_SUSPEND_WITH_MIGRATE	66
2.2.4.7.4 XAUSER XACT MTAG SUSPEND WITH MIGRATE DONE	
2.2.4.7.5 XAUSER_XACT_MTAG_SUSPEND_WTTT_MIGRATE_DONE	
2.2.4.8 CONNTYPE_XAUSER_XACT_MIGRATE2	
2.2.4.8.1 XAUSER_XACT_MTAG_RESUME_DONE	
3 Protocol Details	
3.1 Common Details	
3.1.1 Abstract Data Model	69

3.1.2 Timers	
3.1.3 Initialization	
3.1.5 Higher-Layer Triggered Events	
3.1.6 Processing Events and Sequencing Rules	70
3.1.7 Timer Events	
3.1.8 Other Local Events	70
3.1.8.1 Disconnect Connection	
3.1.8.2 Connection Disconnected	
3.2 XA Subordinate Transaction Manager Facet Details	
3.2.1 Abstract Data Model	
3.2.1.1 Versioning	
3.2.1.2.1 Idle	
3.2.1.2.2 Processing Create Request	
3.2.1.2.3 Active	
3.2.1.2.4 Ended	
3.2.1.2.5 State Diagram	74
3.2.1.3 CONNTYPE_XAUSER_XACT_START Acceptor States	
3.2.1.3.1 Idle	75
3.2.1.3.2 Processing Start Request	
3.2.1.3.3 Active	
3.2.1.3.4 Ended	
3.2.1.4 CONNTYPE_XAUSER_XACT_OPEN Acceptor States	
3.2.1.4.1 Idle	
3.2.1.4.2 Processing Open Request	
3.2.1.4.3 Active	
3.2.1.4.4 Ended	
3.2.1.4.5 State Diagram	77
3.2.1.5 CONNTYPE_XAUSER_XACT_MIGRATE Acceptor States	
3.2.1.5.1 Idle	78
3.2.1.5.2 Processing Migrate Request	
3.2.1.5.3 Ended	
3.2.1.6 CONNTYPE_XAUSER_XACT_BRANCH_START Acceptor States	/9
3.2.1.6.1 Idle	
3.2.1.6.2 Processing Start Request	
3.2.1.6.3 Active	
3.2.1.6.4 Ended	
3.2.1.6.5 State Diagram	80
3.2.1.7 CONNTYPE_XAUSER_XACT_BRANCH_OPEN Acceptor States	
3.2.1.7.1 Idle	
3.2.1.7.2 Processing Open Request	
3.2.1.7.3 Active	
3.2.1.7.4 Ended	
3.2.1.7.5 State Diagram	
3.2.1.8.1 Idle	
3.2.1.8.2 Processing Migrate2 Request	
3.2.1.8.3 Ended	
3.2.1.8.4 State Diagram	
3.2.1.9 XA Superior Enlistment State Diagram	
3.2.2 Timers	84
3.2.3 Initialization	
3.2.4 Higher-Layer Triggered Events	
3.2.5 Processing Events and Sequencing Rules	
3.2.5.1 CONNTYPE_XAUSER_CONTROL as Acceptor	85

3.2.5.1.1	Receiving an XAUSER_CONTROL_MTAG_CREATE Message
3.2.5.1.2	
3.2.5.1.3	Connection Disconnected
3.2.5.2	CONNTYPE_XAUSER_XACT_START as Acceptor
3.2.5.2.1	- · · · · · · · · · · · · · · · · · · ·
3.2.5.2.2	
3.2.5.3	CONNTYPE_XAUSER_XACT_OPEN as Acceptor
3.2.5.3.1	
3.2.5.3.2	
3.2.5.3.3	
3.2.5.3.4	
3.2.5.3.5	
3.2.5.4	CONNTYPE XAUSER XACT MIGRATE as Acceptor
3.2.5.4.1	Receiving an XAUSER_XACT_MTAG_SUSPEND_WITH_MIGRATE Message 94
3.2.5.4.2	
3.2.5.5	CONNTYPE_XAUSER_XACT_BRANCH_START as Acceptor
3.2.5.5.1	Receiving an XAUSER_XACT_MTAG_START Message
3.2.5.5.2	
3.2.5.6	CONNTYPE_XAUSER_XACT_BRANCH_OPEN as Acceptor100
3.2.5.6.1	
3.2.5.6.2	
3.2.5.6.3	
3.2.5.6.4	
3.2.5.6.5	
3.2.5.7	CONNTYPE_XAUSER_XACT_MIGRATE2 as Acceptor106
3.2.5.7.1	
3.2.5.7.2	
3.2.6 Tim	er Events108
	er Local Events108
3.2.7.1	Commit Complete
3.2.7.2	Create Superior Enlistment Success108
3.2.7.3	Create Superior Enlistment Failure109
3.2.7.4	Phase Zero Complete110
3.2.7.5	Phase One Complete111
3.2.7.6	Recover In Doubt Transaction112
3.2.7.7	Rollback Complete112
3.2.7.8	Unilaterally Aborted112
3.3 XA Sup	erior Transaction Manager Details113
3.3.1 Abs	tract Data Model113
3.3.1.1	Versioning115
3.3.1.2	TM_NOTHREADAFFINITY Flag115
3.3.1.3	CONNTYPE_XAUSER_CONTROL Initiator States
3.3.1.3.1	Idle115
3.3.1.3.2	Awaiting Creation Response115
3.3.1.3.3	Active116
3.3.1.3.4	Awaiting Recovery Response116
3.3.1.3.5	Ended116
3.3.1.3.6	
3.3.1.4	CONNTYPE_XAUSER_XACT_START Initiator States117
3.3.1.4.1	Idle117
3.3.1.4.2	Awaiting Start Response117
3.3.1.4.3	Active
3.3.1.4.4	Ended
3.3.1.4.5	
3.3.1.5	CONNTYPE_XAUSER_XACT_OPEN Initiator States119
3.3.1.5.1	Idle119
3.3.1.5.2	Awaiting Open Response120
3.3.1.5.3	Processing Opened Response

3.3.1.5.4	Awaiting Prepare Response	.120
3.3.1.5.5	Awaiting Abort Response	.120
3.3.1.5.6	Awaiting Commit Response	.120
3.3.1.5.7	Ended	.121
3.3.1.5.8	State Diagram	.121
3.3.1.6	CONNTYPE_XAUSER_XACT_MIGRATE Initiator States	.122
3.3.1.6.1	Idle	
3.3.1.6.2	Awaiting Suspension Response	
3.3.1.6.3	Awaiting Resumption Response	
3.3.1.6.4	Ended	.122
3.3.1.6.5	State Diagram	.122
3.3.1.7	CONNTYPE_XAUSER_XACT_BRANCH_START Initiator States	.123
3.3.1.7.1	Idle	.123
3.3.1.7.2	Awaiting Start Response	.123
3.3.1.7.3	Active	.124
3.3.1.7.4	Ended	.124
3.3.1.7.5	State Diagram	.124
3.3.1.8	CONNTYPE_XAUSER_XACT_BRANCH_OPEN Initiator States	
3.3.1.8.1	Idle	.125
3.3.1.8.2	Awaiting Open Response	
3.3.1.8.3	Processing Opened Response	
3.3.1.8.4	Awaiting Prepare Response	
3.3.1.8.5	Awaiting Abort Response	
3.3.1.8.6	Awaiting Commit Response	
3.3.1.8.7	Ended	
3.3.1.8.8	State Diagram	
3.3.1.9	CONNTYPE_XAUSER_XACT_MIGRATE2 Initiator States	
3.3.1.9.1	Idle	
3.3.1.9.2		
3.3.1.9.3	· · · · · · · · · · · · · · · · · · ·	
3.3.1.9.4	Ended	
3.3.1.9.5	State Diagram	
	ers	
	ialization	
	her-Layer Triggered Events	
3.3.4.1	XA Lookup	
3.3.4.2	Xa close	
3.3.4.3	Xa_commit	
3.3.4.4	Xa_complete	
3.3.4.5	Xa_end	
3.3.4.6	Xa_forget	
3.3.4.7	Xa open	
3.3.4.8	Xa_prepare	
3.3.4.9	Xa_recover	
3.3.4.10	Xa_rollback	
3.3.4.11	Xa_start	
	cessing Events and Sequencing Rules	
3.3.5.1	CONNTYPE_XAUSER_CONTROL Initiator	.150
3.3.5.1.1	Receiving an XAUSER_CONTROL_MTAG_CREATE_NO_MEM Message	
3.3.5.1.2	Receiving an XAUSER_CONTROL_MTAG_CREATED Message	
3.3.5.1.3	Receiving an XAUSER_CONTROL_MTAG_RECOVER_NO_MEM Message.	
3.3.5.1.4	Receiving an XAUSER_CONTROL_MTAG_RECOVER_REPLY Message	
3.3.5.1.5	Connection Disconnected	
3.3.5.2	CONNTYPE_XAUSER_XACT_START Initiator	
3.3.5.2.1	Receiving an XAUSER_XACT_MTAG_STARTED Message	
3.3.5.2.2	Receiving an XAUSER_XACT_MTAG_START_NO_MEM Message	
3.3.5.2.3	Receiving an XAUSER_XACT_MTAG_START_LOG_FULL Message	
3.3.5.2.4	Receiving an XAUSER_XACT_MTAG_START_DUPLICATE Message	
5.5.5.2.4	Receiving an Anobert_And I print _ Dure Lichte Hessage	.15-

3.3.5.2.5 3.3.5.3	Connection Disconnected	
3.3.5.3.1	Receiving an XAUSER_XACT_MTAG_OPENED Message	
3.3.5.3.2		
3.3.5.3.3	Receiving an XAUSER_XACT_MTAG_REQUEST_COMPLETED Message	.155
3.3.5.3.4		
3.3.5.3.5		
3.3.3.3.3		
	Message	.156
3.3.5.3.6		
	Message	.157
3.3.5.3.7		.157
3.3.5.4	CONNTYPE XAUSER XACT MIGRATE Initiator	
3.3.5.4.1	Receiving an XAUSER_XACT_MTAG_SUSPEND_WITH_MIGRATE_DONE	.130
3.3.3.4.1		4 = 0
	Message	
3.3.5.4.2		.158
3.3.5.4.3	Receiving an XAUSER_XACT_MTAG_TRANSACTION_NOT_SUSPENDED	
	Message	.159
3.3.5.4.4		159
3.3.5.4.5		
3.3.5.4.6		
3.3.5.5	CONNTYPE_XAUSER_XACT_BRANCH_START Initiator	
3.3.5.5.1	Receiving an XAUSER_XACT_MTAG_STARTED Message	.160
3.3.5.5.2	Receiving an XAUSER_XACT_MTAG_START_NO_MEM Message	.160
3.3.5.5.3		
3.3.5.5.4		
3.3.5.5.5		
3.3.5.6	CONNTYPE_XAUSER_XACT_BRANCH_OPEN Initiator	
3.3.5.6.1	Receiving an XAUSER_XACT_MTAG_OPENED Message	.161
3.3.5.6.2	Receiving an XAUSER_XACT_MTAG_OPEN_NOT_FOUND Message	.162
3.3.5.6.3		
3.3.5.6.4		
3.3.5.6.5		.103 r
3.3.3.0.3		
22566	Message	.103
3.3.5.6.6		L
	Message	.164
3.3.5.6.7	Receiving an XAUSER_XACT_MTAG_READONLY Message	.164
3.3.5.6.8	Connection Disconnected	.164
3.3.5.7	CONNTYPE_XAUSER_XACT_MIGRATE2 Initiator	
3.3.5.7.1		00
3.3.3.7.1	Message	165
22572	Message	.105
3.3.5.7.2	Describing an VALICED MACT MEAC DECLINE DONE Masses	1 ( )
		.165
3.3.5.7.3	Receiving an XAUSER_XACT_MTAG_TRANSACTION_NOT_SUSPENDED	
3.3.5.7.3	Receiving an XAUSER_XACT_MTAG_TRANSACTION_NOT_SUSPENDED Message	.166
3.3.5.7.3 3.3.5.7.4	Receiving an XAUSER_XACT_MTAG_TRANSACTION_NOT_SUSPENDED Message	.166
3.3.5.7.4	Receiving an XAUSER_XACT_MTAG_TRANSACTION_NOT_SUSPENDED Message Connection Disconnected	.166 .166
3.3.5.7.4 3.3.5.7.5	Receiving an XAUSER_XACT_MTAG_TRANSACTION_NOT_SUSPENDED Message Connection Disconnected Receiving an XAUSER_XACT_MTAG_START_NO_MEM Message	.166 .166 .166
3.3.5.7.4 3.3.5.7.5 3.3.5.7.6	Receiving an XAUSER_XACT_MTAG_TRANSACTION_NOT_SUSPENDED Message  Connection Disconnected	.166 .166 .166 .167
3.3.5.7.4 3.3.5.7.5 3.3.5.7.6 3.3.5.7.7	Receiving an XAUSER_XACT_MTAG_TRANSACTION_NOT_SUSPENDED Message  Connection Disconnected	.166 .166 .166 .167
3.3.5.7.4 3.3.5.7.5 3.3.5.7.6 3.3.5.7.7 3.3.6 Tim	Receiving an XAUSER_XACT_MTAG_TRANSACTION_NOT_SUSPENDED Message Connection Disconnected	.166 .166 .166 .167 .167
3.3.5.7.4 3.3.5.7.5 3.3.5.7.6 3.3.5.7.7 3.3.6 Tim 3.3.7 Oth	Receiving an XAUSER_XACT_MTAG_TRANSACTION_NOT_SUSPENDED Message	.166 .166 .166 .167 .167
3.3.5.7.4 3.3.5.7.5 3.3.5.7.6 3.3.5.7.7 3.3.6 Tim 3.3.7 Oth	Receiving an XAUSER_XACT_MTAG_TRANSACTION_NOT_SUSPENDED Message Connection Disconnected	.166 .166 .166 .167 .167
3.3.5.7.4 3.3.5.7.5 3.3.5.7.6 3.3.5.7.7 3.3.6 Tim 3.3.7 Oth 3.4 XA Reso	Receiving an XAUSER_XACT_MTAG_TRANSACTION_NOT_SUSPENDED Message	.166 .166 .166 .167 .167 .167
3.3.5.7.4 3.3.5.7.5 3.3.5.7.6 3.3.5.7.7 3.3.6 Tim 3.3.7 Oth 3.4 XA Reso	Receiving an XAUSER_XACT_MTAG_TRANSACTION_NOT_SUSPENDED Message	.166 .166 .166 .167 .167 .167 .168
3.3.5.7.4 3.3.5.7.5 3.3.5.7.6 3.3.5.7.7 3.3.6 Tim 3.3.7 Oth 3.4 XA Reso 3.4.1 Abs 3.4.1.1	Receiving an XAUSER_XACT_MTAG_TRANSACTION_NOT_SUSPENDED Message	.166 .166 .167 .167 .167 .167 .168 .168
3.3.5.7.4 3.3.5.7.5 3.3.5.7.6 3.3.5.7.7 3.3.6 Tim 3.3.7 Oth 3.4 XA Reso 3.4.1 Abs 3.4.1.1	Receiving an XAUSER_XACT_MTAG_TRANSACTION_NOT_SUSPENDED Message	.166 .166 .167 .167 .167 .167 .168 .168
3.3.5.7.4 3.3.5.7.5 3.3.5.7.6 3.3.5.7.7 3.3.6 Tim 3.3.7 Oth 3.4 XA Reso 3.4.1 Abs 3.4.1.1 3.4.1.1.1	Receiving an XAUSER_XACT_MTAG_TRANSACTION_NOT_SUSPENDED Message	.166 .166 .167 .167 .167 .167 .168 .168 .170
3.3.5.7.4 3.3.5.7.5 3.3.5.7.6 3.3.5.7.7 3.3.6 Tim 3.3.7 Oth 3.4 XA Reso 3.4.1 Abs 3.4.1.1 3.4.1.1.1 3.4.1.1.1	Receiving an XAUSER_XACT_MTAG_TRANSACTION_NOT_SUSPENDED Message Connection Disconnected Receiving an XAUSER_XACT_MTAG_START_NO_MEM Message Receiving an MTAG_CONNECTION_REQ_DENIED Message Receiving an XAUSER_XACT_MTAG_OPEN_NOT_FOUND Message er Events er Local Events curce Manager Bridge Facet Details tract Data Model. CONNTYPE_XATM_OPEN Acceptor States Idle Processing Open Request Active	.166 .166 .167 .167 .167 .167 .168 .170 .170
3.3.5.7.4 3.3.5.7.5 3.3.5.7.6 3.3.5.7.7 3.3.6 Tim 3.3.7 Oth 3.4 XA Reso 3.4.1 Abs 3.4.1.1 3.4.1.1.1 3.4.1.1.1 3.4.1.1.2 3.4.1.1.3 3.4.1.1.4	Receiving an XAUSER_XACT_MTAG_TRANSACTION_NOT_SUSPENDED Message Connection Disconnected Receiving an XAUSER_XACT_MTAG_START_NO_MEM Message Receiving an MTAG_CONNECTION_REQ_DENIED Message Receiving an XAUSER_XACT_MTAG_OPEN_NOT_FOUND Message er Events er Local Events Durce Manager Bridge Facet Details tract Data Model CONNTYPE_XATM_OPEN Acceptor States Idle Processing Open Request Active Ended	.166 .166 .167 .167 .167 .168 .168 .170 .170
3.3.5.7.4 3.3.5.7.5 3.3.5.7.6 3.3.5.7.7 3.3.6 Tim 3.3.7 Oth 3.4 XA Reso 3.4.1 Abs 3.4.1.1 3.4.1.1.1 3.4.1.1.1	Receiving an XAUSER_XACT_MTAG_TRANSACTION_NOT_SUSPENDED Message Connection Disconnected Receiving an XAUSER_XACT_MTAG_START_NO_MEM Message Receiving an MTAG_CONNECTION_REQ_DENIED Message Receiving an XAUSER_XACT_MTAG_OPEN_NOT_FOUND Message er Events er Local Events Durce Manager Bridge Facet Details tract Data Model CONNTYPE_XATM_OPEN Acceptor States Idle Processing Open Request Active Ended	.166 .166 .167 .167 .167 .167 .168 .170 .170 .170

3.4.1.2.1	Idle	171
3.4.1.2.2	Processing Open Request	171
3.4.1.2.3	Active	172
3.4.1.2.4		172
3.4.1.2.5	Ended	172
3.4.1.2.6	State Diagram	172
3.4.1.3	CONNTYPE_XATM_ENLIST Acceptor States	173
3.4.1.3.1	Idle	174
3.4.1.3.2	Processing Enlist Request	174
3.4.1.3.3	Ended	174
3.4.1.3.4		
3.4.2 Tim	ners	
3.4.2.1	Recovery Interval Timer	
3.4.3 Init	ialization	
3.4.3.1	XA Resource Manager Bridge Facet Initialization	
3.4.4 Hig	her-Layer Triggered Events	
3.4.4.1	Recovery Event	
	cessing Events and Sequencing Rules	
3.4.5.1	CONNTYPE_XATM_OPEN as Acceptor	
3.4.5.1.1		
3.4.5.1.2		
3.4.5.2	CONNTYPE_XATM_OPENONEPIPE as Acceptor	
3.4.5.2.1		
3.4.5.2.2	3 = 3 -	
3.4.5.2.3		
3.4.5.3	CONNTYPE_XATM_ENLIST as Acceptor	
3.4.5.3.1		
	ner Events	
3.4.6.1	Recovery Interval Timer	
	ner Local Events	
3.4.7.1	Begin Commit	
3.4.7.2	Begin Phase One	
3.4.7.3	Begin Rollback	
3.4.7.4	Create Subordinate Enlistment Failure	
3.4.7.5	Create Subordinate Enlistment Success	
3.4.7.6	Recover XA Resource Manager	
	ource Manager Bridge Details	
	stract Data Model	
3.5.1.1	CONNTYPE_XATM_OPEN Initiator States	
3.5.1.1.1		
3.5.1.1.2 3.5.1.1.3		
3.5.1.1.3		
3.5.1.1.5		
3.5.1.2	CONNTYPE_XATM_OPENONEPIPE Initiator States	197
3.5.1.2		
3.5.1.2.2		
3.5.1.2.3		
3.5.1.2.4		
3.5.1.2.5		
3.5.1.2.6		
3.5.1.3	CONNTYPE XATM ENLIST Initiator States	
3.5.1.3.1		
3.5.1.3.2		
3.5.1.3.3		
3.5.1.3.4		
	ners	
	ialization	

	3.5.5.2.5 Connection Disconnected211
	3.5.5.2.4 Receiving Other XATMUSER_MTAG_RMCLOSE Messages
	3.5.5.3 CONNTYPE_XATM_ENLIST as Initiator212
	3.5.5.3.1 Receiving an XATMUSER_MTAG_ENLISTMENTOK or an
	XATMUSER_MTAG_E_ENLISTMENTDUPLICATE Message212
	3.5.5.3.2 Receiving Other XATMUSER_MTAG_RMENLIST Messages212
	3.5.5.3.3 Connection Disconnected213
	3.5.6 Timer Events213
	3.5.7 Other Local Events213
4	Protocol Examples214
	1 XA Superior Scenarios214
	4.1.1 Opening an XA Superior Connection with an XA Subordinate Transaction Manager
	4.1.1 Opening an XA Superior Connection with an XA Subordinate Transaction Manager Facet Scenario214
	4.1.1 Opening an XA Superior Connection with an XA Subordinate Transaction Manager Facet Scenario
	4.1.1 Opening an XA Superior Connection with an XA Subordinate Transaction Manager Facet Scenario
	4.1.1 Opening an XA Superior Connection with an XA Subordinate Transaction Manager Facet Scenario
	4.1.1 Opening an XA Superior Connection with an XA Subordinate Transaction Manager Facet Scenario
	4.1.1 Opening an XA Superior Connection with an XA Subordinate Transaction Manager Facet Scenario
	4.1.1 Opening an XA Superior Connection with an XA Subordinate Transaction Manager Facet Scenario
	4.1.1 Opening an XA Superior Connection with an XA Subordinate Transaction Manager Facet Scenario
	4.1.1 Opening an XA Superior Connection with an XA Subordinate Transaction Manager Facet Scenario
	4.1.1 Opening an XA Superior Connection with an XA Subordinate Transaction Manager Facet Scenario
4	4.1.1 Opening an XA Superior Connection with an XA Subordinate Transaction Manager Facet Scenario
4	4.1.1 Opening an XA Superior Connection with an XA Subordinate Transaction Manager Facet Scenario
4	4.1.1 Opening an XA Superior Connection with an XA Subordinate Transaction Manager Facet Scenario
4	4.1.1 Opening an XA Superior Connection with an XA Subordinate Transaction Manager Facet Scenario
4	4.1.1 Opening an XA Superior Connection with an XA Subordinate Transaction Manager Facet Scenario
4	4.1.1 Opening an XA Superior Connection with an XA Subordinate Transaction Manager Facet Scenario
4	4.1.1 Opening an XA Superior Connection with an XA Subordinate Transaction Manager Facet Scenario
	4.1.1 Opening an XA Superior Connection with an XA Subordinate Transaction Manager Facet Scenario
5	4.1.1 Opening an XA Superior Connection with an XA Subordinate Transaction Manager Facet Scenario
<b>5</b> 5	4.1.1 Opening an XA Superior Connection with an XA Subordinate Transaction Manager Facet Scenario
5	4.1.1 Opening an XA Superior Connection with an XA Subordinate Transaction Manager Facet Scenario
<b>5</b> 5	4.1.1 Opening an XA Superior Connection with an XA Subordinate Transaction Manager Facet Scenario
<b>5</b> 5	4.1.1 Opening an XA Superior Connection with an XA Subordinate Transaction Manager Facet Scenario
<b>5</b> 5 5 <b>6 7</b>	4.1.1 Opening an XA Superior Connection with an XA Subordinate Transaction Manager Facet Scenario

## 1 Introduction

The MSDTC Connection Manager: OleTx XA Protocol [MC-DTCXA] specifies extensions to the MSDTC Connection Manager: OleTx Transaction Protocol [MS-DTCO] to support XA-compliant software components, as specified in [XOPEN-DTP], in an OleTx distributed transaction processing environment. It specifies the syntax and semantics of the new protocol messages. This protocol supports the inclusion of XA-compliant resource managers in a transaction organized by an Ole Tx Transaction manager and provides support for registration, enlistment, two-phase commitment, and recovery. Because this document builds upon and relies heavily on the MSDTC Connection Manager: OleTx Transaction Protocol specification [MS-DTCO], familiarity with its terms and concepts is assumed.

Sections 1.5, 1.8, 1.9, 2, and 3 of this specification are normative. All other sections and examples in this specification are informative.

## 1.1 Glossary

This document uses the following terms:

- **application**: A participant that is responsible for beginning, propagating, and completing an atomic transaction. An application communicates with a transaction manager in order to begin and complete transactions. An application communicates with a transaction manager in order to marshal transactions to and from other applications. An application also communicates in application-specific ways with a resource manager in order to submit requests for work on resources.
- **ASCII**: The American Standard Code for Information Interchange (ASCII) is an 8-bit character-encoding scheme based on the English alphabet. ASCII codes represent text in computers, communications equipment, and other devices that work with text. ASCII refers to a single 8-bit ASCII character or an array of 8-bit ASCII characters with the high bit of each character set to zero.
- **atomic transaction**: A shared activity that provides mechanisms for achieving the atomicity, consistency, isolation, and durability (ACID) properties when state changes occur inside participating **resource managers**.
- branch: See XA Transaction Branch.
- child branch: The second or later XA Transaction Branch created on an XA Subordinate Transaction Manager Facet for a given XA Global Transaction Identifier when using tight coupling.
- **connection**: In OleTx, an ordered set of logically related messages. The relationship between the messages is defined by the higher-layer protocol, but they are guaranteed to be delivered exactly one time and in order relative to other messages in the connection.
- **core transaction manager facet**: The facet that acts as the internal coordinator of each transaction that is inside the transaction manager. The core transaction manager facet communicates with other facets in its transaction manager to ensure that each transaction is processed correctly. To accomplish this, the core transaction manager facet maintains critical transaction state, in both volatile memory and in a durable store, such as in a log file.
- **distributed transaction**: A **transaction** that updates data on two or more networked computer systems. **Distributed transactions** extend the benefits of **transactions** to **applications** that must update distributed data.
- **enlistment**: The relationship between a participant and a **transaction manager** in an **atomic transaction**. The term typically refers to the relationship between a **resource manager** and its

- transaction manager, or between a subordinate transaction manager facet and its superior transaction manager facet.
- **facet**: In **OleTx**, a subsystem in a **transaction manager** that maintains its own per-**transaction** state and responds to intra-**transaction manager** events from other **facets**. A **facet** can also be responsible for communicating with other participants of a **transaction**.
- **globally unique identifier (GUID)**: A term used interchangeably with universally unique identifier (UUID) in Microsoft protocol technical documents (TDs). Interchanging the usage of these terms does not imply or require a specific algorithm or mechanism to generate the value. Specifically, the use of this term does not imply or require that the algorithms described in [RFC4122] or [C706] must be used for generating the **GUID**. See also universally unique identifier (UUID).
- **In Doubt outcome**: One of the **outcomes** of an **atomic transaction**. The **In Doubt outcome** indicates that a commit request was issued by the root application but that the **transaction manager** cannot ascertain the actual commit or abort decision.
- **loose coupling**: A scheme for mapping **XA Transaction Branches** to **atomic transactions**. Each **loosely coupled XA Transaction Branch** is treated as operating under a different **atomic transaction** by the XA Subordinate Transaction Manager Facet.
- **message**: A data structure representing a unit of data transfer between distributed applications. A message has message properties, which may include message header properties, a message body property, and message trailer properties.
- message tag (MTAG): A message that is sent between participants in the context of connections.
- **OleTx**: A comprehensive distributed transaction manager processing protocol that uses the protocols specified in the following document(s): [MS-CMPO], [MS-CMP], [MS-DTCLU], [MS-DTCM], [MS-DTCO], [MC-DTCXA], [MS-TIPP], and [MS-CMOM].
- **one pipe**: A model of communication between an **XA Resource Manager Bridge**, an **XA Resource Manager Bridge Facet**, a **Transaction Manager**, and an **XA Resource Manager**. For more information, see the description in section 1.3.1.2.
- **one-pipe XA Resource Manager**: An **XA Resource Manager** that uses the **one-pipe** model to communicate with a **Transaction Manager**.
- **outcome**: One of the three possible results (Commit, Abort, In Doubt) reachable at the end of a life cycle for an **atomic transaction**.
- parent branch: The first XA Transaction Branch created on an XA Subordinate Transaction Manager Facet for a given XA Global Transaction Identifier when using tight coupling.
- participant: Any of the parties that are involved in an atomic transaction and that have a stake in the operations that are performed under the transaction or in the outcome of the transaction ([WSAT10], [WSAT11]).
- **Phase One**: The initial phase of a two-phase commit sequence. During this phase, the participants in the transaction are requested to prepare to be committed. This phase is also known as the "Prepare" phase. At the end of Phase One, the outcome of the transaction is known.
- **Phase Two**: The second phase of a two-phase commit sequence. This phase occurs after the decision to commit or abort is determined. During this phase, the participants in the transaction are ordered to either commit or rollback.
- **recovery**: The process of reestablishing connectivity and synchronizing views on the outcome of transactions between two participants after a transient failure. Recovery occurs either between a

- resource manager and a transaction manager, or between a Superior Transaction Manager Facet and a Subordinate Transaction Manager Facet.
- **resource manager (RM)**: The participant that is responsible for coordinating the state of a resource with the outcome of atomic transactions. For a specified transaction, a resource manager enlists with exactly one transaction manager to vote on that transaction outcome and to obtain the final outcome. A resource manager is either durable or volatile, depending on its resource.
- **Resource Manager Cookie**: An identifier used to uniquely identify an **XA Resource Manager** Proxy object between calls to **XA Resource Manager Bridge** high-level events.
- **single-phase commit**: An optimization of the Two-Phase Commit Protocol in which a **transaction manager** delegates the right to decide the outcome of a transaction to its only subordinate participant. This optimization can result in an In Doubt outcome.
- subordinate transaction manager: A role taken by a transaction manager that is responsible for voting on the outcome of an atomic transaction. A subordinate transaction manager coordinates the voting and notification of its subordinate participants on behalf of its superior transaction manager. When communicating with those subordinate participants, the subordinate transaction manager acts in the role of superior transaction manager. The root transaction manager is never a subordinate transaction manager. A subordinate transaction manager has exactly one superior transaction manager.
- superior transaction manager: A role taken by a transaction manager that is responsible for gathering outcome votes and providing the final transaction outcome. A root transaction manager can act as a superior transaction manager to a number of subordinate transaction managers. A transaction manager can act as both a subordinate transaction manager and a superior transaction manager on the same transaction.
- **tight coupling**: A scheme for mapping **XA Transaction Branches** to **atomic transactions**. All **tightly coupled XA Transaction Branches** with the same **XA Global Transaction Identifier** are treated as operating under one **atomic transaction** by the XA Subordinate Transaction Manager Facet.

transaction: In OleTx, an atomic transaction.

transaction identifier: The GUID that uniquely identifies an atomic transaction.

- **transaction manager**: The party that is responsible for managing and distributing the outcome of **atomic transactions**. A transaction manager is either a root transaction manager or a subordinate transaction manager for a specified transaction.
- **transient failure**: Any event that could result in a loss of transport connectivity between **participants**, such as a software crash, a software restart, or a temporary problem with network **connections**.
- **two pipe**: A model of communication between an **XA Resource Manager Bridge**, an **XA Resource Manager Bridge Facet**, a **Transaction Manager**, and an **XA Resource Manager**. For more information, see the description in section 1.3.1.2.
- **two-phase commit**: An agreement protocol that is used to resolve the outcome of an atomic transaction in response to a commit request from the root application. Phase One and Phase Two are the distinct phases of the Two-Phase Commit Protocol.
- **two-pipe XA Resource Manager**: An **XA Resource Manager** that uses the **two-pipe** model to communicate with a **Transaction Manager**.

work: The set of state changes that are applied to resources inside an atomic transaction.

- XA Branch Identifier: The globally unique identifier (GUID) used by an XA Resource
  Manager Bridge to generate the XA Branch Qualifier (BQUAL) of an XA Transaction
  Branch Identifier (XID). This GUID uniquely identifies the XA Transaction Branch within an
  XA Resource Manager Bridge Facet and XA Resource Manager.
- **XA Branch Qualifier (BQUAL)**: A field of an **XID** that uniquely identifies an **XA Transaction Branch** within a **transaction**. For more information, see [XOPEN-DTP].
- **XA Format Identifier**: A format identifier for an **XID**. For more information, see [XOPEN-DTP].
- **XA Global Transaction Identifier**: A field of an **XID** that uniquely identifies a **transaction**. For more information, see [XOPEN-DTP].
- **XA Interface**: A bidirectional interface between a transaction manager and a resource manager. This interface is specified in [XOPEN-DTP].
- **XA Protocol**: A protocol used to communicate XA interface calls. This protocol is implemented by an XA Resource Manager and is implementation specific.
- **XA Resource Manager**: A **resource manager** that uses the XA interface specified in [XOPEN-DTP] to communicate with an **XA Transaction Manager**.
- XA Resource Manager Bridge: A software component that allows an application to enlist an XA Resource Manager in an OleTx Transaction.
- XA Resource Manager Bridge Facet: A software component that allows a Transaction Manager to communicate with an XA Resource Manager Bridge.
- **XA Resource Manager Instance Identifier**: An identifier used to uniquely identify an instance of an **XA Resource Manager**. It does not persist through failure or software restart.
- **XA** Superior Transaction Manager Identifier (Resource Manager Recovery GUID): A GUID used to uniquely identify an XA Superior Transaction Manager to an XA Subordinate Transaction Manager Facet. This identifier must persist through **transient failure** and **recovery**.
- **XA Transaction Branch**: Represents a single Unit of Work done under a **transaction**. For more information, see [XOPEN-DTP].
- XA Transaction Branch Identifier (XID): An identifier for an XA Transaction Branch.
- **XA Transaction Manager**: A **Superior Transaction Manager** that uses the protocol specified in [XOPEN-DTP] to communicate with **XA Resource Managers**.
- XA Transaction Manager Identifier: A GUID used by an XA Resource Manager Bridge to generate the BQUAL of an XID. This GUID uniquely identifies the XA Resource Manager Bridge Facet with which the XID is associated.
- **MAY, SHOULD, MUST, SHOULD NOT, MUST NOT:** These terms (in all caps) are used as defined in [RFC2119]. All statements of optional behavior use either MAY, SHOULD, or SHOULD NOT.

#### 1.2 References

Links to a document in the Microsoft Open Specifications library point to the correct section in the most recently published version of the referenced document. However, because individual documents in the library are not updated at the same time, the section numbers in the documents may not match. You can confirm the correct section numbering by checking the <a href="Errata"><u>Errata</u></a>.

#### 1.2.1 Normative References

We conduct frequent surveys of the normative references to assure their continued availability. If you have any issue with finding a normative reference, please contact <a href="mailto:dochelp@microsoft.com">dochelp@microsoft.com</a>. We will assist you in finding the relevant information.

[C706] The Open Group, "DCE 1.1: Remote Procedure Call", C706, August 1997, https://www2.opengroup.org/ogsys/catalog/c706

[ISO/IEC-8859-1] International Organization for Standardization, "Information Technology -- 8-Bit Single-Byte Coded Graphic Character Sets -- Part 1: Latin Alphabet No. 1", ISO/IEC 8859-1, 1998, http://www.iso.org/iso/home/store/catalogue\_tc/catalogue\_detail.htm?csnumber=28245

**Note** There is a charge to download the specification.

[MS-CMPO] Microsoft Corporation, "MSDTC Connection Manager: OleTx Transports Protocol".

[MS-CMP] Microsoft Corporation, "MSDTC Connection Manager: OleTx Multiplexing Protocol".

[MS-DTCO] Microsoft Corporation, "MSDTC Connection Manager: OleTx Transaction Protocol".

[MS-DTYP] Microsoft Corporation, "Windows Data Types".

[MS-ERREF] Microsoft Corporation, "Windows Error Codes".

[RFC2119] Bradner, S., "Key words for use in RFCs to Indicate Requirement Levels", BCP 14, RFC 2119, March 1997, <a href="http://www.rfc-editor.org/rfc/rfc2119.txt">http://www.rfc-editor.org/rfc/rfc2119.txt</a>

[RFC4122] Leach, P., Mealling, M., and Salz, R., "A Universally Unique Identifier (UUID) URN Namespace", RFC 4122, July 2005, http://www.rfc-editor.org/rfc/rfc4122.txt

[XOPEN-DTP] The Open Group, "Distributed Transaction Processing: The XA Specification", February 1992, <a href="http://www.opengroup.org/bookstore/catalog/c193.htm">http://www.opengroup.org/bookstore/catalog/c193.htm</a>

#### 1.2.2 Informative References

[KB938653] Microsoft Corporation, "List of MS DTC bugs that are fixed in Windows Server 2003 Post-Service Pack 2 MS DTC Hotfix Rollup Package 13", version 2.0, June 2008, http://support.microsoft.com/kb/938653

[MS-CMOM] Microsoft Corporation, "MSDTC Connection Manager: OleTx Management Protocol".

## 1.3 Overview

The MSDTC Connection Manager: OleTx XA Protocol [MC-DTCXA] supports the inclusion of XA-compliant resource managers in a transaction organized by an OleTx Transaction manager. It specifies extensions to the MSDTC Connection Manager: OleTx Transaction Protocol [MS-DTCO] to support XA-compliant software components and provides support for registration, enlistment, two-phase commitment, and recovery.

The MSDTC Connection Manager: OleTx Transaction Protocol specification [MS-DTCO] specifies a comprehensive distributed transaction protocol (OleTx). X/Open [XOPEN-DTP] specifies a distributed transaction processing model, and a bidirectional XA Interface between a transaction manager (TM) and a resource manager (RM). There are certain differences (such as a difference in the syntax and semantics of the transaction identifiers) between the OleTx distributed transaction processing model, and the XA distributed transaction processing model. The protocol extensions defined in this specification bridge those differences, and specifically solve the following problems:

- Enable OleTx Resource Managers to participate in transactions coordinated by XA Transaction Managers. In this scenario the OleTx Transaction Manager does not act as the TM as defined in [XOPEN-DTP]. A third-party TM communicates with the OleTx Transaction Manager using the extensions provided in this document, and the OleTx Transaction Manager communicates with the OleTx Resource Manager via the OleTx Transaction Protocol specified in [MS-DTCO]. This scenario is further discussed in 1.3.1.1.
- Enable XA Resource Managers to participate in transactions coordinated by OleTx Transaction Managers. In this scenario the OleTx Transaction Manager acts as TM as defined in [XOPEN-DTP]. This scenario is further discussed in 1.3.1.2

The following diagram illustrates that in a distributed transaction, typically three types of software components are involved:

- An application program (AP) that defines transaction boundaries and specifies actions that constitute a transaction.
- Resource managers (RMs) that provide access to shared resources, such as databases or file access systems.
- A transaction manager (TM), a separate component, that assigns identifiers to transactions, monitors their progress, and takes responsibility for transaction completion and for failure recovery.

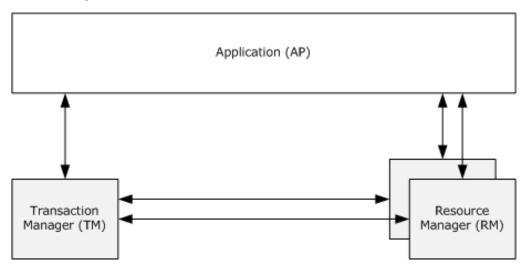


Figure 1: Software components of a typical distributed transaction

#### 1.3.1 Scenarios

## 1.3.1.1 OleTx Resource Managers Enlisting with XA Transaction Managers

The communications between an XA Superior Transaction Manager and an XA Subordinate Transaction Manager Facet specified in this document enable OleTx Resource Managers to participate in transactions coordinated by XA Transaction Managers. The XA Transaction Manager component in the following diagram corresponds to the TM software component defined in [XOPEN-DTP]. In this protocol it represents the higher-layer business logic that signals events on the XA Superior Transaction Manager component (see section 3.3). The XA Superior Transaction Manager component acts as a Resource Manager as defined in [XOPEN-DTP]. A subordinate transaction manager software component with an XA Subordinate Transaction Manager Facet facilitates this scenario and bridges the XA Protocol to the OleTx protocol defined in [MS-DTCO]. The following diagram shows components involved in this usage scenario.

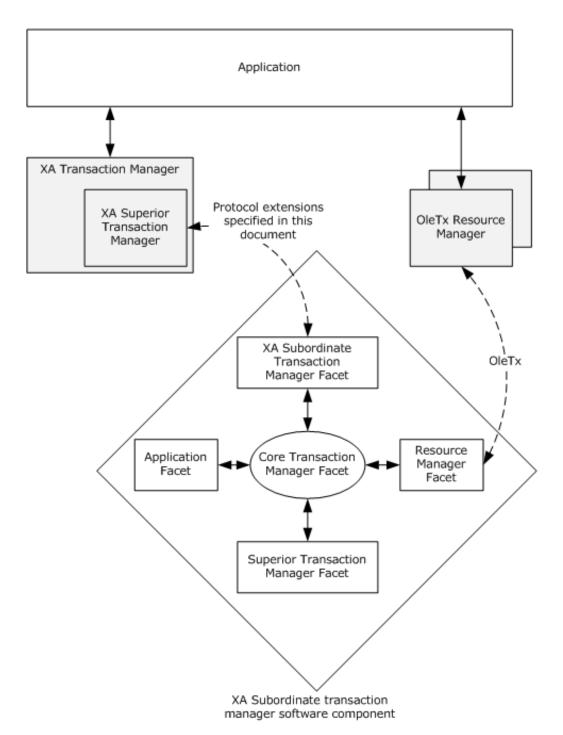


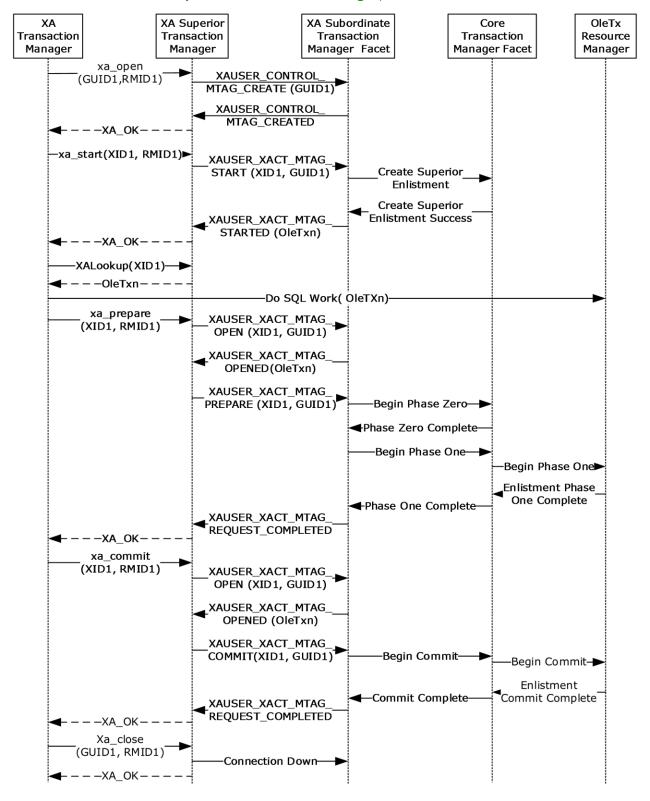
Figure 2: OleTx Resource Managers enlisting with XA Transaction Managers topology

The following sections illustrate the interactions that take place between these components in a common scenario drawn from each of the following areas of **distributed transaction** processing:

- Transaction enlistment and completion
- Transaction recovery

## 1.3.1.1.1 Transaction Enlistment and Completion

The following sequence diagram is a schematic of the interaction that takes place between the various software components involved in the usage scenario when an **OleTx Resource Manager** is enlisted in a **transaction** coordinated by an **XA Transaction Manager**, and the transaction is committed.



#### Figure 3: XA Superior Transaction enlistment and completion

The protocols involved are specified as follows:

- The protocol between the XA Superior Transaction Manager and the XA Subordinate Transaction Manager Facet is specified by this document in 2 and 3.
- The protocol between the XA Subordinate Transaction Manager Facet and the Core Transaction Manager Facet is specified in [MS-DTCO].
- The protocol between the OleTx Resource Manager and the **Core Transaction Manager Facet** is specified in [MS-DTCO].
- The protocol between the application and the OleTx Resource Manager is implementationspecific.

The interface between the XA Transaction Manager and the XA Superior Transaction Manager is specified in [XOPEN-DTP], with the following exceptions:

- There is an additional implementation-specific XA Lookup event.
- The ax\_reg and the ax\_unreg APIs are not used.

To enlist the OleTx Resource Managers, the XA Transaction Manager first calls **xa\_start** function on the XA Superior Transaction Manager, passing in an **XID**. This will cause an OleTx transaction to be created in the XA Subordinate Transaction Manager Facet, which will be passed back to the XA Superior Transaction Manager. The XA Transaction Manager then triggers the **XA Lookup** event on the XA Superior Transaction Manager, passing in the **XID**, which will return the OleTx transaction.

The OleTx Resource Managers are then enlisted in the OleTx transaction as specified in [MS-DTCO] section 3.5.

The XA Transaction Manager then follows the Two-Phase Commit Protocol.

## 1.3.1.1.2 Transaction Recovery

The following sequence is a schematic of the interactions that take place between the various software components involved in the usage scenario when an **XA Transaction Manager** comes up after a crash, and performs **recovery** for the **transactions** that it has not yet completed.

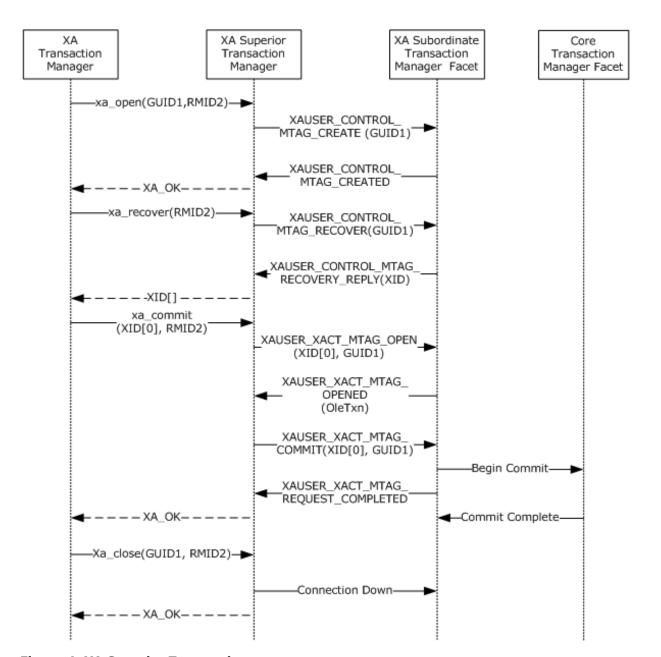


Figure 4: XA Superior Transaction recovery

The protocols involved are specified as follows:

- The protocol between the XA Superior Transaction Manager and the XA subordinate transaction manager Facet is specified by this document in section 2 and section 3.
- The protocol between the XA Subordinate Transaction Manager Facet and the **Core Transaction Manager Facet** is specified in [MS-DTCO].

The interface between the XA Transaction Manager and the XA Superior Transaction Manager is specified in [XOPEN-DTP], with the addition of the implementation-specific **XA Lookup** event.

One of the differences between the **OleTx** model and the XA model, as far as the recovery process is concerned, is that in the OleTx model the recovery process is initiated by a **resource manager** that

re-enlists, whereas in case of the XA model, the recovery process is initiated by an XA Transaction Manager.

The XA Transaction Manager requests a list of all those transactions in need of recovery, and makes calls on the XA Superior Transaction Manager to communicate their results using the **XA Interface** specified in [XOPEN-DTP].

## 1.3.1.2 XA Resource Managers Enlisting with Transaction Managers

The communications between an XA Resource Manager Bridge and an XA Resource Manager Bridge Facet specified in this document enable XA Resource Managers to participate in transactions coordinated by transaction managers. A Superior Transaction Manager software component with an XA Resource Manager Bridge Facet facilitates this scenario. The following figures show the components involved in this scenario.

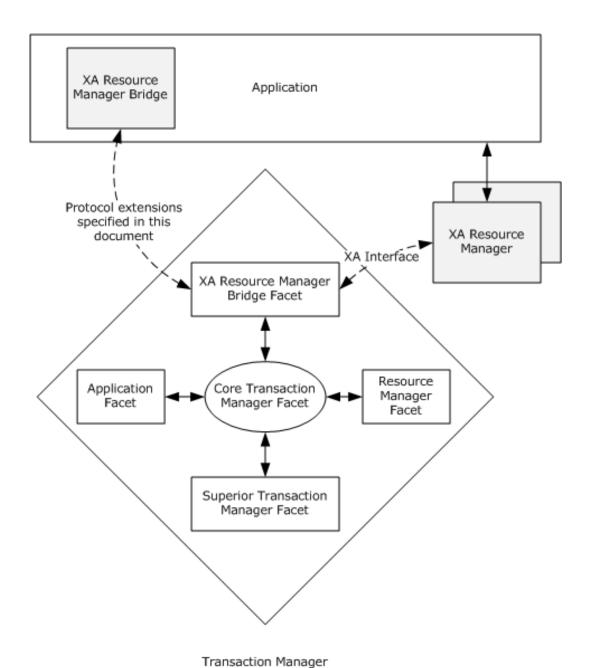


Figure 5: XA Resource Managers enlisting with Transaction Managers topology (two-pipe model)

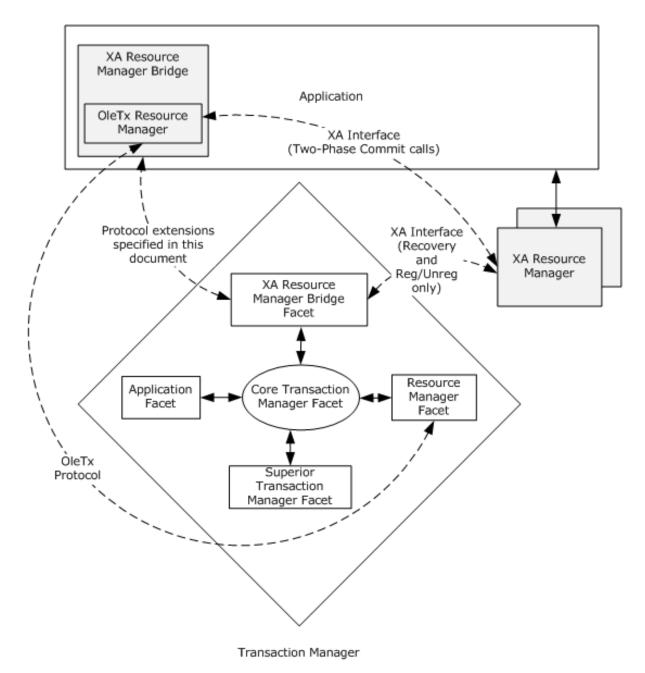


Figure 6: XA Resource Managers enlisting with Transaction Managers topology (one-pipe model)

The following sections illustrate the interactions that take place between these components in a common scenario drawn from each of the following areas of a distributed transaction processing:

- Transaction recovery
- XA Resource Manager registration and unregistration
- Transaction enlistment and completion

The protocol defined in this document supports two models to support the "XA Resource Managers enlisting with transaction managers" scenario:

- Two-pipe model
- One-pipe model

The two-pipe model is a model of communication between an XA Resource Manager Bridge, an XA Resource Manager Bridge Facet, a Transaction Manager, and an XA Resource Manager, where an XA Resource Manager Bridge Facet makes the **XA Interface** calls associated with **Two-Phase Commit** and Recovery to an XA Resource Manager.

The one pipe model is another model of communication between an XA Resource Manager Bridge, an XA Resource Manager Bridge Facet, a Transaction Manager, and an XA Resource Manager. In this model, when an XA Resource Manager is registered with the XA Resource Manager Bridge, the XA Resource Manager Bridge registers an **OleTx** Resource Manager, as specified in [MS-DTCO] section 3.5. When a request is made to enlist the XA Resource Manager in an OleTx transaction, the OleTx Resource Manager is enlisted in the OleTx transaction (4). The OleTx Resource Manager enlistment inside the XA Resource Manager Bridge makes the necessary Two-Phase Commit calls of the **XA** Interface, defined by [XOPEN-DTP], to the XA Resource Manager. The only **XA Interface** calls made from the XA Resource Manager Bridge Facet to the XA Resource Manager are those associated with recovery and registration/unregistration.

In both models, the **XA Interface** is implemented by the XA Resource Manager in a third-party component. The XA Resource Manager Bridge Facet or OleTx Resource Manager loads the third-party component and makes **XA Interface** calls using it. The **XA Interface** implementation might generate messages that are implementation-specific and beyond the purview of this document.

In both models, the interactions that take place for transaction recovery between various software components are same. XA Resource Manager registration, unregistration, transaction enlistment, and completion require different interactions in each of the two models. The following subsections discuss interactions involved for transaction recovery, XA Resource Manager registration, unregistration, and transaction enlistment and completion in two-pipe and one-pipe models.

## 1.3.1.2.1 Transaction Recovery

The **atomicity** property of a **transaction** guarantees that all **participants** in the transaction will receive the same **outcome**. In order to honor this guarantee, **transaction managers** have to be capable of recovering from **transient failures**.

After a transient failure, the transaction manager reloads the **xa\_switches** of each of the registered **XA Resource Managers** and polls each one for incomplete transactions. It then proceeds to inform the XA Resource Managers of the outcomes of the transactions.

The following sequence diagram is a schematic of the interactions that take place between the various software components involved when recovering from a transient failure.

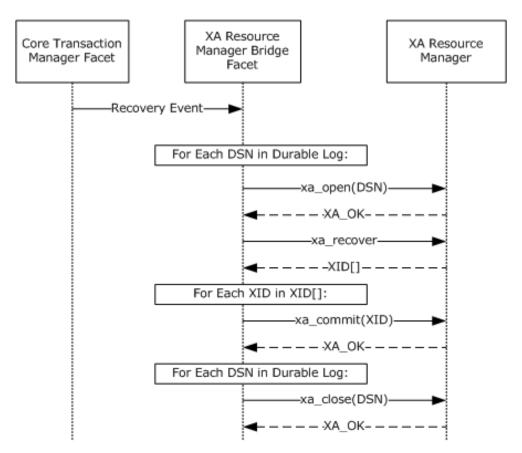


Figure 7: XA Resource Manager Transaction recovery

The protocols involved are specified as follows:

- The XA Interface between the XA Resource Manager Bridge Facet and the XA Resource Manager is implemented by the XA Resource Manager in a third-party component that is loaded by the XA Resource Manager Bridge Facet. The XA Interface implementation might generate messages that are implementation-specific and beyond the purview of this document.
- The protocol between the XA Resource Manager Bridge Facet and the Core Transaction Manager Facet is specified in [MS-DTCO].
- The intent of these interactions is similar to that of the Recovery protocol between a Transaction Manager and a Resource Manager as described in [MS-DTCO] section 1.3.4. However, [XOPEN-DTP] specifies that the Transaction Manager is responsible for initiating recovery rather than the Resource Manager.

## 1.3.1.2.2 Two-Pipe Model

In the two-pipe model, after an **XA Resource Manager** is enlisted in an **OleTx transaction**, the XA Resource Manager Bridge Facet makes the necessary **XA Interface** calls for the **Two-Phase Commit Protocol** when communicating with the XA Resource Manager.

If a **transient failure** occurs and **recovery** is necessary, the **XA Resource Manager Bridge Facet** drives the recovery process with all the registered XA Resource Managers.

## 1.3.1.2.2.1 XA Resource Manager Registration and Unregistration

The following sequence diagram is a schematic of the interactions that take place between the various software components involved in the usage scenario when a **Two-Pipe XA Resource Manager** is registered with a **Transaction Manager**.

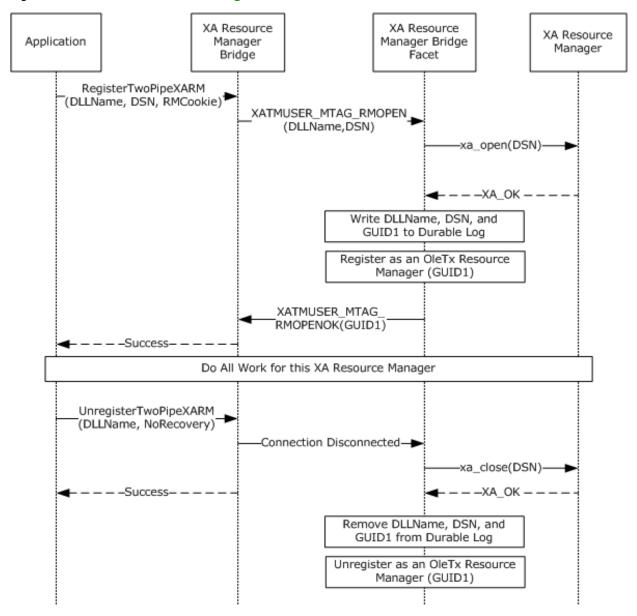


Figure 8: Two-pipe XA Resource Manager registration and unregistration

The protocols involved are specified as follows:

- The protocol between the XA Resource Manager Bridge and the XA Resource Manager Bridge
   Facet is specified by this document in sections 2 and 3.
- The XA Interface between the XA Resource Manager Bridge Facet and the XA Resource Manager is implemented by the XA Resource Manager in a third-party component that is loaded by the XA Resource Manager Bridge Facet. The XA Interface adheres to the API defined in the <a href="IXOPEN-DTP">IXOPEN-DTP</a>] specification, with the exception that ax\_reg and ax\_unreg operations are not supported by the transaction manager and are not used by the extensions defined in this protocol.

The **XA Interface** implementation might generate messages that are implementation-specific and beyond the purview of this document.

 The protocol between the application and the XA Resource Manager Bridge is implementationspecific.

After the third-party component is loaded, the third-party component name is written to the **XA DLL Name** Abstract Data Model element and is used as the *DLL Name* parameter in the XA Resource Manager registration and unregistration.

To register an XA Resource Manager, an application passes the **XA Resource Manager Bridge** a **DLL Name**, a **Data Source Name**, and a **Resource Manager cookie** (**RM cookie**). The DLL Name is used by the XA Resource Manager Bridge Facet to load the **xa\_switch** of the XA Resource Manager. The Data Source Name, an **ASCII** string, is passed to the **xa\_open** and **xa\_close** calls made on this XA Resource Manager. The RM **cookie** is used by the application to identify the XA Resource Manager in future calls.

The XA Resource Manager Bridge passes these parameters to the XA Resource Manager Bridge Facet, which loads the **xa\_switch** of the XA Resource Manager and calls **xa\_open** on it. If this succeeds it will write the **DLL Name**, the **Data Source Name**, and a **GUID** generated to uniquely identify the XA Resource Manager to a durable log to allow for **recovery** in case of a **transient failure**. The XA Resource Manager Bridge Facet then passes the **GUID** back to the XA Resource Manager Bridge.

The XA Resource Manager Bridge stores the **GUID**, indexed by the **RM cookie**, and returns success.

When all **Work** is complete for the XA Resource Manager, it is unregistered by passing the **RM cookie** to the XA Resource Manager Bridge, which calls the XA Resource Manager Bridge Facet on the same MSDTC Connection Manager: OleTx Multiplexing Protocol (as specified in <a href="MS-CMP">[MS-CMP]</a>) **connection** used to register the XA Resource Manager and requests that the XA Resource Manager be unregistered.

The XA Resource Manager Bridge Facet removes the entry for the XA Resource Manager from the durable log and returns success.

#### 1.3.1.2.2.2 Transaction Enlistment and Completion

The following sequence diagram is a schematic of the interactions that take place between the various software components involved in the usage scenario when a **Two-Pipe XA Resource Manager** is enlisted in an **OleTx transaction**.

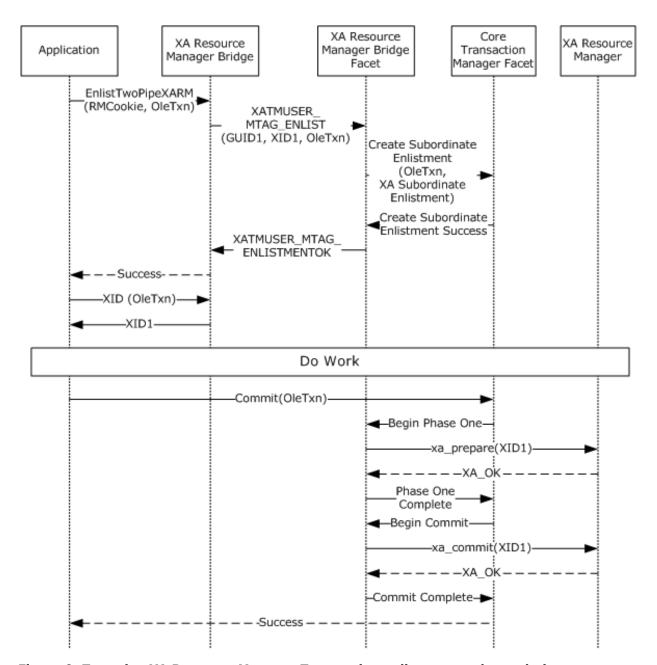


Figure 9: Two-pipe XA Resource Manager Transaction enlistment and completion

The protocols involved are specified as follows:

- The protocol between the **XA Resource Manager Bridge** and the XA Resource Manager Bridge Facet is specified by this document in section <u>2</u> and section <u>3</u>.
- The protocol between the XA Resource Manager Bridge Facet and the Core Transaction Manager Facet is specified in <a href="MS-DTCO">[MS-DTCO]</a>.
- The protocol between the **Application** and the XA Resource Manager Bridge is implementation-specific.
- The XA Protocol between the XA Resource Manager Bridge Facet and the XA Resource
   Manager is implemented by the XA Resource Manager and is implementation-specific. However,

the API adheres to the [XOPEN-DTP] specification, with the exception that **ax\_reg** and **ax\_unreg** operations are not supported by the **transaction manager** and are not used by the extensions defined in this document.

The process of enlisting an XA Resource Manager in an OleTx transaction is very similar to enlisting an OleTx Resource Manager in an OleTx transaction.

After the XA Resource Manager is enlisted in the OleTx transaction, one calls **Create XID** on the XA Resource Manager Bridge, passing in the OleTx transaction and receiving a corresponding **XID**. This XID is then used to perform **Work** on the XA Resource Manager.

During the **Two-Phase Commit Protocol**, when the Subordinate Enlistment created by the XA Resource Manager Bridge Facet receives a prepare request, it constructs the **XID** associated with the OleTx transaction and calls **xa\_prepare** on the **xa\_switch** of the enlisted XA Resource Manager, passing in the **XID**.

When the subordinate **enlistment** created by the XA Resource Manager Bridge Facet receives a commit request, it calls **xa\_commit** on the **xa\_switch** of the enlisted XA Resource Manager, passing in the **XID**.

## 1.3.1.2.3 One-Pipe Model

In this model, after an **XA Resource Manager** is enlisted in an **OleTx transaction**, an implementation-specific **enlistment** in the OleTx transaction makes the calls necessary for the **Two-Phase Commit Protocol**, using the **XA Interface** specified in [XOPEN-DTP], to the XA Resource Manager.

If a **transient failure** occurs and **recovery** is necessary, the XA Resource Manager Bridge Facet drives the recovery process with all registered XA Resource Managers.

## 1.3.1.2.3.1 XA Resource Manager Registration and Unregistration

The following sequence diagram is a schematic of the interactions that take place between the various software components involved in the usage scenario when a **One-Pipe XA Resource Manager** is registered with a **Transaction Manager**.

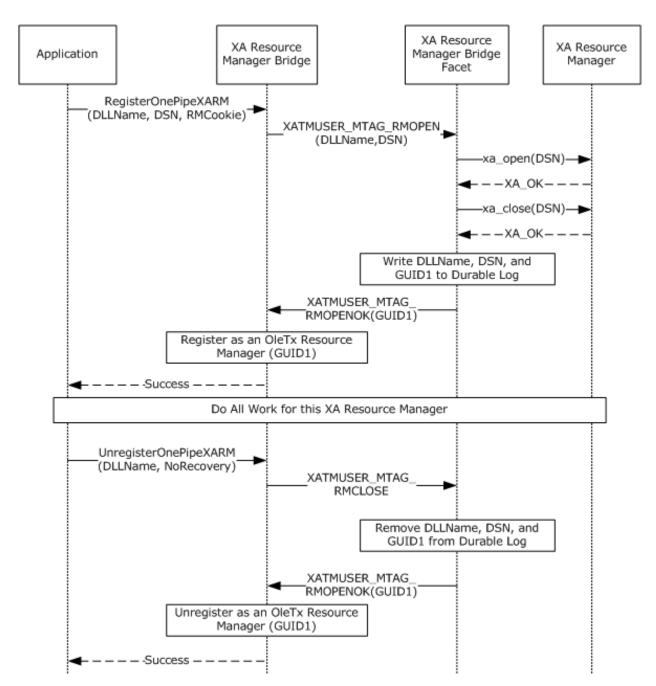


Figure 10: One-pipe XA Resource Manager registration and unregistration

The protocols involved are specified as follows:

- The protocol between the XA Resource Manager Bridge and the XA Resource Manager Bridge Facet is specified by this document in section 2 and section 3.
- The XA Protocol between the XA Resource Manager Bridge Facet and the XA Resource Manager is implemented by the XA Resource Manager and is implementation-specific. However, the API follows the [XOPEN-DTP] specification, with the exception that ax\_reg and ax\_unreg operations are not supported by the transaction manager and are not used by the extensions defined in this document.

 The protocol between the application and the XA Resource Manager Bridge is implementationspecific.

To register an XA Resource Manager, an application passes the XA Resource Manager Bridge a **DLL Name**, a **Data Source Name**, and an **RM cookie**. The DLL name is used by the XA Resource Manager Bridge Facet to load the **xa\_switch** of the XA Resource Manager. The **Data Source Name**, an ASCII string, is passed to the **xa\_open** and **xa\_close** calls made on this XA Resource Manager. The **RM cookie** is used by the application to identify the XA Resource Manager in future calls.

The XA Resource Manager Bridge passes these parameters to the XA Resource Manager Bridge Facet, which loads the **xa\_switch** of the XA Resource Manager and calls **xa\_open** and then **xa\_close** on it. If this succeeds it will write the **DLL Name**, the **Data Source Name**, and a **GUID** generated to uniquely identify the XA Resource Manager to a durable log to allow for **recovery** in case of a **transient failure**. The XA Resource Manager Bridge Facet then passes the **GUID** back to the XA Resource Manager Bridge.

The XA Resource Manager Bridge uses the **GUID** to register an OleTx Resource Manager, then stores the **GUID**, indexed by the **RM cookie**, and returns success.

When all **Work** is complete for the XA Resource Manager, it is unregistered by passing the **RM cookie** to the XA Resource Manager Bridge along with a flag to indicate whether to initiate recovery on the XA Resource Manager.

If no recovery is necessary, an **RMCLOSE** request is sent on the same CMP **connection** (as specified in [MS-CMP]) used to register the XA Resource Manager to unregister XA Resource Manager.

The XA Resource Manager Bridge Facet removes the entry for the XA Resource Manager from the Durable log and returns success.

If recovery is necessary, the **CMP** connection (as specified in [MS-CMP]) used to register the XA Resource Manager is brought down, which will trigger recovery.

## 1.3.1.2.3.2 Transaction Enlistment and Completion

The following sequence diagram is a schematic of the interactions that take place between the various software components involved in the usage scenario when a **One-Pipe XA Resource Manager** is enlisted in an **OleTx transaction**.

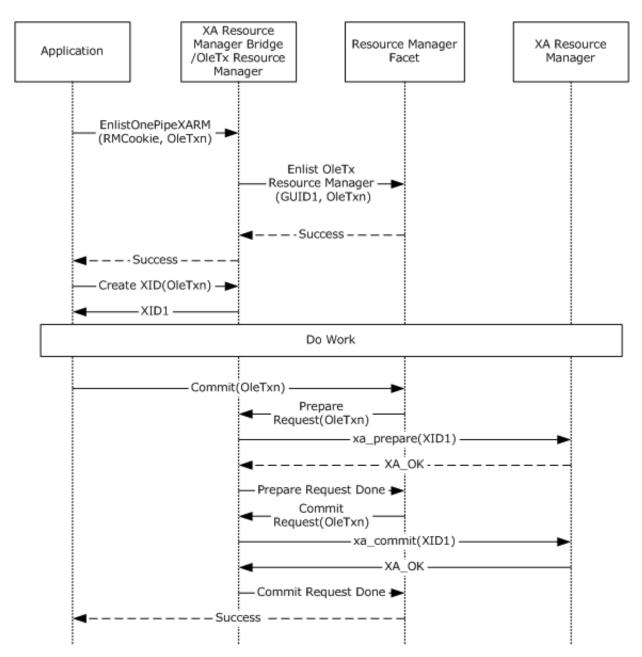


Figure 11: One-pipe XA Resource Manager transaction enlistment and completion

The protocols involved are specified as follows:

- The protocol between the XA Resource Manager Bridge/OleTx Resource Manager and the Resource Manager Facet is specified in [MS-DTCO].
- The protocol between the **Application** and the XA Resource Manager Bridge is implementation-specific.
- The XA Protocol between the XA Resource Manager Bridge Facet and the XA Resource Manager is implemented by the XA Resource Manager and is implementation-specific. However, the API follows the [XOPEN-DTP] specification, with the exception that ax\_reg and ax\_unreg operations are not supported by the transaction manager and are not used by the extensions defined in this protocol.

The process of enlisting a One-Pipe XA Resource Manager in an OleTx transaction involves creating an OleTx **enlistment** in the OleTx transaction. This enlistment makes the calls on the XA Resource Manager necessary for **Two-Phase Commit** according to the **XA Interface**.

After the XA Resource Manager is enlisted in the OleTx transaction, the application calls **Create XID** on the XA Resource Manager Bridge, passing in the OleTx transaction and receiving a corresponding **XID**. This **XID** is then used to perform work on the XA Resource Manager.

#### 1.3.2 Roles

This protocol specifies two additional roles to those defined in [MS-DTCO], the **XA Resource Manager Bridge** role and the XA **Superior Transaction Manager** role. This protocol also extends the **Transaction Manager** role specified by [MS-DTCO]. These roles are described in the following sections. Note that although there are some similarities in naming and functionality, the roles defined in the following sections and in [MS-DTCO] are different from the following three software component roles defined in [XOPEN-DTP]: AP, RM, and TM.

## 1.3.2.1 XA Resource Manager Bridge Role

The XA Resource Manager Bridge role is typically responsible for performing the following tasks:

- Registration of a Two-Pipe XA Resource Manager.
- Unregistration of a Two-Pipe XA Resource Manager.
- Enlistment of a Two-Pipe XA Resource Manager on a transaction as a Phase One and Phase Two participant.
- Registration of a One-Pipe XA Resource Manager.
- Unregistration of a One-Pipe XA Resource Manager.
- Enlistment of a One-Pipe XA Resource Manager on a transaction as a Phase One and Phase-Two participant.

This role acts as the **RM** software component defined in [XOPEN-DTP] and depends on the XA Resource Manager Bridge Facet (section 1.3.2.3.1), which, along with the Core Transaction Manager Facet defined in [MS-DTCO], acts as the **TM** software component defined in [XOPEN-DTP].

#### 1.3.2.2 XA Superior Transaction Manager Role

The XA **Superior Transaction Manager** role is typically responsible for performing the following tasks:

- Managing a mapping between XIDs provided by an XA Transaction Manager and the corresponding OleTx transactions.
- Participating in the XA Protocol coordinated by an XA Transaction Manager.
- Participating in a Two-Phase Commit coordinated by an XA Transaction Manager, and mapping to and from the related XA Protocol.
- Notifying a Transaction Manager of recovery initiated by an XA Transaction Manager, and participating in that process.

This role acts as the **RM** software component defined in [XOPEN-DTP]. The TM software component defined in [XOPEN-DTP] is represented by an XA Transaction Manager.

## 1.3.2.3 Transaction Manager Role

The Transaction Manager role defined in [MS-DTCO] is extended to include the following facets:

- XA Resource Manager Bridge Facet
- XA Subordinate Transaction Manager Facet

## 1.3.2.3.1 XA Resource Manager Bridge Facet

The XA Resource Manager Bridge Facet provides the following services to an XA Resource Manager Bridge:

- Registration of a Two-Pipe XA Resource Manager.
- Unregistration of a Two-Pipe XA Resource Manager.
- Enlistment of a Two-Pipe XA Resource Manager on a transaction as a Phase-One and Phase-Two participant.
- Registration of a One-Pipe XA Resource Manager.
- Unregistration of a One-Pipe XA Resource Manager.
- Participating in recovery and outcome notification for XA Resource Managers enlisted on a transaction
- Participating in a Two-Phase Commit coordinated by a Transaction Manager, and mapping to and from the related XA Protocol.

#### 1.3.2.3.2 XA Subordinate Transaction Manager Facet

The XA Subordinate Transaction Manager Facet provides the following services to an XA Superior Transaction Manager:

- Creation of OleTx transactions mapped to XIDs.
- Participating in the Two-Phase Commit Protocol coordinated by an XA Transaction Manager, and mapping to and from the related XA Protocol.
- Participating in **Recovery** and **outcome** notification initiated by an XA Transaction Manager.

#### 1.4 Relationship to Other Protocols

This protocol extends the protocol described in [MS-DTCO]. The following list illustrates the protocol layering for this protocol:

- This protocol
- [MS-DTCO]
- [MS-CMP]
- [MS-CMPO]

## 1.5 Prerequisites/Preconditions

This protocol requires that all participating roles possess implementations of the MSDTC Connection Manager: OleTx Transports Protocol (as specified in [MS-CMPO]) and MSDTC Connection Manager: OleTx Multiplexing Protocol (as specified in [MS-CMP]). This protocol also requires that an

implementation of the protocol specified in [MS-DTCO] is accessible using the protocols specified in [MS-CMPO] and [MS-CMP] and an implementation-specific communication mechanism between facets as outlined in [MS-DTCO] (section 3.2.1.4).

## 1.6 Applicability Statement

This protocol applies to scenarios where an **XA Resource Manager** and an implementation of the protocol specified by [MS-DTCO] are available.

This protocol applies to scenarios where an **XA Transaction Manager** and an implementation of the protocol specified by [MS-DTCO] are available.

This protocol requires network topologies where the [MS-CMPO] and [MS-CMP] protocols constitute a viable network transport for establishing many short-lived **connection** exchanges that accomplish specific tasks.

## 1.7 Versioning and Capability Negotiation

This section specifies the versioning and capability aspects of this protocol.

All of the versioning, versioning negotiation, and capability negotiation mechanisms specified in <a href="MS-DTCO">[MS-DTCO]</a> section 1.7 are applicable to this protocol.

The value chosen for the protocol version determines the implementation's degree of support for specific **connection** and **message** types as specified in the following sections:

- Section <u>2.2.3.1</u> defines versioning details for connection types and message types specific to the XA Resource Manager Bridge Facet role.
- Section 2.2.3.1 defines versioning details for connection types and message types specific to the XA Resource Manager Bridge role.
- Section <u>2.2.4.1</u> defines versioning details for connection types and message types specific to the XA Subordinate Transaction Manager Facet role.
- Section 2.2.4.1 defines versioning details for connection types and message types specific to the XA Superior Transaction Manager role.

#### 1.8 Vendor-Extensible Fields

This protocol has no vendor-extensible fields.

#### 1.9 Standards Assignments

This protocol has no standards assignments.

# 2 Messages

The following sections specify the syntax of the messages that are transported, on the wire, by this protocol.

This protocol references commonly used data types as defined in [MS-DTYP].

Unless otherwise qualified, instances of **GUID** in sections 2 and 3 refer to [MS-DTYP] section 2.3.4.

#### 2.1 Transport

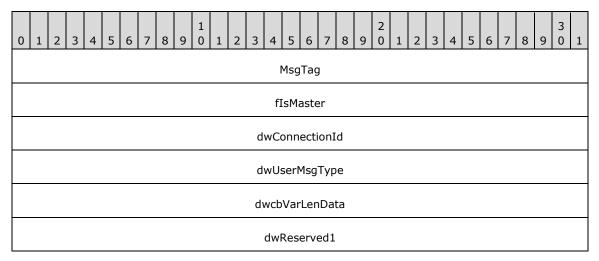
An implementation of this protocol uses the transport infrastructure provided by the underlying implementation of the transaction protocol specified in [MS-DTCO]. Therefore, the set of requirements specified in [MS-DTCO] section 2.1 MUST also apply to this protocol.

#### 2.2 Message Syntax

#### 2.2.1 Common Structures

## 2.2.1.1 MESSAGE\_PACKET

The **MESSAGE\_PACKET** structure defines the initial message fields that are contained by all **MTAGs** in this protocol, as specified in [MS-CMP] section 2.2.2.



**MsgTag (4 bytes):** A 4-byte integer value that describes the OLE **transaction** message type. For all uses in this document, this value MUST be MTAG\_USER\_MESSAGE, as specified in [MS-CMP] section 2.2.8.

**fIsMaster (4 bytes):** A 4-byte value that indicates the direction of the message in the conversation.

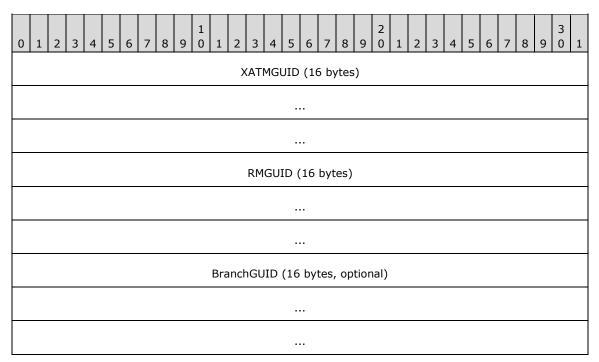
This value MUST be one of the following values.

Value	Meaning
0x00000000	The message is sent by the party that accepted the connection.
0x00000001	The message is sent by the party that initiated the connection.

- **dwConnectionId (4 bytes):** A 4-byte integer value that MUST contain the unique identifier for the associated **connection**.
- **dwUserMsgType (4 bytes):** This field contains the message type identifier. Each MTAG that is defined in this section MUST specify a distinct value for this field for a specified <u>connection type</u>.
- dwcbVarLenData (4 bytes): An unsigned 4-byte integer value that MUST contain the size, in bytes, of the message buffer that contains the MESSAGE\_HEADER structure, minus the size, in bytes, of the MESSAGE\_HEADER structure itself.
- **dwReserved1 (4 bytes):** Reserved. This value MUST be set to an implementation-specific value and MUST be ignored on receipt.

#### 2.2.1.2 XA BQUAL 1

The XA\_BQUAL\_1 structure is used to represent the XA Branch Qualifier portion of an XA Transaction Branch Identifier.




- **XATMGUID (16 bytes):** This field MUST contain a GUID that specifies the **XA Transaction Manager Identifier** for the XA Transaction Manager instance.
- **RMGUID (16 bytes):** This field MUST contain a **GUID** that specifies the Resource Manager Identifier for the **XA Transaction Manager** instance.
- **BranchGUID** (16 bytes): This field MAY contain a **GUID** initialized by the AP that specifies the **XA Branch Identifier** for this **branch**. Whether the AP specifies this or not is implementationspecific. The **BranchGUID** is not used by DTC; however, the **bqualLength** field in the **XA\_XID**structure MUST be specified accordingly as in section 2.2.1.3.

#### 2.2.1.3 XA\_XID

The **XA\_XID** structure is used to represent an **XA Transaction Branch**. This structure follows the format specified by the technical standard, "Distributed Transaction Processing: The XA Specification", as specified in [XOPEN-DTP]. The particular format of the XA\_XID structure is used when MSDTC

creates the **XID**, which occurs only in the scenario described in section  $\underline{1.3.1.2}$ . When MSDTC is the **subordinate transaction manager** as in the scenario described in section  $\underline{1.3.1.1}$ , the **XID** is provided by the superior XA Transaction Manager, and the format of the **XID** can vary.



**formatID (4 bytes):** A 32-bit integer value that MUST contain an **XA Format Identifier** that identifies the format used to interpret the remainder of the **XA\_XID**. It MUST be set to the value 0x00445443.

**gtridLength (4 bytes):** An integer value that MUST contain the length in bytes of the **XA Global Transaction Identifier** portion of an XA Transaction Branch Identifier, as stored in the data array. This value MUST be no greater than 64 bytes.

Value	Meaning
16	The size in bytes of a GUID structure.
	This value is used if the value of <b>formatID</b> is 0x00445443.

**bqualLength (4 bytes):** An integer value that MUST contain the length, in bytes, of the **XA Branch Qualifier** portion of an **XA Transaction Branch Identifier**, as stored in the **Data** array. This value MUST be no greater than 64 bytes.

Value	Meaning
32	The size, in bytes, of a XA BQUAL 1 structure. If this value is used, the value of <b>formatID</b> MUST be 0x00445443, and the <b>BranchGUID</b> field MUST NOT be present in the <b>XA_BQUAL_1</b> structure.
48	The size, in bytes, of a <b>XA_BQUAL_1</b> structure. If this value is used, the value of <b>formatID</b> MUST be 0x00445443, and the <b>BranchGUID</b> field MUST be present in the <b>XA_BQUAL_1</b> structure.

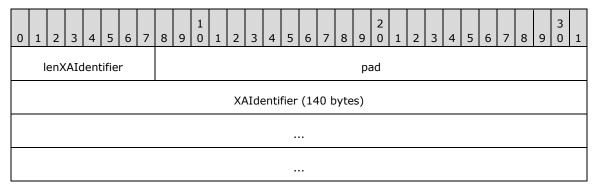
Data (128 bytes): An array of bytes that MUST contain both the XA Global Transaction Identifier and the XA Branch Qualifier portions of an XA Transaction Branch Identifier. The array MUST be 128 bytes in length. The XA Global Transaction Identifier data MUST begin at the first byte in the array. The XA Branch Qualifier data MUST begin at an offset of gtridLength bytes into the array. Bytes unused by the XA Global Transaction Identifier or the XA Branch Qualifier MUST be ignored.

If the value of **formatID** is 0x00445443:

 The XA Global Transaction Identifier data MUST contain a GUID that specifies the transaction identifier. The XA Branch Qualifier data MUST contain an XA\_BQUAL\_1 structure.

# 2.2.1.4 XA\_UOW

The XA\_UOW structure is used to represent a length-qualified XA Transaction Branch Identifier.



**lenXAIdentifier (1 byte):** An 8-bit unsigned value that MUST contain the length in bytes of the **XAIdentifier** field.

**pad (3 bytes):** A 3-byte padding field to align the following field to the next 4-byte boundary. Any padding bytes MUST be set to an implementation-specific value and MUST be ignored on receipt.

**XAIdentifier (140 bytes):** This field MUST contain an <u>XA XID</u> structure that specifies an XA Transaction Branch Identifier.

#### 2.2.2 Enumeration

# 2.2.2.1 Connection Types

The **CONNTYPE** enumeration defines the connection types that are used by this protocol.

```
typedef enum
{
   CONNTYPE XATM OPEN = 0x00001001,
   CONNTYPE XATM ENLIST = 0x00001002,
   CONNTYPE XATM OPENONEPIPE = 0x00001003,
   CONNTYPE XAUSER CONTROL = 0x00000040,
   CONNTYPE XAUSER XACT START = 0x00000041,
   CONNTYPE XAUSER XACT OPEN = 0x00000042,
   CONNTYPE XAUSER XACT MIGRATE = 0x00000043,
   CONNTYPE XAUSER XACT BRANCH START = 0x00000050,
   CONNTYPE XAUSER XACT BRANCH OPEN = 0x00000051,
   CONNTYPE XAUSER XACT MIGRATE2 = 0x00000052
} CONNTYPE;
```

# 2.2.3 Connection Types Relevant to XA Resource Manager Bridges and XA Resource Manager Bridge Facets

#### 2.2.3.1 Versioning

The following table shows version-specific aspects for <u>Connection Types</u> (<u>section 2.2.2.1</u>) that are relevant to XA Resource Manager Bridges and XA Resource Manager Bridge Facets. This table includes Connection Types and messages that are supported on certain versions as well as messages whose size is version-specific. If a Connection Type or message that is relevant to XA Resource Manager

Bridge and XA Resource Manager Bridge Facet is omitted from this table, it is not version-specific and MUST be supported on all versions.

Version-specific aspect	Version	Version	Version	Version	Version
	1	2	4	5	6
Version supports <b>MTAG</b> XATMUSER_MTAG_E_CONFIGLOGWRITEFAILED.		X	Х	X	X

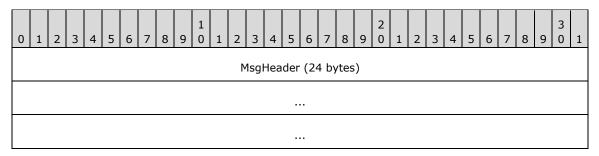
# 2.2.3.2 CONNTYPE\_XATM\_OPEN

The **CONNTYPE\_XATM\_OPEN** connection type is used to register a **Two-Pipe XA Resource Manager**.

For more information about this connection type as an initiator and as an acceptor, see <a href="Protocol Details">Protocol Details</a> section 3.

# 2.2.3.2.1 XATMUSER\_MTAG\_E\_RMNONEXISTENT

The **XATMUSER\_MTAG\_E\_RMNONEXISTENT** message indicates that the request to register an **XA Resource Manager** failed because the XA Resource Manager was not found.

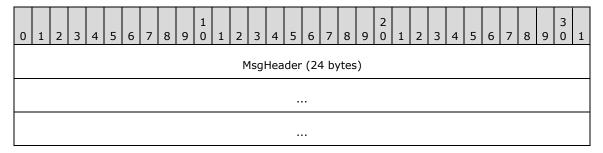


**MsgHeader (24 bytes):** This field MUST contain a MESSAGE PACKET structure:

- The **dwUserMsqType** field MUST be 0xA0000004.
- The dwcbVarLenData field MUST be 0.

#### 2.2.3.2.2 XATMUSER\_MTAG\_E\_RMNOTAVAILABLE

The **XATMUSER\_MTAG\_E\_RMNOTAVAILABLE** message indicates that the request to register an **XA Resource Manager** failed because the XA Resource Manager was unavailable.

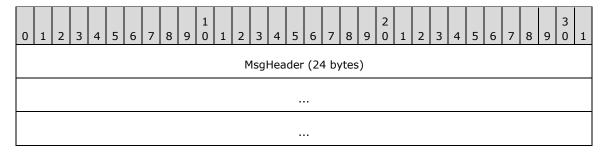


MsgHeader (24 bytes): This field MUST contain a MESSAGE PACKET structure:

- The **dwUserMsgType** field MUST be 0xA0000005.
- The dwcbVarLenData field MUST be 0.

## 2.2.3.2.3 XATMUSER\_MTAG\_E\_RMOPENFAILED

The **XATMUSER\_MTAG\_E\_RMOPENFAILED** message indicates that the request to register an **XA Resource Manager** failed for an unspecified reason.

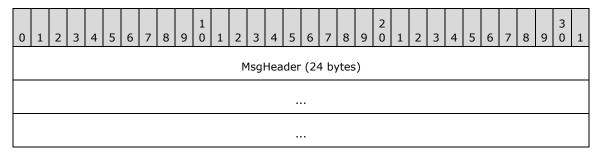


**MsgHeader (24 bytes):** This field MUST contain a <u>MESSAGE\_PACKET</u> structure:

- The dwUserMsgType field MUST be 0xA0000003.
- The dwcbVarLenData field MUST be 0.

## 2.2.3.2.4 XATMUSER\_MTAG\_E\_RMPROTOCOL

The **XATMUSER\_MTAG\_E\_RMPROTOCOL** message indicates that the request to register an **XA Resource Manager** failed because either the registration or a previous attempt to recover returned XAER\_PROTO, as specified in [XOPEN-DTP].




MsgHeader (24 bytes): This field MUST contain a MESSAGE PACKET structure:

- The **dwUserMsgType** field MUST be 0xA0000007.
- The dwcbVarLenData field MUST be 0.

## 2.2.3.2.5 XATMUSER\_MTAG\_RMOPEN

The **XATMUSER\_MTAG\_RMOPEN** message requests the registration of an **XA Resource Manager**.

0	1	2	3	4	5	6	7	8	9	1	1	2	3	4	5	6	7	8	9	2	1	2	3	4	5	6	7	8	9	3	1
	MsgHeader (24 bytes)																														



- The **dwUserMsgType** field MUST be 0x20000001.
- The dwcbVarLenData field MUST be at least 12.

**lenDSN (4 bytes):** A 32-bit unsigned integer that MUST contain the count of bytes in the **DSN** string that follows this message. It MUST be less than 3072, but it MAY be required to be less than 256.<1>

**lenXaDII (4 bytes):** A 32-bit unsigned integer that MUST contain the count of bytes in the **XaDIIFileName** string that follows this message. It MUST be less than 256.

**Recover (4 bytes):** This value MUST be one of the following values.

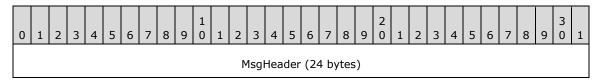
Value	Meaning
0x00000000	The <b>transaction manager</b> SHOULD NOT perform <b>recovery</b> .
0x00000001	The transaction manager SHOULD perform recovery.


**DSN (variable):** A Latin-1 ANSI string that indicates the Data Source Name for the XA Resource Manager. It is not necessarily NULL-terminated. It MUST contain a number of bytes equal to the **lenDSN** field of the message.

**XaDIIFileName (variable):** A Latin-1 ANSI string indicating the location of the **XA DLL** that SHOULD be loaded for the **Resource Manager**. It is not necessarily NULL-terminated. It MUST contain a number of bytes equal to the **lenXaDII** field of the message.

## 2.2.3.2.6 XATMUSER\_MTAG\_RMOPENOK

The **XATMUSER\_MTAG\_RMOPENOK** message indicates the **XA Resource Manager** has been successfully registered.





- The **dwUserMsgType** field MUST be 0x20000002.
- The dwcbVarLenData field MUST be 20.

**localRmId (4 bytes):** A 32-bit unsigned integer that MUST contain an **XA Resource Manager Instance Identifier**.

guidRm (16 bytes): This field MUST contain a GUID that specifies a Resource Manager Identifier for the XA Resource Manager.

#### 2.2.3.3 CONNTYPE\_XATM\_OPENONEPIPE

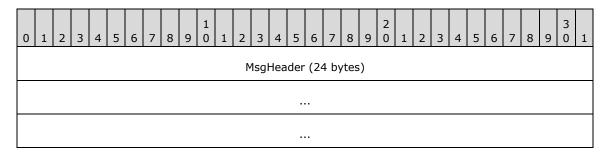
The **CONNTYPE\_XATM\_OPENONEPIPE** connection type is used to register a **one-pipe XA Resource Manager**.

For more information about this connection type as an initiator and as an acceptor, see section 3.

In addition to the messages listed here, the same set of message types in section 2.2.3.2 is sent on this connection type.

## 2.2.3.3.1 XATMUSER\_MTAG\_E\_CONFIGLOGWRITEFAILED

The **XATMUSER\_MTAG\_E\_CONFIGLOGWRITEFAILED** packet indicates that the request to register an **XA Resource Manager** failed because the **Transaction Manager** failed to durably record registration information.

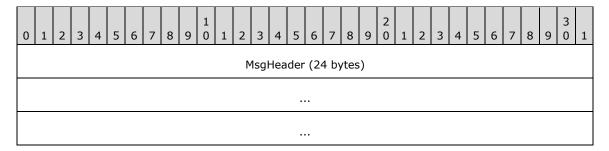


MsgHeader (24 bytes): This field MUST contain a MESSAGE PACKET structure:

- The **dwUserMsgType** field MUST be 0xA0000008.
- The dwcbVarLenData field MUST be 0.

# 2.2.3.3.2 XATMUSER\_MTAG\_E\_RMCLOSEFAILED

The **XATMUSER\_MTAG\_E\_RMCLOSEFAILED** message indicates that the request to unregister an **XA Resource Manager** failed because of an unspecified reason.

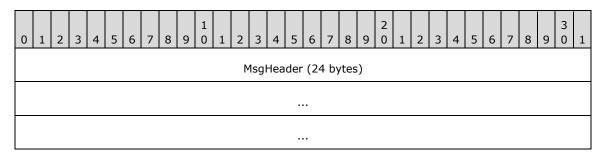


MsgHeader (24 bytes): This field MUST contain a MESSAGE PACKET structure:

- The dwUserMsgType field MUST be 0x90000003.
- The dwcbVarLenData field MUST be 0.

## 2.2.3.3.3 XATMUSER\_MTAG\_E\_RMCLOSERMNOTAVAILABLE

The **XATMUSER\_MTAG\_E\_RMCLOSERMNOTAVAILABLE** message indicates that the request to unregister an **XA Resource Manager** failed because the XA Resource Manager was no longer available.



MsgHeader (24 bytes): This field MUST contain a MESSAGE PACKET structure:

- The **dwUserMsgType** field MUST be 0x90000004.
- The dwcbVarLenData field MUST be 0.

# 2.2.3.3.4 XATMUSER\_MTAG\_E\_RMCLOSETMERROR

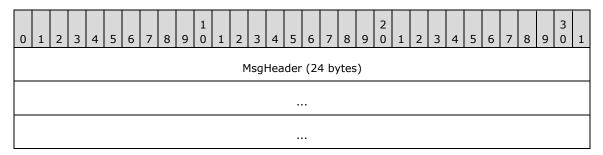
The **XATMUSER\_MTAG\_E\_RMCLOSETMERROR** message indicates that the request to unregister an **XA Resource Manager** failed because the **Transaction Manager** reported an error.

0	1	2	3	4	5	6	7	8	9	1	1	2	3	4	5	6	7	8	9	2	1	2	3	4	5	6	7	8	9	3	1
												N	1sg	Hea	der	(2	4 by	/tes	s)												
															•																
															•																

- The dwUserMsgType field MUST be 0x90000006.
- The dwcbVarLenData field MUST be 0.

#### 2.2.3.3.5 XATMUSER\_MTAG\_E\_RMCLOSETMNOTAVAILABLE

The **XATMUSER\_MTAG\_E\_RMCLOSETMNOTAVAILABLE** message indicates that the request to unregister an **XA Resource Manager** failed because the **Transaction Manager** was no longer available.




MsgHeader (24 bytes): This field MUST contain a MESSAGE PACKET structure:

- The **dwUserMsgType** field MUST be 0x90000005.
- The dwcbVarLenData field MUST be 0.

# 2.2.3.3.6 XATMUSER\_MTAG\_E\_RMCLOSEUNEXPECTED

The **XATMUSER\_MTAG\_E\_RMCLOSEUNEXPECTED** message indicates that the request to unregister an **XA Resource Manager** failed due to an unexpected error.

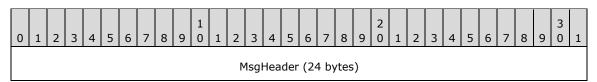


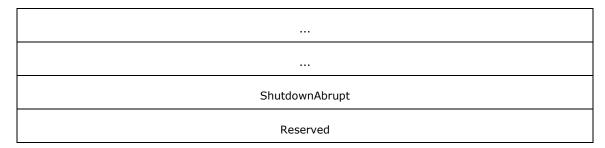
MsgHeader (24 bytes): This field MUST contain a MESSAGE PACKET structure:

- The **dwUserMsgType** field MUST be 0x90000007.
- The dwcbVarLenData field MUST be 0.

#### 2.2.3.3.7 XATMUSER\_MTAG\_RMCLOSE

The **XATMUSER\_MTAG\_RMCLOSE** message requests to unregister an **XA Resource Manager**.





- The **dwUserMsgType** field MUST be 0x10000001.
- The dwcbVarLenData field MUST be 8.

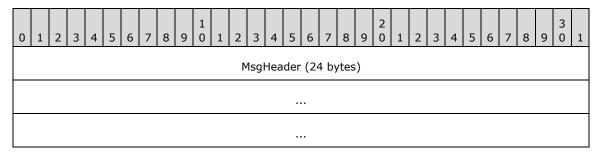
**ShutdownAbrupt (4 bytes):** A 32-bit unsigned integer that MUST contain one of the following values to indicate whether this close represents an abrupt termination of the XA Resource Manager.

Value	Meaning
0x00000000	The shutdown is not abrupt.
0x00000001	The shutdown is abrupt.

**Reserved (4 bytes):** Reserved. This value MUST be set to an implementation-specific value and MUST be ignored on receipt.

## 2.2.3.3.8 XATMUSER\_MTAG\_RMCLOSEOK

The **XATMUSER\_MTAG\_RMCLOSEOK** message indicates that the **XA Resource Manager** was unregistered successfully.



MsgHeader (24 bytes): This field MUST contain a MESSAGE PACKET structure:

- The **dwUserMsgType** field MUST be 0x10000002.
- The dwcbVarLenData field MUST be 0.


## 2.2.3.4 CONNTYPE\_XATM\_ENLIST

The **CONNTYPE\_XATM\_ENLIST** connection type is used to enlist an XA Resource Manager into a **transaction**.

For more information about this connection type as an initiator and as an acceptor, see section 3.

#### 2.2.3.4.1 XATMUSER\_MTAG\_E\_ENLISTMENTDUPLICATE

The **XATMUSER\_MTAG\_E\_ENLISTMENTDUPLICATE** message indicates that the **enlistment** has failed because the specified **XA Resource Manager** is already enlisted on the **transaction**.

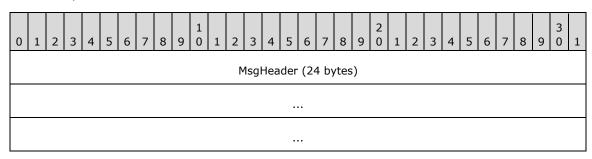


MsgHeader (24 bytes): This field MUST contain a MESSAGE PACKET structure:

- The dwUserMsgType field MUST be 0xC0000006.
- The dwcbVarLenData field MUST be 0.

#### 2.2.3.4.2 XATMUSER\_MTAG\_E\_ENLISTMENTFAILED

The **XATMUSER\_MTAG\_E\_ENLISTMENTFAILED** message indicates that the **enlistment** has failed for an unspecified reason.

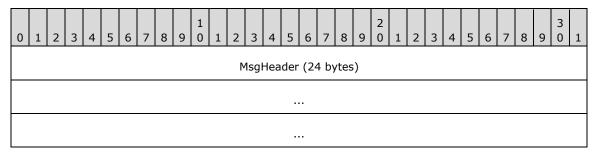


MsgHeader (24 bytes): This field MUST contain a MESSAGE PACKET structure:

- The dwUserMsgType field MUST be 0xC0000005.
- The dwcbVarLenData field MUST be 0.

## 2.2.3.4.3 XATMUSER\_MTAG\_E\_ENLISTMENTIMPFAILED

The **XATMUSER\_MTAG\_E\_ENLISTMENTIMPFAILED** message indicates that the **enlistment** has failed because the **Transaction Manager** was unable to import the **transaction** specified by the **ImportCookie** member of the **XATMUSER MTAG ENLIST** message (section 2.2.3.4.9).




MsgHeader (24 bytes): This field MUST contain a MESSAGE PACKET structure (section 2.2.1.1):

- The **dwUserMsgType** field MUST be 0xC0000004.
- The dwcbVarLenData field MUST be 0.

#### 2.2.3.4.4 XATMUSER\_MTAG\_E\_ENLISTMENTNOMEMORY

The **XATMUSER\_MTAG\_E\_ENLISTMENTNOMEMORY** message indicates that the **enlistment** has failed because the **Transaction Manager** was unable to allocate sufficient memory to perform the requested operation.

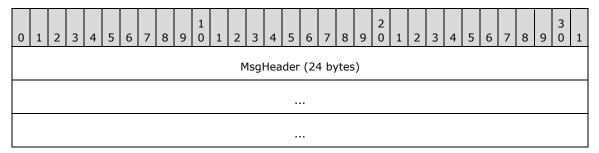


MsgHeader (24 bytes): This field MUST contain a MESSAGE PACKET structure:

- The dwUserMsgType field MUST be 0xC0000007.
- The dwcbVarLenData field MUST be 0.

# 2.2.3.4.5 XATMUSER\_MTAG\_E\_ENLISTMENTRMNOTFOUND

The **XATMUSER\_MTAG\_E\_ENLISTMENTRMNOTFOUND** message indicates that the **enlistment** has failed because the enlisting **XA Resource Manager** was not found.

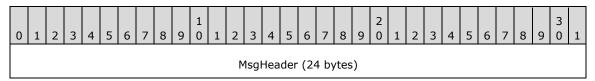



MsgHeader (24 bytes): This field MUST contain a MESSAGE PACKET structure:

- The **dwUserMsgType** field MUST be 0xC0000003.
- The dwcbVarLenData field MUST be 0.

#### 2.2.3.4.6 XATMUSER\_MTAG\_E\_ENLISTMENTRMRECOVERING

The **XATMUSER\_MTAG\_E\_ENLISTMENTRMRECOVERING** message indicates that the **enlistment** has failed because the **Transaction Manager** is currently performing **transaction recovery** with the enlisting **XA Resource Manager**.

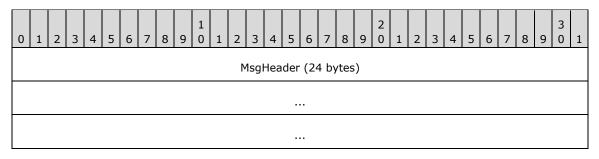




- The dwUserMsgType field MUST be 0xC0000009.
- The dwcbVarLenData field MUST be 0.

#### 2.2.3.4.7 XATMUSER\_MTAG\_E\_ENLISTMENTRMUNAVAILABLE

The **XATMUSER\_MTAG\_E\_ENLISTMENTRMUNAVAILABLE** message indicates that the enlistment has failed because the enlisting XA Resource Manager is no longer available to complete the enlistment.

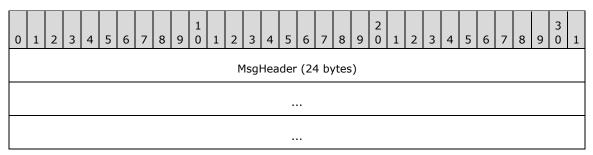


MsgHeader (24 bytes): This field MUST contain a MESSAGE PACKET structure:

- The **dwUserMsgType** field MUST be 0xC000000A.
- The dwcbVarLenData field MUST be 0.

## 2.2.3.4.8 XATMUSER\_MTAG\_E\_ENLISTMENTTOOLATE

The **XATMUSER\_MTAG\_E\_ENLISTMENTTOOLATE** message indicates that the enlistment has failed because the **transaction** is no longer in the Active or Phase 0 state, and therefore no longer able to accept new enlistments.

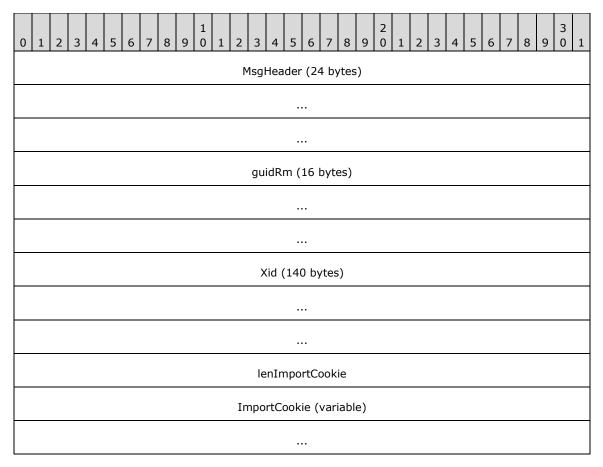


**MsgHeader (24 bytes):** This field MUST contain a <u>MESSAGE\_PACKET</u> structure:

- The dwUserMsgType field MUST be 0xC0000008.
- The dwcbVarLenData field MUST be 0.

#### 2.2.3.4.9 XATMUSER\_MTAG\_ENLIST


The XATMUSER\_MTAG\_ENLIST message enlists an XA Resource Manager into a transaction.



- The **dwUserMsgType** field MUST be 0x40000001.
- The dwcbVarLenData field MUST be greater than 160 (160 bytes, plus the amount for the import cookie member).
- **guidRm (16 bytes):** This field MUST contain a **GUID** that specifies a resource manager identifier of the XA Resource Manager applying to enlist. There MUST be an open XA Resource Manager that is identified by this resource manager identifier.
- Xid (140 bytes): This field MUST contain an XA XID structure that specifies an XA Transaction Branch Identifier.
- **lenImportCookie (4 bytes):** A 32-bit unsigned integer that MUST contain the size, in bytes, of the import cookie, which is used to determine the transaction in which to enlist.
- **ImportCookie (variable):** This field MUST be a **STxInfo** structure that specifies the transaction to enlist in. It is present only if the value of the **lenImportCookie** is nonzero.

#### 2.2.3.4.10 XATMUSER\_MTAG\_ENLISTMENTOK

The **XATMUSER\_MTAG\_ENLISTMENTOK** message informs the **XA Resource Manager** that the **enlistment** has been successfully processed.



- The **dwUserMsgType** field MUST be 0x40000002.
- The dwcbVarLenData field MUST be 0.

# 2.2.4 Connection Types Relevant to XA Superior Transaction Managers and XA Subordinate Transaction Manager Facets

# 2.2.4.1 Versioning

The following table shows version-specific aspects for <u>Connection Types</u> that are relevant to <u>XA Superior Transaction Managers</u> and <u>XA Subordinate Transaction Manager Facets</u>. This table includes Connection Types and messages that are supported on certain versions as well as messages whose size is version-specific. If a connection type or message that is relevant to XA Superior Transaction Managers and XA Subordinate Transaction Manager Facets is omitted from this table, it is not version-specific and MUST be supported on all versions.<2>

Version-specific aspect	Version 1	Version 2	Version 4	Version 5	Version 6
Version supports connection type  CONNTYPE XAUSER XACT MIGRATE		X	X	X	X
Version supports connection type  CONNTYPE XAUSER XACT MIGRATE2				Х	Х
Version supports connection type  CONNTYPE XAUSER XACT BRANCH START				Х	Х
Version supports connection type  CONNTYPE XAUSER XACT BRANCH OPEN				X	X

## 2.2.4.2 CONNTYPE\_XAUSER\_CONTROL

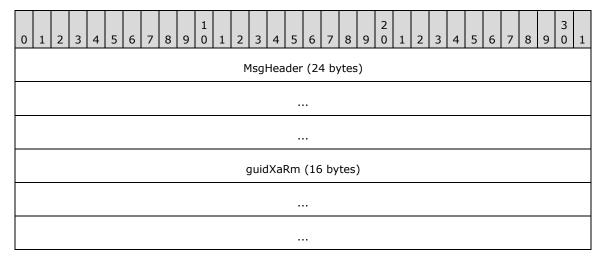
The **CONNTYPE\_XAUSER\_CONTROL** connection type is used to create an XA Superior Transaction Manager representation in a **Transaction Manager** and to read from the Transaction Manager the list of XA **transactions** to be recovered.

For more information about this connection type as an initiator and as an acceptor, see section 3.

This connection type uses the following message types.

## 2.2.4.2.1 XAUSER\_CONTROL\_MTAG\_CREATE

The **XAUSER\_CONTROL\_MTAG\_CREATE** message creates an XA Superior Transaction Manager representation in a **Transaction Manager**.




**MsgHeader (24 bytes):** This field MUST contain a <u>MESSAGE\_PACKET</u> structure:

- The **dwUserMsgType** field MUST be 0x00004001.
- The dwcbVarLenData field MUST be 16.

guidXaRm (16 bytes): This field MUST contain the XA Superior Transaction Manager Identifier for the XA Superior Transaction Manager.

# 2.2.4.2.2 XAUSER\_CONTROL\_MTAG\_CREATE\_NO\_MEM

The **XAUSER\_CONTROL\_MTAG\_CREATE\_NO\_MEM** message indicates that the request to create an XA Superior Transaction Manager representation failed due to lack of memory.

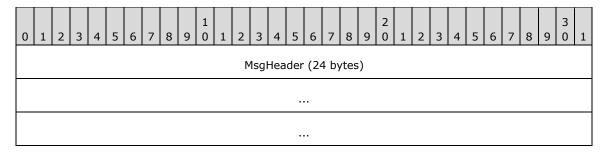


**MsgHeader (24 bytes):** This field MUST contain a <u>MESSAGE\_PACKET</u> structure:

- The **dwUserMsgType** field MUST be 0x00004006.
- The dwcbVarLenData field MUST be 0.

## 2.2.4.2.3 XAUSER\_CONTROL\_MTAG\_CREATED


The **XAUSER\_CONTROL\_MTAG\_CREATED** message indicates that the request to create an XA Superior Transaction Manager representation has completed successfully.



- The **dwUserMsgType** field MUST be 0x00004002.
- The dwcbVarLenData field MUST be 0.

## 2.2.4.2.4 XAUSER\_CONTROL\_MTAG\_RECOVER

The **XAUSER\_CONTROL\_MTAG\_RECOVER** message discovers which XA **transactions** need **recovery**.



MsgHeader (24 bytes): This field MUST contain a MESSAGE PACKET structure:

- The **dwUserMsgType** field MUST be 0x00004003.
- The dwcbVarLenData field MUST be 8.

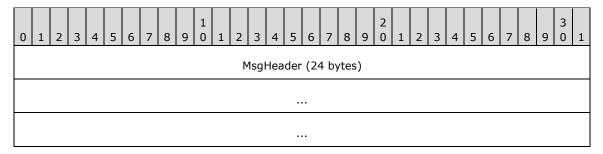
**RequestFlags (4 bytes):** Flags that control the scan performed by the Transaction Manager for XA transactions in need of recovery. It MUST be a bitwise **OR** operator of one or more the following flags.

Value	Meaning
XARECOVER_START_SCAN 0x00000001	The Transaction Manager MUST begin a new session to scan for transactions in need of recovery.
XARECOVER_END_SCAN 0x00000002	The Transaction Manager MUST end the current session being used to scan for transactions in need of recovery.
XARECOVER_CONTINUE_SCAN 0x00000004	The Transaction Manager MUST continue the current session being used to scan for transactions in need of recovery. This flag is assumed to be set if no other flag is set.

**totalUOWsRequested (4 bytes):** A 32-bit unsigned integer that MUST contain the requested number of XA transactions that need recovery. This value SHOULD be less than or equal to 5.<3>

## 2.2.4.2.5 XAUSER\_CONTROL\_MTAG\_RECOVER\_NO\_MEM

The **XAUSER\_CONTROL\_MTAG\_RECOVER\_NO\_MEM** message indicates the **recovery** request failed due to lack of memory.

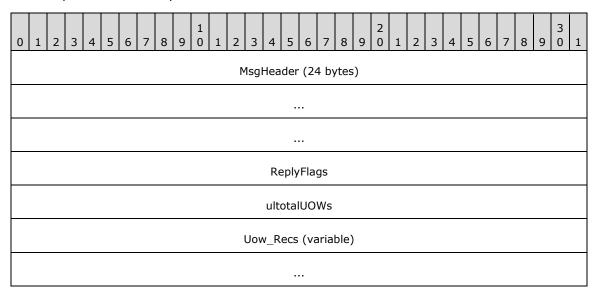


MsgHeader (24 bytes): This field MUST contain a MESSAGE PACKET structure:

- The **dwUserMsgType** field MUST be 0x00004004.
- The dwcbVarLenData field MUST be 0.

## 2.2.4.2.6 XAUSER\_CONTROL\_MTAG\_RECOVER\_REPLY

The **XAUSER\_CONTROL\_MTAG\_RECOVER\_REPLY** message indicates that the **recovery** request has completed successfully.



MsgHeader (24 bytes): This field MUST contain a MESSAGE PACKET structure:

- The dwUserMsgType field MUST be 0x00004005.
- The dwcbVarLenData field MUST be 8 bytes plus the number of bytes in the Uow\_Recs array.

**ReplyFlags (4 bytes):** Flags that indicate whether more unrecovered **transactions** remain. It MUST be one of the following flags.

Value	Meaning
XARECOVER_MORE_TO_COME 0x00000001	Not all recovered transactions have been scanned.
XARECOVER_END_OF_RECS 0x00000002	All recovered transactions have been scanned.

ultotalUOWs (4 bytes): A 32-bit unsigned integer that MUST contain the count of elements in the Uow\_Recs array, each of which represents an XA transaction in need of recovery. This value SHOULD<4> match the totalUOWsRequested value in the previous XAUSER\_CONTROL\_MTAG\_RECOVER message (section 2.2.4.2.4), unless the scan has completed, in which case the ultotalUOWs value could be less, depending on the number of transactions that remain to be recovered.

**Uow\_Recs (variable):** An array of <u>XA\_UOW</u> structures. The number of elements in the array MUST be equal to **ultotalUOWs** plus 5. The last 5 elements are reserved, MUST be set to implementation-specific values, and MUST be ignored on receipt.

# 2.2.4.3 CONNTYPE\_XAUSER\_XACT\_START

The **CONNTYPE\_XAUSER\_XACT\_START** connection type is used to start a **loosely-coupled XA Transaction Branch**.

For more information about this connection type as an initiator and as an acceptor, see section 3.

## 2.2.4.3.1 XAUSER\_XACT\_MTAG\_START

The XAUSER\_XACT\_MTAG\_START message creates an XA Transaction Branch.

0	1	2	3	4	5	6	7	8	9	1 0	1	2	3	4	5	6	7	8	9	2	1	2	3	4	5	6	7	8	9	3	1
	MsgHeader (24 bytes)																														
												ç	guic	lXal	Rm	(16	b by	tes	)												
													ΧA	Uov	v (1	.44	byt	es)													
													isc	Lev	/el	(opt	ion	al)													

Timeout (optional)
szDesc (40 bytes, optional)
isoFlags (optional)

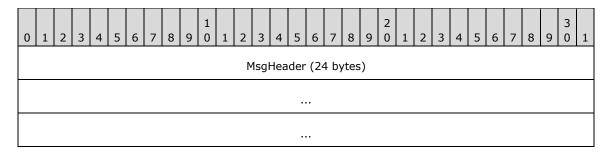
- The **dwUserMsgType** field MUST be 0x00004010.
- The dwcbVarLenData field MUST be one of the following values.

Value	Meaning
160	The <b>isoLevel</b> , <b>Timeout</b> , <b>szDesc</b> , and <b>isoFlags</b> fields are not present in the message.
212	The isoLevel, Timeout, szDesc, and isoFlags fields are present in the message.

- **guidXaRm (16 bytes):** This field MUST contain a GUID that specifies an **XA Superior Transaction Manager Identifier** for the XA Superior **Transaction Manager**.
- **XAUow (144 bytes):** This field MUST contain an <u>XA UOW</u> structure that specifies a length-qualified **XA Transaction Branch Identifier**.
- **isoLevel (4 bytes):** This field MUST contain one value from the **OLETX\_ISOLATION\_LEVEL** enumeration (as specified in [MS-DTCO]) that specifies the isolation level of the **transaction**. It is present only when the **dwcbVarLenData** field is set to 212.
- **Timeout (4 bytes):** A 32-bit unsigned integer value that MUST contain the time-out value, in milliseconds, for the transaction. A value of zero MUST be interpreted as an infinite time-out. A transaction SHOULD NOT abort due to time-out before the time-out that is specified by this value has expired. This field is present only when the **dwcbVarLenData** field is set to 212.<5>
- **szDesc (40 bytes):** The description of the transaction, as a fixed-size array of 40 bytes that contains a null-terminated Latin-1 ANSI string, as specified in <a href="ISO/IEC-8859-1">ISO/IEC-8859-1</a>]. This field MUST be set to an implementation-specific value. Any bytes that follow the first null-terminator character SHOULD be set to zero and MUST be ignored on receipt. It is present only when the **dwcbVarLenData** field is set to 212.
- **isoFlags (4 bytes):** The isolation flags for the transaction. This field MUST contain the bitwise **OR** operator of zero or more values from the **OLETX\_ISOLATION\_FLAGS** enumeration (as specified in [MS-DTCO]). It is present only when the **dwcbVarLenData** field is set to 212.

## 2.2.4.3.2 XAUSER\_XACT\_MTAG\_START\_DUPLICATE

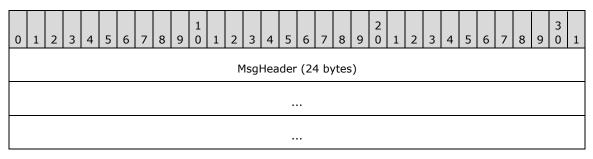
The **XAUSER\_XACT\_MTAG\_START\_DUPLICATE** message indicates that the request to create an **XA Transaction Branch** failed because an XA Transaction Branch with the same **XA Transaction Branch Identifier** already exists.



- The **dwUserMsgType** field MUST be 0x00004021.
- The dwcbVarLenData field MUST be 0.

## 2.2.4.3.3 XAUSER\_XACT\_MTAG\_START\_LOG\_FULL

The XAUSER\_XACT\_MTAG\_START\_LOG\_FULL message indicates that the request to create an XA Transaction Branch failed because of lack of log space.




MsgHeader (24 bytes): This field MUST contain a MESSAGE PACKET structure:

- The dwUserMsgType field MUST be 0x00004020.
- The dwcbVarLenData field MUST be 0.

## 2.2.4.3.4 XAUSER\_XACT\_MTAG\_START\_NO\_MEM

The **XAUSER\_XACT\_MTAG\_START\_NO\_MEM** message indicates that the request to create an **XA Transaction Branch** failed because of lack of memory.

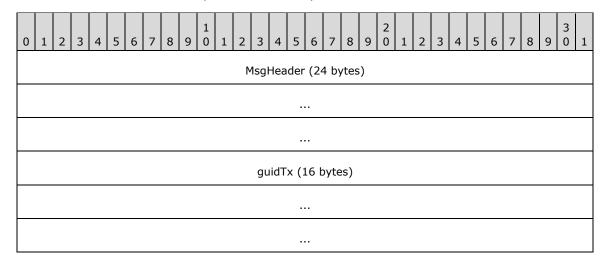


**MsgHeader (24 bytes):** This field MUST contain a <u>MESSAGE\_PACKET</u> structure:

- The **dwUserMsgType** field MUST be 0x00004019.
- The dwcbVarLenData field MUST be 0.

# 2.2.4.3.5 XAUSER\_XACT\_MTAG\_STARTED

The **XAUSER\_XACT\_MTAG\_STARTED** message indicates that the request to create an **XA Transaction Branch** has completed successfully.



MsgHeader (24 bytes): This field MUST contain a MESSAGE PACKET structure:

- The dwUserMsgType field MUST be 0x00004011.
- The dwcbVarLenData field MUST be 16.

guidTx (16 bytes): This field MUST contain a GUID that specifies the transaction identifier.

#### 2.2.4.4 CONNTYPE\_XAUSER\_XACT\_BRANCH\_START

The **CONNTYPE\_XAUSER\_XACT\_BRANCH\_START** connection type is used to start a **tightly-coupled XA Transaction Branch**.

For more information about this connection type as an initiator, see section 3.3.5.5, and as an acceptor, see section 3.2.5.5.

The same set of message types in section 2.2.4.3 are sent on this connection type.

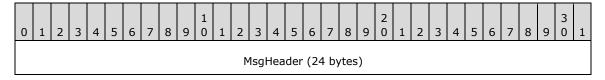
#### 2.2.4.5 CONNTYPE\_XAUSER\_XACT\_OPEN


The **CONNTYPE\_XAUSER\_XACT\_OPEN** connection type is used to open a **loosely-coupled XA Transaction Branch** for exchanging transactional information.

For more details on this connection type as an initiator and as an acceptor, see section  $\underline{3}$ .

#### 2.2.4.5.1 XAUSER\_XACT\_MTAG\_ABORT

The **XAUSER\_XACT\_MTAG\_ABORT** message requests an attempt to abort the **XA Transaction Branch**.

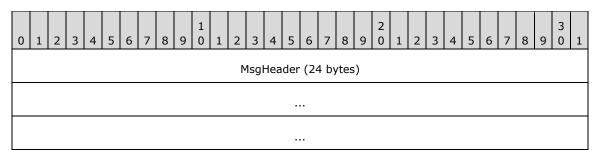




- The dwUserMsgType field MUST be 0x00004014.
- The **dwcbVarLenData** field MUST be 0.

# 2.2.4.5.2 XAUSER\_XACT\_MTAG\_COMMIT

The **XAUSER\_XACT\_MTAG\_COMMIT** message requests an attempt to commit the **XA Transaction Branch**.



**MsgHeader (24 bytes):** This field MUST contain a <u>MESSAGE\_PACKET</u> structure:

- The **dwUserMsgType** field MUST be 0x00004016.
- The dwcbVarLenData field MUST be 0.

# 2.2.4.5.3 XAUSER\_XACT\_MTAG\_OPEN

The **XAUSER\_XACT\_MTAG\_OPEN** message opens an **XA Transaction Branch** to exchange transactional information.

0	1	2	3	4	5	6	7	8	9	1 0	1	2	3	4	5	6	7	8	9	2	1	2	3	4	5	6	7	8	9	3	1
												M	1sgl	Hea	der	(24	4 by	/tes	s)												
	guidXaRm (16 bytes)																														
													ΧA	Uov	v (1	44	byt	es)													

...

MsgHeader (24 bytes): This field MUST contain a MESSAGE PACKET structure:

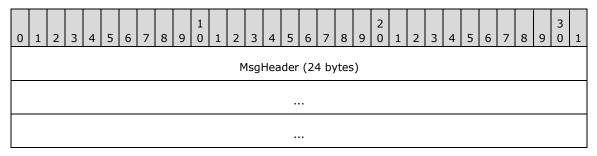
- The **dwUserMsgType** field MUST be 0x00004012.
- The dwcbVarLenData field MUST be 160.

guidXaRm (16 bytes): This field MUST be a GUID that specifies an XA Superior Transaction Manager Identifier for the XA Superior Transaction Manager.

**XAUow (144 bytes):** This field MUST contain an <u>XA UOW</u> structure that specifies a length-qualified **XA Transaction Branch Identifier**.

# 2.2.4.5.4 XAUSER\_XACT\_MTAG\_OPEN\_NOT\_FOUND

The **XAUSER\_XACT\_MTAG\_OPEN\_NOT\_FOUND** message indicates that the request to open an **XA Transaction Branch** failed because the **transaction** could not be found.



MsgHeader (24 bytes): This field MUST contain a MESSAGE PACKET structure:

- The dwUserMsgType field MUST be 0x00004022.
- The dwcbVarLenData field MUST be 0.

#### 2.2.4.5.5 XAUSER\_XACT\_MTAG\_OPENED

The **XAUSER\_XACT\_MTAG\_OPENED** message indicates that the request to open an **XA Transaction Branch** has completed successfully.

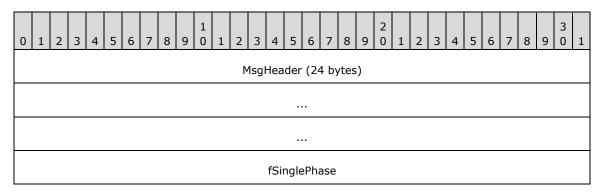
0	1	2	3	4	5	6	7	8	9	1 0	1	2	3	4	5	6	7	8	9	2	1	2	3	4	5	6	7	8	9	3	1
												M	1sgl	Hea	der	(24	4 by	/tes	s)												
													gu	ıidT	x (:	16 b	yte	es)													
															•																

- The dwUserMsgType field MUST be 0x00004013.
- The dwcbVarLenData field MUST be 16.

guidTx (16 bytes): This field MUST contain a GUID that specifies the transaction identifier.

## 2.2.4.5.6 XAUSER\_XACT\_MTAG\_PREPARE

The **XAUSER\_XACT\_MTAG\_PREPARE** message requests an attempt to prepare the **XA Transaction Branch**.



MsgHeader (24 bytes): This field MUST contain a MESSAGE PACKET structure:

- The **dwUserMsgType** field MUST be 0x00004015.
- The dwcbVarLenData field MUST be 4.


**fSinglePhase (4 bytes):** A value that indicates whether the XA Superior Transaction Manager wants to do **Single-Phase Commit**.

It MUST be one of the following values.

Value	Meaning
0x00000000	Single-Phase Commit is not allowed.
0×00000001	Single-Phase Commit is allowed. The <b>transaction</b> manager can do a Single-Phase Commit of the XA Transaction Branch.

## 2.2.4.5.7 XAUSER\_XACT\_MTAG\_PREPARE\_ABORT

The XAUSER\_XACT\_MTAG\_PREPARE\_ABORT message indicates that the **Transaction Manager** is preparing to abort the XA **Transaction Branch**.




...

MsgHeader (24 bytes): This field MUST contain a MESSAGE PACKET structure:

- The **dwUserMsgType** field MUST be 0x00004023.
- The dwcbVarLenData field MUST be 0.

#### 2.2.4.5.8 XAUSER\_XACT\_MTAG\_PREPARE\_SINGLEPHASE\_INDOUBT

The XAUSER\_XACT\_MTAG\_PREPARE\_SINGLEPHASE\_INDOUBT message indicates that an attempt was made to do a Single-Phase Commit, but there was a failure that has prevented the Transaction Manager from determining the outcome of the XA Transaction Branch.




MsgHeader (24 bytes): This field MUST contain a MESSAGE PACKET structure:

- The dwUserMsgType field MUST be 0x00004024.
- The dwcbVarLenData field MUST be 0.

#### 2.2.4.5.9 XAUSER XACT MTAG REQUEST COMPLETED

The **XAUSER\_XACT\_MTAG\_REQUEST\_COMPLETED** message indicates that the previous request was completed successfully.

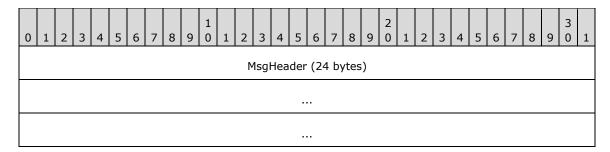


**MsgHeader (24 bytes):** This field MUST contain a <u>MESSAGE\_PACKET</u> structure:

- The dwUserMsgType field MUST be 0x00004017.
- The dwcbVarLenData field MUST be 0.

#### 2.2.4.5.10 XAUSER\_XACT\_MTAG\_REQUEST\_FAILED\_BAD\_PROTOCOL

The **XAUSER\_XACT\_MTAG\_REQUEST\_FAILED\_BAD\_PROTOCOL** message indicates that the previous request failed because of an error in the protocol.



- The dwUserMsgType field MUST be 0x00004018.
- The dwcbVarLenData field MUST be 0.

## 2.2.4.6 CONNTYPE\_XAUSER\_XACT\_BRANCH\_OPEN

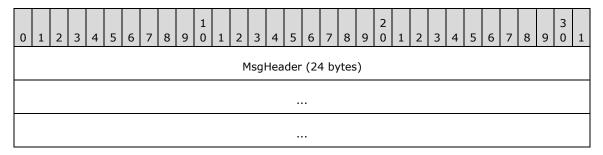
The **CONNTYPE\_XAUSER\_XACT\_BRANCH\_OPEN** connection type is used to open a **tightly-coupled XA Transaction Branch** to exchange transactional information.

The **XAUSER\_XACT\_MTAG\_READONLY** message is sent on this connection type, in addition to the set of message types in section 2.2.4.5.

For more information about this connection type as an initiator and as an acceptor, see section 3.

# 2.2.4.6.1 XAUSER\_XACT\_MTAG\_READONLY

The **XAUSER\_XACT\_MTAG\_READONLY** message indicates that the request to prepare the **XA Transaction Branch** for commitment was successful and no further involvement in the XA
Transaction Branch is required.



MsgHeader (24 bytes): This field MUST contain a MESSAGE PACKET structure:

- The dwUserMsgType field MUST be 0x00004030.
- The dwcbVarLenData field MUST be 0.

## 2.2.4.7 CONNTYPE\_XAUSER\_XACT\_MIGRATE

The **CONNTYPE\_XAUSER\_XACT\_MIGRATE** connection type is used to migrate an **XA Transaction Branch** between threads of control. In addition to the messages defined in this section, **XAUSER XACT MTAG OPEN NOT FOUND (section 2.2.4.5.4)** message is also sent on this connection type.

For more information about this connection type as an initiator and as an acceptor, see section 3.

# 2.2.4.7.1 XAUSER\_XACT\_MTAG\_RESUME

The **XAUSER\_XACT\_MTAG\_RESUME** message resumes an **XA Transaction Branch** on a thread of control.

0	1	2	3	4	5	6	7	8	9	1	1	. 2	3	4		5 6	7	8	9	2 0	1	2	3	4	5	6	7	8	9	3	1
												Ν	1sgl	Неа	de	er (2	4 by	/tes	;)												
	lenXAIdentifier padding																														
								1				Ç	guid	lXal	Rr	n (16	b by	tes	)												
	guidXaRm (16 bytes)																														
												XA	۹Ide	entii	fie	er (14	10 b	yte	:s)	)											
														dw	Pr	roces	sID														
														dw	ıΤΙ	hread	lID														

MsgHeader (24 bytes): This field MUST contain a MESSAGE PACKET structure:

- The **dwUserMsgType** field MUST be 0x00004027.
- The dwcbVarLenData field MUST be 168.

**lenXAIdentifier (1 byte):** An 8-bit unsigned value that MUST contain the length in bytes of the **XAIdentifier** field. The end of this field MUST be padded to the next 4-byte boundary.

**padding (3 bytes):** Padding to the next 4-byte boundary. Each padding byte MUST be set to an implementation-specific value, and MUST be ignored on receipt.

**guidXaRm (16 bytes):** This field MUST contain a GUID that specifies an **XA Superior Transaction Manager Identifier** for the XA Superior Transaction Manager.

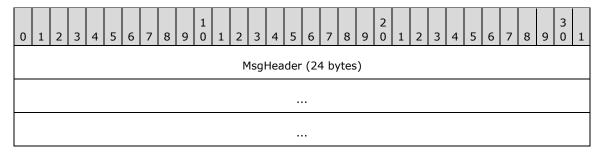
**XAIdentifier (140 bytes):** This field MUST contain an <u>XA XID</u> structure that specifies an **XA Transaction Branch Identifier.** 

**dwProcessID (4 bytes):** A 32-bit unsigned integer that MUST specify the process identifier of the process that is sending the message and MUST be ignored on receipt.

**dwThreadID (4 bytes):** A 32-bit unsigned integer that MUST specify the thread identifier of the thread of control that is sending the message and MUST be ignored on receipt.

## 2.2.4.7.2 XAUSER\_XACT\_MTAG\_RESUME\_DONE

The **XAUSER\_XACT\_MTAG\_RESUME\_DONE** message indicates that the **XA Transaction Branch** was successfully resumed.



MsgHeader (24 bytes): This field MUST contain a MESSAGE PACKET structure:

- The dwUserMsgType field MUST be 0x00004028.
- The dwcbVarLenData field MUST be 0.

# 2.2.4.7.3 XAUSER\_XACT\_MTAG\_SUSPEND\_WITH\_MIGRATE

The XAUSER\_XACT\_MTAG\_SUSPEND\_WITH\_MIGRATE message suspends an XA Transaction Branch on a thread of control for migration.

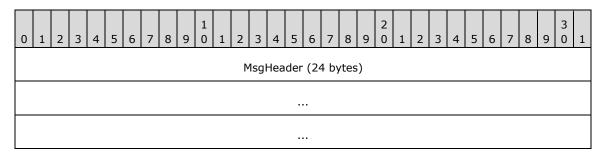
0	1	2	3	4	5	6	7	8	9	1 0	1	2	3	4	5	6	7	8		2	1	2	3	4	5	6	7	8	9	3	1
												<b>M</b>	1sgl	Hea	dei	r (24	4 by	/tes	)												
	lenXAIdentifier padding																														
	guidXaRm (16 bytes)																														
												XA	٩Ide	enti	fier	(14	10 b	yte	s)												
														dw	Pro	ces	sID														
														dw	/Th	read	IID														

MsgHeader (24 bytes): This field MUST contain a MESSAGE PACKET structure:

- The **dwUserMsgType** field MUST be 0x00004025.
- The dwcbVarLenData field MUST be 168.
- **lenXAIdentifier (1 byte):** An 8-bit unsigned value that MUST contain the length in bytes of the **XAIdentifier** field. The end of this field MUST be padded to the next 4-byte boundary.
- **padding (3 bytes):** Padding to the next 4-byte boundary. Each padding byte MUST be set to an implementation-specific value and MUST be ignored on receipt.
- guidXaRm (16 bytes): This field MUST contain a GUID that specifies an XA Superior Transaction Manager Identifier.
- **XAIdentifier (140 bytes):** This field MUST contain an <u>XA XID</u> structure that specifies an **XA Transaction Branch Identifier**.
- **dwProcessID (4 bytes):** A 32-bit unsigned integer that MUST specify the process identifier of the process that sends the message and MUST be ignored on receipt.
- **dwThreadID (4 bytes):** A 32-bit unsigned integer that MUST specify the thread identifier of the thread of control that sends the message and MUST be ignored on receipt.

# 2.2.4.7.4 XAUSER\_XACT\_MTAG\_SUSPEND\_WITH\_MIGRATE\_DONE

The XAUSER\_XACT\_MTAG\_SUSPEND\_WITH\_MIGRATE\_DONE message indicates that the XA Transaction Branch was successfully suspended for migration.

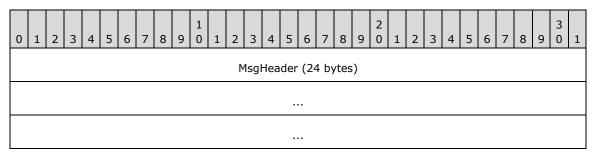


MsgHeader (24 bytes): This field MUST contain a MESSAGE PACKET structure:

- The dwUserMsgType field MUST be 0x00004026.
- The dwcbVarLenData field MUST be 0.

# 2.2.4.7.5 XAUSER\_XACT\_MTAG\_TRANSACTION\_NOT\_SUSPENDED

The **XAUSER\_XACT\_MTAG\_TRANSACTION\_NOT\_SUSPENDED** message indicates that the requested **XA Transaction Branch** is not currently suspended.



MsgHeader (24 bytes): This field MUST contain a MESSAGE PACKET structure:

- The **dwUserMsgType** field MUST be 0x00004029.
- The dwcbVarLenData field MUST be 0.

#### 2.2.4.8 CONNTYPE\_XAUSER\_XACT\_MIGRATE2

The **CONNTYPE\_XAUSER\_XACT\_MIGRATE2** connection type is used to migrate an **XA Transaction Branch** between threads of control.

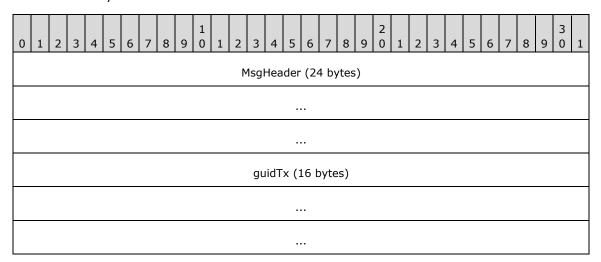
This connection type supersedes **CONNTYPE\_XAUSER\_XACT\_MIGRATE** connection type.

For more information about this connection type as an initiator and as an acceptor, see section 3.

The same set of message types in section <u>2.2.4.7</u> are sent on this connection type. The syntax of **XAUSER\_XACT\_MTAG\_RESUME\_DONE** message is different to support cross-processes migration, as specified in section <u>2.2.4.8.1</u>.

## 2.2.4.8.1 XAUSER\_XACT\_MTAG\_RESUME\_DONE

The **XAUSER\_XACT\_MTAG\_RESUME\_DONE** message indicates that the **XA Transaction Branch** was successfully resumed.



MsgHeader (24 bytes): This field MUST contain a MESSAGE PACKET structure:

- The dwUserMsgType field MUST be 0x00004028.
- The dwcbVarLenData field MUST be 16.

guidTx (16 bytes): This field MUST contain a GUID that specifies the transaction identifier.

#### 3 Protocol Details

The following sections specify details of the MSDTC Connection Manager: OleTx XA Protocol, including abstract data models, interface method syntax, and message processing rules.

#### 3.1 Common Details

This section defines common details for the **transaction participants**, as specified in sections <u>3.2</u> through <u>3.5</u>. Each participant MUST conform to the details as specified in this section.

#### 3.1.1 Abstract Data Model

This section describes a conceptual model of possible data organization that an implementation maintains to participate in this protocol. The described organization is provided to facilitate the explanation of how the protocol behaves. This document does not mandate that implementations adhere to this model as long as their external behavior is consistent with the behavior that is described in this document.

Note that the abstract data model can be implemented in a variety of ways. This protocol does not prescribe or advocate any specific implementation technique.

A participant MUST maintain all the data elements as specified in [MS-CMP] section 3.1.1.

Participants MUST use [MS-CMP] connections as a transport protocol for sending messages. Section 2.1 defines the mechanisms by which this protocol initializes and makes use of the [MS-CMP].

A participant MUST extend the definition of a connection object, as specified in [MS-CMP], section 3.1.1.1, to include the following data elements:

• **State:** A state enumeration that represents the current state of the connection.

A **State** enumeration MUST contain a set of values that represent specific states in a logical state machine. For a **connection** type, these values represent the different states to which the connection's logical state machine is set during the lifetime of the connection.

When a participant initiates or accepts a connection, the **State** field of the connection MUST be set initially to the Idle state. When the participant acting as an initiator signals the **Disconnect Connection** event the connection state MUST be set to Ended. When a participant is acting as an acceptor, the connection state is set to Ended as part of the **Connection Disconnected** event processing as specified in section 3.1.8.2.

A participant MUST support both initiating and accepting multiple concurrent connections of any type inside the same [MS-DTCO] session or different [MS-DTCO] sessions, as specified in [MS-CMPO]. Consequently, a participant MUST support the existence of multiple instances of a single connection of the same type. A participant MUST also support initiating multiple concurrent sessions to a number of different endpoints.

A participant MUST maintain the following data elements:

 XA Transaction Manager GUID: A GUID used to uniquely identify an XA Transaction Manager. This value must be maintained through failure and recovery.

#### **3.1.2 Timers**

None.

#### 3.1.3 Initialization

Initialization occurs as specified in [MS-DTCO] section 3.1.3.

The **XA Transaction Manager GUID** MUST be set to a value that is obtained from an implementation-specific source.

#### 3.1.4 Protocol Versioning Details

The versioning details of the OleTx Transports Protocol messages are specified in [MS-DTCO] section 3.1.4.

## 3.1.5 Higher-Layer Triggered Events

None.

## 3.1.6 Processing Events and Sequencing Rules

As specified in [MS-DTCO] section 3.1.6.

#### 3.1.7 Timer Events

None.

#### 3.1.8 Other Local Events

#### 3.1.8.1 Disconnect Connection

The **Disconnect Connection** event MUST be signaled with the following argument:

A Connection object.

Set the connection state to Ended and continue processing as specified in [MS-DTCO] section 3.1.8.2.

#### 3.1.8.2 Connection Disconnected

The Connection Disconnected event MUST be signaled with the following argument:

A Connection object.

This event for all connection types specified in section <u>3</u> MUST be processed as specified in <u>[MS-DTCO]</u> section <u>3.1.8.3</u>. If there are extra processing steps necessary for a specific connection type, they are called out in the relevant section.

#### 3.2 XA Subordinate Transaction Manager Facet Details

#### 3.2.1 Abstract Data Model

This section describes a conceptual model of possible data organization that an implementation maintains to participate in this protocol. The described organization is provided to facilitate the explanation of how the protocol behaves. This document does not mandate the implementations adhere to this model as long as their external behavior is consistent with the behavior that is described in this document.

Note that the abstract data model can be implemented in a variety of ways. This protocol does not prescribe or advocate any specific implementation technique.

The XA Subordinate Transaction Manager Facet MUST maintain all the data elements that are specified in section 3.1.1.

The XA Subordinate Transaction Manager Facet MUST also maintain the following data elements:

- Wait For All XA Branch Prepares: A flag that indicates whether the primary branch of a set of tightly coupled XA Transaction Branches will wait for all branches to receive Prepare requests before initiating Two-Phase Commit processing.
- XA Superior Table: A table of XA Superior Objects keyed by Resource Manager Recovery GUID.
- XA Superior Object: This object represents an XA Superior Transaction Manager associated with a Resource Manager Recovery GUID. An XA Superior Object MUST contain the following elements:
  - Open Count: Specifies how many times xa\_open function has been called.
  - XA Superior Enlistment Table: A table of XA Superior Enlistment Objects keyed by XID.
     This table is used to track XA Transactions associated with the Resource Manager Recovery GUID.
  - Current Recovery XID: Specifies the current XID to be recovered.
- XA Superior Enlistment Object: Specifies an XA Superior Enlistment, which associates the Primary Branch of an XA Transaction with a transaction Object. This extends the Enlistment Object defined in [MS-DTCO]. An XA Superior Enlistment Object MUST contain the following elements:
  - **Coupling:** Indicates the type of coupling between the XA Transaction Branches. This field MUST be set to one of the following values:
    - Tight: Indicates that different XIDs with the same XA Global Transaction Identifier will be associated with a single Ole Transaction. Also, different XIDs that have different XA Global Transaction Identifiers will be associated with their own, different Ole Transactions.
    - **Loose:** Indicates that different XIDs will be associated with their own, different Ole Transactions.
  - Resource Manager Recovery GUID: Associates an Enlistment with XA Superior Transaction Manager.
  - XID: Specifies the XID associated with the XA Superior Enlistment Object.
  - **State:** Specifies the current state of the **Enlistment**. This field MUST contain one of the following values:
    - Init: XA Superior Enlistment Object is not enlisted in a transaction (4) Object.
    - Active: XA Superior Enlistment Object is enlisted in a Transaction Object.
    - Migrate: XA Superior Enlistment Object has been suspended and MUST be resumed before it can begin Two-Phase Commit processing.
    - Preparing: XA Superior Enlistment Object is awaiting a response to its Prepare request to the associated Transaction Object.

- Preparing Single Phase: XA Superior Enlistment Object is awaiting a response to its single-phase commit to the associated Transaction Object.
- Prepared: State field of the Transaction Object associated with the XA Superior Enlistment Object is set to Prepared.
- In Doubt: State field of the Transaction Object associated with the XA Superior Enlistment Object is set to In Doubt.
- Aborting: XA Superior Enlistment Object is awaiting a response to its abort request to the associated Transaction Object.
- Aborted: State field of the Transaction Object associated with the XA Superior Enlistment Object is set to Aborted.
- Committing: XA Superior Enlistment Object is awaiting a response to its commit request to the associated Transaction Object.
- Committed: State field of the Transaction Object associated with the XA Superior Enlistment Object is set to Committed.
- **Current Request CMP Connection:** Specifies the CMP Connection associated with the XA Superior Transaction Manager request being processed.
- Child Branch table: A table of XA Superior Child Branch Enlistment Objects keyed by XID.
- Name: The XA Global Transaction Identifier portion of the data field of the XID structure associated with the XA Superior Enlistment Object, formatted as a string.
- **Identifier:** The bqual portion of the data field of the **XID** associated with the **XA Superior Enlistment Object**, formatted as a string.
- Transaction: A reference to the Transaction Object associated with the XA Superior Enlistment Object. The Transaction Object is defined in [MS-DTCO] sections 3.1.1 and 3.2.1.
- XA Superior Child Branch Enlistment Object: Specifies an XA Enlistment, which associates the Child Branch of an XA Transaction with the Primary Branch. This Object MUST contain the following elements:
  - XID: Specifies the XID associated with the XA Superior Enlistment Object.
  - **State:** Specifies the current state of the Enlistment. This field MUST contain one of the following values:
    - Init: This is the initial state.
    - Active: The request received from the XA Superior Transaction Manager is being processed.
    - Child Branch: The request to suspend a transaction has been processed.
    - **Complete:** This is the final state.
  - Parent XA Superior Enlistment Object: Specifies the XA Superior Enlistment Object associated with the Parent Branch.
  - **Current Request CMP Connection:** Specifies the CMP Connection associated with the XA Superior Transaction Manager request being processed.

- XA Superior Enlistment CMP Connection: CMP Connection associated with <u>CONNTYPE XAUSER XACT START, CONNTYPE XAUSER XACT OPEN,</u> <u>CONNTYPE XAUSER XACT MIGRATE, CONNTYPE XAUSER XACT BRANCH START,</u> <u>CONNTYPE XAUSER XACT BRANCH OPEN,</u> and <u>CONNTYPE XAUSER XACT MIGRATE2</u> acceptors. The definition of an <u>[MS-CMP]</u> connection Object is extended to include the following elements:
  - State: A state enumeration that represents the current state of the connection.
  - Reference to XA Superior Enlistment Object or XA Superior Child Branch Enlistment
     Object.
- XA Superior CMP Connection: CMP Connection associated with <u>CONNTYPE XAUSER CONTROL</u> acceptor. The definition of an [MS-CMP] connection Object is extended to include the following elements:
  - **State:** A state enumeration that represents the current state of the connection.
  - Reference to XA Superior Object.

## 3.2.1.1 Versioning

The <u>XA Subordinate Transaction Manager Facet</u> MUST maintain the data that pertains to the branching functionality only on versions where the connection types **CONNTYPE\_XAUSER\_XACT\_BRANCH\_START** and **CONNTYPE\_XAUSER\_XACT\_BRANCH\_OPEN** are supported as specified in section 2.2.4.1. The following data elements, as specified in 3.2.1, are

- Wait For All XA Branch Prepares flag
- XA Superior Enlistment Object
  - Coupling

affected:

Child Branch Table

The XA Subordinate Transaction Manager Facet MUST maintain the data that pertains to the migrate functionality only on versions where the connection type **CONNTYPE\_XAUSER\_XACT\_MIGRATE** or **CONNTYPE\_XAUSER\_XACT\_MIGRATE2** is supported, as specified in section 2.2.4.1. The following data elements, as specified in section 3.2.1, are affected:

- XA Superior Enlistment Object
  - State
    - Migrate
- XA Child Branch Enlistment Object
  - State
    - Migrate

## 3.2.1.2 CONNTYPE\_XAUSER\_CONTROL Acceptor States

The XA Subordinate Transaction Manager Facet MUST act as an acceptor for the **CONNTYPE\_XAUSER\_CONTROL** connection type. In this role, the XA Subordinate Transaction Manager Facet MUST provide support for the following states:

Idle

- Processing Create Request
- Active
- Ended

# 3.2.1.2.1 Idle

This is the initial state. The following event is processed in this state:

Receiving an XAUSER CONTROL MTAG CREATE Message

## 3.2.1.2.2 Processing Create Request

This is a transient state that is assumed during the synchronous processing of the XAUSER CONTROL MTAG CREATE request. No events are processed in this state.

## 3.2.1.2.3 Active

The following events are processed in this state:

- Receiving an XAUSER CONTROL MTAG RECOVER Message
- Connection Disconnected (section <u>3.2.5.1.3</u>)

#### 3.2.1.2.4 Ended

This is the final state.

## 3.2.1.2.5 State Diagram

The following figure shows the relationship between the <u>CONNTYPE XAUSER CONTROL</u> acceptor states.

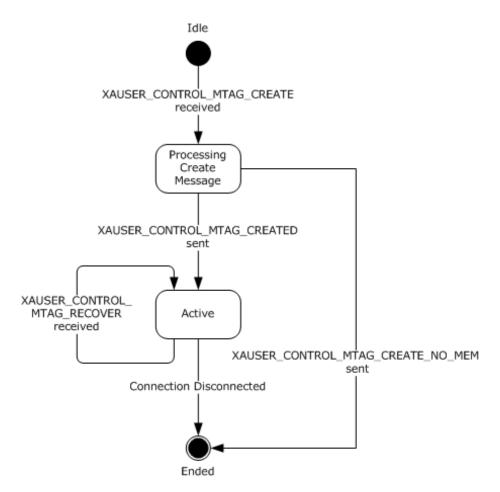


Figure 12: CONNTYPE\_XAUSER\_CONTROL acceptor states

## 3.2.1.3 CONNTYPE\_XAUSER\_XACT\_START Acceptor States

The XA Subordinate Transaction Manager Facet MUST act as an acceptor for the CONNTYPE XAUSER XACT START connection type. In this role, the XA Subordinate Transaction Manager Facet MUST provide support for the following states:

- Idle
- Processing Start Request
- Active
- Ended

### 3.2.1.3.1 Idle

This is the initial state. The following event is processed in this state:

Receiving an XAUSER XACT MTAG START Message

## 3.2.1.3.2 Processing Start Request

This is a transient state that is assumed during the synchronous processing of the XAUSER XACT MTAG START (section 2.2.4.3.1) request.

The following events are processed in this state:

- Create Superior Enlistment Success (section 3.2.7.2).
- Create Superior Enlistment Failure (section 3.2.7.3).

#### 3.2.1.3.3 Active

The following event is processed in this state:

Connection Disconnected (section 3.2.5.2.2)

#### 3.2.1.3.4 Ended

This is the final state.

## 3.2.1.3.5 State Diagram

The following figure shows the relationship between the <u>CONNTYPE\_XAUSER\_XACT\_START</u> acceptor states.

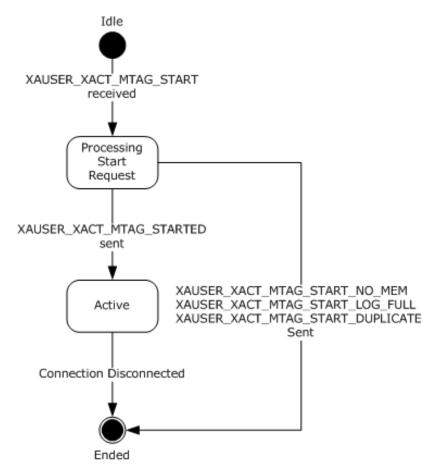


Figure 13: CONNTYPE\_XAUSER\_XACT\_START acceptor states

## 3.2.1.4 CONNTYPE\_XAUSER\_XACT\_OPEN Acceptor States

The <u>XA Subordinate Transaction Manager Facet</u> MUST act as an acceptor for the <u>CONNTYPE XAUSER XACT OPEN</u> connection type. In this role, the XA Subordinate Transaction Manager Facet MUST provide support for the following states:

- Idle
- Active
- Ended

#### 3.2.1.4.1 Idle

This is the initial state. The following event is processed in this state:

Receiving an XAUSER XACT MTAG OPEN Message

### 3.2.1.4.2 Processing Open Request

This is a transient state that is assumed during the synchronous processing of the <u>XAUSER\_XACT\_MTAG\_OPEN</u> request. No non-local events are processed in this state.

#### 3.2.1.4.3 Active

The following events are processed in this state:

- Receiving an XAUSER\_XACT\_MTAG\_PREPARE Message (section 3.2.5.3.2)
- Receiving an XAUSER\_XACT\_MTAG\_ABORT Message (section <u>3.2.5.3.4</u>)
- Receiving a XAUSER\_XACT\_MTAG\_COMMIT Message (section <u>3.2.5.3.3</u>)
- Connection Disconnected (section <u>3.2.5.3.5</u>)

### 3.2.1.4.4 Ended

This is the final state.

## 3.2.1.4.5 State Diagram

The following figure shows the relationship between the <u>CONNTYPE\_XAUSER\_XACT\_OPEN</u> acceptor states.

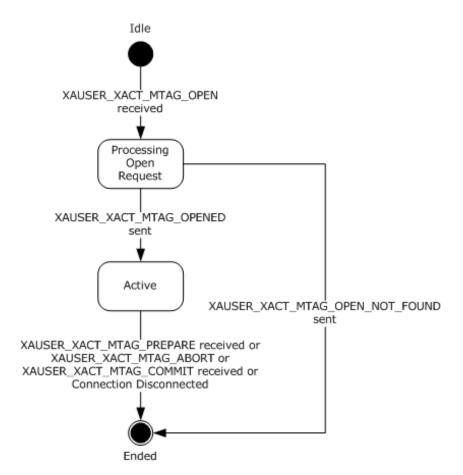


Figure 14: CONNTYPE\_XAUSER\_XACT\_OPEN acceptor states

#### 3.2.1.5 CONNTYPE\_XAUSER\_XACT\_MIGRATE Acceptor States

The <u>XA Subordinate Transaction Manager Facet</u> MUST act as an acceptor for the <u>CONNTYPE XAUSER XACT MIGRATE</u> connection type. In this role, the XA Subordinate Transaction Manager Facet MUST provide support for the following states:

- Idle
- Processing Migrate Request
- Ended

#### 3.2.1.5.1 Idle

This is the initial state. The following events are processed in this state:

- Receiving an XAUSER XACT MTAG SUSPEND WITH MIGRATE Message
- Receiving an XAUSER XACT MTAG RESUME Message

## 3.2.1.5.2 Processing Migrate Request

This is a transient state that is assumed during the synchronous processing of the <a href="XAUSER XACT MTAG SUSPEND WITH MIGRATE">XAUSER XACT MTAG RESUME</a> request. No events are processed in this state.

#### 3.2.1.5.3 Ended

This is the final state.

## 3.2.1.5.4 State Diagram

The following figure shows the relationship between the <u>CONNTYPE XAUSER XACT MIGRATE</u> acceptor states.

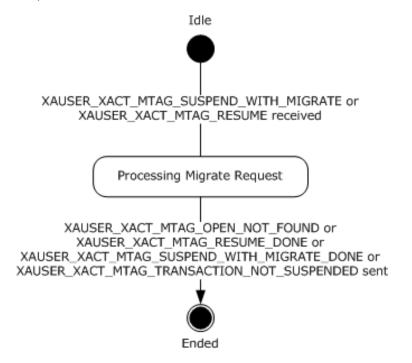


Figure 15: CONNTYPE\_XAUSER\_XACT\_MIGRATE acceptor states

## 3.2.1.6 CONNTYPE\_XAUSER\_XACT\_BRANCH\_START Acceptor States

The <u>XA Subordinate Transaction Manager Facet</u> MUST act as an acceptor for the <u>CONNTYPE XAUSER XACT BRANCH START</u> connection type. In this role, the XA Subordinate Transaction Manager Facet MUST provide support for the following states:

- Idle
- Active
- Ended

#### 3.2.1.6.1 Idle

This is the initial state. The following events are processed in this state:

Receiving an XAUSER XACT MTAG START Message.

### 3.2.1.6.2 Processing Start Request

This is a transient state that is assumed during the synchronous processing of the <u>XAUSER\_XACT\_MTAG\_START</u> (section 2.2.4.3.1) request.

The following events are processed in this state:

- Create Superior Enlistment Success (section <u>3.2.7.2</u>).
- Create Superior Enlistment Failure (section 3.2.7.3).

#### 3.2.1.6.3 Active

The following event is processed in this state:

Connection Disconnected (section 3.2.5.5.2)

#### 3.2.1.6.4 Ended

This is the final state.

## 3.2.1.6.5 State Diagram

The following figure shows the relationship between the  $\underline{\text{CONNTYPE}}$  XAUSER XACT BRANCH START acceptor states.

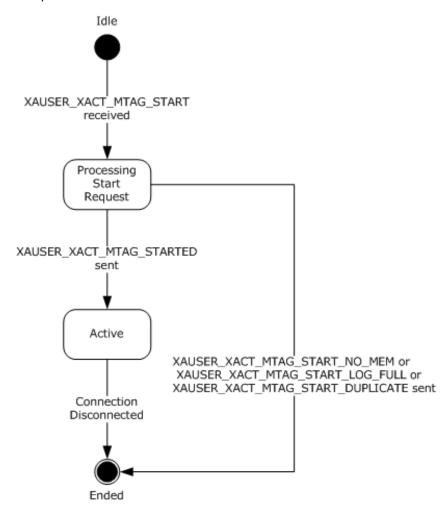


Figure 16: CONNTYPE\_XAUSER\_XACT\_BRANCH\_START acceptor states

## 3.2.1.7 CONNTYPE\_XAUSER\_XACT\_BRANCH\_OPEN Acceptor States

The <u>XA Subordinate Transaction Manager Facet</u> MUST act as an acceptor for the <u>CONNTYPE XAUSER XACT BRANCH OPEN</u> connection type. In this role, the XA Subordinate Transaction Manager Facet MUST provide support for the following states:

- Idle
- Active
- Ended

#### 3.2.1.7.1 Idle

This is the initial state. The following event is processed in this state:

Receiving an XAUSER XACT MTAG OPEN Message

### 3.2.1.7.2 Processing Open Request

This is a transient state that is assumed during the synchronous processing of the XAUSER XACT MTAG OPEN request. No events are processed in this state.

#### 3.2.1.7.3 Active

The following events are processed in this state:

- Receiving an XAUSER\_XACT\_MTAG\_PREPARE Message (section <u>3.2.5.6.2</u>)
- Receiving an XAUSER\_XACT\_MTAG\_ABORT Message (section <u>3.2.5.6.4</u>)
- Receiving an XAUSER\_XACT\_MTAG\_COMMIT Message (section <u>3.2.5.6.3</u>)
- Connection Disconnected (section <u>3.2.5.6.5</u>)

## 3.2.1.7.4 Ended

This is the final state.

## 3.2.1.7.5 State Diagram

The following figure shows the relationship between the <u>CONNTYPE XAUSER XACT BRANCH OPEN</u> acceptor states.

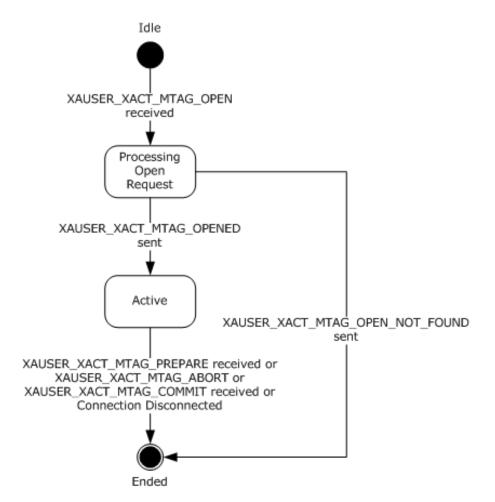


Figure 17: CONNTYPE\_ XAUSER\_XACT\_BRANCH\_OPEN acceptor states

## 3.2.1.8 CONNTYPE\_XAUSER\_XACT\_MIGRATE2 Acceptor States

The <u>XA Subordinate Transaction Manager Facet</u> MUST act as an acceptor for the <u>CONNTYPE</u> <u>XAUSER\_XACT\_MIGRATE2</u> connection type. In this role, the XA Subordinate Transaction Manager Facet MUST provide support for the following states:

- Idle
- Processing Migrate2 Request
- Ended

# 3.2.1.8.1 Idle

This is the initial state. The following events are processed in this state:

- Receiving an XAUSER\_XACT\_MTAG\_SUSPEND\_WITH\_MIGRATE Message
- Receiving an XAUSER\_XACT\_MTAG\_RESUME Message

## 3.2.1.8.2 Processing Migrate 2 Request

This is a transient state that is assumed during the synchronous processing of the <a href="XAUSER XACT MTAG SUSPEND WITH MIGRATE">XAUSER XACT MTAG RESUME</a> request. No events are processed in this state.

## 3.2.1.8.3 Ended

This is the final state.

### 3.2.1.8.4 State Diagram

The following figure shows the relationship between the <u>CONNTYPE\_XAUSER\_XACT\_MIGRATE2</u> acceptor states.

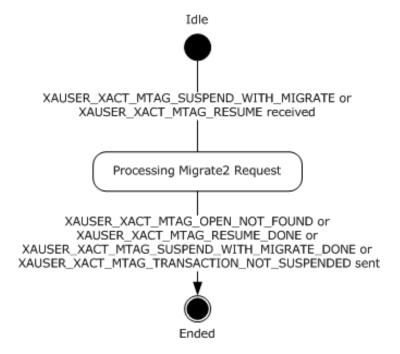


Figure 18: CONNTYPE\_XAUSER\_XACT\_MIGRATE2 acceptor states

## 3.2.1.9 XA Superior Enlistment State Diagram

The following figure shows the relationship between the XA Superior Enlistment states.

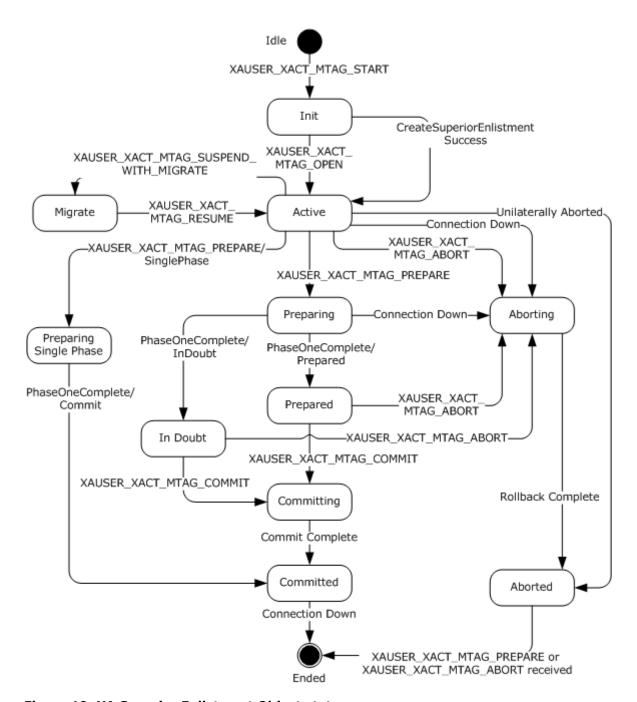


Figure 19: XA Superior Enlistment Object states

#### **3.2.2 Timers**

None.

### 3.2.3 Initialization

When the XA Subordinate Transaction Manager Facet is initialized:

• The Wait For All XA Branch Prepares flag is set to an implementation-specific value.

- The XA Subordinate Transaction Manager Facet MUST examine the Allow XA flag on the Core Transaction Manager Facet specified in [MS-DTCO] section 3.2.1 and, if it is not set, perform the following:
  - For all of the connection types listed in section 3.2, the XA Subordinate Transaction Manager Facet MUST refuse to accept incoming connections from remote machines as specified in <a href="MS-CMP">[MS-CMP]</a> section 3.1.5.5 with the rejection **Reason** set to 0x80070005.

### 3.2.4 Higher-Layer Triggered Events

None.

### 3.2.5 Processing Events and Sequencing Rules

## 3.2.5.1 CONNTYPE\_XAUSER\_CONTROL as Acceptor

This is an XA Superior CMP Connection.

For all messages received in this <u>Connection Type</u>, the <u>XA Subordinate Transaction Manager Facet</u> MUST process the message as specified in section <u>3.1</u>. The XA Subordinate Transaction Manager Facet MUST also follow the processing rules specified in the following sections.

## 3.2.5.1.1 Receiving an XAUSER\_CONTROL\_MTAG\_CREATE Message

When the <u>XA Subordinate Transaction Manager Facet</u> receives an **XAUSER CONTROL MTAG CREATE** message, it MUST perform the following actions:

- If the connection state is Idle:
  - Set the connection state to Processing Create Message.
  - Attempt to find the XA Superior Object in the XA Superior Table keyed by the guidXaRm field of the message.
  - If an Object is found:
    - Increment the Open Count field of the found XA Superior Object.
    - Send an XAUSER CONTROL MTAG CREATED message using the connection.
    - Set the connection state to Active.
    - Set the XA Superior Object referenced by the XA Superior CMP Connection to the found XA Superior Object.
  - Otherwise:
    - Attempt to create a new XA Superior Object with the following values:
      - Set the Open Count field to 1.
    - If the creation of the new XA Superior Object fails:
      - Send a XAUSER CONTROL MTAG CREATE NO MEM message using the connection.
      - Set the connection state to Ended.
    - Otherwise:

- Add the new XA Superior Object to the XA Superior Table referenced by the XA Subordinate Transaction Manager Facet with the guidXaRm field of the message as its key.
- Send an XAUSER\_CONTROL\_MTAG\_CREATED message using the receiving connection.
- Set the connection state to Active.
- Set the XA Superior Object referenced by the XA Superior CMP Connection to the newly created XA Superior Object.
- Otherwise, the message MUST be processed as an invalid message as specified in section 3.1.6.

## 3.2.5.1.2 Receiving an XAUSER\_CONTROL\_MTAG\_RECOVER Message

When the XA Subordinate Transaction Manager Facet receives an XAUSER CONTROL MTAG RECOVER message, it MUST perform the following actions:

- If the connection state is Active, SHOULD check the following conditions: <6>
  - The totalUOWsRequested field of the message is less than or equal to an implementationspecific value and greater than 0x00000000.
  - If the conditions are not met:
    - Stop processing the message. The connection stays in the Active state.
  - Otherwise:
    - totalUOWsRequested SHOULD be set to the minimum between an implementationspecific value and totalUOWsRequested.
    - Attempt to create a new <u>XAUSER CONTROL MTAG RECOVER REPLY</u> message:
      - The **ultotalUOWs** field is set to 0.
      - The Uow\_Recs field is set to an array of (totalUOWsRequested + 5) uninitialized
         XA UOW elements.
    - If failed:
      - Send a <u>XAUSER CONTROL MTAG RECOVER NO MEM</u> message using the receiving connection.
    - Otherwise:
      - If RequestFlags field of the message is set to XARECOVER\_START\_SCAN:
        - Set the Current Recovery XID field of the XA Superior Object referenced by the receiving connection to a null XID value as defined in [XOPEN-DTP] section 4.2.
      - If the Current Recovery XID field of the XA Superior Object referenced by the receiving connection is set to a null XID value and XA Superior table is not empty:
        - Set the Current Recovery XID field of the XA Superior Object referenced by the receiving connection to the XID field of the first XA Superior Enlistment Object in the XA Superior Enlistment Table referenced by the XA Superior Object referenced by the receiving connection.

- Perform the following steps until one of the following conditions is TRUE:
  - The Current Recovery XID field of the XA Superior Object referenced by the receiving connection is set to a null XID value.
  - The ultotalUOWs field of the XAUSER\_CONTROL\_MTAG\_RECOVER\_REPLY message is equal to totalUOWsRequested field of the XAUSER\_CONTROL\_MTAG\_RECOVER message.
  - SHOULD
     attempt to find an XA Superior Enlistment Object in the XA Superior Enlistment Table of the XA Superior Object referenced by the receiving connection which meets both of the following conditions:
    - The XID field is set to the Current Recovery XID field of the XA Superior Object referenced by the receiving connection.
    - The State field is set to either Prepared or In Doubt.
  - If one of the conditions is met:
    - Set the lenXAIdentifier field of the XA\_UOW structure referenced by the element at the ultotalUOWs index in the Uow\_Recs field of the XAUSER\_CONTROL\_MTAG\_RECOVER\_REPLY message to the size of an XA\_XID structure (section 2.2.1.3).
    - Set the XAIdentifier field of the XA\_UOW structure referenced by the element at the ultotalUOWs index in the Uow\_Recs field of the XAUSER\_CONTROL\_MTAG\_RECOVER\_REPLY message to the Current Recovery XID field of the XA Superior Object referenced by the receiving connection.
    - Increment the ultotalUOWs field of the XAUSER\_CONTROL\_MTAG\_RECOVER\_REPLY message.
  - If the Current Recovery XID field of the XA Superior Object is not the last XID in the XA Superior Enlistment Table referenced by the XA Superior Object:
    - Set the Current Recovery XID field of the XA Superior Object referenced by the receiving connection to the XID field of the next XA Superior Enlistment Object in the XA Superior Enlistment Table referenced by the XA Superior Object.
  - Otherwise:
    - Set the Current Recovery XID field of the XA Superior Object to a null XID value.
- Test the following conditions:
  - The Current Recovery XID field of the XA Superior Object is set to a null XID value.
  - The RequestFlags field of the message is set to XARECOVER\_END\_SCAN.
- If one of the conditions is met:
  - Set the ReplyFlags field of the XAUSER\_CONTROL\_MTAG\_RECOVER\_REPLY message to XARECOVER\_END\_OF\_RECS.
- Otherwise:

- Set the ReplyFlags field of the XAUSER\_CONTROL\_MTAG\_RECOVER\_REPLY message to XARECOVER\_MORE\_TO\_COME.
- Send the XAUSER\_CONTROL\_MTAG\_RECOVER\_REPLY message using the receiving connection.
- Otherwise, the message MUST be processed as an invalid message as specified in section 3.1.6.

#### 3.2.5.1.3 Connection Disconnected

When a <u>CONNTYPE XAUSER CONTROL</u> connection is disconnected, the <u>XA Subordinate Transaction</u> Manager Facet MUST perform the following actions:

- If XA Superior Object reference is set:
  - Decrement the Open Count field of the XA Superior Object referenced by the connection.
  - If **Open Count** field of the **XA Superior Object** is set to 0 perform the following actions:
    - Remove XA Superior Object from XA Superior table.
    - For each XA Superior Enlistment Object in the XA Superior Enlistment Table of the XA Superior Object, if the State field is set to Active:
      - Signal the Begin Rollback event (<u>IMS-DTCO</u>] section 3.2.7.6) on the Core Transaction Manager Facet with the following argument:
        - The Transaction Object referenced by the XA Superior Enlistment Object.
    - Delete the XA Superior Object.

### 3.2.5.2 CONNTYPE\_XAUSER\_XACT\_START as Acceptor

This is an XA Superior Enlistment CMP Connection.

For all messages received in this <u>Connection Type</u>, the <u>XA Subordinate Transaction Manager Facet</u> MUST process the message as specified in the section <u>3.1</u>. The XA Subordinate Transaction Manager Facet MUST also follow the processing rules specified in the following sections.

### 3.2.5.2.1 Receiving an XAUSER\_XACT\_MTAG\_START Message

When the XA Subordinate Transaction Manager Facet receives an XAUSER XACT MTAG START message, it MUST perform the following actions:

- If the **State** field of the receiving XA Superior Enlistment CMP Connection is set to Idle:
  - Set the state of the connection to <u>Processing Start Request</u>.
  - If the transaction manager does not have sufficient memory available to process the message, it MUST perform the following actions:
    - Send an XAUSER\_XACT\_MTAG\_START\_NO\_MEM message (section 2.2.4.3.4).
    - Set the connection state to Ended.
    - Processing for this event is complete.
  - Otherwise:
    - Attempt to find the XA Superior Object in the XA Superior Table keyed by the guidXaRm field of the message.

- If an Object is found:
  - Use this as the **XA Superior Object** in the remainder of the processing of this event.
- Otherwise:
  - Attempt to create a new XA Superior Object.
  - If the creation of the new **XA Superior Object** fails:
    - Send an XAUSER\_XACT\_MTAG\_START\_NO\_MEM message using the connection.
    - Set the connection state to Ended.
    - Processing for this event is complete.
  - Otherwise:
    - Set the Open Count field of the new XA Superior Object to 1.
    - Add the new XA Superior Object to the XA Superior Table referenced by the XA Subordinate Transaction Manager Facet with the guidXaRm field of the message as its key.
    - Use this as the XA Superior Object in the remainder of the processing of this event.
- Attempt to create a new XA Superior Enlistment Object with the following values:
  - The Coupling field is set to Loose.
  - The Resource Manager Recovery GUID field is set to guidXaRm field of the message.
  - The **XID** field is set to the value of the **XAIdentifier** field of the <u>XA UOW</u> structure (section 2.2.1.4) contained within the **XAUow** field of the message.
  - The **State** field is set to Init.
  - The Current Request CMP connection field is set to the receiving connection.
- If failed:
  - Send an XAUSER\_XACT\_MTAG\_START\_NO\_MEM message using the connection.
  - Set the connection state to Ended.
- Otherwise:
  - Create a new GUID as specified in [RFC4122].
  - Attempt to create new transaction with the following settings:
    - The Isolation Level field is set to the isoLevel field of the message or 0.
    - The **Timeout** field is set to the **Timeout** field of the message or 0.
    - The Description field is set to the szDesc of the message or "".
    - The **Isolation Flags** field is set to **isoFlags** field of the message or 0.

- The Transaction Object.Identifier field is set to the GUID created in the previous step.
- If failed:
  - Send an XAUSER\_XACT\_MTAG\_START\_NO\_MEM message using the connection.
  - Set the connection state to Ended.
- Otherwise:
  - Attempt to find an XA Superior Enlistment Object in the XA Superior Enlistment Table referenced by the XA Superior Object that meets both of the following conditions:
    - The XID field is set to the value of the XAIdentifier field of the XA\_UOW structure contained within the XAUow field of the message.
    - The **Coupling** field is set to **Loose**.
  - If found:
    - Send an XAUSER XACT MTAG START DUPLICATE message using the connection.
    - Set the connection state to Ended.
  - Otherwise:
    - Set the Transaction field of the XA Superior Enlistment Object to the newly-created transaction.
    - Signal the Create Superior Enlistment event on the Core Transaction Manager Facet with the following argument:
      - The XA Superior Enlistment Object.
- Otherwise, the message MUST be processed as an invalid message as specified in section 3.1.6.

### 3.2.5.2.2 Connection Disconnected

The **Connection Disconnected** event MUST be signaled with the following argument:

XA Superior Enlistment CMP Connection.

When a **CONNTYPE XAUSER XACT START** connection (section 2.2.4.3) is disconnected, the XA Subordinate Transaction Manager Facet (section <u>1.3.2.3.2</u>) SHOULD perform the following actions:<10>

- If the connection state is set to Active and the State field of the XA Superior Enlistment Object referenced by the provided XA Superior Enlistment CMP Connection is set to either Active or Preparing:
  - Set the State field of XA Superior Enlistment Object referenced by the provided XA Superior Enlistment CMP Connection to Aborting.
  - If the Current Request CMP Connection field of the XA Superior Enlistment Object referenced by the provided XA Superior Enlistment CMP Connection is set to the provided XA Superior Enlistment CMP Connection:

- Remove the reference to the XA Superior Enlistment CMP Connection from the Current Request CMP Connection field of the XA Superior Enlistment Object.
- Signal the Begin Rollback event ([MS-DTCO] section 3.2.7.6) on the Core Transaction Manager Facet with the following argument:
  - The Transaction Object, referenced by the XA Superior Enlistment Object, referenced by the provided XA Superior Enlistment CMP Connection.

## 3.2.5.3 CONNTYPE\_XAUSER\_XACT\_OPEN as Acceptor

This is an XA Superior Enlistment CMP Connection.

For all messages received in this <u>Connection Type</u>, the <u>XA Subordinate Transaction Manager Facet</u> MUST process the message as specified in section <u>3.1</u>. The XA Subordinate Transaction Manager Facet MUST also follow the processing rules specified in the following sections.

# 3.2.5.3.1 Receiving an XAUSER\_XACT\_MTAG\_OPEN Message

When the <u>XA Subordinate Transaction Manager Facet</u> receives an <u>XAUSER\_XACT\_MTAG\_OPEN</u> message, it MUST perform the following actions:

- If the connection state is Idle:
  - Set the connection state to <u>Processing Open Request</u>.
  - Attempt to find an XA Superior Object in the XA Superior Table keyed by the guidXaRm field of the message.
  - If not found:
    - Send an XAUSER XACT MTAG OPEN NOT FOUND message using the connection.
    - Set the connection state to Ended.
  - Otherwise:
    - Attempt to find XA Superior Enlistment Object in XA Superior Enlistment Table referenced by the XA Superior Object that meet both of the following criteria:
      - The XID field is set to the XAIdentifier field of the XA UOW structure in the XAUOW field of the message.
      - Coupling set to Loose.
    - If not found:
      - Send an XAUSER\_XACT\_MTAG\_OPEN\_NOT\_FOUND message using the connection.
      - Set the connection state to Ended.
    - Otherwise:
      - Set the State field of receiving connection to Active.
      - Set the State field of the XA Superior Enlistment Object to Active.
      - Set the XA Superior Enlistment Object referenced by the receiving XA Superior Enlistment CMP Connection Object to the located XA Superior Enlistment Object.

- Send an XAUSER\_XACT\_MTAG\_OPENED message with the following arguments:
  - Transaction Identifier of the Transaction Object referenced by the located XA Superior Enlistment Object.
- Otherwise, the message MUST be processed as an invalid message as specified in section 3.1.6.

## 3.2.5.3.2 Receiving an XAUSER\_XACT\_MTAG\_PREPARE Message

When the <u>XA Subordinate Transaction Manager Facet</u> receives an <u>XAUSER\_XACT\_MTAG\_PREPARE</u> message, it MUST perform the following actions:

- If the connection state is set to Active and the State field of the XA Superior Enlistment Object referenced by the XA Superior Enlistment CMP Connection is set to Active:
  - Set **Current Request CMP Connection** field of **XA Superior Enlistment Object** referenced by the XA Superior Enlistment CMP Connection to receiving connection.
  - If the **Single Phase** field of the message is set to 0x00000001:
    - Set the State field of the XA Superior Enlistment Object referenced by the XA Superior Enlistment CMP Connection to Preparing Single Phase.
  - Otherwise:
    - Set the State field of the XA Superior Enlistment Object referenced by the XA Superior Enlistment CMP Connection to Preparing.
  - Signal the Begin Phase Zero event ([MS-DTCO] section 3.2.7.5) on the Core Transaction Manager Facet with the following argument:
    - The Transaction Object referenced by the XA Superior Enlistment Object referenced by the XA Superior Enlistment CMP Connection.
- Otherwise if the connection state is set to Active and the **State** field of the **XA Superior Enlistment Object** referenced by the XA Superior Enlistment CMP Connection is set to Aborted:
  - Send an XAUSER XACT MTAG PREPARE ABORT message using the connection.
  - Remove XA Superior Enlistment Object referenced by the XA Superior Enlistment CMP
    Connection from the XA Superior Enlistment Table referenced by the XA Superior Object
    indexed in the XA Superior Table by Resource Manager Recovery GUID field of the XA
    Superior Enlistment Object.
  - Set the connection state to Ended.
- Otherwise:
  - Send XAUSER XACT MTAG REQUEST FAILED BAD PROTOCOL message upon receiving connection.

## 3.2.5.3.3 Receiving an XAUSER\_XACT\_MTAG\_COMMIT Message

When the XA Subordinate Transaction Manager Facet receives an XAUSER XACT MTAG COMMIT message, it MUST perform the following actions:

 If the connection state is set to Active and the State field of the XA Superior Enlistment Object referenced by the XA Superior Enlistment CMP Connection is set to either Prepared or In Doubt:

- Set the **Current Request CMP Connection** field of XA Superior Enlistment referenced by the XA Superior Enlistment CMP Connection to receiving connection.
- Set the State field of XA Superior Enlistment Object referenced by the XA Superior Enlistment CMP Connection to Committing.
- Signal the **Begin Commit** event on the Core Transaction Manager Facet with the following argument:
  - The Transaction Object referenced by the XA Superior Enlistment Object referenced by the XA Superior Enlistment CMP Connection.
- Otherwise:
  - Send XAUSER XACT MTAG REQUEST FAILED BAD PROTOCOL message upon receiving connection.

## 3.2.5.3.4 Receiving an XAUSER\_XACT\_MTAG\_ABORT Message

When the XA Subordinate Transaction Manager Facet receives an XAUSER XACT MTAG ABORT message, it MUST perform the following actions:

- If the connection state is set to Active and the **State** field of the **XA Superior Enlistment Object** referenced by the XA Superior Enlistment CMP Connection is set to Aborted:
  - Send an XAUSER XACT MTAG REQUEST COMPLETED message.
  - Remove the XA Superior Enlistment Object referenced by the XA Superior Enlistment CMP Connection from the XA Superior Enlistment Table of the XA Superior Object indexed in the XA Superior Table by the Resource Manager Recovery GUID of the XA Superior Enlistment Object.
- Otherwise, if the connection state is set to Active and the State field of the XA Superior Enlistment Object referenced by the XA Superior Enlistment CMP Connection is set to either Active, Prepared, or In Doubt:
  - Set the **Current Request CMP Connection** field of XA Superior Enlistment referenced by the XA Superior Enlistment CMP Connection to receiving connection.
  - Set the State field of XA Superior Enlistment Object referenced by the XA Superior Enlistment CMP Connection to Aborting.
  - Signal the Begin Rollback event (<a>[MS-DTCO]</a> section 3.2.7.6) on the Core Transaction Manager Facet with the following argument:
    - The Transaction Object referenced by the XA Superior Enlistment Object referenced by the XA Superior Enlistment CMP Connection.
- Otherwise:
  - Send XAUSER XACT MTAG REQUEST FAILED BAD PROTOCOL message on receiving connection.

### 3.2.5.3.5 Connection Disconnected

The Connection Disconnected event MUST be signaled with the following argument:

XA Superior Enlistment CMP Connection

When a **CONNTYPE XAUSER XACT OPEN** connection (section 2.2.4.5) is disconnected, the XA Subordinate Transaction Manager Facet (section <u>1.3.2.3.2</u>) SHOULD perform the following actions:<11>

- If the State field of the provided XA Superior Enlistment CMP Connection is set to Active and the State field of the XA Superior Enlistment Object referenced by the provided XA Superior Enlistment CMP Connection is set to Active or Preparing:
  - Set the State field of the XA Superior Enlistment Object referenced by the provided XA Superior Enlistment CMP Connection to Aborting.
  - If the Current Request CMP Connection field of the XA Superior Enlistment Object referenced by the provided XA Superior Enlistment CMP Connection is set to the provided XA Superior Enlistment CMP Connection:
    - Remove the reference to the XA Superior Enlistment CMP Connection from the Current Request CMP Connection field of the XA Superior Enlistment Object.
  - Signal the Begin Rollback ([MS-DTCO] section 3.2.7.6) event on the Core Transaction Manager Facet with the following argument:
    - The Transaction Object referenced by the XA Superior Enlistment Object referenced by the provided XA Superior Enlistment CMP Connection.

## 3.2.5.4 CONNTYPE\_XAUSER\_XACT\_MIGRATE as Acceptor

This is an **XA Superior Enlistment CMP Connection**.

For all messages received in this <u>Connection Type</u>, the <u>XA Subordinate Transaction Manager Facet</u> MUST process the message as specified in section <u>3.1</u>. The XA Subordinate Transaction Manager Facet MUST also follow the processing rules specified in the following sections.

### 3.2.5.4.1 Receiving an XAUSER XACT MTAG SUSPEND WITH MIGRATE Message

When the XA Subordinate Transaction Manager Facet receives an XAUSER XACT MTAG SUSPEND WITH MIGRATE message, it MUST perform the following actions:

- If the connection state is Idle:
  - Set the connection state to <u>Processing Migrate Request</u>.
  - Attempt to find an XA Superior Object in the XA Superior Table keyed by the guidXaRm field of the message.
  - If the Object is not found:
    - Send an XAUSER XACT MTAG OPEN NOT FOUND message using the connection.
    - Set the connection state to Ended.
  - Otherwise:
    - Attempt to find XA Superior Enlistment Object in XA Superior Enlistment Table referenced by the XA Superior Object that meets one of the following conditions:
      - The XID field is set to the XAIdentifier field of the message.

- The Coupling field is set to Tight and has a Child Branch Table which contains an XA Superior Child Branch Enlistment Object with a XID field set to the value of the XAIdentifier field of the message.
- If an Object is not found:
  - Send an XAUSER\_XACT\_MTAG\_OPEN\_NOT\_FOUND message using the connection.
  - Set the connection state to Ended.
- Otherwise:
  - If first condition was satisfied:
    - If the State field of the XA Superior Enlistment Object is set to Active:
      - Set the State field of XA Superior Enlistment Object to Migrate.
      - Send an XAUSER XACT MTAG SUSPEND WITH MIGRATE DONE message.
      - Set the connection state to Ended.
  - Otherwise, if second condition was satisfied:
    - If the State field of the XA Superior Child Branch Enlistment Object is set to Active:
      - Set the State field of XA Superior Child Branch Enlistment Object to Migrate.
      - Send an XAUSER\_XACT\_MTAG\_SUSPEND\_WITH\_MIGRATE\_DONE message.
      - Set the connection state to Ended.
- Otherwise, the message MUST be processed as an invalid message as specified in section 3.1.6.

## 3.2.5.4.2 Receiving an XAUSER\_XACT\_MTAG\_RESUME Message

When the XA Subordinate Transaction Manager Facet receives an XAUSER XACT MTAG RESUME message, it MUST perform the following actions:

- If the connection state is Idle:
  - Set the connection state to Processing Migrate Request.
  - Attempt to find an XA Superior Object in the XA Superior Table referenced by this connection keyed by the guidXaRm field of the message.
  - If an Object is not found:
    - Send an XAUSER XACT MTAG OPEN NOT FOUND message using the connection.
    - Set the connection state to <u>Ended</u>.
  - Otherwise:
    - Attempt to find XA Superior Enlistment Object in XA Superior Enlistment Table referenced by the XA Superior Object that meets one of the following conditions:

- The **XID** field is set to the **XAIdentifier** field of the message.
- The Coupling field of the XA Superior Enlistment Object is set to Tight and has a
   Child Branch Table which contains an XA Superior Child Branch Enlistment Object
   with a XID field set to the value of the XAIdentifier field of the message.
- If an Object is not found:
  - Send an XAUSER\_XACT\_MTAG\_OPEN\_NOT\_FOUND message using the connection.
- Otherwise:
  - If first condition was satisfied:
    - If the State field of the XA Superior Enlistment Object is set to Migrate:
      - Set State field of the XA Superior Enlistment Object to Active.
      - Send an XAUSER\_XACT\_MTAG\_OPEN\_NOT\_FOUND message.
    - Otherwise:
      - Send an XAUSER XACT MTAG TRANSACTION NOT SUSPENDED message.
  - Otherwise, if second condition was satisfied:
    - If the State field of the XA Superior Child Branch Enlistment Object is set to Migrate:
      - Set State field of the XA Superior Child Branch Enlistment Object to Active.
      - Send an XAUSER XACT MTAG RESUME DONE message.
    - Otherwise:
      - Send an XAUSER\_XACT\_MTAG\_TRANSACTION\_NOT\_SUSPENDED message.
- Set the connection state to Ended.
- Otherwise, the message MUST be processed as an invalid message as specified in section 3.1.6.

#### 3.2.5.5 CONNTYPE XAUSER XACT BRANCH START as Acceptor

This is an XA Superior Enlistment CMP Connection.

For all messages received in this <u>Connection Type</u>, the <u>XA Subordinate Transaction Manager Facet</u> MUST process the message as specified in the <u>Common Details</u> section. The XA Subordinate Transaction Manager Facet MUST also follow the processing rules specified in the following sections.

### 3.2.5.5.1 Receiving an XAUSER\_XACT\_MTAG\_START Message

When the XA <u>Subordinate Transaction Manager Facet</u> receives an <u>XAUSER XACT MTAG START</u> message, it MUST perform the following actions:

- If the connection state is Idle:
  - Set the connection state to Processing Start Request.

- Attempt to find the XA Superior Object in the XA Superior Table keyed by the guidXaRm field of the message.
- If an Object is found:
  - Use this as the XA Superior Object in the remainder of the processing of this event.
- Otherwise:
  - Attempt to create a new XA Superior Object with the following values:
    - Set the Open Count field to 1.
  - If the creation of the new XA Superior Object fails:
    - Send an XAUSER XACT MTAG START NO MEM message using the connection.
    - Set the connection state to Ended.
    - Processing for this event is complete.
  - Otherwise:
    - Add the new XA Superior Object to the XA Superior Table referenced by the XA Subordinate Transaction Manager Facet with the guidXaRm field of the message as its key.
    - Use the created XA Superior Object as the XA Superior Object in the remainder of the processing of this event.
- Attempt to find the XA Superior Enlistment Object in the XA Superior Enlistment Table referenced by the XA Superior Object that meets both of the following conditions:
  - The **XID** field is set to the value of the **XAIdentifier** field of the **XA UOW** structure (section 2.2.1.4) contained within the **XAUow** field of the message.
  - The Coupling field is set to Tight.
- If an Object is found:
  - Send an XAUSER XACT MTAG START DUPLICATE message using the connection.
  - Set the connection state to Ended.
- Otherwise:
  - Attempt to find the XA Superior Enlistment Object in the XA Superior Enlistment
     Table referenced by the XA Superior Object that meets all of the following conditions:
    - The XA Global Transaction Identifier field of the XID field of the XA Superior Enlistment Object is set to the XA Global Transaction Identifier field of the value of the XAIdentifier field of the XA\_UOW structure contained within the XAUow field of the message.
    - The Coupling field is set to Tight.
    - The **State** field set to Active or Migrate.
  - If an Object is not found:
    - Attempt to create a new XA Superior Enlistment Object with the following values:

- The **Coupling** field is set to Tight.
- The Resource Manager Recovery GUID is set to guidXaRm field of the message.
- The XID field is set to the value of the XAIdentifier field of the XA\_UOW structure contained within the XAUow field of the message.
- The **State** field is set to Init.
- The Current Request CMP Connection Object is set to receiving connection.
- If failed:
  - Send an XAUSER\_XACT\_MTAG\_START\_NO\_MEM message using the connection.
  - Set the connection state to Ended.
- Otherwise:
  - Create a new GUID as specified in [RFC4122].
  - Attempt to create a new Transaction with the following settings:
    - The **Isolation Level** field is set to the **isoLevel** field of the message or 0.
    - The **Timeout** field is set to the **Timeout** field of the message or 0.
    - The Description field is set to the szDesc field of the message or "".
    - The Isolation Flags field is set to the isoFlags field of the message or 0.
    - The Transaction Object.Identifier field is set to the GUID created in the previous step.
  - If failed:
    - Send an XAUSER\_XACT\_MTAG\_START\_NO\_MEM message using the connection.
    - Set the connection state to Ended.
  - Otherwise:
    - Set the Transaction field of the XA Superior Enlistment Object to the newly created Transaction.
    - Signal the Create Superior Enlistment event on the Core Transaction Manager Facet with the following argument:
      - The XA Superior Enlistment Object.
- Otherwise:
  - If the XA Superior Enlistment Object has an XA Superior Child Branch Enlistment Object in Child Branch table with the XID field set to the value of the XAIdentifier field of the XA\_UOW structure contained within the XAUow field of the message:
    - Send an XAUSER\_XACT\_MTAG\_START\_DUPLICATE message using the connection.

- Set the connection state to Ended.
- Otherwise:
  - Attempt to create a new XA Superior Child Branch Enlistment Object with the following values:
    - The XID field is set to the value of the XAIdentifier field of the XA\_UOW structure contained within the XAUow field of the message.
    - The State field is set to Active.
    - The Parent XA Superior Enlistment Object set to found XA Superior Enlistment Object.
  - If failure:
    - Send an XAUSER\_XACT\_MTAG\_START\_NO\_MEM message using the connection.
    - Set the connection state to Ended.
  - Otherwise:
    - Add the XA Superior Child Branch Enlistment Object to the XA Superior Enlistment Object 's Child Branch Table.
    - Set the **State** field of receiving connection to Active.
    - Set the XA Superior Child Branch Enlistment Object reference of the receiving connection to the new XA Superior Child Branch Enlistment.
    - Send an XAUSER XACT MTAG STARTED message with the following arguments:
      - Transaction Identifier of the Transaction Object referenced by the found XA Superior Enlistment Object.
- Otherwise, the message MUST be processed as an invalid message as specified in section 3.1.6.

### 3.2.5.5.2 Connection Disconnected

The Connection Disconnected event MUST be signaled with the following argument:

XA Superior Enlistment CMP Connection.

When a <u>CONNTYPE XAUSER XACT BRANCH START</u> connection (section 2.2.4.4) is disconnected, the XA Subordinate Transaction Manager Facet (section 1.3.2.3.2) SHOULD perform the following actions: <12>

- Test if the provided XA Superior Enlistment CMP Connection satisfies the following conditions:
  - The State field of the provided XA Superior Enlistment CMP Connection is set to Active.
  - The XA Superior Enlistment Object referenced by the XA Superior Enlistment CMP Connection references an XA Superior Enlistment Object.
  - The State field of the XA Superior Enlistment Object referenced by the provided XA Superior Enlistment CMP Connection is set to either Active or Preparing.
- If the conditions are met, perform the following actions:

- Set the State field of the XA Superior Enlistment Object to Aborting.
- If the Current Request CMP Connection field of the XA Superior Enlistment Object referenced by the provided XA Superior Enlistment CMP Connection is set to the provided XA Superior Enlistment CMP Connection:
  - Remove the reference to the XA Superior Enlistment CMP Connection from the Current Request CMP Connection field of the XA Superior Enlistment Object.
- Signal the Begin Rollback event ([MS-DTCO] section 3.2.7.6) on the Core Transaction Manager Facet with the following argument:
  - The **Transaction Object** referenced by the **XA Superior Enlistment Object** referenced by provided **XA Superior Enlistment CMP Connection**.
- Test if the provided XA Superior Enlistment CMP Connection satisfies the following conditions:
  - The State field of the provided XA Superior Enlistment CMP Connection is set to Active.
  - The XA Superior Enlistment Object referenced by XA Superior Enlistment CMP Connection references an XA Superior Child Branch Enlistment Object.
  - The State field of the XA Superior Enlistment Object referenced by the provided XA Superior Enlistment CMP Connection is set to Active.
- If the conditions are met, perform the following actions:
  - Set the State field of the Parent XA Superior Enlistment of XA Child Branch Enlistment to Aborting.
  - If the Current Request CMP Connection field of the XA Child Branch Enlistment Object referenced by the provided Connection is set to the provided XA Superior Enlistment CMP Connection:
    - Remove the reference to the XA Child Branch Enlistment Object from the Current Request CMP Connection field of the XA Child Branch Enlistment Object.
  - Signal the Begin Rollback event ([MS-DTCO] section 3.2.7.6) on the Core Transaction Manager Facet with the following argument:
    - The Transaction Object, referenced by the Parent XA Superior Enlistment Object, referenced by the XA Superior Child Branch Enlistment.

#### 3.2.5.6 CONNTYPE\_XAUSER\_XACT\_BRANCH\_OPEN as Acceptor

This is an XA Superior Enlistment CMP Connection.

For all messages received in this <u>Connection Type</u>, the <u>XA Subordinate Transaction Manager Facet</u> MUST process the message as specified in section <u>3.1</u>. The XA Subordinate Transaction Manager Facet MUST also follow the processing rules specified in the following sections.

## 3.2.5.6.1 Receiving an XAUSER\_XACT\_MTAG\_OPEN Message

When the XA Subordinate Transaction Manager Facet receives an <u>XAUSER\_XACT\_MTAG\_OPEN</u> message, it MUST perform the following actions:

- If the connection state is Idle:
  - Set the connection state to Processing Open Request.

- Attempt to find an XA Superior Object in the XA Superior Table referenced by this connection keyed by the guidXaRm field of the message.
- If an Object is not found:
  - Send an XAUSER XACT MTAG OPEN NOT FOUND message using the connection.
  - Set the connection state to Ended.
- Otherwise:
  - Attempt to find XA Superior Enlistment Object in XA Superior Enlistment Table referenced by the XA Superior Object that meets one of the following conditions:
    - The **XID** field is set to the **XAIdentifier** field of the message.
    - The Coupling field of the XA Superior Enlistment Object is set to Tight and the XA Global Transaction Identifier field of the XID field of the XA Superior Enlistment Object is set to the GUID structure contained within the Data field of the XA XID structure (section 2.2.1.3) contained within the XAIdentifier field of the XA UOW structure (section 2.2.1.4) contained within the XAUow field of the message.
  - If an Object is not found:
    - Send an XAUSER\_XACT\_MTAG\_OPEN\_NOT\_FOUND message using the connection.
    - Set the connection state to Ended.
  - Otherwise:
    - If the Child Branch Table referenced by the XA Superior Enlistment Object does not contain an XA Superior Child Branch Enlistment Object with a XID field set to the value of the XAIdentifier field of the message.
      - Send an XAUSER\_XACT\_MTAG\_REQUEST\_FAILED\_BAD\_PROTOCOL using the connection.
    - Otherwise:
      - Set the **State** field of receiving connection to Active.
      - Set the State field of the XA Superior Child Branch Enlistment Object to Active.
      - Set the XA Superior Child Branch Enlistment Object reference of the receiving connection to the found XA Superior Child Branch Enlistment Object.
      - Send an XAUSER\_XACT\_MTAG\_OPENED message with the following argument:
        - Transaction Identifier of the Transaction Object referenced by the found XA Superior Enlistment Object.
- Otherwise, the message MUST be processed as an invalid message as specified in section 3.1.6.

## 3.2.5.6.2 Receiving an XAUSER\_XACT\_MTAG\_PREPARE Message

When the <u>XA Subordinate Transaction Manager Facet</u> receives an <u>XAUSER\_XACT\_MTAG\_PREPARE</u> message, it MUST perform the following actions:

- If the XA Superior Enlistment Object referenced by the XA Superior Enlistment CMP Connection is set:
  - If the connection state is set to Active and the State field of the **XA Superior Enlistment Object** referenced by the XA Superior Enlistment CMP Connection is set to Active:
    - If the **fSinglePhase** field of the message is set to 0x00000001:
      - If the Child Branch Table referenced by the XA Superior Enlistment Object referenced by the receiving connection is not empty:
        - Send XAUSER XACT MTAG REQUEST FAILED BAD PROTOCOL message on receiving connection.
        - The processing for this message is complete.
      - Set the State field of the XA Superior Enlistment Object referenced by the XA Superior Enlistment CMP Connection to Preparing Single Phase.
    - Otherwise:
      - Set State field of the XA Superior Enlistment Object referenced by the XA Superior Enlistment CMP Connection to Preparing.
    - Set Current Request CMP Connection field of the XA Superior Enlistment referenced by the XA Superior Enlistment CMP Connection to receiving connection.
    - If Wait For All XA Branch Prepares flag is not set:
      - Signal the Begin Phase Zero event on the Core Transaction Manager Facet with the following argument:
        - The Transaction Object, referenced by the XA Superior Enlistment Object, referenced by the XA Superior Enlistment CMP Connection.
  - Otherwise, if the connection state is set to Active and the State field of the XA Superior Enlistment Object referenced by the XA Superior Enlistment CMP Connection is set to Aborted:
    - Send XAUSER XACT MTAG PREPARE ABORT message.
    - Remove the XA Superior Enlistment Object referenced by the XA Superior Enlistment CMP Connection from the XA Superior Enlistment Table of the XA Superior Object indexed in the XA Superior Table by the Resource Manager Recovery GUID of the XA Superior Enlistment Object.
    - Set the connection state to Ended.
  - Otherwise, the message MUST be processed as an invalid message as specified in section 3.1.6.
- Otherwise, if the XA Superior Child Branch Enlistment Object referenced by the receiving connection is set:
  - If the **fSinglePhase** field of the message is set to 0x00000001:
    - Send XAUSER\_XACT\_MTAG\_REQUEST\_FAILED\_BAD\_PROTOCOL message on receiving connection.
    - The processing for this message is complete.

- If the connection state is set to Active and the State field of the XA Superior Child Branch Enlistment Object is set to Active:
  - Remove the XA Superior Child Branch Enlistment from the Child Branch Table referenced by its Parent **XA Superior Enlistment Object**.
  - Send XAUSER\_XACT\_MTAG\_READONLY message on receiving connection.
  - If the Child Branch Table referenced by the Parent XA Superior Enlistment Object referenced by the XA Superior Child Branch Enlistment Object is empty and Wait For All XA Branch Prepares flag is set:
    - Signal the Begin Phase Zero event on the Core Transaction Manager Facet with the following argument:
      - The Transaction Object referenced by the Parent XA Superior Enlistment
         Object referenced by the XA Superior Child Branch Enlistment Object.
- Otherwise:
  - Send XAUSER\_XACT\_MTAG\_REQUEST\_FAILED\_BAD\_PROTOCOL message upon receiving connection.

# 3.2.5.6.3 Receiving an XAUSER\_XACT\_MTAG\_COMMIT Message

When the <u>XA Subordinate Transaction Manager Facet</u> receives an <u>XAUSER\_XACT\_MTAG\_COMMIT</u> message, it MUST perform the following actions:

- If the connection state is set to Active and the State field of the **XA Superior Enlistment Object** referenced by the XA Superior Enlistment CMP Connection is set to either Prepared or In Doubt:
  - Set Current Request CMP Connection field of XA Superior Enlistment Object referenced by the XA Superior Enlistment CMP Connection to receiving connection.
  - Set State field of the XA Superior Enlistment Object referenced by the XA Superior Enlistment CMP Connection to Committing.
  - Signal the Begin Commit event ([MS-DTCO] section 3.2.7.2) on the Core Transaction Manager Facet with the following argument:
    - The **Transaction Object**, referenced by the **XA Superior Enlistment Object**, referenced by the XA Superior Enlistment CMP Connection.
- Otherwise:
  - Send a XAUSER XACT MTAG REQUEST FAILED BAD PROTOCOL message upon receiving connection.

## 3.2.5.6.4 Receiving an XAUSER\_XACT\_MTAG\_ABORT Message

When the XA Subordinate Transaction Manager Facet receives an **XAUSER XACT MTAG ABORT** message, it MUST perform the following actions:

- If the receiving connection references XA Superior Enlistment:
  - If the connection state is set to Active and the State field of the **XA Superior Enlistment**Object referenced by the XA Superior Enlistment CMP Connection is set to Aborted:
    - Send an XAUSER XACT MTAG REQUEST COMPLETED message.

- Remove XA Superior Enlistment Object from the XA Superior Enlistment Table of the XA Superior Object indexed in the XA Superior Table by the Resource Manager Recovery GUID of the XA Superior Enlistment Object.
- Otherwise if the connection state is set to Active and the State field of the XA Superior Enlistment Object referenced by the XA Superior Enlistment CMP Connection is set to either Active, Prepared, or In Doubt:
  - Set Current Request CMP Connection field of XA Superior Enlistment Object referenced by the XA Superior Enlistment CMP Connection to receiving connection.
  - Set State field of XA Superior Enlistment Object referenced by the XA Superior Enlistment CMP Connection to Aborting.
  - Signal the Begin Rollback event (<u>IMS-DTCO</u>] section 3.2.7.6) on the Core Transaction Manager Facet with the following argument:
    - The Transaction Object referenced by the XA Superior Enlistment Object referenced by the XA Superior Enlistment CMP Connection.
- Otherwise, if the connection state is set to Active and the State field of the XA Superior Enlistment Object referenced by the XA Superior Enlistment CMP Connection is set to Aborting and Current Request CMP Connection referenced by XA Superior Enlistment referenced by the XA Superior Enlistment CMP Connection is not set:
  - Set Current Request CMP Connection field of XA Superior Enlistment referenced by the XA Superior Enlistment CMP Connection to receiving connection.
  - Set the connection state to Ended.
- Otherwise, the message MUST be processed as an invalid message as specified in section 3.1.6.
- Otherwise, if receiving connection references XA Superior Child Branch Enlistment:
  - If the connection state is set to Active and the State field of the Parent XA Superior Enlistment Object referenced by XA Superior Child Branch Enlistment referenced by receiving connection is set to Aborted:
    - Send XAUSER\_XACT\_MTAG\_REQUEST\_COMPLETED message.
    - Remove the XA Superior Child Branch Enlistment from the Child Branch table referenced by the Parent XA Superior Enlistment Object referenced by the XA Superior Child Branch Enlistment.
  - Otherwise, if the connection state is set to Active and the State field of the XA Superior Enlistment is set to either Active, Prepared, or In Doubt:
    - Set Current Request CMP Connection field of the XA Superior Child Branch Enlistment to receiving connection.
    - Set the State field of Parent XA Superior Enlistment referenced by XA Superior Child Branch Enlistment to Aborting.
    - Signal the Begin Rollback event ([MS-DTCO] section 3.2.7.6) on the Core Transaction Manager Facet with the following argument:
      - The **Transaction Object** referenced by Parent **XA Superior Enlistment Object**.

- Otherwise, if the connection state is set to Active and the State field of the XA Superior Enlistment Object is set to Aborting and Current Request CMP Connection referenced by XA Superior Enlistment is not set:
  - Set **Current Request CMP Connection** field of XA Superior Child Branch Enlistment to receiving connection.
- Otherwise:
  - Send a XAUSER XACT MTAG REQUEST FAILED BAD PROTOCOL message upon receiving connection.

#### 3.2.5.6.5 Connection Disconnected

The Connection Disconnected event MUST be signaled with the following argument:

XA Superior Enlistment CMP Connection.

When a <u>CONNTYPE XAUSER XACT BRANCH OPEN</u> connection (section 2.2.4.6) is disconnected, the **XA Subordinate Transaction Manager Facet** SHOULD perform the following actions: <13>

- If the connection state is set to Active and the State field of the XA Superior Enlistment Object referenced by the provided XA Superior Enlistment CMP Connection is set to either Active or Preparing:
  - Set the State field of the XA Superior Enlistment Object referenced by the provided XA Superior Enlistment CMP Connection to Aborting.
  - If the Current Request CMP Connection field of the XA Superior Enlistment referenced by the provided XA Superior Enlistment CMP Connection is set to the provided XA Superior Enlistment CMP Connection:
    - Remove the reference to the XA Superior Enlistment CMP Connection from the Current Request CMP Connection field of the XA Superior Enlistment Object.
  - Signal the Begin Rollback event ([MS-DTCO] section 3.2.7.6) on the Core Transaction Manager Facet with the following argument:
    - The **Transaction Object** referenced by the **XA Superior Enlistment Object** referenced by the provided **XA Superior Enlistment CMP Connection**.
- If the connection state is set to **Active** and the **State** field of the **XA Superior Child Branch Enlistment Object** is set to either **Active** or **Preparing**:
  - Set the State field of the Parent XA Superior Enlistment Object of the XA Superior Child Branch Enlistment to Aborting.
  - If the Current Request CMP Connection field of the XA Child Branch Enlistment Object referenced by the provided Connection is set to the provided XA Superior Enlistment CMP Connection:
    - Remove the reference to the XA Superior Enlistment CMP Connection from the Current Request CMP Connection field of the XA Superior Enlistment Object.
  - Signal the Begin Rollback event ([MS-DTCO] section 3.2.7.6) on the Core Transaction Manager Facet with the following argument:
    - The Transaction Object referenced by the Parent XA Superior Enlistment of the XA Child Branch Enlistment.

## 3.2.5.7 CONNTYPE\_XAUSER\_XACT\_MIGRATE2 as Acceptor

This is an XA Superior Enlistment CMP Connection.

For all messages received in this <u>Connection Type</u>, the <u>XA Subordinate Transaction Manager Facet</u> MUST process the message as specified in section <u>3.1</u>. The XA Subordinate Transaction Manager Facet MUST also follow the processing rules specified in the following sections.

### 3.2.5.7.1 Receiving an XAUSER\_XACT\_MTAG\_SUSPEND\_WITH\_MIGRATE Message

When the <u>XA Subordinate Transaction Manager Facet</u> receives an XAUSER XACT MTAG SUSPEND WITH MIGRATE message, it MUST perform the following actions:

- If the connection state is Idle:
  - Set the connection state to <u>Processing Migrate2 Request</u>.
  - Attempt to find an XA Superior Object in the XA Superior Table keyed by the guidXaRm field of the message.
  - If an Object is not found:
    - Send an XAUSER XACT MTAG OPEN NOT FOUND message using the connection.
  - Otherwise:
    - Attempt to find an XA Superior Enlistment Object in the XA Superior Enlistment
       Table referenced by the XA Superior Object that meets one of the following conditions:
      - The XID field is set to the value of the XAIdentifier field in the message.
      - The Coupling field is set to Tight and has a Child Branch Table that contains an XA Superior Child Branch Enlistment Object with an XID field set to the value of the XAIdentifier field of the message.
    - If an Object is not found:
      - Send an XAUSER\_XACT\_MTAG\_OPEN\_NOT\_FOUND message using the connection.
    - Otherwise:
      - If first condition was satisfied:
        - If the **State** field of the **XA Superior Enlistment Object** is set to Active:
          - Set the State field of the XA Superior Enlistment Object to Migrate.
          - Send an XAUSER XACT MTAG SUSPEND WITH MIGRATE DONE message.
        - Otherwise:
          - Send an XAUSER\_XACT\_MTAG\_OPEN\_NOT\_FOUND message.
      - Otherwise if second condition was satisfied:
        - If the State field of the XA Superior Child Branch Enlistment is set to Active:
          - Set the **State** field of the XA Superior Child Branch Enlistment to Migrate.
          - Send an XAUSER\_XACT\_MTAG\_SUSPEND\_WITH\_MIGRATE\_DONE message.

- Otherwise:
  - Send an XAUSER\_XACT\_MTAG\_OPEN\_NOT\_FOUND message.
- Set the connection state to <u>Ended</u>.
- Otherwise, the message MUST be processed as an invalid message as specified in section 3.1.6.

# 3.2.5.7.2 Receiving an XAUSER\_XACT\_MTAG\_RESUME Message

When the <u>XA Subordinate Transaction Manager Facet</u> receives an <u>XAUSER\_XACT\_MTAG\_RESUME</u> message, it MUST perform the following actions:

- If the connection state is Idle:
  - Set the connection state to <a href="Processing Migrate2 Request">Processing Migrate2 Request</a>.
  - Attempt to find an XA Superior Object in the XA Superior Table keyed by the guidXaRm field of the message.
  - If an Object is not found:
    - Send an XAUSER XACT MTAG OPEN NOT FOUND message using the connection.
  - Otherwise:
    - Attempt to find XA Superior Enlistment Object in XA Superior Enlistment Table referenced by the XA Superior Object that meets one of the following conditions:
      - The **XID** field is set to the value of the **XAIdentifier** field of the message.
      - The Coupling field is set to Tight and has a Child Branch Table which contains an XA Superior Child Branch Enlistment Object with a XID field set to the value of the XAIdentifier field of the message.
    - If an Object is not found:
      - Send an XAUSER\_XACT\_MTAG\_OPEN\_NOT\_FOUND message using the connection.
    - Otherwise:
      - If first condition was satisfied:
        - If State field of the XA Superior Enlistment Object is set to Migrate:
          - Set the State field of the XA Superior Enlistment Object to Active.
          - Send an XAUSER XACT MTAG RESUME DONE message with the following value:
            - Transaction Identifier of the Transaction Object referenced by the found XA Superior Enlistment Object.
        - Otherwise:
          - Send an XAUSER XACT MTAG TRANSACTION NOT SUSPENDED message.
      - Otherwise if second condition was satisfied:

- If State field of the XA Superior Child Branch Enlistment Object is set to Migrate:
  - Set the State field of the XA Superior Child Branch Enlistment to Active.
  - Send an XAUSER\_XACT\_MTAG\_RESUME\_DONE message with the following argument:
    - Transaction Identifier of the Transaction Object referenced by the found XA Superior Enlistment Object.
- Otherwise:
  - Send an XAUSER\_XACT\_MTAG\_TRANSACTION\_NOT\_SUSPENDED message.
- Set the connection state to Ended.
- Otherwise, the message MUST be processed as an invalid message as specified in section 3.1.6.

#### 3.2.6 Timer Events

This role has no protocol-specific timer events.

#### 3.2.7 Other Local Events

## 3.2.7.1 Commit Complete

The Commit Complete event MUST be signaled with the following arguments:

An XA Superior Enlistment Object.

If the Commit Complete event is signaled, the <u>XA Subordinate Transaction Manager Facet</u> MUST perform the following actions:

- If the State field of the provided XA Superior Enlistment Object is set to Committing:
  - Set the State field of the provided XA Superior Enlistment Object to Committed.
  - Send an XAUSER XACT MTAG REQUEST COMPLETED message using the connection referenced by the Current Request CMP Connection field of the provided XA Superior Enlistment Object.
  - Disconnect the Current Request CMP Connection field of the provided XA Superior Enlistment Object.
  - Remove the provided XA Superior Enlistment Object from the XA Superior Enlistment
     Table, referenced by the XA Superior Object indexed in the XA Superior Table by the
     Resource Manager Recovery GUID field of the provided XA Superior Enlistment Object.

#### 3.2.7.2 Create Superior Enlistment Success

The Create Superior Enlistment Success event MUST be signaled with the following arguments:

An XA Superior Enlistment Object.

If the Create Superior Enlistment Success event is signaled, the <u>XA Subordinate Transaction Manager</u> <u>Facet</u> MUST perform the following actions:

- If the State field of the provided XA Superior Enlistment Object is set to Init:
  - Attempt to find XA Superior Object in XA Superior Table keyed by the Resource
     Manager Recovery GUID field of the provided XA Superior Enlistment Object.
  - If an Object is not found:
    - Attempt to create a new XA Superior Object with the following values:
      - The Open Count field is set to 1.
      - The Current Recovery XID is set to the XID field of the provided XA Superior Enlistment Object.
    - If creation of the new XA Superior Object fails:
      - Send an XAUSER XACT MTAG START NO MEM message using the connection referenced by the Current Request CMP connection field of the XA Superior Enlistment Object.
      - The processing for this event is complete.
  - Add the provided XA Superior Enlistment Object to the XA Superior Enlistment Table referenced by the XA Superior Object indexed in the XA Superior Table by the Resource Manager Recovery GUID field of XA Superior Enlistment Object.
  - Set the State field of the Current Request CMP connection field of the provided XA Superior Enlistment Object to Active.
  - Set the State field of the provided XA Superior Enlistment Object to Active.
  - Set the **XA Superior Enlistment Object** reference of the XA Superior Enlistment's Current Request CMP Connection to the located **XA Superior Enlistment Object**.
  - Send an <u>XAUSER XACT MTAG STARTED</u> message with the following arguments using the connection referenced by the <u>Current Request CMP connection</u> field of the <u>XA Superior Enlistment Object</u>:
    - The Transaction Identifier of the Transaction Object referenced by the provided XA Superior Enlistment Object.
  - Disconnect the XA Superior Enlistment's Current Request CMP Connection Object.

## 3.2.7.3 Create Superior Enlistment Failure

The Create Superior Enlistment Failure event MUST be signaled with the following arguments:

- An XA Superior Enlistment Object.
- Failure Reason.

If the Create Superior Enlistment Failure event is signaled, the <u>XA Subordinate Transaction Manager</u> <u>Facet</u> MUST perform the following actions:

- If the State field of the provided XA Superior Enlistment Object is set to Init:
  - If Failure Reason is set to Log Full:
    - Send an XAUSER XACT MTAG START LOG FULL message using the connection referenced by the Current Request CMP connection field of the XA Superior Enlistment Object.

- Otherwise if Failure Reason is set to Duplicate:
  - Send an <u>XAUSER XACT MTAG START DUPLICATE</u> message using the connection referenced by the Current Request CMP connection field of the XA Superior Enlistment Object.
- Remove the provided XA Superior Enlistment Object from the XA Superior Enlistment
   Table referenced by the XA Superior Object indexed in the XA Superior Table by the
   Resource Manager Recovery GUID field of the XA Superior Enlistment Object.

### 3.2.7.4 Phase Zero Complete

The Phase Zero Complete event MUST be signaled with the following arguments:

- An XA Superior Enlistment Object.
- Outcome.

If the Phase Zero Complete event is signaled, the <u>XA Subordinate Transaction Manager Facet</u> MUST perform the following actions:

- If the provided Outcome is set to Failure and the Current Request CMP Connection Object referenced by the provided XA Superior Enlistment Object is set:
  - Send an XAUSER XACT MTAG PREPARE ABORT message.
  - Set State of provided XA Superior Enlistment Object to ABORTED.
  - Disconnect the Current Request CMP Connection of the provided XA Superior Enlistment
     Object.
  - Remove the provided XA Superior Enlistment Object from the XA Superior Enlistment
     Table referenced by the XA Superior Object indexed in the XA Superior Table by the
     Resource Manager Recovery GUID field of XA Superior Enlistment Object.
- Otherwise:
  - If the State field of the provided XA Superior Enlistment Object is set to Preparing Single Phase:
    - Signal the Begin Phase One event on the Core Transaction Manager Facet with the following arguments:
      - The Transaction Object referenced by the provided XA Superior Enlistment Object.
      - A Single Phase value set to TRUE.
  - Otherwise if the State field of the provided XA Superior Enlistment Object is set to Preparing:
    - Signal the Begin Phase One event on the Core Transaction Manager Facet with the following arguments:
      - The Transaction Object referenced by the provided XA Superior Enlistment Object.
      - A Single Phase value set to FALSE.

### 3.2.7.5 Phase One Complete

The Phase One Complete event MUST be signaled with the following arguments:

- An XA Superior Enlistment Object.
- Outcome.

If the Phase One Complete event is signaled, the <u>XA Subordinate Transaction Manager Facet</u> MUST perform the following actions:

- If the Current Request CMP Connection Object referenced by the provided XA Superior Enlistment Object is set:
  - If the provided Outcome is set to In Doubt:
    - Set the State field of the provided XA Superior Enlistment Object to In Doubt.
    - Send an XAUSER XACT MTAG PREPARE SINGLEPHASE INDOUBT message.
    - Disconnect the Current Request CMP Connection Object referenced by the provided XA Superior Enlistment Object.
  - Otherwise if the provided Outcome value is set to Committed and the State field of the provided XA Superior Enlistment Object is set to Preparing Single Phase:
    - Set the **State** field of the provided **XA Superior Enlistment Object** to Committed.
    - Send an XAUSER XACT MTAG REQUEST COMPLETED message.
    - Disconnect the Current Request CMP Connection Object referenced by the provided XA Superior Enlistment Object.
    - Remove the provided XA Superior Enlistment Object from the XA Superior Enlistment Table referenced by the XA Superior Object indexed in the XA Superior Table by the Resource Manager Recovery GUID field of XA Superior Enlistment Object.
  - Otherwise if Outcome value is set to Aborted:
    - Set the State field of the provided XA Superior Enlistment Object to Aborted.
    - Send an <u>XAUSER\_XACT\_MTAG\_PREPARE\_ABORT</u> message.
    - Disconnect the Current Request CMP Connection Object referenced by the provided XA Superior Enlistment Object.
    - Remove the provided XA Superior Enlistment from XA Superior's XA Superior Enlistment Table.
  - Otherwise if the Outcome value is set to Prepared:
    - Set the **State** field of the provided **XA Superior Enlistment Object** to Prepared.
    - Send an XAUSER\_XACT\_MTAG\_REQUEST\_COMPLETED message.
    - Disconnect the Current Request CMP Connection Object referenced by the provided XA Superior Enlistment Object.
  - Otherwise if Outcome value is set to ReadOnly:
    - The XA Subordinate Transaction Manager Facet will drop the connection.

### 3.2.7.6 Recover In Doubt Transaction

If the Recover In Doubt event is signaled, the <u>XA Subordinate Transaction Manager Facet</u> MUST take no action.

### 3.2.7.7 Rollback Complete

The Rollback Complete event MUST be signaled with the following arguments:

An XA Superior Enlistment Object.

If the Rollback Complete event is signaled, the <u>XA Subordinate Transaction Manager Facet</u> MUST perform the following actions:

- If the State field of the provided XA Superior Enlistment Object is set to Aborting:
  - Set the State field of the provided XA Superior Enlistment Object to Aborted.
  - If Current Request CMP Connection Object of the provided XA Superior Enlistment Object is set:
    - Send <u>XAUSER XACT MTAG REQUEST COMPLETED</u> message.
    - Disconnect the Current Request CMP Connection of the provided XA Superior Enlistment Object.
    - Remove the provided XA Superior Enlistment Object from the XA Superior Enlistment Table referenced by the XA Superior Object indexed in the XA Superior Table by the Resource Manager Recovery GUID field of XA Superior Enlistment Object.
  - Perform the following actions on each XA Superior Child Branch Enlistment Object in the Child Branch Table referenced by the XA Superior Enlistment Object:
    - If Current Request CMP Connection Object of XA Superior Child Branch Enlistment Object is set:
      - Send XAUSER XACT MTAG REQUEST COMPLETED message.
      - Disconnect the Current Request CMP Connection of XA Superior Child Branch Enlistment Object.
      - Remove the XA Superior Child Branch Enlistment Object from the Child Branch Table referenced by Parent XA Superior Enlistment Object.

### 3.2.7.8 Unilaterally Aborted

The Unilaterally Aborted event MUST be signaled with the following arguments:

An XA Superior Enlistment Object.

If the Unilaterally Aborted event is signaled, the <u>XA Subordinate Transaction Manager Facet</u> MUST perform the following actions:

- If the State field of the provided XA Superior Enlistment Object is set to Active:
  - Set the State field of the provided XA Superior Enlistment Object to Aborted.

### 3.3 XA Superior Transaction Manager Details

### 3.3.1 Abstract Data Model

This section describes a conceptual model of possible data organization that an implementation maintains to participate in this protocol. The described organization is provided to facilitate the explanation of how the protocol behaves. This document does not mandate the implementations adhere to this model as long as their external behavior is consistent with the behavior that is described in this document.

Note that the abstract data model can be implemented in a variety of ways. This protocol does not prescribe or advocate any specific implementation technique.

The XA Superior Transaction Manager MUST maintain all the data elements that are specified in section 3.1.1.

The **Superior Transaction Manager** MUST also maintain the following data elements:

- XA Superior Proxy object: This object represents a Superior XA Transaction Manager associated with a Resource Manager ID. An XA Superior Proxy object MUST contain the following elements:
  - **Transaction Manager Connection**: A connection object as defined by [MS-CMP] to hold the connection with the XA Subordinate Transaction Manager Facet, which has been extended to include a State data element as specified in section 3.1.1.
  - **Open Count**: Specifies how many times **xa\_open** has been called in association with the current Resource Manager ID.
  - **Resource Manager Recovery GUID**: An identifier provided to identify the XA Superior Transaction Manager to the XA Subordinate Transaction Manager Facet. This identifier persists through failure and **recovery**.
  - Resource Manager ID: A 32-bit unsigned integer that identifies the XA Superior Proxy object in the XA Superior Proxy Table.
  - **Transaction Timeout**: A 32-bit unsigned integer that represents the number of milliseconds to wait before a **transaction** will time out in the Core Transaction Manager (see <a href="MS-DTCO]">[MS-DTCO]</a> section 3.2.1).
  - **Branch Isolation**: A flag specifying whether the associated XA Branches corresponding to the **XA Transaction objects** in the **XA Transaction Table** are **loosely** or **tightly** coupled:
    - Tight: Transaction objects are associated to XIDs based on the XA Global Transaction Identifier field of the XID.
    - Loose: Transaction objects are associated to XIDs based on the entire XID.
  - TM: A transaction manager description, used for the Transaction object.
  - **Recovery Complete {true,false}**: A Boolean flag indicating if the current recovery process is complete. This flag can have one of the two values: TRUE or FALSE. If there was no recovery started or if the recovery process has ended its value will be TRUE otherwise FALSE.
  - XA Transaction Table: A table of XA Transaction objects associated with the resource manager ID keyed by XID.
  - Recovery Request Number: The number of XIDs requested from XA Subordinate
     Transaction Manager Facet in the most recent XAUSER\_CONTROL\_MTAG\_RECOVER
     message.

- **Recovery Max Return**: The maximum number of **XID**s to return to **xa\_recover** event triggered on the XA Superior Transaction Manager.
- **Recovery Return Number**: The number of **XIDs** in need of **Recovery** that have been received from the XA Subordinate Transaction Manager Facet.
- **Recovery Array**: A reference to an array of **XIDs** in need of **Recovery** that have been received from the XA Subordinate Transaction Manager Facet.
- XA Superior Proxy Table: A table of XA Superior Proxy objects that is keyed by Resource Manager ID.
- XA Transaction object: This object represents an XA Transactions Branch. An XA Transactions object MUST contain the following elements:
  - XID: The XID associated with the XA Transaction.
  - Transaction Identifier: The identifier field of the OleTx transaction object associated with the XA Transaction.
  - Thread Identifier: The execution Thread Identifier used to ensure thread affinity if required by setting Require Thread Affinity attribute to TRUE.
  - Migrate: A Boolean flag indicating if the XA Transaction has been migrated. This flag can take one of the two values: TRUE or FALSE.
  - Require Thread Affinity: A Boolean flag indicating if additional validation is to be performed to enforce thread affinity for the XA Transaction. This flag can take one of the two values: TRUE or FALSE.
  - Parent XA Superior Proxy Object: A reference to the corresponding XA Superior Proxy object.
  - State: The current state of the XA Transaction. This attribute can take of the following values:
    - {Idle, Starting, Opening, Preparing, Prepared, Committing, Aborting, Active, Suspended, Complete}.
  - Connection: A reference to XA Transaction CMP Connection object.
- XA Superior Proxy CMP Connection object: CMP connection object extended to include the following:
  - A reference to an XA Superior Proxy object.
  - State: A state enumeration that represents the current state of the connection.
- XA Transaction CMP Connection object: CMP Connection object extended to include the following:
  - Reference to an **XA Transaction Object**.
  - Action:
    - {Prepare, Prepare Single Phase, Commit, Rollback, None, Migrate, Resume}.
  - **State**: A state enumeration that represents the current state of the connection.
- **XA Switch** object: An instance of the **xa\_switch\_t** structure as defined in [XOPEN-DTP] chapter 4.3.

# 3.3.1.1 Versioning

The XA Superior Transaction Manager MUST maintain the data that pertains to the migrate functionality only on versions where the connection type <u>CONNTYPE XAUSER XACT MIGRATE</u> or <u>CONNTYPE XAUSER XACT MIGRATE2</u> is supported as specified in <u>2.2.4.1</u>. The following data elements, as specified in section <u>3.3.1</u>, are affected:

- XA Transaction Object:
  - Migrate
- XA Transaction CMP Connection Object:
  - Action:
    - Migrate

## 3.3.1.2 TM\_NOTHREADAFFINITY Flag

This is an extension of the flags defined in [XOPEN-DTP] chapter 4.4.

Value	Meaning
TM_NOTHREADAFFINITY 0x00040000L	The XA Superior Transaction manager is not required to associate the transaction with a single thread during processing.

# 3.3.1.3 CONNTYPE\_XAUSER\_CONTROL Initiator States

The XA Superior Transaction Manager MUST act as an initiator for the <u>CONNTYPE XAUSER CONTROL</u> connection type. In this role, the XA Superior Transaction Manager MUST provide support for the following states:

- Idle
- Awaiting Creation Response
- Active
- Awaiting Recovery Response
- Ended

## 3.3.1.3.1 Idle

This is the initial state. The following event is processed in this state:

Xa open (section 3.3.4.7)

## 3.3.1.3.2 Awaiting Creation Response

The following events are processed in this state:

- Receiving an XAUSER\_CONTROL\_MTAG\_CREATED Message (section 3.3.5.1.2)
- Receiving an XAUSER\_CONTROL\_MTAG\_CREATE\_NO\_MEM Message (section 3.3.5.1.1)
- Connection Disconnected (section <u>3.3.5.1.5)</u>

## 3.3.1.3.3 Active

The following events are processed in this state:

- Xa\_recover (section <u>3.3.4.9)</u>
- Connection Disconnected (section <u>3.3.5.1.5)</u>

## 3.3.1.3.4 Awaiting Recovery Response

The following events are processed in this state:

- Receiving an XAUSER\_CONTROL\_MTAG\_RECOVER\_NO\_MEM Message (section 3.3.5.1.3)
- Receiving an XAUSER\_CONTROL\_MTAG\_RECOVER\_REPLY Message (section 3.3.5.1.4)
- Connection Disconnected (section <u>3.3.5.1.5</u>)

## 3.3.1.3.5 Ended

This is the final state.

## 3.3.1.3.6 State Diagram

The following figure shows the relationships between the CONNTYPE\_XAUSER\_CONTROL Initiator States (section 3.3.1.3).

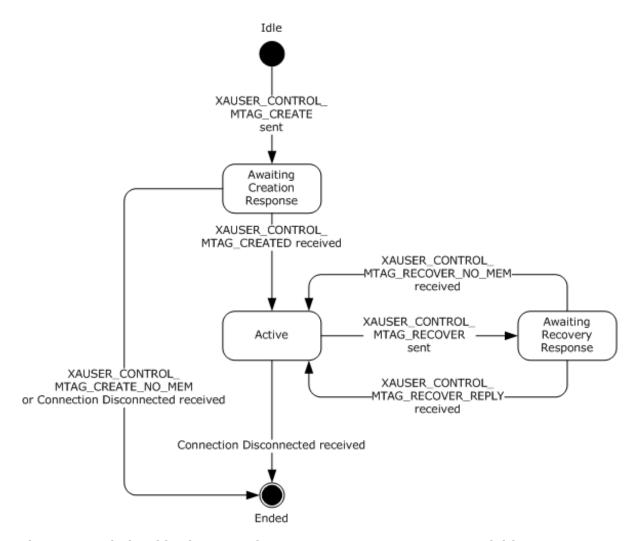


Figure 20: Relationships between the CONNTYPE\_XAUSER\_CONTROL initiator states

# 3.3.1.4 CONNTYPE\_XAUSER\_XACT\_START Initiator States

The XA Superior Transaction Manager MUST act as an initiator for the <a href="CONNTYPE XAUSER XACT START">CONNTYPE XAUSER XACT START</a> connection type. In this role, the XA Superior Transaction Manager MUST provide support for the following states:

- Idle
- Awaiting Start Response
- Active
- Ended

## 3.3.1.4.1 Idle

This is the initial state. The following event is processed in this state:

Xa\_start (section <u>3.3.4.11)</u>

## 3.3.1.4.2 Awaiting Start Response

The following events are processed in this state:

- Receiving an XAUSER\_XACT\_MTAG\_STARTED Message (section <u>3.3.5.2.1)</u>
- Receiving an XAUSER\_XACT\_MTAG\_START\_NO\_MEM Message (section 3.3.5.2.2)
- Receiving an XAUSER\_XACT\_MTAG\_START\_LOG\_FULL Message (section <u>3.3.5.2.3)</u>
- Receiving an XAUSER\_XACT\_MTAG\_START\_DUPLICATE Message (section 3.3.5.2.4)
- Connection Disconnected (section <u>3.3.5.2.5</u>)

### 3.3.1.4.3 Active

The following event is processed in this state:

Connection Disconnected (section <u>3.3.5.2.5</u>)

## 3.3.1.4.4 Ended

This is the final state.

## 3.3.1.4.5 State Diagram

The following figure shows the relationships between the  $\underline{\text{CONNTYPE}}$  XAUSER XACT START initiator states.

118 / 252

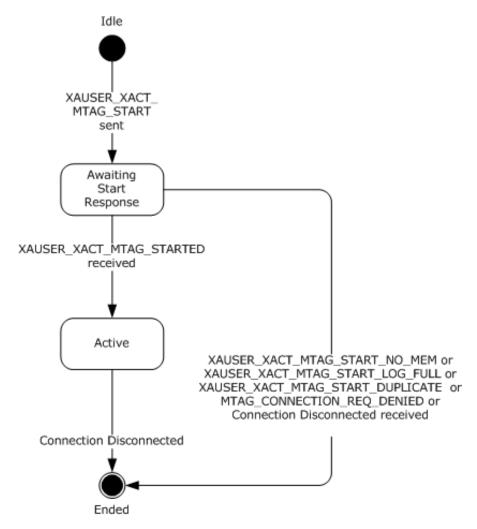


Figure 21: CONNTYPE\_XAUSER\_XACT\_START initiator states

## 3.3.1.5 CONNTYPE\_XAUSER\_XACT\_OPEN Initiator States

The XA Superior Transaction Manager MUST act as an initiator for the <a href="CONNTYPE XAUSER XACT OPEN">CONNTYPE XAUSER XACT OPEN</a> connection type. In this role, the XA Superior Transaction Manager MUST provide support for the following states:

- Idle
- Awaiting Open Response
- Processing Opened Response
- Awaiting Prepare Response
- Awaiting Abort Response
- Awaiting Commit Response
- Ended

## 3.3.1.5.1 Idle

This is the initial state. The following events are processed in this state:

- Xa\_commit (section 3.3.4.3)
- Xa\_prepare (section <u>3.3.4.8)</u>
- Xa\_rollback (section <u>3.3.4.10)</u>
- Xa\_start (section <u>3.3.4.11)</u>

### 3.3.1.5.2 Awaiting Open Response

The following events are processed in this state:

- Receiving an XAUSER\_XACT\_MTAG\_OPENED Message (section <u>3.3.5.3.1</u>)
- Receiving an XAUSER\_XACT\_MTAG\_OPEN\_NOT\_FOUND Message (section 3.3.5.3.2)
- Connection Disconnected (section 3.3.5.3.7)

## 3.3.1.5.3 Processing Opened Response

This is a transient state that is assumed during the synchronous processing of the <u>XAUSER\_XACT\_MTAG\_OPENED</u> response (section 2.2.4.5.5). No events are processed in this state.

### 3.3.1.5.4 Awaiting Prepare Response

The following events are processed in this state:

- Receiving an XAUSER\_XACT\_MTAG\_REQUEST\_COMPLETED Message (section 3.3.5.3.3)
- Receiving an XAUSER\_XACT\_MTAG\_REQUEST\_FAILED\_BAD\_PROTOCOL Message (section <u>3.3.5.3.6)</u>
- Receiving an XAUSER\_XACT\_MTAG\_PREPARE\_ABORT Message (section <u>3.3.5.3.4)</u>
- Receiving an XAUSER\_XACT\_MTAG\_PREPARE\_SINGLEPHASE\_INDOUBT (section 3.3.5.3.5)
- Connection Disconnected (section <u>3.3.5.3.7</u>)

#### 3.3.1.5.5 Awaiting Abort Response

The following events are processed in this state:

- Receiving an XAUSER\_XACT\_MTAG\_REQUEST\_COMPLETED Message (section 3.3.5.3.3)
- Receiving an XAUSER\_XACT\_MTAG\_REQUEST\_FAILED\_BAD\_PROTOCOL Message (section 3.3.5.3.6)
- Connection Disconnected (section <u>3.3.5.3.7)</u>

# 3.3.1.5.6 Awaiting Commit Response

The following events are processed in this state:

- Receiving an XAUSER\_XACT\_MTAG\_REQUEST\_COMPLETED Message (section 3.3.5.3.3)
- Receiving an XAUSER\_XACT\_MTAG\_REQUEST\_FAILED\_BAD\_PROTOCOL Message (section <u>3.3.5.3.6)</u>
- Connection Disconnected (section <u>3.3.5.3.7</u>)

#### 3.3.1.5.7 Ended

This is the final state.

## 3.3.1.5.8 State Diagram

The following figure shows the relationship between the  $\underline{\mathsf{CONNTYPE}}$  XAUSER XACT  $\underline{\mathsf{OPEN}}$  initiator states.

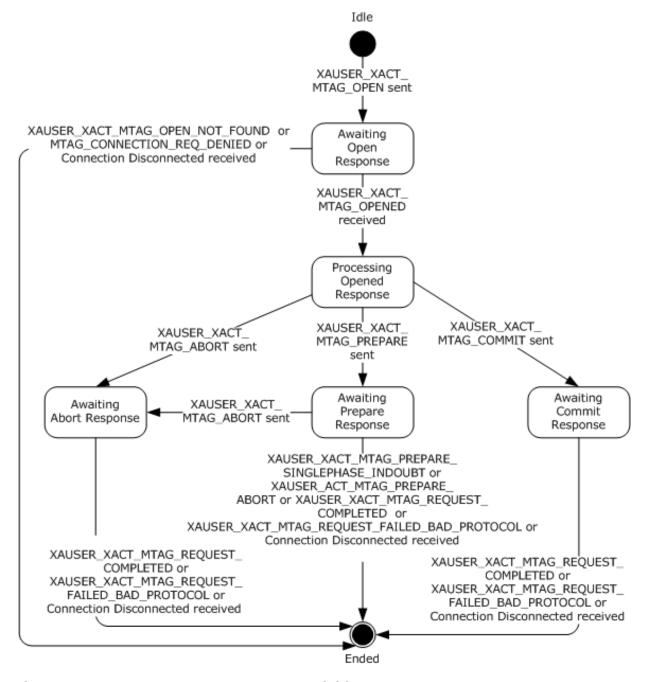


Figure 22: CONNTYPE\_ XAUSER\_XACT\_OPEN initiator states

## 3.3.1.6 CONNTYPE\_XAUSER\_XACT\_MIGRATE Initiator States

The XA Superior Transaction Manager MUST act as an initiator for the CONNTYPE XAUSER XACT MIGRATE connection type. In this role, the XA Superior Transaction Manager MUST provide support for the following states:

- Idle (section <u>3.3.1.6.1)</u>
- Awaiting Suspension Response (section 3.3.1.6.2)
- Awaiting Resumption Response (section <u>3.3.1.6.3</u>)
- Ended (section 3.3.1.6.4)

#### 3.3.1.6.1 Idle

This is the initial state. The following events are processed in this state:

- Xa\_end (section 3.3.4.5)
- **Xa\_start** (section 3.3.4.11)

## 3.3.1.6.2 Awaiting Suspension Response

The following events are processed in this state:

- Receiving an XAUSER\_XACT\_MTAG\_SUSPEND\_WITH\_MIGRATE\_DONE Message
- Receiving an XAUSER\_XACT\_MTAG\_TRANSACTION\_NOT\_SUSPENDED Message
- Connection Disconnected (section <u>3.3.5.4.6</u>)

## 3.3.1.6.3 Awaiting Resumption Response

The following events are processed in this state:

- Receiving an XAUSER\_XACT\_MTAG\_RESUME\_DONE Message (section 3.3.5.4.2)
- Receiving an XAUSER\_XACT\_MTAG\_TRANSACTION\_NOT\_SUSPENDED Message (section <u>3.3.5.4.3)</u>
- Connection Disconnected (section <u>3.3.5.4.6</u>)

### 3.3.1.6.4 Ended

This is the final state.

## 3.3.1.6.5 State Diagram

The following figure shows the relationship between the <u>CONNTYPE XAUSER XACT MIGRATE</u> initiator states.

122 / 252

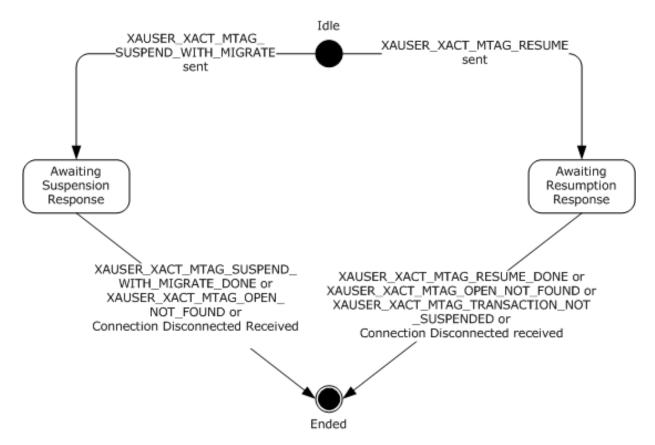


Figure 23: CONNTYPE\_ XAUSER\_XACT\_MIGRATE initiator states

# 3.3.1.7 CONNTYPE\_XAUSER\_XACT\_BRANCH\_START Initiator States

The XA Superior Transaction Manager MUST act as an initiator for the CONNTYPE XAUSER XACT BRANCH START connection type. In this role, the XA Superior Transaction Manager MUST provide support for the following states:

- Idle
- Awaiting Start Response
- Active
- Ended

## 3.3.1.7.1 Idle

This is the initial state. The following event is processed in this state:

• **Xa\_start** (section <u>3.3.4.11)</u>

# 3.3.1.7.2 Awaiting Start Response

The following events are processed in this state:

- Receiving an XAUSER\_XACT\_MTAG\_STARTED Message (section 3.3.5.5.1)
- Receiving an XAUSER\_XACT\_MTAG\_START\_NO\_MEM Message (section 3.3.5.5.2)

- Receiving an XAUSER\_XACT\_MTAG\_START\_LOG\_FULL Message (section <u>3.3.5.5.3</u>)
- Receiving an XAUSER\_XACT\_MTAG\_START\_DUPLICATE Message (section 3.3.5.5.4)
- Connection Disconnected (section <u>3.3.5.5.5</u>)

#### 3.3.1.7.3 Active

The following event is processed in this state:

Connection Disconnected (section <u>3.3.5.5.5</u>)

#### 3.3.1.7.4 Ended

This is the final state.

## 3.3.1.7.5 State Diagram

The following figure shows the relationship between the <u>CONNTYPE XAUSER XACT BRANCH START</u> initiator states.

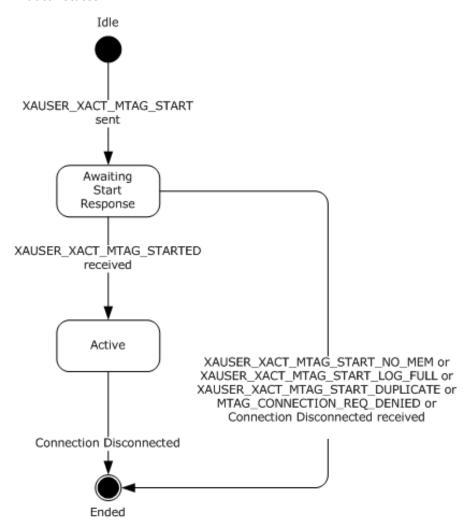


Figure 24: CONNTYPE\_ XAUSER\_XACT\_BRANCH\_START initiator states

## 3.3.1.8 CONNTYPE\_XAUSER\_XACT\_BRANCH\_OPEN Initiator States

The XA Superior Transaction Manager MUST act as an initiator for the CONNTYPE XAUSER XACT BRANCH OPEN connection type. In this role, the XA Superior Transaction Manager MUST provide support for the following states:

- Idle
- Awaiting Open Response
- Processing Opened Response
- Awaiting Prepare Response
- Awaiting Abort Response
- Awaiting Commit Response
- Ended

#### 3.3.1.8.1 Idle

This is the initial state. The following events are processed in this state:

- Xa\_commit (section 3.3.4.3)
- Xa\_prepare (section <u>3.3.4.8)</u>
- Xa\_rollback (section <u>3.3.4.10)</u>
- Xa\_start (section <u>3.3.4.11)</u>

## 3.3.1.8.2 Awaiting Open Response

The following events are processed in this state:

- Receiving an XAUSER\_XACT\_MTAG\_OPENED Message (section 3.3.5.6.1)
- Receiving an XAUSER\_XACT\_MTAG\_OPEN\_NOT\_FOUND Message (section <u>3.3.5.6.2)</u>
- Connection Disconnected (section 3.3.5.6.8)

## 3.3.1.8.3 Processing Opened Response

This is a transient state that is assumed during the synchronous processing of the **XAUSER\_XACT\_MTAG\_OPENED** response (section <u>2.2.4.5.5</u>). No events are processed in this state.

## 3.3.1.8.4 Awaiting Prepare Response

The following events are processed in this state:

- Receiving an XAUSER\_XACT\_MTAG\_REQUEST\_COMPLETED Message (section 3.3.5.6.3)
- Receiving an XAUSER\_XACT\_MTAG\_REQUEST\_FAILED\_BAD\_PROTOCOL Message (section 3.3.5.6.6)
- Receiving an XAUSER\_XACT\_MTAG\_PREPARE\_ABORT Message (section 3.3.5.6.4)
- Receiving an XAUSER\_XACT\_MTAG\_PREPARE\_SINGLEPHASE\_INDOUBT Message (section <u>3.3.5.6.5)</u>

- Receiving an XAUSER\_XACT\_MTAG\_READONLY Message (section 3.3.5.6.7)
- Connection Disconnected (section <u>3.3.5.6.8)</u>

### 3.3.1.8.5 Awaiting Abort Response

The following events are processed in this state:

- Receiving an XAUSER\_XACT\_MTAG\_REQUEST\_COMPLETED Message (section 3.3.5.6.3)
- Receiving an XAUSER\_XACT\_MTAG\_REQUEST\_FAILED\_BAD\_PROTOCOL
   Message (section 3.3.5.6.6)
- Connection Disconnected (section 3.3.5.6.8)

## 3.3.1.8.6 Awaiting Commit Response

The following events are processed in this state:

- Receiving an XAUSER\_XACT\_MTAG\_REQUEST\_COMPLETED Message (section 3.3.5.6.3)
- Receiving an XAUSER\_XACT\_MTAG\_REQUEST\_FAILED\_BAD\_PROTOCOL Message (section <u>3.3.5.6.6)</u>
- Connection Disconnected (section <u>3.3.5.6.8</u>)

### 3.3.1.8.7 Ended

This is the final state.

## 3.3.1.8.8 State Diagram

The following figure shows the relationship between the <u>CONNTYPE XAUSER XACT BRANCH OPEN</u> initiator states.

126 / 252

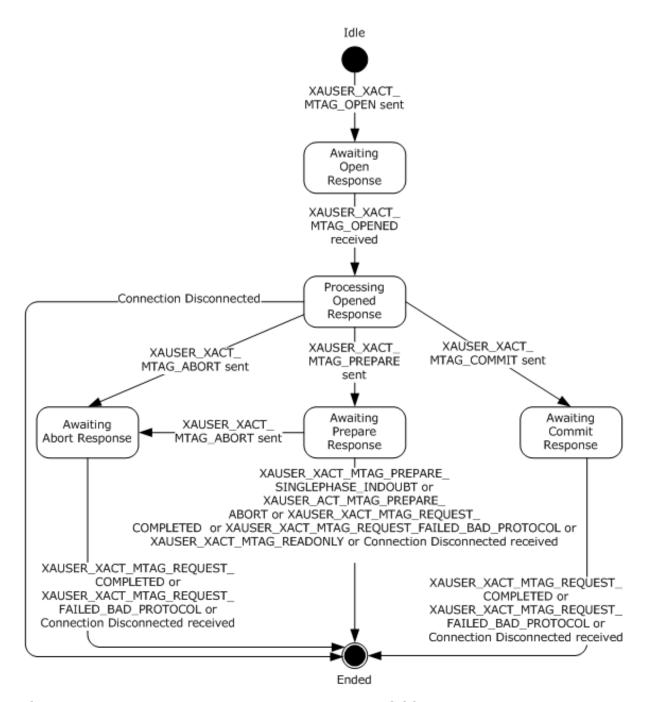


Figure 25: CONNTYPE\_XAUSER\_XACT\_BRANCH\_OPEN initiator states

## 3.3.1.9 CONNTYPE\_XAUSER\_XACT\_MIGRATE2 Initiator States

The XA Superior Transaction Manager MUST act as an initiator for the <a href="CONNTYPE XAUSER XACT MIGRATE2">CONNTYPE XAUSER XACT MIGRATE2</a> connection type. In this role, the XA Superior Transaction Manager MUST provide support for the following states:

- Idle
- Awaiting Suspension Response

- Awaiting Resumption Response
- Ended

#### 3.3.1.9.1 Idle

This is the initial state. The following events are processed in this state:

- **Xa\_end** (section <u>3.3.4.5)</u>
- **Xa\_start** (section <u>3.3.4.11)</u>

## 3.3.1.9.2 Awaiting Suspension Response

The following events are processed in this state:

- Receiving an XAUSER\_XACT\_MTAG\_OPEN\_NOT\_FOUND Message (section 3.3.5.7.7)
- Receiving an XAUSER\_XACT\_MTAG\_SUSPEND\_WITH\_MIGRATE\_DONE Message (section 3.3.5.7.1)
- Connection Disconnected (section 3.3.5.7.4)

## 3.3.1.9.3 Awaiting Resumption Response

The following events are processed in this state:

- Receiving an XAUSER\_XACT\_MTAG\_OPEN\_NOT\_FOUND Message (section 3.3.5.7.7)
- Receiving an XAUSER\_XACT\_MTAG\_RESUME\_DONE Message (section <u>3.3.5.7.2)</u>
- Receiving an XAUSER\_XACT\_MTAG\_TRANSACTION\_NOT\_SUSPENDED
   Message (section <u>3.3.5.7.3)</u>
- Connection Disconnected (section <u>3.3.5.7.4)</u>

#### 3.3.1.9.4 Ended

This is the final state.

# 3.3.1.9.5 State Diagram

The following figure shows the relationship between the <u>CONNTYPE XAUSER XACT MIGRATE2</u> initiator states.

128 / 252

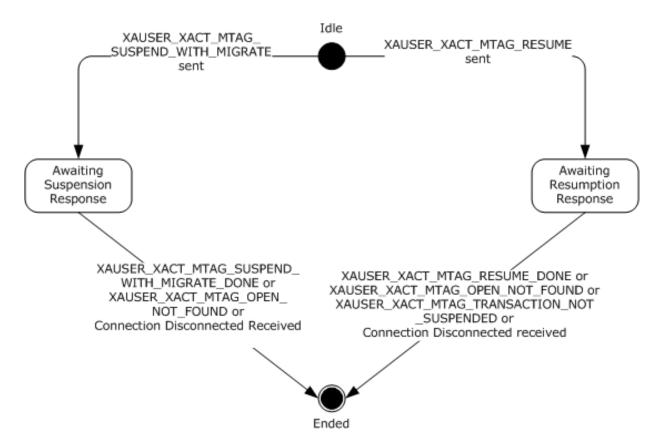


Figure 26: CONNTYPE\_ XAUSER\_XACT\_MIGRATE2 initiator states

### **3.3.2 Timers**

No timers apply here.

#### 3.3.3 Initialization

The XA Superior Transaction Manager SHOULD obtain the Security Configuration of the Transaction Manager as specified in [MS-DTCO] section 3.3.4.11.<14>

- If the **grfXaTransactions** field of the TXUSER\_GETSECURITYFLAGS\_MTAG\_FETCHED response message defined in [MS-DTCO] section 2.2.8.4.1.1 is set to 0x00000000, then when the following higher-layer events are triggered, the XA Superior Transaction Manager SHOULD return the appropriate error code:
  - Xa\_close returns XAER PROTO.
  - Xa\_commit returns XAER\_RMFAIL.
  - Xa\_complete returns XAER\_PROTO.
  - Xa\_open returns XAER\_RMERR.
  - Xa\_end returns XAER\_RMFAIL.
  - Xa\_prepare returns XAER RMFAIL.
  - Xa\_recover returns XAER\_RMFAIL.

- Xa\_rollback returns XAER RMFAIL.
- Xa start returns XAER RMFAIL.
- Xa\_forget returns XAER\_NOTA.

The XA Superior Transaction Manager MUST construct an **xa\_switch\_t** structure, as defined in [XOPEN-DTP] chapter 4.3, to provide access to the xa\_\* routines implemented, and assign it to the **XA Switch** field.

## 3.3.4 Higher-Layer Triggered Events

When the processing of these higher-layer events results in a message being sent to the <u>XA</u> <u>Subordinate Transaction Manager Facet</u>, it is assumed that the processing waits for a response before continuing. This act of waiting for a response action is also specified in the processing descriptions where applicable. The processing that occurs after a response is received is further defined in <u>Processing Events and Sequencing Rules (section 3.3.5)</u>.

### 3.3.4.1 XA Lookup

The **XA Lookup** event MUST be signaled with the following arguments:

- XID The XA Transaction Branch Identifier to look for.
- Resource Manager Identifier The resource manager ID to be used to look for the corresponding XA Superior Proxy object.

The **XA Lookup** event MUST return the following value:

Transaction Identifier - Identifier field of the associated OleTx transaction object. Null
indicates a failure.

If the **XA Lookup** event is signaled, the XA Superior Transaction Manager MUST perform the following actions:

- Attempt to find the XA Superior Proxy object whose key is set to the provided Resource Manager Identifier in the XA Superior Proxy Table.
- If the XA Superior Proxy object is found:
  - Attempt to find XA Transaction Object whose key is set to the provided XID in the XA Transaction Table referenced by the located XA Superior Proxy object:
    - If the XA Transaction Object is found:
      - Return the Transaction Identifier field of the located XA Transaction Object.
    - Otherwise:
      - Return NULL.
- Otherwise:
  - Return NULL.

### 3.3.4.2 Xa\_close

The **Xa\_close** event MUST be signaled with the following arguments:

xa\_info - String using an implementation-specific format that contains the following fields:

- TM Transaction Manager description.
- RM Recovery GUID Resource Manager Recovery GUID.
- Transaction Timeout (optional).
- Branch Isolation (optional).
- RMID Resource Manager ID to use for identifying the XA Superior Proxy object in the XA Superior Proxy Table.
- Flags Flags defined in [XOPEN-DTP] Chapter 4.4.

The **Xa\_close** event MUST return the following value:

• XA Result - Return code defined in [XOPEN-DTP] Chapter 4.5.

If the **Xa\_close** event is signaled, the XA Superior Transaction Manager MUST perform the following actions:

- If the TMASYNC is set in the provided Flags:
  - Return XAER\_ASYNC.
- Otherwise, if provided Flags are not equal to TMNOFLAGS:
  - Return XAER INVAL.
- Otherwise:
  - Attempt to find an XA Superior Proxy object in the XA Superior Proxy Table corresponding to the provided RMID.
  - If the XA Superior Proxy object is found:
    - Decrement the Open Count field of the located XA Superior Proxy object.
    - If the **Open Count** field of the located **XA Superior Proxy object** is set to 0:
      - Disconnect the transaction manager Connection referenced by the XA Superior Proxy object.
      - Remove the XA Superior Proxy object from the XA Superior Proxy Table.
      - Return XA OK.
  - Otherwise:
    - Return XAER\_PROTO.

#### 3.3.4.3 Xa\_commit

The **Xa\_commit** event MUST be signaled with the following arguments:

- XID XA Transaction Branch Identifier.
- RMID Resource Manager ID.
- Flags Flags defined in [XOPEN-DTP] Chapter 4.4 and section 3.3.1.2 of this document.

The **Xa\_commit** event MUST return the following value:

XA Result- Return code defined in [XOPEN-DTP] Chapter 4.5.

If the **Xa\_commit** event is signaled, the XA Superior Transaction Manager MUST perform the following actions:

- If Flags provided has TMASYNC set:
  - Return XAER\_ASYNC.
- Otherwise:
  - Attempt to find an XA Superior Proxy object in the XA Superior Proxy Table corresponding to the provided RMID.
  - If the XA Superior Proxy object is not found:
    - Return XAER RMFAIL.
  - Otherwise:
    - Attempt to find an XA Transaction Object corresponding to the provided XID in the XA
       Transaction Table referenced by the located XA Superior Proxy object.
    - If the **XA Transaction Object** is found:
      - Use this as the XA Transaction for the remaining steps.
    - Otherwise:
      - Attempt to create a new **XA Transaction Object** with the following values:
        - XID field set to the provided XID.
        - Thread Identifier field set to the identifier of the current thread of control.
        - Migrate field set to FALSE.
        - **State** field set to Suspended.
        - The Require Thread Affinity field SHOULD be set to whether Flags does not have TM\_NOTHREADAFFINITY set.
        - Parent XA Superior Proxy object reference set to located XA Superior Proxy object.
      - If failed:
        - Return XAER RMERR.
      - Otherwise:
        - Add this XA Transaction Object to the XA Transaction Table referenced by the located XA Superior Proxy object.
        - Use this as the XA Transaction for the remaining steps.
    - If Branch Isolation field of located XA Superior Proxy object is set to Tight:
      - Attempt to create an XA Transaction CMP Connection with the following settings:
        - Connection Type field set to <u>CONNTYPE\_XAUSER\_XACT\_BRANCH\_OPEN</u>.
        - XA Transaction Object set to the located or created XA Transaction Object.

- State field set to Awaiting Open Response.
- If Successful:
  - Set State field of located or created XA Transaction Object to Opening.
  - If provided Flags have TMONEPHASE set:
    - Set Action to Prepare Single Phase.
  - Otherwise:
    - Set Action to Commit.
  - Send an XAUSER XACT MTAG OPEN message with the following values:
    - The guidXaRm field set to the Resource Manager Recovery GUID field of the located XA Superior Proxy object.
    - The **lenXAIdentifier** field of the **XA UOW** structure (section 2.2.1.4) in the **XAUow** field set to the size of an **XA XID** structure (section 2.2.1.3).
    - The XAIdentifier field of the XA\_UOW structure in the XAUow field set to the provided XID.
    - Wait for a response and continue with the processing rules defined in **CONNTYPE\_XAUSER\_XACT\_BRANCH\_OPEN Initiator** (section <u>3.3.5.6</u>).
- Otherwise:
  - Return XA\_RMFAIL.
- Otherwise:
  - Attempt to create an XA Transaction CMP Connection with the following settings:

Connection Type field set to CONNTYPE XAUSER XACT OPEN.

XA Transaction Object set to the located or created XA Transaction Object.

**State** field set to Awaiting Open Response.

- If Successful:
  - Set State field of located or created XA Transaction Object to Opening.
  - If provided Flags have TMONEPHASE set:
    - Set Action to Prepare Single Phase.
  - Otherwise:
    - Set Action to Commit.
  - Send an XAUSER\_XACT\_MTAG\_OPEN message with the following values:
    - The guidXaRm field set to the Resource Manager Recovery GUID field of the located XA Superior Proxy object.
    - The lenXAIdentifier field of the XA\_UOW structure (section 2.2.1.4) in the XAUow field set to the size of an XA\_XID structure (section 2.2.1.3).

- The XAIdentifier field of the XA\_UOW structure in the XAUow field set to the provided XID.
- Wait for a response and continue with the processing rules specified in **CONNTYPE\_XAUSER\_XACT\_OPEN Initiator** (section 3.3.5.3).
- Otherwise:
  - Return XA\_RMFAIL.

# 3.3.4.4 Xa\_complete

The **Xa\_complete** event MUST be signaled with the following arguments:

- XA Handle Ignored on receipt.
- XA Return Handle Ignored on receipt.
- RMID Resource Manager ID.
- Flags Flags defined in [XOPEN-DTP] Chapter 4.4.

The **Xa\_complete** event MUST return the following value:

• XA Result - Return code defined in [XOPEN-DTP] Chapter 4.5.

If the **Xa\_complete** event is signaled, the XA Superior Transaction Manager MUST perform the following actions:

Return XAER\_PROTO.

## 3.3.4.5 Xa\_end

The **Xa\_end** event MUST be signaled with the following arguments:

- XID XA Transaction Branch Identifier.
- RMID Resource Manager ID.
- Flags Flags defined [XOPEN-DTP] Chapter 4.4.

The **Xa\_end** event MUST return the following value:

• XA Result - Return code defined in [XOPEN-DTP] Chapter 4.5.

If the **Xa\_end** event is signaled, the XA Superior Transaction Manager MUST perform the following actions:

- If provided Flags has TMASYNC set:
  - Return XAER ASYNC.
- If provided Flags has TMMIGRATE set:<a href="mailto:<16"><16></a>
  - SHOULD check if TMSUSPEND flag is not set:
    - Return XAER\_PROTO.
- Attempt to find an XA Superior Proxy object in the XA Superior Proxy Table corresponding to the provided RMID.

- If not found:
  - Return XAER RMFAIL.
- Otherwise:
  - Attempt to find an XA Transaction object corresponding to the provided XID in the XA
    Transaction Table referenced by XA Superior Proxy object.
  - If found:
    - If Flags has TMSUSPEND set:
      - If the State field of the located XA Transaction Object is set to Active:
        - Set the **State** field of the located **XA Transaction** to Suspended.
        - If Flags has TMMIGRATE set:
          - Attempt to create XA Transaction CMP Connection with the following settings:
            - Connection type SHOULD<17> be set to
               CONNTYPE XAUSER XACT MIGRATE2 (section 2.2.4.8).
            - XA Transaction Object set to the located XA Transaction object.
            - State set to Awaiting Suspension Response.
            - XA Transaction object, State set to Suspended.
            - Action set to Migrate.
          - If Successful:
            - Send an XAUSER XACT MTAG SUSPEND WITH MIGRATE message with the following values:
              - guidXaRm is set to the Resource Manager Recovery GUID field of the located XA Superior Proxy object.
              - lenXAIdentifier is set to the size of an **XA\_XID** structure (section 2.2.1.3).
              - XAIdentifier is set to the provided XID.
              - dwProcessId is set to the Current Process Identifier.
              - dwThreadId set to the Current Thread Identifier.
              - Wait for a response and continue with the processing rules defined in CONNTYPE XAUSER XACT MIGRATE2 Initiator (section 3.3.5.7).
          - Otherwise:
            - Return XA\_RMFAIL.
        - Otherwise:
          - Return XA\_OK.
      - Otherwise:

- Return XAER RMERR.
- Otherwise:
  - Verify that the Thread Identifier field of the XA Transaction Object is set to the Current Thread Identifier.
  - If Fail:
    - Return XAER\_PROTO.
  - Otherwise:
    - Signal the Disconnect Connection event using the connection referenced by the XA Transaction Object as the argument.
    - Remove the XA Transaction Object from the XA Transaction Table of the located XA Superior Proxy.
    - Return XA\_OK.
- Otherwise:
  - Return XAER\_NOTA.

## 3.3.4.6 Xa\_forget

The Xa\_forget event MUST be signaled with the following arguments:

- XID XA Transaction Branch Identifier.
- RMID Resource Manager ID.
- Flags Flags defined in [XOPEN-DTP] Chapter 4.4.

The Xa\_forget event MUST return the following value:

• XA Result - Return code defined in [XOPEN-DTP] Chapter 4.5.

If the **Xa\_forget** event is signaled, the XA Superior Transaction Manager MUST perform the following actions:

• The XA Superior Transaction Manager will return XAER NOTA.

## 3.3.4.7 Xa\_open

The **Xa\_open** event MUST be signaled with the following arguments:

- xa\_info String using an implementation-specific format that contains the following fields:
  - TM Transaction Manager description.
  - RM Recovery GUID Resource Manager Recovery GUID.
  - Transaction Timeout (optional).<18>
  - Branch Isolation (optional).
- RMID Resource Manager ID.
- Flags Flags defined in [XOPEN-DTP] Chapter 4.4.

The **Xa\_open** event MUST return the following value:

 XA Result - Return code defined in [XOPEN-DTP] Chapter 4.5 or an Error Code as defined in [MS-ERREF] section 2.1.1.

If the **Xa\_open** event is signaled, the XA Superior Transaction Manager MUST perform the following actions:

- If the provided Flags field has TMASYNC set:
  - Return XAER ASYNC.
- If the provided **Flags** field is not set to TMNOFLAGS or the **xa\_info** argument is not set:
  - Return E INVALIDARG.
- If the Branch Isolation argument is set and the value is not equal to Tight:
  - Return XAER INVAL.
- Attempt to find an XA Superior Proxy object in the XA Superior Proxy Table keyed by the provided RMID.
- If an object is found:
  - If the provided Branch Isolation is not set and the value of the Branch Isolation field of the XA Superior Proxy object is not set to Loose:
    - Return XAER INVAL.
  - Otherwise, if the value of the provided Branch Isolation is not equal to the value of the Branch Isolation field of the XA Superior Proxy object:
    - Return XAER\_INVAL.
  - Otherwise:
    - Increment the Open Count field of the XA Superior Proxy object.
    - The implementation SHOULD check whether Transaction Timeout is provided:
      - If **Transaction Timeout** is provided, the implementation SHOULD set the **Transaction Timeout** field of the **XA Superior Proxy object** to the provided **Transaction Timeout** converted to a 32-bit unsigned integer.
    - Return XA OK.
- Otherwise:
  - Attempt to create a new XA Superior Proxy object with the following values:
    - The TM field is set to the TM field of the provided xa\_info.
    - The Resource Manager Recovery GUID field is set to the provided RM Recovery GUID field.
    - The Resource Manager ID field is set to the provided RMID.
    - Transaction Timeout is set if provided.
    - The **Branch Isolation** field is set to the **Branch Isolation** field if provided; otherwise set the **Branch Isolation** field to Loose.

- The Recovery Complete field is set to FALSE.
- If failed:
  - Return XAER\_RMERR.
- Otherwise:
  - Attempt to create a new XA Superior Proxy CMP Connection object with the following values:
    - The Connection type field is set to <u>CONNTYPE XAUSER CONTROL</u>.
    - The XA Superior Proxy object is set to created XA Superior Proxy object.
    - The **State** is set to Awaiting Creation Response.
  - If failed:
    - Return XAER RMERR.
  - Otherwise:
    - Set the Transaction Manager Connection field of XA Superior Proxy object to the newly created XA Superior Proxy CMP Connection object.
    - Send an XAUSER CONTROL MTAG CREATE message with the following argument:
      - The **guidXaRm** field of the message is set to the provided RM Recovery GUID.
      - Wait for a response and continue with the processing rules defined in CONNTYPE\_XAUSER\_CONTROL Initiator (section 3.3.5.1).

#### 3.3.4.8 Xa\_prepare

The **Xa\_prepare** event MUST be signaled with the following arguments:

- XID XA Transaction Branch Identifier.
- RMID Resource Manager ID.
- Flags Flags defined in [XOPEN-DTP] Chapter 4.4 and section 3.3.1.2 of this document.

The **Xa\_prepare** event MUST return the following value:

• XA Result - Return code defined in [XOPEN-DTP] Chapter 4.5.

If the **Xa\_prepare** event is signaled, the XA Superior Transaction Manager MUST perform the following actions:

- If the provided Flags field has TMASYNC set:
  - Return XAER\_ASYNC.
- Otherwise:
  - Attempt to find an XA Superior Proxy object in the XA Superior Proxy Table keyed by the provided RMID.
  - If an object is not found:
    - Return XAER RMFAIL.

- Otherwise:
  - Attempt to find an XA Transaction Object in the XA Transaction Table referenced by the XA Superior Proxy object keyed by the provided XID.
  - If an object is found:
    - Use this as the XA Transaction.
  - Otherwise:
    - Attempt to create a new XA Transaction Object with the following values:
      - The XID field is set to the provided XID.
      - The **Thread Identifier** field is set to the Current Thread ID.
      - The **Migrate** field is set to FALSE.
      - The **State** field is set to Suspended.
      - If the provided Flags field has TM\_NOTHREADAFFINITY set:
        - Set Require Thread Affinity field to TRUE.
      - Otherwise:
        - SHOULD set Require Thread Affinity field to FALSE.
      - The Parent XA Superior Proxy object is set to the found XA Superior Proxy object.
    - If failed:
      - Return XAER RMERR.
    - Otherwise:
      - Use this as the XA Transaction Object.
  - If the found **XA Superior Proxy object** has the **Branch Isolation** field set to Tight:
    - Attempt to create a new XA Transaction CMP Connection with the following values:
      - The **Connection Type** field is set to <u>CONNTYPE XAUSER XACT BRANCH OPEN</u>.
      - The XA Transaction Object is set to the created XA Transaction Object.
      - The **State** field is set to Awaiting Open Response.
      - The **State** field of the **XA Transaction Object** is set to Opening.
      - The Action field is set to Prepare.
    - If failed:
      - Return XAER RMERR.
    - Send an XAUSER\_XACT\_MTAG\_OPEN message with the following values:
      - The guidXaRm field set to the Resource Manager Recovery GUID field of the found XA Superior Proxy object.

- The **lenXAIdentifier** field of the XA UOW structure (section 2.2.1.4) in the XAUow field set to the size of an XA XID structure (section 2.2.1.3).
- The XAIdentifier field of the XA\_UOW structure in the XAUow field set to the provided XID field.
- Wait for a response and continue with the processing rules defined in CONNTYPE\_XAUSER\_XACT\_BRANCH\_OPEN Initiator (section 3.3.5.6).

#### Otherwise:

- Attempt to create a new XA Transaction CMP Connection object with the following values:
  - The Connection Type is set to <u>CONNTYPE XAUSER XACT OPEN</u>.
  - The XA Transaction Object is set to the previously found or created XA Transaction Object.
  - The **State** field is set to Awaiting Open Response.
  - The **Action** field is set to Prepare.
- If failed:
  - Return XAER RMERR.
- Set the State field of the XA Transaction Object to Opening.
- Send an XAUSER\_XACT\_MTAG\_OPEN message with the following values:
  - The **guidXaRm** field set to the **Resource Manager Recovery GUID** field of the found **XA Superior Proxy object**.
  - The lenXAIdentifier field of the XA\_UOW structure in the XAUOW field set to the size an XA\_XID structure.
  - The XAIdentifier field of the XA\_UOW structure in the XAUOW field set to the provided XID field.
  - Wait for a response and continue with the processing rules defined in CONNTYPE XAUSER XACT OPEN Initiator (section 3.3.5.3).

## 3.3.4.9 Xa\_recover

The **Xa\_recover** event MUST be signaled with the following arguments:

- XID Array Array into which recovered XIDs are to be placed.
- Count Maximum number of XIDs to be returned.
- RMID Resource Manager ID.
- Flags Flags defined in [XOPEN-DTP] Chapter 4.4.

The **Xa\_recover** event MUST return the following value:

 XA Result - If successful, the number of XIDs being returned. If unsuccessful, a return code defined in [XOPEN-DTP] Chapter 4.5. If the **Xa\_recover** event is signaled, the XA Superior Transaction Manager MUST perform the following actions:

- If the provided **Count** field is less than 1:
  - Return XAER INVAL.
- Attempt to find an XA Superior Proxy object in the XA Superior Proxy Table keyed by the provided RMID.
- If an object found:
  - If the State of the Transaction Manager Connection referenced by the XA Superior Proxy object is not set to Active:
    - Return XAER\_RMFAIL.
  - Otherwise:
    - Create a RequestFlags variable with no flags set initially.
    - SHOULD<</li>
       test if the Recovery Complete field of the found XA Superior Proxy object is set to TRUE and the provided Flags field does not have TMSTARTRSCAN set:
      - Return 0.
    - If TMSTARTRSCAN is set in the provided Flags field:
      - SHOULD<22> set the Recovery Complete field of the found XA Superior Proxy object to FALSE.
      - Set the Recovery Return Number field of the found XA Superior Proxy object to 0.
      - Set the XARECOVER\_START\_SCAN flag in the RequestFlags variable.
    - Otherwise:
      - If TMENDRSCAN is set in the provided Flags field:
        - SHOULD<23> set the Recovery Complete field of the found XA Superior Proxy object to TRUE.
        - MAY<24> set the XARECOVER\_END\_SCAN flag in the RequestFlags variable.
      - Otherwise:
        - Set the XARECOVER CONTINUE SCAN flag in the RequestFlags variable.
        - If the provided Flags field is not set to TMNOFLAGS:
          - SHOULD<<25> return XAER\_INVAL.
      - Set the XARECOVER\_CONTINUE\_SCAN flag in the RequestFlags variable.
    - SHOULD set the Recovery Request Number field of the found XA Superior Proxy object to a minimum value between an implementation-specific value and provided Count.
    - Set the Recovery Max Return field of the found XA Superior Proxy object to the provided Count field.

- Set the Transaction Manager Connection's State to Awaiting Recovery Response.
- Set the Recovery Array field of the found XA Superior Proxy object to reference the provided XID Array.
- Using the Transaction Manager Connection, send an <u>XAUSER CONTROL MTAG RECOVER</u> message with the following values:
  - The **RequestFlags** field is set to the created the RequestFlags variable.
  - The **totalUOWsRequested** field SHOULD be set to a minimum value between an implementation-specific value and the provided Count field.<27>
  - Wait for a response and continue with the processing rules defined in CONNTYPE\_XAUSER\_CONTROL Initiator (section 3.3.5.1).
- Otherwise:
  - Return XAER RMFAIL.

### 3.3.4.10 Xa\_rollback

The **Xa\_rollback** event MUST be signaled with the following arguments:

- XID XA Transaction Branch Identifier.
- RMID Resource Manager ID.
- Flags Flags defined in Chapter 4.4 of [XOPEN-DTP] and section 3.3.1.2 of this document.

The **Xa\_rollback** event MUST return the following value:

XA Result - Return code defined in [XOPEN-DTP] Chapter 4.5.

If the **Xa\_rollback** event is signaled, the XA Superior Transaction Manager MUST perform the following actions:

- If the provided Flags field has TMASYNC set:
  - Return XAER ASYNC.
- Otherwise:
  - Attempt to find an XA Superior Proxy object in the XA Superior Proxy Table keyed by the provided RMID.
  - If an object is not found:
    - Return XAER RMFAIL.
  - Otherwise:
    - Attempt to find an XA Transaction Object in the XA Transaction Table referenced by the XA Superior Proxy object keyed by the provided XID.
    - If an object is found:
      - Use this as the XA Transaction.
    - Otherwise:
      - Attempt to create a new **XA Transaction Object** with the following values:

- The XID field is set to the provided XID.
- The Thread Identifier field is set to the Current Thread ID.
- The Migrate field is set to FALSE.
- The **State** field is set to Suspended.
- If the provided Flags field has TM\_NOTHREADAFFINITY set: <28>
  - Set the Require Thread Affinity field to TRUE.
- Otherwise:
  - Set the **Require Thread Affinity** field to FALSE.
- The Parent XA Superior Proxy object is set to XA Superior Proxy object.
- If failed:
  - Return XAER\_RMERR.
- Otherwise:
  - Use this as the XA Transaction Object.
- If the found **XA Superior Proxy object** has **Branch Isolation** field set to Tight:
  - Create a new XA Transaction CMP Connection object with the following values:
    - The connection type field is set to CONNTYPE XAUSER XACT BRANCH OPEN.
    - The XA Transaction Object is set to created XA Transaction Object.
    - The State field set to Awaiting Open Response.
    - The State field of the XA Transaction Object is set to Opening.
    - The Action field is set to Rollback.
  - Send an XAUSER XACT MTAG OPEN message with the following values:
    - The guidXaRm is set to the Resource Manager Recovery GUID field of the found XA Superior Proxy object.
    - The lenXAIdentifier field of the XA UOW structure (section 2.2.1.4) in the XAUow field is set to size of an XA XID structure (section 2.2.1.3).
    - The XAIdentifier field of the XA\_UOW structure in the XAUow field is set to the provided XID field.
    - Wait for a response and continue with the processing rules defined in CONNTYPE\_XAUSER\_XACT\_BRANCH\_OPEN Initiator (section 3.3.5.6).
- Otherwise:
  - Attempt to create a new XA Transaction CMP Connection object with the following values:
    - The Connection type field is set to CONNTYPE\_XAUSER\_XACT\_OPEN.
    - The XA Transaction Object is set to the created XA Transaction Object.

- The State field is set to Awaiting Open Response.
- The Action field is set to Rollback.
- If failed:
  - Return XAER\_RMERR.
- The State field of the XA Transaction Object is set to Opening.
- Send an XAUSER\_XACT\_MTAG\_OPEN message with the following values:
  - The guidXaRm is set to the Resource Manager Recovery GUID field of the found XA Superior Proxy object.
  - The lenXAIdentifier field of the XA\_UOW structure in the XAUow field is set to the size of an XA XID structure.
  - The XAIdentifier field of the XA\_UOW structure in the XAUow field is set to the provided XID field.
  - Wait for a response and continue with the processing rules defined in CONNTYPE XAUSER XACT OPEN Initiator (section 3.3.5.3).

## 3.3.4.11 Xa\_start

The **Xa\_start** event MUST be signaled with the following arguments:

- XID XA Transaction Branch ID.
- RMID Resource Manager ID.
- Flags Flags defined in [XOPEN-DTP] Chapter 4.4 and section 3.3.1.2 of this document.

The **Xa\_start** event MUST return the following value:

• XA Result - Return code defined in [XOPEN-DTP] Chapter 4.5.

If the **Xa\_start** event is signaled, the XA Superior Transaction Manager MUST perform the following actions:

- If the provided Flags argument has TMASYNC set:
  - Return XAER ASYNC.
- Attempt to find an XA Superior Proxy object in the XA Superior Proxy Table keyed by the provided RMID.
- If an object is not found:
  - Return XAER\_RMFAIL.
- Otherwise:
  - Attempt to find an XA Transaction Object in the XA Transaction Table referenced by the found XA Superior Proxy object keyed by the provided XID.
  - If an object is found:
    - If the provided Flags argument has TMRESUME set:
      - If the **State** field of the found **XA Transaction Object** is set to Suspended:

- If the Migrate field of the found XA Transaction Object is set to TRUE:
  - Attempt to create a new XA Transaction CMP Connection object with the following values:
    - The Connection Type field SHOULD be set to CONNTYPE XAUSER XACT MIGRATE2.<29>
    - The XA Transaction Object is set to the located XA Transaction Object.
    - The **State** field is set to Awaiting Resumption Response.
    - The **State** field of the **XA Transaction Object** is set to Suspended.
    - The **Action** field is set to Resume.
  - If failed:
    - Return XAER\_RMERR.
  - Send an XAUSER XACT MTAG RESUME message with the following values:
    - The guidXaRm field is set to the Resource Manager Recovery GUID field of the found XA Superior Proxy object.
    - The lenXAIdentifier field is set to the size of an XA XID structure (section 2.2.1.3).
    - The **XAIdentifier** field is set to the provided **XID**.
    - The **dwProcessId** field is set to the Current Process ID.
    - The dwThreadId field is set to the Current Thread ID.
    - Wait for a response and continue with the processing rules defined in CONNTYPE\_XAUSER\_XACT\_MIGRATE2 Initiator (section 3.3.5.7).
- Otherwise:
  - Set the State of the found XA Transaction Object to Active.
- Otherwise:
  - Return XAER RMERR.
- Otherwise:
  - If the provided Flags argument does not have TMJOIN set:
    - Return XAER DUPID.
  - Otherwise:
    - If the Require Thread Affinity field of the found XA Transaction Object is set to TRUE, check if the Current Thread ID is set to the Thread Identifier of the found XA Transaction Object.
    - If failed:
      - Return XAER RMERR.
    - Otherwise:

- If the State field of the found XA Transaction Object is set to Suspended:
  - SHOULD set the State field of the XA Transaction Object to Active.<30>
  - Return XA\_OK.
- Otherwise:
  - Return XAER RMERR.
- Otherwise:
  - If the provided Flags argument has TMRESUME set:
    - MAY return XAER NOTA.
    - Attempt to create a new **XA Transaction Object** with the following values:
      - The XID field is set to the provided XID.
      - The **Thread Identifier** field is set to the Current Thread ID.
      - The **Migrate** field is set to FALSE.
      - The **State** field is set to Suspended.
      - The Require Thread Affinity field SHOULD be set to whether the Flags argument does not have TM\_NOTHREADAFFINITY set. <31>
      - The Parent XA Superior Proxy object is set to the found XA Superior Proxy object.
    - If failed:
      - Return XAER\_RMERR.
    - Otherwise:
      - Attempt to create XA Transaction CMP Connection object with the following values:
        - The Connection type field SHOULD be set to CONNTYPE\_XAUSER\_XACT\_MIGRATE2.<32>
        - The XA Transaction Object is set to the created XA Transaction Object.
        - The State field is set to Awaiting Resumption Response.
        - The State field of the created XA Transaction Object is set to Suspended.
        - The Action field is set to Resume.
      - If failed:
        - Return XAER RMERR.
      - Send an XAUSER\_XACT\_MTAG\_RESUME message with the following values:
        - The guidXaRm field is set to the Resource Manager Recovery GUID field of the found XA Superior Proxy object.
        - The lenXAIdentifier field is set to the size of an XA\_XID structure.

- The XAIdentifier field is set to the provided XID.
- The dwProcessId field is set to the Current Process ID.
- The **dwThreadId** field is set to the Current Thread ID.
- Wait for a response and continue with the processing rules defined in CONNTYPE\_XAUSER\_XACT\_MIGRATE2 Initiator (section 3.3.5.7).

- Attempt to create a new XA Transaction Object with the following values:
  - The XID field is set to the provided XID.
  - The **Thread Identifier** field is set to the Current Thread ID.
  - The **Migrate** field is set to FALSE.
  - The State field is set to Idle.
  - The Require Thread Affinity field SHOULD be set to whether the Flags argument does not have TM\_NOTHREADAFFINITY set.<a><33></a>
  - The Parent XA Superior Proxy object is set to the found XA Superior Proxy object.
- If failed:
  - Return XAER\_RMERR.
- Otherwise:
  - If the found XA Superior Proxy object has the Branch Isolation field set to Tight:
    - If the provided Flags argument has TMJOIN set:
      - Create a new XA Transaction CMP Connection object with the following values:
        - The Connection type is set to CONNTYPE XAUSER XACT BRANCH OPEN.
        - The XA Transaction Object is set to the created XA Transaction Object.
        - The State field is set to Awaiting Open Response.
        - The State field of the XA Transaction Object is set to Opening.
        - The **Action** field is set to None.
      - Send an XAUSER XACT MTAG OPEN message with the following values:
        - The guidXaRm is set to the Resource Manager Recovery GUID field of the found XA Superior Proxy object.
        - The lenXAIdentifier field of the XA UOW structure in the XAUow field is set to size of an XA\_XID structure.

- The XAIdentifier field of the XA\_UOW structure in the XAUow field is set to the provided XID field.
- Wait for a response and continue with the processing rules defined in CONNTYPE XAUSER XACT BRANCH OPEN Initiator (section 3.3.5.6).

- Attempt to create a new XA Transaction CMP Connection object with the following values:
  - The Connection Type is set to CONNTYPE XAUSER XACT BRANCH START.
  - The XA Transaction Object is set to the created XA Transaction Object.
  - The State field of the XA Transaction Object is set to Starting.
  - The **State** field is set to Awaiting Start Response.
  - The Action field is set to None.
- If failed:
  - Return XAER RMERR.
- Send an XAUSER XACT MTAG START message with the following values:
  - The guidXaRm field is set to the Resource Manager Recovery GUID field of the found XA Superior Proxy object.
  - The lenXAIdentifier field of the XA\_UOW structure in the XAUow field is set to size of an XA\_XID structure.
  - The XAIdentifier field of the XA\_UOW structure in the XAUow field is set to the provided XID field.
  - The isoLevel field is set to ISOLATIONLEVEL\_ISOLATED.
  - The Timeout field is set to the Transaction Timeout field of the found XA Superior Proxy object.
  - If the TM field of the found XA Superior Proxy is not set to "":
    - Set the szDesc field of the message to "Transaction", appended if possible.
  - Otherwise:
    - Set the szDesc field of the message to "XA Transaction".
  - The isoFlags field is set to 0.
  - Wait for a response and continue with the processing rules defined in CONNTYPE\_XAUSER\_XACT\_BRANCH\_START Initiator (section 3.3.5.5).
- Otherwise:
  - If the provided Flags argument has TMJOIN set:

- Attempt to create a new XA Transaction CMP Connection object with the following values:
  - The Connection type is set to CONNTYPE\_XAUSER\_XACT\_OPEN.
  - The XA Transaction Object is set to the created XA Transaction Object.
  - The State is set to Awaiting Open Response.
  - The Action is set to None.
- If failed:
  - Return XAER RMERR.
- Set the State of the created XA Transaction Object to Opening.
- Send an XAUSER\_XACT\_MTAG\_OPEN message with the following values:
  - The guidXaRm is set to the Resource Manager Recovery GUID field of the found XA Superior Proxy object.
  - The lenXAIdentifier field of the XA\_UOW structure in the XAUow field is set to size of an XA\_XID structure.
  - The XAIdentifier field of the XA\_UOW structure in the XAUow field is set to the provided XID field.
  - Wait for a response and continue with the processing rules defined in CONNTYPE\_XAUSER\_XACT\_OPEN Initiator (section 3.3.5.3).

- Attempt to create a new XA Transaction CMP Connection object with the following values:
  - The Connection type is set to CONNTYPE\_XAUSER\_XACT\_START.
  - The XA Transaction Object is set to the created XA Transaction Object.
  - The **State** field is set to Awaiting Start Response.
  - The **Action** field is set to None.
- If failed:
  - Return XAER RMERR.
- The State of the created XA Transaction Object is set to Starting.
- Send an XAUSER\_XACT\_MTAG\_START message with the following values:
  - The guidXaRm field is set to the Resource Manager Recovery GUID field of the found XA Superior Proxy object.
  - The lenXAIdentifier field of the XA\_UOW structure in the XAUow field is set to size of an XA\_XID structure.

- The XAIdentifier field of the XA\_UOW structure in the XAUow field is set to the provided XID field.
- The isoLevel field is set to ISOLATIONLEVEL\_ISOLATED.
- The Timeout field is set to the Transaction Timeout field of the found XA Superior Proxy object.
- If the TM field of the found XA Superior Proxy is not set to "":
  - Set the szDesc field of the message to "Transaction", appended if possible.
- Otherwise:
  - Set the szDesc field of the message to "XA Transaction".
- The isoFlags field is set to 0.
- Wait for a response and continue with the processing rules defined in CONNTYPE\_XAUSER\_XACT\_START Initiator (section 3.3.5.2).

# 3.3.5 Processing Events and Sequencing Rules

### 3.3.5.1 CONNTYPE\_XAUSER\_CONTROL Initiator

This is an XA Superior Proxy CMP Connection.

For all messages received in this <u>Connection Type</u>, the XA Superior Transaction Manager Facet MUST process the message as specified in section <u>3.1</u>. The XA Superior Transaction Manager Facet MUST also follow the processing rules specified in the following sections.

### 3.3.5.1.1 Receiving an XAUSER\_CONTROL\_MTAG\_CREATE\_NO\_MEM Message

When the XA Superior Transaction Manager receives the following:

XAUSER CONTROL MTAG CREATE NO MEM

It MUST perform the following actions:

- If the **State** field of the receiving **XA Superior Proxy CMP Connection** is set to Awaiting Creation Response:
  - Return XAER\_RMERR from xa\_open call.
  - Signal the **Disconnect Connection** event using the receiving connection as the argument.
- Otherwise:
  - Signal the **Disconnect Connection** event using the receiving connection as the argument.

## 3.3.5.1.2 Receiving an XAUSER\_CONTROL\_MTAG\_CREATED Message

When the XA Superior Transaction Manager receives an <u>XAUSER CONTROL MTAG CREATED</u> message, it MUST perform the following actions:

- If the **State** field of receiving XA Superior Proxy CMP Connection is set to Awaiting Creation Response:
  - Set the State field of receiving XA Superior Proxy CMP Connection to Active.

- Add the XA Superior Proxy object referenced by receiving connection to XA Superior Proxy
  Table with the key set to the value of the Resource Manager ID field of the XA Superior
  Proxy object.
- Return XA OK from xa\_open call.
- Otherwise:
  - Signal the **Disconnect Connection** event using the receiving connection as the argument.

# 3.3.5.1.3 Receiving an XAUSER CONTROL MTAG RECOVER NO MEM Message

When the XA Superior Transaction Manager receives an XAUSER CONTROL MTAG RECOVER NO MEM message, it MUST perform the following actions:

- If the **State** field of the receiving XA Superior Proxy CMP Connection is set to Awaiting Recovery Response:
  - Return XAER\_RMFAIL from xa\_recover call.
  - Set the State field of the receiving connection to Active.
  - Signal the Disconnect Connection event using the receiving connection as the argument.
  - Remove the XA Superior Proxy object referenced by receiving connection from XA Superior Proxy Table.
- Otherwise:
  - Signal the **Disconnect Connection** event using the receiving connection as the argument.
  - Remove the XA Superior Proxy object referenced by receiving connection from XA Superior Proxy Table.

# 3.3.5.1.4 Receiving an XAUSER\_CONTROL\_MTAG\_RECOVER\_REPLY Message

When the XA Superior Transaction Manager receives an XAUSER\_CONTROL\_MTAG\_RECOVER\_REPLY message, it MUST perform the following actions:

- If the **State** of the receiving Connection is not set to Awaiting Recovery Response (section 3.3.1.3.4):
  - Signal the **Disconnect Connection** event using the receiving connection as the argument.
  - Remove the XA Superior Proxy object referenced by the receiving connection from the XA Superior Proxy Table.
- Otherwise:
  - Set the **State** of the receiving connection to Active.
  - If the ulTotalUoWs field of the message is greater than Recovery Request Number, the XA Superior Transaction Manager SHOULD perform the following actions:
    - SHOULD<34> return XAER\_RMFAIL from an xa\_recover call.
    - Signal the **Disconnect Connection** event using the receiving connection as the argument.
    - Remove the XA Superior Proxy object referenced by the receiving connection from the XA Superior Proxy Table.

- If the **ReplyFlags** field of the message has XARECOVER END OF RECS set:
  - Set the Recovery Complete field of the XA Superior Proxy object referenced by the receiving connection.
  - Copy the ulTotalUoWs field of the message number of XIDs from the UoW\_Recs field of the message to the Recovery Array of the XA Superior Proxy object referenced by the receiving connection.
  - Increment the Recovery Return Number field of the XA Superior Proxy object referenced by the receiving connection by the ulTotalUoWs field of the message.
  - If the Recovery Return Number field of the XA Superior Proxy object referenced by the receiving connection is set to the value of the Recovery Max Return field of the XA Superior Proxy object referenced by the receiving connection or the ulTotalUoWs field of the message is less than the Recovery Request Number field of the XA Superior Proxy object referenced by the receiving connection:
    - Return the Recovery Return Number field of the XA Superior Proxy object referenced by the receiving connection from xa\_recover.
    - Signal the **Disconnect Connection** event using the receiving connection as the argument.

- Set the Recovery Request Number field of the XA Superior Proxy object referenced by the receiving connection to the minimum value between an implementation-specific value and the difference between the Recovery Max Return field of the XA Superior Proxy Object referenced by the receiving connection and the Recovery Return Number field of the XA Superior Proxy Object referenced by the receiving connection.<35>
- Send an XAUSER\_CONTROL\_MTAG\_RECOVER message (section <u>2.2.4.2.4</u>) with the following values:
  - The RequestFlags field is set to XARECOVER\_CONTINUE\_SCAN.
  - The totalUOWsRequested field is set to the Recovery Request Number of the XA Superior Proxy object referenced by the receiving connection.
- Set the State of the receiving connection to Awaiting Recovery Response (section 3.3.1.3.4).

## 3.3.5.1.5 Connection Disconnected

When a <u>CONNTYPE XAUSER CONTROL</u> connection (section 2.2.4.2) is disconnected, it MUST perform the following actions:

- If the **State** field of the receiving **XA Superior Proxy CMP Connection** is set to Awaiting Creation Response (section 3.3.1.3.2):
  - Return XAER\_RMERR from xa\_open call.
  - Signal the **Disconnect Connection** event using the receiving connection as the argument.
- Otherwise, if the State field of the receiving XA Superior Proxy CMP Connection is set to Awaiting Recovery Response (section 3.3.1.3.4):
  - Return XAER RMFAIL from the xa\_recover call.
  - Signal the **Disconnect Connection** event using the receiving connection as the argument.

- Remove the XA Superior Proxy object referenced by the receiving connection from the XA Superior Proxy Table.
- Otherwise:
  - Signal the **Disconnect Connection** event using the receiving connection as the argument.

# 3.3.5.2 CONNTYPE\_XAUSER\_XACT\_START Initiator

This is an XA Transaction CMP Connection.

For all messages received in this <u>Connection Type</u>, the XA Superior Transaction Manager Facet MUST process the message as specified in section <u>3.1</u>. The XA Superior Transaction Manager Facet MUST also follow the processing rules specified in the following sections.

## 3.3.5.2.1 Receiving an XAUSER\_XACT\_MTAG\_STARTED Message

When the XA Superior Transaction Manager receives an <u>XAUSER\_XACT\_MTAG\_STARTED</u> message, it MUST perform the following actions:

- If the **State** field of the receiving **XA Transaction CMP Connection object** is set to Awaiting Start Response:
  - Set the Transaction Identifier of XA Transaction Object referenced by receiving connection to the guidTx field of the message.
  - Set the **State** of the receiving connection to Active.
  - Set the State of XA Transaction Object referenced by receiving connection to Active.
  - Add the XA Transaction Object referenced by receiving connection to XA Transaction
     Table referenced by the Parent XA Superior Proxy referenced by the XA Transaction Object.
  - Return XA\_OK from xa\_start call.
- Otherwise:
  - Signal the Disconnect Connection event using the receiving connection as the argument.

## 3.3.5.2.2 Receiving an XAUSER\_XACT\_MTAG\_START\_NO\_MEM Message

When the XA Superior Transaction Manager receives an <u>XAUSER\_XACT\_MTAG\_START\_NO\_MEM</u> message, it MUST perform the following actions:

- If the **State** field of the receiving XA Transaction CMP Connection is set to Awaiting Start Response:
  - Return XAER RMERR from xa\_start call.
  - Signal the **Disconnect Connection** event using the receiving connection as the argument.
- Otherwise:
  - Signal the **Disconnect Connection** event using the receiving connection as the argument.

## 3.3.5.2.3 Receiving an XAUSER\_XACT\_MTAG\_START\_LOG\_FULL Message

When the XA Superior Transaction Manager receives an <u>XAUSER\_XACT\_MTAG\_START\_LOG\_FULL</u> message, it MUST perform the following actions:

- If the **State** field of the receiving XA Transaction CMP Connection is set to Awaiting Start Response:
  - Return XAER\_RBTRANSIENT from xa\_start call.
  - Signal the **Disconnect Connection** event using the receiving connection as the argument.
- Otherwise:
  - Signal the **Disconnect Connection** event using the receiving connection as the argument.

## 3.3.5.2.4 Receiving an XAUSER\_XACT\_MTAG\_START\_DUPLICATE Message

When the XA Superior Transaction Manager receives an <u>XAUSER\_XACT\_MTAG\_START\_DUPLICATE</u> message, it MUST perform the following actions:

- If the **State** field of the receiving XA Transaction CMP Connection is set to Awaiting Start Response:
  - Return XAER\_DUPID from xa\_start call.
  - Signal the **Disconnect Connection** event using the receiving connection as the argument.
- Otherwise:
  - Signal the **Disconnect Connection** event using the receiving connection as the argument.

#### 3.3.5.2.5 Connection Disconnected

When a <u>CONNTYPE XAUSER XACT START</u> connection (section 2.2.4.3) is disconnected, the XA Superior Transaction Manager MUST perform the following actions:

- If the **State** field of the receiving **XA Transaction CMP Connection** is set to Awaiting Start Response (section 3.3.1.4.2):
  - Return XAER RMFAIL from xa\_start call.
- Disconnect the receiving connection.

## 3.3.5.3 CONNTYPE\_XAUSER\_XACT\_OPEN Initiator

## 3.3.5.3.1 Receiving an XAUSER\_XACT\_MTAG\_OPENED Message

When the XA Superior Transaction Manager receives an <u>XAUSER\_XACT\_MTAG\_OPENED</u> message, it MUST perform the following actions:

- If the **State** field of the receiving XA Transaction CMP Connection is set to Awaiting Open Response:
  - Set the Transaction Identifier field of the XA Transaction Object referenced by receiving connection to the guidTx field of the message.
  - Set the receiving connection state to Processing Opened Response.
  - Set the State field of the XA Transaction Object referenced by receiving connection to Active.
  - Add the **XA Transaction Object** referenced by receiving connection to the **XA Transaction Table** referenced by the Parent XA Superior Proxy referenced by the **XA Transaction Object**.

- If the Action field of the receiving Connection is set to Prepare:
  - Set the **State** field of the receiving connection to Awaiting Prepare Response.
  - Set the State field of XA Transaction Object referenced by receiving connection to Preparing.
  - Send an XAUSER XACT MTAG PREPARE message with the following values:
    - The **fSinglePhase** field set to 0x00000000.
- Otherwise if the Action field of the receiving Connection is set to Prepare Single Phase:
  - Set the State field of the receiving connection to Awaiting Prepare Response.
  - Set the State field of the XA Transaction Object referenced by receiving connection to Preparing.
  - Send an XAUSER\_XACT\_MTAG\_PREPARE message with the following values:
    - The fSinglePhase field set to 0x00000001.
- Otherwise if the Action field of the receiving Connection is set to Commit:
  - Set the **State** of the receiving connection to Awaiting Commit Response.
  - Set the State field of the XA Transaction Object referenced by receiving connection to Committing.
  - Send an XAUSER XACT MTAG COMMIT message.
- Otherwise if the Action field of the receiving Connection is set to Rollback:
  - Set the **State** field of the receiving connection to Awaiting Abort Response.
  - Set the State field of the XA Transaction Object referenced by receiving connection to Aborting.
  - Send an XAUSER XACT MTAG ABORT message.
- Otherwise:
  - Signal the Disconnect Connection event using the receiving connection as the argument.

# 3.3.5.3.2 Receiving an XAUSER\_XACT\_MTAG\_OPEN\_NOT\_FOUND Message

When the XA Superior Transaction Manager receives an XAUSER XACT MTAG OPEN NOT FOUND message, it MUST perform the following actions:

- If the **State** of receiving XA Transaction CMP Connection is set to Awaiting Open Response:
  - Return XAER\_NOTA from originating XA call.
  - Signal the **Disconnect Connection** event using the receiving connection as the argument.

# 3.3.5.3.3 Receiving an XAUSER\_XACT\_MTAG\_REQUEST\_COMPLETED Message

When the XA Superior Transaction Manager receives an <a href="XAUSER XACT\_MTAG\_REQUEST\_COMPLETED">XAUSER XACT\_MTAG\_REQUEST\_COMPLETED</a> message, it MUST perform the following actions:

• If the **State** field of the receiving Connection is set to Awaiting Prepare Response:

- Set the State field of the XA Transaction Object to Prepared.
- Signal the **Disconnect Connection** event using the receiving Connection as the argument.
- Return XA\_OK from xa\_prepare call.
- If the State field of the receiving Connection is set to Awaiting Commit Response:
  - Set the State field of the XA Transaction Object to Complete.
  - Signal the **Disconnect Connection** event using the receiving Connection as the argument.
  - Remove the XA Transaction Object from the XA Transaction Table referenced by the Parent XA Superior Proxy object referenced by the XA Transaction Object.
  - Return XA OK from xa\_commit call.
- If the State field of the receiving Connection is set to Awaiting Abort Response:
  - Set the State field of the XA Transaction Object to Complete.
  - Signal the **Disconnect Connection** event using the receiving Connection as the argument.
  - Remove the XA Transaction Object from the XA Transaction Table referenced by the Parent XA Superior Proxy object referenced by the XA Transaction Object.
  - Return XA\_OK from xa\_rollback call.

## 3.3.5.3.4 Receiving an XAUSER\_XACT\_MTAG\_PREPARE\_ABORT Message

When the XA Superior Transaction Manager receives an **XAUSER XACT MTAG PREPARE ABORT** message, it MUST perform the following actions:

- If Receiving connection, State is Awaiting Prepare Response:
  - Set the State field of the XA Transaction Object to Complete.
  - Signal the **Disconnect Connection** event using the receiving Connection as the argument.
  - Remove the XA Transaction Object from the XA Transaction Table referenced by the Parent XA Superior Proxy object referenced by the XA Transaction Object.
  - Return XA\_RBROLLBACK from xa\_prepare call.

# 3.3.5.3.5 Receiving an XAUSER\_XACT\_MTAG\_PREPARE\_SINGLEPHASE\_INDOUBT Message

When the XA Superior Transaction Manager receives an <a href="XAUSER XACT MTAG PREPARE SINGLEPHASE INDOUBT">XAUSER XACT MTAG PREPARE SINGLEPHASE INDOUBT</a> message, it MUST perform the following actions:

- If the **State** field of the receiving connection is set to Awaiting Prepare Response:
  - Set the **State** field of the **XA Transaction Object** to Complete.
  - Signal the **Disconnect Connection** event using the receiving Connection as the argument.
  - Remove the XA Transaction Object from the XA Transaction Table referenced by the Parent XA Superior Proxy object referenced by the XA Transaction Object.
  - Return XA RBPROTO from xa\_prepare call.

# 3.3.5.3.6 Receiving an XAUSER\_XACT\_MTAG\_REQUEST\_FAILED\_BAD\_PROTOCOL Message

When the XA Superior Transaction Manager receives an <a href="mailto:xauser-xact\_mtag-request\_failed\_bad\_protocol">XAUSER\_XACT\_MTAG\_REQUEST\_FAILED\_BAD\_PROTOCOL</a> message, it MUST perform the following actions:

- If the **State** field of the receiving connection is set to Awaiting Prepare Response:
  - Set the State field of the XA Transaction Object to Complete.
  - Signal the **Disconnect Connection** event using the receiving Connection as the argument.
  - Remove the XA Transaction Object from the XA Transaction Table referenced by the Parent XA Superior Proxy object referenced by the XA Transaction Object.
  - Return XAER\_PROTO from xa\_prepare call.
- If the State field of the receiving connection is set to Awaiting Commit Response:
  - Set the State field of the XA Transaction Object to Complete.
  - Signal the **Disconnect Connection** event using the receiving Connection as the argument.
  - Remove the XA Transaction Object from the XA Transaction Table referenced by the Parent XA Superior Proxy object referenced by the XA Transaction Object.
  - Return XAER\_PROTO from xa\_commit call.
- If the State field of the receiving connection is set to Awaiting Abort Response:
  - Set the **State** field of the **XA Transaction Object** to Complete.
  - Signal the **Disconnect Connection** event using the receiving Connection as the argument.
  - Remove the XA Transaction Object from the XA Transaction Table referenced by the Parent XA Superior Proxy object referenced by the XA Transaction Object.
  - Return XAER\_PROTO from xa\_rollback call.

#### 3.3.5.3.7 Connection Disconnected

When a CONNTYPE\_XAUSER\_XACT\_OPEN connection (section <u>2.2.4.5</u>) is disconnected, the XA Superior Transaction Manager MUST perform the following actions:

- If the State field of the receiving connection is set to Awaiting Open Response:
  - Disconnect the receiving Connection.
  - Return XA\_RBCOMMFAIL from the originating XA call.
- If the State field of the receiving connection is set to Awaiting Prepare Response:
  - Set the State field of the XA Transaction Object to Complete.
  - Disconnect the receiving Connection.
  - Remove the XA Transaction Object from the XA Transaction Table referenced by the Parent XA Superior Proxy object referenced by the XA Transaction Object.
  - Return XA\_RBCOMMFAIL from xa\_prepare call.

- If the **State** field of the receiving connection is set to Awaiting Commit Response:
  - Set the State field of the XA Transaction Object to Complete.
  - Disconnect the receiving Connection.
  - Remove the XA Transaction Object from the XA Transaction Table referenced by the Parent XA Superior Proxy object referenced by the XA Transaction Object.
  - SHOULD return XAER\_RMFAIL from xa\_commit call.<36>
- If the State field of the receiving connection is set to Awaiting Abort Response:
  - Set the State field of the XA Transaction Object to Complete.
  - Disconnect receiving Connection.
  - Remove the XA Transaction Object from the XA Transaction Table referenced by the Parent XA Superior Proxy object referenced by the XA Transaction Object.
  - SHOULD return XAER RMFAIL from xa rollback call.<37>

# 3.3.5.4 CONNTYPE\_XAUSER\_XACT\_MIGRATE Initiator

# 3.3.5.4.1 Receiving an XAUSER\_XACT\_MTAG\_SUSPEND\_WITH\_MIGRATE\_DONE Message

When the XA Superior Transaction Manager receives an <a href="XAUSER\_XACT\_MTAG\_SUSPEND\_WITH\_MIGRATE\_DONE">XAUSER\_XACT\_MTAG\_SUSPEND\_WITH\_MIGRATE\_DONE</a> message, it MUST perform the following actions:

- If the **State** field of the **XA Transaction Object** referenced by the receiving connection is set to Suspended:
  - Set the Migrate field of the XA Transaction Object to TRUE.
  - Return XA\_OK from xa\_end.
  - Set the connection state to Ended.

# 3.3.5.4.2 Receiving an XAUSER\_XACT\_MTAG\_RESUME\_DONE Message

When the XA Superior Transaction Manager receives an **XAUSER\_XACT\_MTAG\_RESUME\_DONE** message (section <u>2.2.4.7.2</u>), it MUST perform the following actions:

- If the State field of the XA Transaction Object referenced by the receiving connection is set to Suspended:
  - Leave the Transaction Identifier field of the XA Transaction referenced by the receiving connection uninitialized. The behavior is different for the same event on a CONNTYPE\_XAUSER\_XACT\_MIGRATE2 connection (section 3.3.5.7.2).
  - Set the State field of the XA Transaction Object referenced by the receiving connection to Active.
  - Insert the XA Transaction Object in the XA Transaction Table referenced by the Parent XA Superior Proxy object referenced by the XA Transaction Object.
  - Return XA\_OK from xa\_start call.

- Set the connection state to Ended.
- Otherwise:
  - Signal the **Disconnect Connection** event using the receiving Connection as the argument.

# 3.3.5.4.3 Receiving an XAUSER\_XACT\_MTAG\_TRANSACTION\_NOT\_SUSPENDED Message

When the XA Superior Transaction Manager receives an <a href="XAUSER XACT MTAG TRANSACTION NOT SUSPENDED">XAUSER XACT MTAG TRANSACTION NOT SUSPENDED</a> message, it MUST perform the following actions:

- If the State field of the XA Transaction Object referenced by the receiving connection is set to Suspended:
  - Signal the **Disconnect Connection** event using the receiving Connection as the argument.
  - Return XAER PROTO from xa\_start call.
- Otherwise:
  - Signal the **Disconnect Connection** event using the receiving Connection as the argument.

# 3.3.5.4.4 Receiving an XAUSER\_XACT\_MTAG\_OPEN\_NOT\_FOUND Message

When the XA Superior Transaction Manager receives an XAUSER XACT MTAG OPEN NOT FOUND message, it MUST perform the following actions:

- If the **State** field of the **XA Transaction Object** referenced by the receiving connection is set to Suspended:
  - Signal the **Disconnect Connection** event using the receiving Connection as the argument.
  - Return XAER\_NOTA from xa\_start call.
- Otherwise:
  - Signal the **Disconnect Connection** event using the receiving Connection as the argument.

### 3.3.5.4.5 Receiving an XAUSER XACT MTAG START NO MEM Message

When the XA Superior Transaction Manager receives an <u>XAUSER\_XACT\_MTAG\_START\_NO\_MEM</u> message, it MUST perform the following actions:

- If the **State** field of the **XA Transaction Object** referenced by the receiving connection is set to Suspended:
  - Signal the **Disconnect Connection** event using the receiving Connection as the argument.
  - Return XAER\_RMERR from xa\_start call.
- Otherwise:
  - Signal the **Disconnect Connection** event using the receiving Connection as the argument.

# 3.3.5.4.6 Connection Disconnected

When a CONNTYPE\_XAUSER\_XACT\_MIGRATE connection (section <u>2.2.4.7</u>) is disconnected, the XA Superior Transaction Manager MUST perform the following actions:

- If the **State** field of the **XA Transaction Object** referenced by the receiving connection is set to **Suspended**:
  - Disconnect the receiving connection.
  - Return XAER NOTA from xa\_start call.
- Otherwise:
  - Disconnect the receiving connection.

# 3.3.5.5 CONNTYPE\_XAUSER\_XACT\_BRANCH\_START Initiator

# 3.3.5.5.1 Receiving an XAUSER\_XACT\_MTAG\_STARTED Message

When the XA Superior Transaction Manager receives an <u>XAUSER\_XACT\_MTAG\_STARTED</u> message, it MUST perform the following actions:

- If the State field of the receiving XA Transaction CMP Connection object is set to Awaiting Start Response:
  - Set the Transaction Identifier field of the XA Transaction Object referenced by receiving connection to the guidTx field of the message.
  - Set the **State** field of the receiving connection to Active.
  - Set the State field of the XA Transaction Object referenced by receiving connection to Active.
  - Add the XA Transaction Object referenced by the receiving connection to the XA
     Transaction Table, referenced by the Parent XA Superior Proxy object referenced by the XA Transaction Object.
  - Return XA\_OK from xa\_start call.
- Otherwise:
  - Signal the **Disconnect Connection** event using the receiving Connection as the argument.

## 3.3.5.5.2 Receiving an XAUSER\_XACT\_MTAG\_START\_NO\_MEM Message

When the XA Superior Transaction Manager receives an <u>XAUSER\_XACT\_MTAG\_START\_NO\_MEM</u> message, it MUST perform the following actions:

- If the State field of the receiving XA Transaction CMP Connection object is set to Awaiting Start Response:
  - Return XAER RMERR from xa\_start call.
  - Signal the **Disconnect Connection** event using the receiving Connection as the argument.
- Otherwise:
  - Signal the **Disconnect Connection** event using the receiving Connection as the argument.

## 3.3.5.5.3 Receiving an XAUSER\_XACT\_MTAG\_START\_LOG\_FULL Message

When the XA Superior Transaction Manager receives an <u>XAUSER\_XACT\_MTAG\_START\_LOG\_FULL</u> message, it MUST perform the following actions:

- If the **State** field of the receiving **XA Transaction CMP Connection object** is set to Awaiting Start Response:
  - Return XA\_RBTRANSIENT from xa\_start call.
  - Signal the **Disconnect Connection** event using the receiving Connection as the argument.
- Otherwise:
  - Signal the **Disconnect Connection** event using the receiving Connection as the argument.

## 3.3.5.5.4 Receiving an XAUSER\_XACT\_MTAG\_START\_DUPLICATE Message

When the XA Superior Transaction Manager receives an <u>XAUSER\_XACT\_MTAG\_START\_DUPLICATE</u> message, it MUST perform the following actions:

- If the **State** field of the receiving **XA Transaction CMP Connection object** is set to Awaiting Start Response:
  - Return XAER\_DUPID from xa\_start call.
  - Signal the Disconnect Connection event using the receiving Connection as the argument.
- Otherwise:
  - Signal the **Disconnect Connection** event using the receiving Connection as the argument.

#### 3.3.5.5.5 Connection Disconnected

When a CONNTYPE\_XAUSER\_XACT\_BRANCH\_START connection (section 2.2.4.4) is disconnected, the XA Superior Transaction Manager MUST perform the following actions:

- If the **State** field of the receiving **XA Transaction CMP Connection object** is set to Awaiting Start Response (section <u>3.3.1.7.2</u>):
  - Return XAER RMFAIL from xa\_start call.
  - Disconnect the receiving connection.
- Otherwise:
  - Disconnect the receiving connection.

# 3.3.5.6 CONNTYPE\_XAUSER\_XACT\_BRANCH\_OPEN Initiator

# 3.3.5.6.1 Receiving an XAUSER\_XACT\_MTAG\_OPENED Message

When the XA Superior Transaction Manager receives an <u>XAUSER\_XACT\_MTAG\_OPENED</u> message, it MUST perform the following actions:

- If the **State** field of the receiving **XA Transaction CMP Connection object** is set to Awaiting Open Response:
  - Set **Transaction Identifier** of **XA Transaction Object** referenced by receiving connection to the **guidTx** field of the message.
  - Set the **State** of the receiving Connection to Processing Opened Response.
  - Set the State field of the XA Transaction Object referenced by receiving connection to Active.

- If the Action field of the receiving Connection is set to Prepare:
  - Set the **State** field of the receiving connection to Awaiting Prepare Response.
  - Set the State field of the XA Transaction Object referenced by receiving connection to Preparing.
  - Send an XAUSER XACT MTAG PREPARE message with the following values:
    - The fSinglePhase field is set to 0x00000000.
- Otherwise, if the Action field of the receiving Connection is set to Prepare Single Phase:
  - Set the **State** of the receiving connection to Awaiting Prepare Response.
  - Set the State field of the XA Transaction Object referenced by receiving connection to Preparing.
  - Send an XAUSER\_XACT\_MTAG\_PREPARE message with the following values:
    - The **fSinglePhase** field is set to 0x0000001.
- Otherwise, if the Action field of the receiving Connection is set to Commit:
  - Set the **State** of the receiving connection to Awaiting Commit Response.
  - Set the State field of the XA Transaction Object referenced by receiving connection to Committing.
  - Send an XAUSER XACT MTAG COMMIT message.
- Otherwise, if the Action field of the receiving Connection is set to Rollback:
  - Set the **State** of the receiving connection to Awaiting Abort Response.
  - Set State of XA Transaction Object referenced by the receiving Connection to Aborting.
  - Send an XAUSER XACT MTAG ABORT message.
- Otherwise:
  - Signal the **Disconnect Connection** event using the receiving Connection as the argument.

# 3.3.5.6.2 Receiving an XAUSER\_XACT\_MTAG\_OPEN\_NOT\_FOUND Message

When the XA Superior Transaction Manager receives an XAUSER XACT MTAG OPEN NOT FOUND message, it MUST perform the following actions:

- If the **State** field of the receiving **XA Transaction CMP Connection object** is set to Awaiting Open Response:
  - Return XAER NOTA from originating XA call.
  - Signal the **Disconnect Connection** event using the receiving Connection as the argument.

# 3.3.5.6.3 Receiving an XAUSER\_XACT\_MTAG\_REQUEST\_COMPLETED Message

When the XA Superior Transaction Manager receives an <u>XAUSER\_XACT\_MTAG\_REQUEST\_COMPLETED</u> message, it MUST perform the following actions:

• If the **State** field of the receiving Connection is set to Awaiting Prepare Response:

- Set the **State** field of the **XA Transaction Object** to Prepared.
- Signal the **Disconnect Connection** event using the receiving Connection as the argument.
- Return XA\_OK from xa\_prepare call.
- If the State field of the receiving Connection is set to Awaiting Commit Response:
  - Set the State field of the XA Transaction Object to Complete.
  - Signal the **Disconnect Connection** event using the receiving Connection as the argument.
  - Remove the XA Transaction Object from the XA Transaction Table referenced by the Parent XA Superior Proxy object referenced by the XA Transaction Object.
  - Return XA OK from xa\_commit call.
- If the **State** field of the receiving Connection is set to Awaiting Abort Response:
  - Set the State field of the XA Transaction Object to Complete.
  - Signal the **Disconnect Connection** event using the receiving Connection as the argument.
  - Remove the XA Transaction Object from the XA Transaction Table referenced by the Parent XA Superior Proxy object referenced by the XA Transaction Object.
  - Return XA\_OK from xa\_rollback call.

## 3.3.5.6.4 Receiving an XAUSER\_XACT\_MTAG\_PREPARE\_ABORT Message

When the XA Superior Transaction Manager receives an XAUSER XACT MTAG PREPARE ABORT message, it MUST perform the following actions:

- If the State field of the receiving Connection is set to Awaiting Prepare Response:
  - Set the State field of the XA Transaction Object to Complete.
  - Signal the **Disconnect Connection** event using the receiving Connection as the argument.
  - Remove the XA Transaction Object from the XA Transaction Table referenced by the Parent XA Superior Proxy object referenced by the XA Transaction Object.
  - Return XA\_RBROLLBACK from xa\_prepare.

# 3.3.5.6.5 Receiving an XAUSER\_XACT\_MTAG\_PREPARE\_SINGLEPHASE\_INDOUBT Message

When the XA Superior Transaction Manager receives an <a href="XAUSER XACT MTAG PREPARE SINGLEPHASE INDOUBT">XAUSER XACT MTAG PREPARE SINGLEPHASE INDOUBT</a> message, it MUST perform the following actions:

- If the State field of the receiving Connection is set to Awaiting Prepare Response:
  - Set the **State** field of the **XA Transaction Object** to Complete.
  - Signal the **Disconnect Connection** event using the receiving Connection as the argument.
  - Remove the XA Transaction Object from the XA Transaction Table referenced by the Parent XA Superior Proxy object referenced by the XA Transaction Object.
  - Return XA RBPROTO from xa\_prepare.

# 3.3.5.6.6 Receiving an XAUSER\_XACT\_MTAG\_REQUEST\_FAILED\_BAD\_PROTOCOL Message

When the XA Superior Transaction Manager receives an <a href="XAUSER XACT MTAG REQUEST FAILED BAD PROTOCOL">XAUSER XACT MTAG REQUEST FAILED BAD PROTOCOL</a> message, it MUST perform the following actions:

- If the **State** field of the receiving Connection is set to Awaiting Prepare Response:
  - Set the **State** field of the **XA Transaction Object** to Complete.
  - Signal the **Disconnect Connection** event using the receiving Connection as the argument.
  - Remove the XA Transaction Object from the XA Transaction Table referenced by the Parent XA Superior Proxy object referenced by the XA Transaction Object.
  - Return XAER\_PROTO from xa\_prepare.
- If the State field of the receiving Connection is set to Awaiting Commit Response:
  - Set the State field of the XA Transaction Object to Complete.
  - Signal the **Disconnect Connection** event using the receiving Connection as the argument.
  - Remove the XA Transaction Object from the XA Transaction Table referenced by the Parent XA Superior Proxy object referenced by the XA Transaction Object.
  - Return XAER\_PROTO from xa\_commit call.
- If the **State** field of the receiving Connection is set to Awaiting Abort Response:
  - Set the **State** field of the **XA Transaction Object** to Complete.
  - Signal the **Disconnect Connection** event using the receiving Connection as the argument.
  - Remove the XA Transaction Object from the XA Transaction Table referenced by the Parent XA Superior Proxy object referenced by the XA Transaction Object.
  - Return XAER PROTO from xa rollback call.

# 3.3.5.6.7 Receiving an XAUSER\_XACT\_MTAG\_READONLY Message

When the XA Superior Transaction Manager receives an <u>XAUSER\_XACT\_MTAG\_READONLY</u> message, it MUST perform the following actions:

- If the State field of the receiving Connection is set to Awaiting Prepare Response:
  - Set the State field of the XA Transaction Object to Complete.
  - Signal the Disconnect Connection event using the receiving Connection as the argument.
  - Remove the XA Transaction Object from the XA Transaction Table referenced by the Parent XA Superior Proxy object referenced by the XA Transaction Object.
  - Return XA RDONLY from xa prepare.

#### 3.3.5.6.8 Connection Disconnected

When a CONNTYPE\_XAUSER\_XACT\_BRANCH\_OPEN connection (section <u>2.2.4.6</u>) is disconnected, the XA Superior Transaction Manager MUST perform the following actions:

- If the **State** field of the receiving Connection is set to Awaiting Open Response:
  - Disconnect the receiving Connection.
  - Return **XA\_**RBCOMMFAIL from the originating XA call.
- If the State field of the receiving Connection is set to Awaiting Prepare Response:
  - Set the State field of the XA Transaction Object to Complete.
  - Disconnect the receiving Connection.
  - Remove the XA Transaction Object from the XA Transaction Table referenced by the Parent XA Superior Proxy object referenced by the XA Transaction Object.
  - Return XA\_RBCOMMFAIL from xa\_prepare.
- If the State field of the receiving Connection is set to Awaiting Commit Response:
  - Set the State field of the XA Transaction Object to Complete.
  - Disconnect the receiving Connection.
  - Remove the XA Transaction Object from the XA Transaction Table referenced by the Parent XA Superior Proxy object referenced by the XA Transaction Object.
  - SHOULD return XAER\_RMFAIL from xa\_commit call.<38>
- If the State field of the receiving Connection is set to Awaiting Abort Response:
  - Set the State field of the XA Transaction Object to Complete.
  - Disconnect the receiving Connection.
  - Remove the **XA Transaction Object** from the XA Transaction Table referenced by the Parent **XA Superior Proxy object** referenced by the **XA Transaction Object**.
  - SHOULD return XAER RMFAIL from xa\_rollback call.<39>

# 3.3.5.7 CONNTYPE\_XAUSER\_XACT\_MIGRATE2 Initiator

# 3.3.5.7.1 Receiving an XAUSER\_XACT\_MTAG\_SUSPEND\_WITH\_MIGRATE\_DONE Message

When the XA Superior Transaction Manager receives an <a href="XAUSER XACT MTAG SUSPEND WITH MIGRATE DONE">XAUSER XACT MTAG SUSPEND WITH MIGRATE DONE</a> message, it MUST perform the following actions:

- If the State field of the XA Transaction Object referenced by receiving connection is set to Suspended:
  - Set the Migrate field of the XA Transaction Object to TRUE.
  - Return XA\_OK from xa\_end.

# 3.3.5.7.2 Receiving an XAUSER\_XACT\_MTAG\_RESUME\_DONE Message

When the XA Superior Transaction Manager receives an **XAUSER\_XACT\_MTAG\_RESUME\_DONE** message (section <u>2.2.4.8.1</u>), it MUST perform the following actions:

- If the **State** field of the **XA Transaction Object** referenced by the receiving connection is set to Suspended:
  - Set the Transaction Identifier field of the XA Transaction referenced by the receiving connection to the guidTx field of the message.
  - Insert the XA Transaction Object into the XA Transaction Table referenced by the Parent XA Superior Proxy object referenced by the XA Transaction Object.
  - Set the State field of the XA Transaction Object to Active.
  - Return XA\_OK from **xa\_start** call.
- Otherwise:
  - Signal the **Disconnect Connection** event using the receiving Connection as the argument.

# 3.3.5.7.3 Receiving an XAUSER\_XACT\_MTAG\_TRANSACTION\_NOT\_SUSPENDED Message

When the XA Superior Transaction Manager receives an <a href="XAUSER XACT MTAG TRANSACTION NOT SUSPENDED">XAUSER XACT MTAG TRANSACTION NOT SUSPENDED</a> message, it MUST perform the following actions:

- If the State of XA Transaction referenced by the receiving connection is Suspended:
  - Signal the **Disconnect Connection** event using the receiving Connection as the argument.
  - Return XAER\_PROTO from xa\_start call.
- Otherwise:
  - Signal the **Disconnect Connection** event using the receiving Connection as the argument.

# 3.3.5.7.4 Connection Disconnected

When a CONNTYPE\_XAUSER\_XACT\_MIGRATE2 connection (section <u>2.2.4.8</u>) is disconnected, the XA Superior Transaction Manager MUST perform the following actions:

- If the **State** field of the **XA Transaction Object** referenced by the receiving connection is set to Suspended:
  - Disconnect the receiving connection.
  - Return XAER\_NOTA from xa\_start call.
- Otherwise:
  - Disconnect the receiving connection.

## 3.3.5.7.5 Receiving an XAUSER\_XACT\_MTAG\_START\_NO\_MEM Message

When the XA Superior Transaction Manager receives an <u>XAUSER\_XACT\_MTAG\_START\_NO\_MEM</u> message, it MUST perform the following actions:

- If the **State** field of the **XA Transaction Object** referenced by the receiving connection is set to Suspended:
  - Disconnect the receiving connection.
  - Return XAER\_RMERR from xa\_start call.

- Otherwise:
  - Disconnect the receiving connection.

### 3.3.5.7.6 Receiving an MTAG\_CONNECTION\_REQ\_DENIED Message

When the XA Superior Transaction Manager receives an MTAG\_CONNECTION\_REQ\_DENIED message, it MUST perform the following actions:

- If the **State** field of the **XA Transaction Object** referenced by receiving connection is set to Suspended:
  - Set the Connection Type field of the XA Transaction CMP Connection object to CONNTYPE\_XAUSER\_XACT\_MIGRATE.<40>
  - Send an XAUSER XACT MTAG RESUME message with the following values:
    - The guidXaRm field is set to the Resource Manager Recovery GUID field of the Parent XA Superior Proxy object referenced by the XA Transaction Object referenced by the receiving connection.
    - The lenXAIdentifier field is set to size of an XA XID structure (section 2.2.1.3).
    - The XAIdentifier field is set to the XID field of the XA Transaction Object referenced by the receiving connection.
    - The **dwProcessId** field is set to the Current Process ID.
    - The **dwThreadId** field is set to the Current Thread ID.

## 3.3.5.7.7 Receiving an XAUSER\_XACT\_MTAG\_OPEN\_NOT\_FOUND Message

When the XA Superior Transaction Manager receives an XAUSER XACT MTAG OPEN NOT FOUND message, it MUST perform the following actions:

- If the **State** field of the **XA Transaction Object** referenced by the receiving connection is set to Suspended:
  - Signal the **Disconnect Connection** event using the receiving Connection as the argument.
  - Return XAER NOTA from xa start call.
- Otherwise:
  - Signal the **Disconnect Connection** event using the receiving Connection as the argument.

#### 3.3.6 Timer Events

None.

# 3.3.7 Other Local Events

None.

# 3.4 XA Resource Manager Bridge Facet Details

#### 3.4.1 Abstract Data Model

This section describes a conceptual model of possible data organization that an implementation maintains to participate in this protocol. The described organization is provided to facilitate the explanation of how the protocol behaves. This document does not mandate the implementations adhere to this model as long as their external behavior is consistent with the behavior that is described in this document.

Note that the abstract data model can be implemented in a variety of ways. This protocol does not prescribe or advocate any specific implementation technique.

The XA Resource Manager Bridge Facet MUST maintain all the data elements that are specified in section 3.1.1.

The XA Resource Manager Bridge Facet MUST also maintain the following data elements:

- XA Resource Manager Durable Log: A durable list of XA Resource Manager objects. The
  contents of this log MUST persist across software restarts or transient failures.
- XA Resource Manager Table: A table of all currently active XA Resource Manager objects.
- XA Resource Manager Identifier Index: A monotonically increasing counter to provide Resource Manager Identifiers that are unique for the lifetime of an XA Resource Manager.
- XaTmMinWarmRecoveryInterval: Specifies minimum time in seconds to wait between Recovery attempts. After each successive failure the wait will be doubled to a maximum of XaTmMaxWarmRecoveryInterval.
- XaTmMaxWarmRecoveryInterval: Specifies maximum time in seconds to wait between Recovery attempts.
- **XA Resource Manager object**: Represents a currently active XA Resource Manager. This extends the **resource manager** object defined in [MS-DTCO]:
  - When an XA Resource Manager object is stored in the XA Resource Manager Durable Log, the XA Resource Manager Bridge Facet MUST record only the following fields:
    - Resource Manager Global Identifier.
    - Data Source Name.
    - XA DLL Name.
  - This object MUST contain the following elements:
    - Resource Manager Global Identifier: Unique identifier associated with XA Resource Manager. Persists through failure and recovery.
    - Data Source Name: Implementation-specific ASCII string to be passed to xa\_open and xa\_close calls on the XA Switch.
    - **XA Resource Manager Identifier:** Integer identifier to be passed to XA calls. This identifier is unique for the lifetime of the XA Resource Manager instance.
    - State: Specifies the current state of XA Resource Manager object. This field MUST contain one of the following values:
      - **Idle:** This is the initial state.

- **Recovering:** The Recovery processing is being carried out.
- Active: The XA Resource Manager object has been registered.
- Ended: The XA Resource Manager object has been unregistered.
- **XA Switch:** Interface to XA Resource Manager. For a fuller definition, see [XOPEN-DTP] Chapter 5.
- Recovery Interval: Specifies the interval for Recovery timer.
- XA DLL Name: Specifies DLL Name used to look up XA Switch for XA Resource Manager.
- Single Pipe: A flag used to indicate whether XA Resource is Single Pipe or Two Pipe.
- XA Subordinate Enlistment Table: A table of currently existing XA Subordinate Enlistment objects in the XA Resource Manager object.
- Call Count: Specifies number of calls made to register an XA Resource Manager object with a given Data Source Name.
- Request Connections Table: A table containing the XA Resource Manager CMP Connection objects associated with the XA Resource Manager object.
- Pending Open Connections Table: A Table containing the XA Resource Manager CMP Connection objects associated with registration requests received during recovery.
- XA Subordinate Enlistment object: Represents a XA Subordinate Enlistment to an OleTx transaction. This extends the Enlistment object specified in [MS-DTCO]. This object MUST contain the following elements:
  - **State:** Specifies the current state of **XA Subordinate Enlistment object**. This field MUST contain one of the following values:
    - **Idle:** This is the initial state.
    - Enlisted: XA Subordinate Enlistment object is enlisted in a transaction object.
    - **Prepared: State** field of the Transaction object associated with the **XA Subordinate Enlistment object** is set to Prepared.
    - Ended: The processing for the XA Subordinate Enlistment object has been completed.
  - XID: Specifies the XA Transaction Identifier associated with the Enlistment.
  - Current Request Connection: Specifies the CMP Connection on which the Enlistment request was received.
  - XA Resource Manager: Specifies the reference to the XA Resource Manager object corresponding to the XA Subordinate Enlistment object.
  - **Name**: The resource manager identifier field of the Enlistment object, formatted as a string specified in [C706] Appendix A.
  - **Identifier**: An empty string.
- XA Resource Manager CMP Connection object: CMP Connection associated with CONNTYPE\_XATM\_OPEN and CONNTYPE\_XATM\_OPENONEPIPE acceptors. The definition of an [MS-CMP] connection object is extended to include the following elements:
  - Reference to XA Resource Manager object

- **State**: A state enumeration that represents the current state of the connection.
- XA Subordinate Enlistment CMP Connection object: CMP Connection associated with CONNTYPE\_XATM\_ENLIST acceptor. The definition of an [MS-CMP] connection object is extended to include the following elements:
  - A reference to an XA Subordinate Enlistment object
  - State: A state enumeration that represents the current state of the connection
- Transaction Manager Name: A Name object that identifies the transaction manager.

# 3.4.1.1 CONNTYPE\_XATM\_OPEN Acceptor States

The XA Resource Manager Bridge Facet MUST act as an acceptor for the CONNTYPE\_XATM\_OPEN connection type. In this role, the XA Resource Manager Bridge Facet MUST provide support for the following states:

- <u>Idle</u>
- Processing Open Request
- Active
- Ended

#### 3.4.1.1.1 Idle

This is the initial state. The following event is processed in this state:

Receiving an XATMUSER MTAG RMOPEN Message (section 3.4.5.1.1)

#### 3.4.1.1.2 Processing Open Request

This is a transient state that is assumed during the synchronous processing of the XATMUSER MTAG RMOPEN request (section 2.2.3.2.5). No events are processed in this state.

### 3.4.1.1.3 Active

The following event is processed in this state:

Connection Disconnected (section <u>3.4.5.1.2</u>)

#### 3.4.1.1.4 Ended

This is the final state.

# 3.4.1.1.5 State Diagram

The following figure shows the relationship between the CONNTYPE XATM OPEN acceptor states.

170 / 252

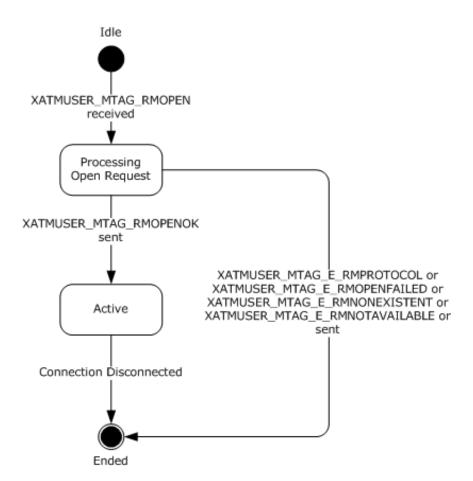


Figure 27: CONNTYPE\_XATM\_OPEN acceptor states

# 3.4.1.2 CONNTYPE\_XATM\_OPENONEPIPE Acceptor States

The XA Resource Manager Bridge Facet MUST act as an acceptor for the CONNTYPE\_XATM\_OPENONEPIPE connection type. In this role, the XA Resource Manager Bridge Facet MUST provide support for the following states:

- Idle
- Processing Open Request.
- Active
- Processing close Request
- Ended

# 3.4.1.2.1 Idle

This is the initial state. The following event is processed in this state:

Receiving an XATMUSER\_MTAG\_RMOPEN Message (section <u>3.4.5.1.1</u>)

# 3.4.1.2.2 Processing Open Request

This is a transient state that is assumed during the synchronous processing of the XATMUSER\_MTAG\_RMOPEN request (section 2.2.3.2.5). No events are processed in this state.

## 3.4.1.2.3 Active

The following events are processed in this state:

- Receiving an XATMUSER\_MTAG\_RMCLOSE Message (section <u>3.4.5.2.2</u>)
- Connection Disconnected (section <u>3.4.5.2.3</u>)

# 3.4.1.2.4 Processing Close Request

This is a transient state that is assumed during the synchronous processing of the <u>XATMUSER MTAG RMCLOSE</u> request. No events are processed in this state.

#### 3.4.1.2.5 Ended

This is the final state.

# 3.4.1.2.6 State Diagram

The following figure shows the relationship between the CONNTYPE\_XATM\_OPENONEPIPE acceptor states.

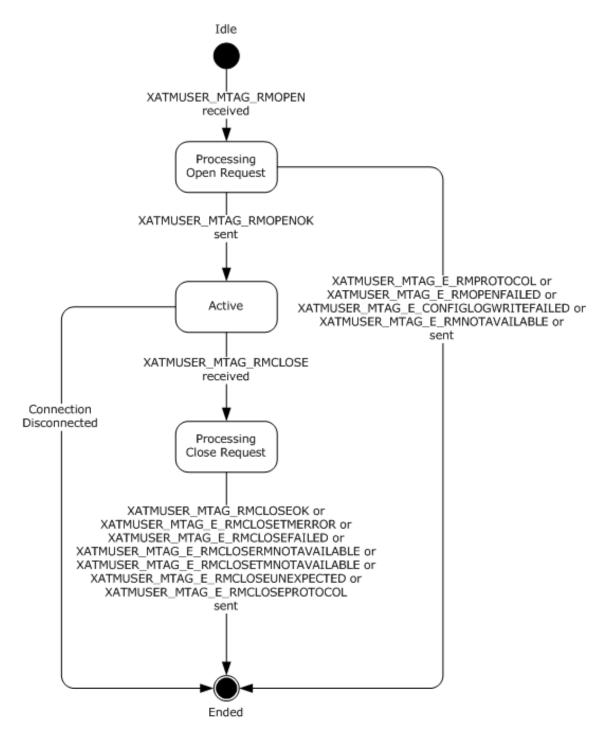


Figure 28: CONNTYPE\_XATM\_OPENONEPIPE acceptor states

# 3.4.1.3 CONNTYPE\_XATM\_ENLIST Acceptor States

The XA Resource Manager Bridge Facet MUST act as an acceptor for the CONNTYPE\_XATM\_ENLIST connection type. In this role, the XA Resource Manager Bridge Facet MUST provide support for the following states:

Idle

- Processing Enlist Request
- Ended

#### 3.4.1.3.1 Idle

This is the initial state. The following event is processed in this state:

Receiving an XATMUSER MTAG ENLIST Message

## **3.4.1.3.2 Processing Enlist Request**

This is a transient state that is assumed during the synchronous processing of the XATMUSER\_MTAG\_ENLIST request (section 2.2.3.4.9).

The following events are processed in this state:

- Create Subordinate Enlistment Success (section <u>3.4.7.5</u>).
- Create Subordinate Enlistment Failure (section <u>3.4.7.4</u>).

#### 3.4.1.3.3 Ended

This is the final state.

# 3.4.1.3.4 State Diagram

The following figure shows the relationship between the CONNTYPE\_XATM\_ENLIST acceptor states.

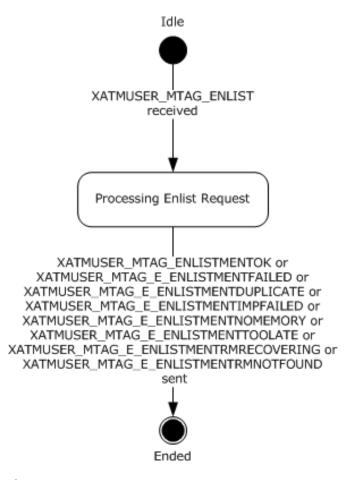


Figure 29: CONNTYPE\_XATM\_ENLIST acceptor states

# **3.4.2 Timers**

The XA Resource Manager Bridge Facet MUST provide the timer specified in the next section.

## 3.4.2.1 Recovery Interval Timer

The default value of the timer is XATmMinWarmRecoveryInterval.

When the timer is initialized, the XA Resource Manager Bridge Facet MUST specify an **XA Resource**Manager object to associate with the timer. When the timer expires, the same **XA Resource**Manager object MUST be provided when triggering the Recovery Interval Timer event. The XA Resource Manager Bridge Facet MUST specify a distinct Recovery Interval Timer instance for each recovering **XA Resource Manager object**.

# 3.4.3 Initialization

When the XA Resource Manager Bridge Facet is initialized:

The XA Resource Manager Bridge Facet MUST examine the Allow XA flag on the Core Transaction Manager Facet specified in [MS-DTCO] section 3.2.1 and, if it is not set, perform the following actions:

- For all connection types listed in section <u>3.4</u>, the XA Resource Manager Bridge Facet MUST refuse to accept incoming connections as specified in [MS-CMP] section 3.1.5.5 with the reject **Reason** set to 0x80070005.
- **XaTmMinWarmRecoveryInterval** SHOULD be set to a value that is obtained from an implementation-specific source.
- **XaTmMaxWarmRecoveryInterval** SHOULD be set to a value that is obtained from an implementation-specific source.
- XA Resource Manager Identifier Index MUST be set to an implementation-specific value.
- The **Transaction Manager Name** field SHOULD be set to a value that is obtained from an implementation-specific source. This value MUST remain consistent across multiple software restarts or transient failures.

### 3.4.3.1 XA Resource Manager Bridge Facet Initialization

The XA Resource Manager Bridge Facet MUST perform the following initialization steps when the **facet** is initialized:

- XaTmMinWarmRecoveryInterval SHOULD be set to an implementation-specific value.
- XaTmMaxWarmRecoveryInterval SHOULD be set to an implementation-specific value.

### 3.4.4 Higher-Layer Triggered Events

The operation of the XA Resource Manager Bridge Facet MUST be prepared to process the higher-layer events in this section.

# 3.4.4.1 Recovery Event

This event is triggered by the higher-layer software hosting infrastructure when it reinitializes the system after a software failure or restart.

When the XA Resource Manager Bridge Facet is asked to recover after a software failure or restart, it MUST perform the following actions:

- For each XA Resource Manager object in the XA Resource Manager Durable Log of the XA Resource Manager Bridge Facet:
  - Attempt to create a new XA Resource Manager object with the following values:
    - The Resource Manager Global Identifier field is set from XA Resource Manager Durable Log.
    - The XA Resource Manager Identifier field is generated by incrementing the XA Resource Manager Identifier Index field of the XA Resource Manager Bridge Facet.
    - The Data Source Name field is set from XA Resource Manager Durable Log.
    - The State field is set to Recovering.
    - The Recovery Interval field SHOULD be set to XaTmMinWarmRecoveryInterval.<43>
    - The Single Pipe field is set to FALSE.
    - The **Call Count** field is set to 0.
    - The XA DLL Name is set from the XA Resource Manager Durable Log.

- If the object is created successfully:
  - Attempt to load XA Switch for XA Resource Manager object using the XA DLL Name of the XA Resource Manager object.
  - If successful:
    - Set the XA Switch field of the XA Resource Manager object to the loaded XA Switch.
    - Add the new XA Resource Manager object to the XA Resource Manager Table referenced by the XA Resource Manager Bridge Facet.
  - Otherwise:
    - Discard the newly created XA Resource Manager Object.
    - Continue for each loop.
- Otherwise:
  - Continue for each loop.
- For each XA Resource Manager object in the XA Resource Manager Table of the XA Resource Manager Bridge Facet:
  - Signal <u>Recover XA Resource Manager</u> event on XA Resource Manager Bridge Facet with the following argument:
    - The XA Resource Manager object.

### 3.4.5 Processing Events and Sequencing Rules

#### 3.4.5.1 CONNTYPE\_XATM\_OPEN as Acceptor

For all messages received in this Connection Type, the XA Resource Manager Bridge Facet MUST process the message as specified in section 3.1. The XA Resource Manager Bridge Facet MUST also follow the processing rules specified in the following sections.

## 3.4.5.1.1 Receiving an XATMUSER\_MTAG\_RMOPEN Message

When the XA Resource Manager Bridge Facet receives an **XATMUSER\_MTAG\_RMOPEN** message (section 2.2.3.2.5), it MUST perform the following actions:

- If the **State** field of the receiving Connection is set to Idle:
  - Set the **State** field of the receiving Connection to Processing Open Request (section 3.4.1.1.2).
- Otherwise:
  - The message MUST be processed as an invalid message as specified in section 3.1.6 and processing of this message halted.
- Test if all of the following conditions are satisfied:
  - SHOULD check if the lenDSN field of the message is less than an implementation-specific value.<44>

- SHOULD check if the lenXaDII field of the message is less than an implementation-specific value.<45>
- If all the conditions are met:
  - Attempt to find an XA Resource Manager object in the XA Resource Manager Table that meets the following conditions:
    - The Data Source Name field is set to the value of the DSN field of the message.
  - If an XA Resource Manager object is found:
    - If the State field of the found XA Resource Manager object is set to Recovering:
      - Set the XA Resource Manager object referenced by the receiving connection to the located XA Resource Manager object.
      - Increment the Call Count field of the XA Resource Manager object.
      - Add the receiving connection to the Pending Open Connections Table referenced by the located XA Resource Manager object.
      - Set the state of the receiving connection to Active.
    - Otherwise, if the State field of XA Resource Manager object is set to Active:
      - If the Call Count field of the XA Resource Manager object is greater than 0:
        - Increment the Call Count field of the XA Resource Manager object.
        - Set the **State** field of the Connection to Active.
        - Add the receiving connection to Request Connections Table referenced by the found XA Resource Manager object.
        - Set the **XA Resource Manager object** of the receiving connection to the located **XA Resource Manager object**.
        - Send an XATMUSER\_MTAG\_RMOPENOK message (section <u>2.2.3.2.6</u>) on the receiving connection with the following settings:
          - localRmId is set to the XA Resource Manager Identifier field of the located XA Resource Manager object.
          - guidRm is set to the Resource Manager Global Identifier field of the located XA Resource Manager object.
      - Otherwise:
        - Send an XATMUSER\_MTAG\_RMNONEXISTENT message (section <u>2.2.3.2.1</u>) on the receiving connection.
        - Set the connection state to Ended.
    - Otherwise:
      - Send an XATMUSER\_MTAG\_E\_RMNOTAVAILABLE message (section <u>2.2.3.2.2</u>) on the receiving connection.
      - Set the connection state to Ended.
  - Otherwise:

- Attempt to load XA Switch for XA Resource Manager using the XaDIIFileName field of the message:
- If successful:
  - Attempt to create a new XA Resource Manager object with the following values:
    - The Resource Manager Global Identifier field is set to newly created GUID.
    - The **XA Resource Manager Identifier** field is set to the value of the incremented **XA Resource Manager Identifier Index**.
    - The Data Source Name field is set to the DSN field of the message.
    - The State field is set to Idle.
    - The XA Switch set to loaded XA Switch.
    - The Recovery Interval field SHOULD be set to XaTmMinWarmRecoveryInterval.
    - The **Single Pipe** field set to FALSE.
    - The Call Count field is set to 1.
    - The **XA DLL Name** field is set to the **XaDllFileName** field of the message.
  - If successful:
    - Set the XA Resource Manager of the receiving connection to the created XA Resource Manager object.
    - Call xa\_open function on the XA Switch referenced by the new XA Resource Manager object with the following arguments:
      - Data Source Name of the created XA Resource Manager object.
      - XA Resource Manager Identifier of the created XA Resource Manager object.
      - TMNOFLAGS.
    - If the outcome is set to XA\_OK:
      - Write the created XA Resource Manager object to the XA Resource Manager Durable Log.
      - Add the created XA Resource Manager object to the XA Resource Manager Table referenced by the XA Resource Manager Bridge Facet.
      - Set the State field of the XA Resource Manager object to Active.
      - Add receiving connection to Request Connections Table referenced by the XA Resource Manager object.
      - Set the State of Connection to Active.
      - Send an XATMUSER\_MTAG\_RMOPENOK message on the receiving connection with the following arguments:
        - The XA Resource Manager Identifier field of the created XA Resource Manager.

- The Resource Manager Global Identifier field of the created XA Resource Manager.
- Otherwise if outcome is set to XAER PROTO:
  - Set the State field of the created XA Resource Manager object to Ended.
  - Send an XATMUSER\_MTAG\_E\_RMPROTOCOL message (section <u>2.2.3.2.4</u>) on the receiving connection.
  - Set the connection state to Ended.
- Otherwise:<47>
  - Set the **State** field of the created **XA Resource Manager object** to Ended.
  - Send an XATMUSER\_MTAG\_E\_RMOPENFAILED message (section 2.2.3.2.3) on the receiving connection.
  - Set connection state to Ended.
- Otherwise:
  - Send an XATMUSER\_MTAG\_E\_RMOPENFAILED message using the receiving connection.
  - Set connection state to Ended.
- Otherwise:
  - Send an XATMUSER\_MTAG\_E\_RMOPENFAILED message using the receiving connection.
  - Set connection state to Ended.
- Otherwise:
  - XA Resource Manager Bridge Facet MAY:
    - Send an XATMUSER\_MTAG\_E\_RMOPENFAILED message (section 2.2.3.2.3) using the receiving connection.
    - Set the connection state to Ended.

#### 3.4.5.1.2 Connection Disconnected

When a **CONNTYPE\_XATM\_OPEN** connection is disconnected, the XA Resource Manager Bridge Facet MUST perform the following actions:

- If the State of receiving connection is set to Active and the State field of the XA Resource Manager object referenced by the XA Resource Manager CMP Connection object is set to Active:
  - Set the **State** of receiving connection to Ended.
  - Decrement the Call Count field of the XA Resource Manager object referenced by the XA Resource Manager CMP Connection object.
  - Remove the receiving connection from Request Connections Table referenced by XA
     Resource Manager object referenced by the XA Resource Manager CMP Connection object.

- If the Call Count field of the XA Resource Manager object referenced by the XA Resource Manager CMP Connection object is set to 0:
  - Call xa\_close function on XA Switch of XA Resource Manager object with the following arguments:
    - The Data Source Name field of the XA Resource Manager object referenced by the XA Resource Manager CMP Connection object.
    - The XA Resource Manager Identifier of the XA Resource Manager object referenced by the XA Resource Manager CMP Connection object.
    - TMNOFLAGS.
  - Set the State field of the XA Resource Manager object referenced by the XA Resource Manager CMP Connection object to Ended.
  - If the XA Subordinate Enlistment Table referenced by the XA Resource Manager object referenced by the XA Resource Manager CMP Connection object is empty:
    - Remove the XA Resource Manager object referenced by the XA Resource
       Manager CMP Connection object from the XA Resource Manager Durable Log.
    - Remove the XA Resource Manager referenced by the XA Resource Manager CMP Connection object from the XA Resource Manager Table.

### 3.4.5.2 CONNTYPE\_XATM\_OPENONEPIPE as Acceptor

For all messages received in this Connection Type, the XA Resource Manager Bridge Facet MUST process the message as specified in section 3.1. The XA Resource Manager Bridge Facet MUST also follow the processing rules specified in the following sections.

## 3.4.5.2.1 Receiving an XATMUSER\_MTAG\_RMOPEN Message

When the XA Resource Manager Bridge Facet receives an **XATMUSER\_MTAG\_RMOPEN** message (section <u>2.2.3.2.5</u>), it MUST perform the following actions:

- If the **State** field of receiving Connection is set to Idle:
  - Set the State field of the Connection to Processing Open Request.
- Otherwise:
  - The message MUST be processed as an invalid message as specified in section 3.1.6; the implementation SHOULD perform no further processing of the message.
- Test if all of the following conditions are satisfied:
  - SHOULD check if the lenDSN field of the message is less than an implementation-specific value.<49>
  - SHOULD check if the lenXaDII field of the message is less than an implementation-specific value.
- If all the conditions are met:
  - Attempt to load XA Switch for XA Resource Manager using the XaDIIFileName field of the message.
  - If successful:

- Call xa\_open on the XA Switch of the XA Resource Manager object with the following arguments:
  - DSN field of the message.
  - Randomly generated integer.
  - TMNOFLAGS.
- If the outcome of the call to xa\_open is set to XA\_OK:
  - Call xa\_close on the XA Switch with the following arguments:
    - DSN field of the message.
    - Previously generated Resource Manager Identifier.
    - TMNOFLAGS.
  - If the outcome of the call to xa\_close is set to XA\_OK:
    - Attempt to create a new XA Resource Manager object with the following values:
      - The Resource Manager Global Identifier field is set to newly created GUID.
      - The XA Resource Manager Identifier is set to the randomly generated Resource Manager Identifier.
      - The **Data Source Name** field is set to the **DSN** field of the message.
      - The **State** field is set to Idle.
      - The XA Switch is set to loaded XA Switch.
      - The Recovery Interval field SHOULD be set to XaTmMinWarmRecoveryInterval.<51>
      - The **Single Pipe** field is set to TRUE.
      - The Call Count field is set to 1.
      - The XA DLL Name field is set to the XaDIIFileName field of the message.
    - If successful:
      - Set the XA Resource Manager of the receiving connection to the new XA Resource Manager.
      - Attempt to write the new XA Resource Manager to the XA Resource Manager Durable Log.
      - If successful:
        - Set the **State** of Connection to Active.
        - Send an XATMUSER\_MTAG\_RMOPENOK message (section <u>2.2.3.2.6</u>) on the receiving connection with the following settings:
          - localRmId set to the XA Resource Manager Identifier of the created XA Resource Manager.
          - guidRm set to the Resource Manager Global Identifier of the created XA Resource Manager.

- Otherwise:
  - Send an <u>XATMUSER MTAG E CONFIGLOGWRITEFAILED</u> message on the receiving connection.
  - Set the **State** of the receiving connection to Ended.
- Otherwise:
  - Send an XATMUSER MTAG E RMOPENFAILED message (section 2.2.3.2.3) on the receiving connection.
  - Set the State of the receiving connection to Ended.
- Otherwise:
  - Send an XATMUSER\_MTAG\_E\_RMOPENFAILED message on the receiving connection.
  - Set the **State** of the receiving connection to Ended.
- Otherwise:
  - Send an XATMUSER\_MTAG\_E\_RMOPENFAILED message on the receiving connection.
  - Set the **State** of the receiving connection to Ended.
- Otherwise:
  - Send an **XATMUSER\_MTAG\_E\_RMOPENFAILED** message on the receiving connection.
  - Set the **State** of the receiving connection to Ended.
- Otherwise, the message MUST be processed as an invalid message, as specified in section 3.1.6.

## 3.4.5.2.2 Receiving an XATMUSER\_MTAG\_RMCLOSE Message

When the XA Resource Manager Bridge Facet receives a **XATMUSER\_MTAG\_RMCLOSE** message (section <u>2.2.3.3.7</u>), it MUST perform the following actions:

- If the State field of receiving Connection is set to Active:
  - Set the State field of the receiving Connection to Processing Close Request:
  - Attempt to delete the XA Resource Manager object referenced by the XA Resource Manager CMP Connection from the XA Resource Manager Durable Log.
  - If the delete is successful:
    - Send an XATMUSER\_MTAG\_RMCLOSEOK message (section <u>2.2.3.3.8</u>) using the receiving connection.
  - Otherwise:
    - Send XATMUSER\_MTAG\_E\_RMCLOSEFAILED (section <u>2.2.3.3.2</u>) to all connections in Request Connections Table of XA Resource Manager.
  - Set **State** of receiving connection to Ended.

## 3.4.5.2.3 Connection Disconnected

When a **CONNTYPE\_XATM\_OPENONEPIPE** connection (section <u>2.2.3.3</u>) is disconnected, the XA Resource Manager Bridge Facet MUST perform the following actions:

- If State field of the receiving Connection is set to Active:
  - Trigger the <u>Recover XA Resource Manager</u> event on XA Resource Manager Bridge Facet with the following argument:
    - The XA Resource Manager object referenced by the XA Resource Manager CMP Connection object.

## 3.4.5.3 CONNTYPE\_XATM\_ENLIST as Acceptor

For all messages received in this Connection Type, the XA Resource Manager Bridge Facet MUST process the message as specified in section 3.1. The XA Resource Manager Bridge Facet MUST also follow the processing rules specified in the following sections.

## 3.4.5.3.1 Receiving an XATMUSER\_MTAG\_ENLIST Message

When the XA Resource Manager Bridge Facet receives a **XATMUSER\_MTAG\_ENLIST** message (section 2.2.3.4.9), it MUST perform the following actions:

- If the **State** field of the receiving Connection is set to Idle:
  - Set the State of the receiving Connection to Processing Enlist Request.
  - Attempt to find an XA Resource Manager object in the XA Resource Manager Table that meets the following condition:
    - The Resource Manager Global Identifier field is set to guidRM field of the message.
  - If the condition is met:
    - If the State field of the XA Resource Manager object is set to Active:
      - Attempt to find an XA Subordinate Enlistment object in the XA Subordinate Enlistment Table referenced by the found XA Resource Manager object that meets the following condition:
        - The XA Global Transaction Identifier portion of the Data field of the XA\_XID structure contained in the XID field of the XA Subordinate Enlistment object is set to the XA Global Transaction Identifier portion of the Data field of the XA XID structure contained in the Xid field of the message.
      - If an object is found:
        - Send an XATMUSER\_MTAG\_E\_ENLISTMENTDUPLICATE message (section 2.2.3.4.1) on the receiving Connection.
        - Set the **State** field of the receiving Connection to Ended.
      - Otherwise:
        - Attempt to create an XA Subordinate Enlistment object with the following values:
          - The **State** field is set to Idle.
          - The Transaction Manager Facet field is set to the XA Resource Manager Bridge Facet.

- The resource manager Identifier field is set to guidRM field of the message.
- The XID field is set to the Xid field of the message.
- The Current Request Connection field is set to the receiving Connection.
- If successful:
  - Add the newly created XA Subordinate Enlistment object to the XA Subordinate Enlistment Table referenced by the found XA Resource Manager object.
  - Acting as an Application Role as specified in [MS-DTCO] section 3.3 and signaling the event specified in [MS-DTCO] section 3.3.4.6, attempt to import a transaction using the following value:
    - The ImportCookie of the received message.
  - If successful:
    - Set the **XA Subordinate Enlistment object** referenced by the receiving connection to the created **XA Subordinate Enlistment object**.
    - Set the Transaction referenced by the created XA Subordinate Enlistment object to the Imported Transaction.
    - Signal the Create Subordinate Enlistment Success event (section <u>3.4.7.5</u>)
       on the Core Transaction Manager Facet with the following argument:
      - The created XA Subordinate Enlistment object.
  - Otherwise:
    - Remove the created XA Subordinate Enlistment object from the XA Subordinate Enlistment Table referenced by the found XA Resource Manager object.
    - Send an <u>XATMUSER MTAG E ENLISTMENTIMPFAILED</u> using the receiving connection.
    - Set the **State** of receiving connection to Ended.
- Otherwise:
  - Send an <u>XATMUSER MTAG E ENLISTMENTNOMEMORY</u> message using the receiving connection.
  - Set the **State** of receiving connection to Ended.
- Otherwise, if the **State** field of the **XA Resource Manager object** is set to Ended:
  - Send an XATMUSER MTAG E ENLISTMENTTOOLATE message using the receiving connection.
  - Set the **State** of receiving connection to Ended.
- Otherwise:
  - Send an XATMUSER MTAG E ENLISTMENTRMRECOVERING message using the receiving connection.
  - Set the **State** of the receiving connection to Ended.

- Otherwise:
  - Send an <u>XATMUSER MTAG E ENLISTMENTRMNOTFOUND</u> message using the receiving connection.
  - Set the **State** of receiving connection to Ended.
- Otherwise, the message MUST be processed as an invalid message as specified in section 3.1.6.

#### 3.4.6 Timer Events

## 3.4.6.1 Recovery Interval Timer

When this timer expires, the XA Resource Manager Bridge Facet MUST perform the following actions:

- Signal the <u>Recover XA Resource Manager</u> event on the XA Resource Manager Bridge Facet with the following argument:
  - The provided **XA Resource Manager** object.

#### 3.4.7 Other Local Events

# 3.4.7.1 Begin Commit

The **Begin Commit** event MUST be signaled with the following arguments:

An XA Subordinate Enlistment object.

If the **Begin Commit** event is signaled, the XA Resource Manager Bridge Facet MUST perform the following actions:

- If the State field of the provided XA Subordinate Enlistment object is set to Prepared:
  - Call xa\_commit function on the XA Switch of the XA Resource Manager object referenced by the provided XA Subordinate Enlistment object with the following arguments:
    - The XID field of the provided XA Subordinate Enlistment object.
    - The XA Resource Manager Identifier field of the XA Resource Manager object referenced by the provided XA Subordinate Enlistment object.
    - TMNOFLAGS.
  - If the Output is either XAER\_RMFAIL, XA\_RETRY, XAER\_RMERR, XAER\_NOTA, XAER\_INVAL, or XAER\_PROTO:
    - Set the State field of the provided XA Subordinate Enlistment object to Ended.
    - Remove the provided XA Subordinate Enlistment object from XA Subordinate Enlistment Table referenced by XA Resource Manager object referenced by the provided XA Subordinate Enlistment object.
    - Signal the <u>Recover XA Resource Manager</u> event on the XA Resource Manager Bridge Facet with the following argument:
      - The XA Resource Manager object referenced by the XA Subordinate Enlistment object provided.
  - Otherwise:

- Set the State field of the XA Subordinate Enlistment object to Ended.
- Remove the provided XA Subordinate Enlistment object from the XA Subordinate Enlistment Table referenced by XA Resource Manager object referenced by provided XA Subordinate Enlistment object.
- Signal the Enlistment Commit Complete event on the Core Transaction Manager Facet with the following arguments:
  - The provided XA Subordinate Enlistment object.
- If the XA Subordinate Enlistment Table of XA Resource Manager referenced by the provided XA Subordinate Enlistment object is empty and the State field of the XA Resource Manager object is set to Ended:
  - Remove the XA Resource Manager object referenced by the provided XA Subordinate Enlistment object from the XA Resource Manager Durable Log.
  - Remove the XA Resource Manager referenced by the provided XA Subordinate
     Enlistment object from the XA Resource Manager Table.

# 3.4.7.2 Begin Phase One

The Begin Phase One event MUST be signaled with the following arguments:

- An XA Subordinate Enlistment object.
- Single Phase flag.

If the Begin Phase One event is signaled, the XA Resource Manager Bridge Facet MUST perform the following actions:

- If the State field of the provided XA Subordinate Enlistment object is set to Enlisted:
  - If the provided Single Phase flag is set to FALSE:
    - Call xa\_prepare on the XA Switch of the XA Resource Manager object referenced by the provided XA Subordinate Enlistment object with the following arguments:
      - The XID field of the provided XA Subordinate Enlistment object.
      - The XA Resource Manager Identifier field of the XA Resource Manager object referenced by the provided XA Subordinate Enlistment object.
      - TMNOFLAGS.
    - If the Output is set to XA OK:
      - Set the State field of the XA Subordinate Enlistment object to Prepared.
      - Signal the Enlistment Phase One Complete event on the Core Transaction Manager Facet with the following arguments:
        - The provided XA Subordinate Enlistment object.
        - The Outcome set to Prepared.
    - If the Output is set to XA RDONLY:
      - Signal the Enlistment Phase One event on Core Transaction Manager Facet with the following arguments:

- The provided XA Subordinate Enlistment object.
- The Outcome set to Read Only.
- Set the State field of the XA Subordinate Enlistment object to Ended.
- Remove the provided XA Subordinate Enlistment object from the XA Subordinate Enlistment Table referenced by the XA Resource Manager object referenced by the provided XA Subordinate Enlistment object.
- If the Output is set to XAER RMFAIL or XAER RMERR:
  - Signal the Enlistment Phase One Complete event on the Core Transaction Manager Facet with the following arguments:
    - The provided XA Subordinate Enlistment object.
    - The Outcome set to Aborted.
  - Set the State of the provided XA Subordinate Enlistment object to Ended.
  - Remove the provided XA Subordinate Enlistment object from the XA Subordinate Enlistment Table referenced by the XA Resource Manager object referenced by the provided XA Subordinate Enlistment object.
  - Signal the <u>Recover XA Resource Manager</u> event on the XA Resource Manager Bridge Facet with the following argument:
    - The XA Resource Manager object referenced by the provided XA Subordinate Enlistment object.
- Otherwise:
  - Signal the Enlistment Phase One Complete event on the Core Transaction Manager Facet with the following arguments:
    - The provided XA Subordinate Enlistment object.
    - The Outcome set to Aborted.
  - Set the **State** field of the provided **XA Subordinate Enlistment object** to Ended.
  - Remove the provided XA Subordinate Enlistment object from the XA Subordinate Enlistment Table referenced by XA Resource Manager object referenced by the provided XA Subordinate Enlistment.
- Otherwise:
  - Call xa\_commit on the XA Switch of the XA Resource Manager object referenced by the provided XA Subordinate Enlistment object with the following arguments:
    - The XID field of the provided XA Subordinate Enlistment object.
    - The XA Resource Manager Identifier field of the XA Resource Manager object referenced by the provided XA Subordinate Enlistment object.
    - TMONEPHASE.
  - If the Output is set to XA\_OK:
    - Signal the **Enlistment Phase One Complete** event on the Core Transaction Manager Facet with the following arguments:

- The provided XA Subordinate Enlistment object.
- The Outcome set to Committed.
- Set the State field of the XA Subordinate Enlistment object to Ended.
- Remove the provided XA Subordinate Enlistment object from the XA Subordinate Enlistment Table referenced by XA Resource Manager object referenced by provided XA Subordinate Enlistment object.
- If the Output is set to XAER RMFAIL:
  - Signal Enlistment Phase One Complete event on the Core Transaction Manager Facet with the following arguments:
    - The provided XA Subordinate Enlistment object.
    - The **Outcome** set to Aborted.
  - Set the State field of the XA Subordinate Enlistment object to Ended.
  - Remove the provided XA Subordinate Enlistment object from the XA Subordinate Enlistment Table referenced by XA Resource Manager object referenced by provided XA Subordinate Enlistment.
  - Signal the Recover XA Resource Manager event on XA Resource Manager Bridge Facet with the following argument:
    - The XA Resource Manager object referenced by the provided XA Subordinate Enlistment object.
- Otherwise:
  - Signal Enlistment Phase One Complete event on the Core Transaction Manager Facet with the following arguments:
    - The provided XA Subordinate Enlistment object.
    - The Outcome set to Aborted.
  - Set the State field of the provided XA Subordinate Enlistment object to Ended.
  - Remove the provided XA Subordinate Enlistment object from the XA Subordinate Enlistment Table referenced by the XA Resource Manager referenced by the provided XA Subordinate Enlistment object.
- If the XA Subordinate Enlistment Table of the XA Resource Manager object referenced by the provided XA Subordinate Enlistment object is empty and the State field of XA Resource Manager referenced by the provided XA Subordinate Enlistment object is set to Ended:
  - Remove the XA Resource Manager referenced by the provided XA Subordinate
     Enlistment object from the XA Resource Manager Durable Log.
  - Remove the XA Resource Manager referenced by the provided XA Subordinate Enlistment object from the XA Resource Manager Table.

## 3.4.7.3 Begin Rollback

The Begin Rollback event MUST be signaled with the following arguments:

An XA Subordinate Enlistment object.

If the Begin Rollback event is signaled, the XA Resource Manager Bridge Facet MUST perform the following actions:

- If the State field of the provided XA Subordinate Enlistment object is set to Enlisted or Prepared:
  - Call xa\_rollback on the XA Switch of the XA Resource Manager object referenced by the provided XA Subordinate Enlistment object with the following arguments:
    - The XID field of the provided XA Subordinate Enlistment object.
    - The XA Resource Manager Identifier field of the XA Resource Manager object referenced by the provided XA Subordinate Enlistment object.
    - TMNOFLAGS.
  - If the Output is set to either XAER\_RMFAIL, XA\_RETRY, XAER\_RMERR, XAER\_NOTA, XAER\_INVAL, or XAER\_PROTO:
    - Set the State field of the XA Subordinate Enlistment object to Ended.
    - Remove the provided XA Subordinate Enlistment object from the XA Subordinate Enlistment Table referenced by the XA Resource Manager object referenced by provided XA Subordinate Enlistment object.
    - Signal the <u>Recover XA Resource Manager</u> event on XA Resource Manager Bridge Facet with the following argument:
      - The XA Resource Manager object referenced by the provided XA Subordinate Enlistment object.
  - Otherwise:
    - Set the **State** field of the **XA Subordinate Enlistment object** to Ended.
    - Remove the provided XA Subordinate Enlistment object from the XA Subordinate
       Enlistment Table referenced by the XA Resource Manager referenced by the provided XA
       Subordinate Enlistment.
    - Signal the Enlistment Rollback Complete event on the Core Transaction Manager Facet with the following argument:
      - The Provided XA Subordinate Enlistment object.
  - If the **XA Subordinate Enlistment Table** referenced by the XA Resource Manager referenced by the provided **XA Subordinate Enlistment object** is empty and **State** of XA Resource Manager referenced by the provided **XA Subordinate Enlistment object** is set to Ended:
    - Remove the XA Resource Manager referenced by the provided XA Subordinate Enlistment object from the XA Resource Manager Durable Log.
    - Remove the XA Resource Manager referenced by the provided XA Subordinate Enlistment object from the XA Resource Manager Table.

#### 3.4.7.4 Create Subordinate Enlistment Failure

The Create Subordinate Enlistment Failure event MUST be signaled with the following arguments:

An XA Subordinate Enlistment object.

If the Create Subordinate Enlistment Failure event is signaled, the XA Resource Manager Bridge Facet MUST perform the following actions:

- Remove the provided XA Subordinate Enlistment object from the XA Subordinate Enlistment Table referenced by the XA Resource Manager referenced by the provided XA Subordinate Enlistment object.
- Set the State field of the provided XA Subordinate Enlistment object to Ended.
- Send an XATMUSER MTAG E ENLISTMENTFAILED message using the Current Request Connection field of the provided XA Subordinate Enlistment object.
- Set the State of the Current Request Connection field of the provided XA Subordinate Enlistment object to Ended.

#### 3.4.7.5 Create Subordinate Enlistment Success

The Create Subordinate Enlistment Success event MUST be signaled with the following arguments:

An XA Subordinate Enlistment object.

If the **Create Subordinate Enlistment Success** event is signaled, the XA Resource Manager Bridge Facet MUST perform the following actions:

- Set the State field of the provided XA Subordinate Enlistment object to Enlisted.
- Send an <u>XATMUSER MTAG ENLISTMENTOK</u> message using the <u>Current Request Connection</u> field of the provided <u>XA Subordinate Enlistment object</u>.
- Set the State of the Current Request Connection field of the provided XA Subordinate Enlistment object to Ended.

#### 3.4.7.6 Recover XA Resource Manager

The **Recover XA Resource Manager** event MUST be signaled with the following arguments:

An XA Resource Manager object.

If the **Recover XA Resource Manager** event is signaled, the XA Resource Manager Bridge Facet MUST perform the following actions:

- Set the **State** field of the provided **XA Resource Manager object** to Recovering.
- Create a local Recovery Flags variable that is set to TMSTARTRSCAN.
- For each XA Subordinate Enlistment object in the XA Subordinate Enlistment Table referenced by the provided XA Resource Manager object:
  - Set the State field of the XA Subordinate Enlistment object to Ended.
  - Remove the XA Subordinate Enlistment object from the XA Subordinate Enlistment
     Table referenced by the provided XA Resource Manager object.
- Call xa\_open on the XA Switch referenced by the XA Resource Manager object with the following arguments:
  - The Data Source Name field of the provided XA Resource Manager object.
  - The XA Resource Manager Identifier field of the provided XA Resource Manager object.
  - TMNOFLAGS.

- If the result is set to XA\_OK:
  - Repeat the following steps until the return value from xa\_recover is less than 10 or the result
    of the call is XAER\_RMERR, XAER\_RMFAIL, XAER\_INVAL, or XAER\_PROTO. If the value
    returned is less than 10, follow the steps, but do not repeat them.
    - Call xa\_recover on the XA Switch of the provided XA Resource Manager with the following arguments:
      - XA\_UOW xidbuffer[10]
      - **•** 10
      - XA Resource Manager Identifier field of the XA Resource Manager object
      - Recovery Flags
    - If the Outcome is not set to XAER RMERR, XAER RMFAIL, XAER INVAL, or XAER PROTO:
      - Set Recovery Flags to TMNOFLAGS.
      - Repeat the following steps for each of the XIDs passed back in xidbuffer:
        - Test if the following set of conditions is met:
          - XID from xidbuffer has XA BQUAL 1 with XATMGUID set to XA Transaction Manager GUID.
          - XID from xidbuffer has XA\_BQUAL\_1 with RMguid set to Resource Manager Global Identifier of the XA Resource Manager object.
        - If the conditions are satisfied:
          - Attempt to find a **transaction** in the Transaction Table referenced by the Core Transaction Manager Facet which has **Transaction Identifier** equal to the **XA Global Transaction Identifier** contained within the **Data** field of the **XA XID** structure (section 2.2.1.3) contained within the **XAIdentifier** field of the **XA UOW** structure (section 2.2.1.4) contained within the **xidbuffer**.
          - If found:
            - If the **State** of the found Transaction is set to Committed:
              - Call xa\_commit on the XA Switch of the provided XA Resource Manager object with the following arguments:
                - The XID from xidbuffer.
                - The XA Resource Manager Identifier field of the provided XA Resource Manager object.
                - TMNOFLAGS.
              - If the **Outcome** is set to XA RETRY:
                - Initialize a Recovery Interval Timer (section 3.4.2.1) with a time out of the Recovery Interval field of the provided XA Resource Manager object and the following argument: The provided XA Resource Manager object.

- The Recovery Interval field of the provided XA Resource
   Manager object SHOULD be set to double its previous value, with a ceiling of XaTmMaxWarmRecoveryInterval.
- Otherwise, if the Outcome is set to either XA HEURCOM or XA OK:
  - Continue to next XID to be recovered.
- Otherwise:
  - Set the State field of the XA Resource Manager object to Ended.
  - Remove the provided XA Resource Manager object from the XA Resource Manager Durable Log.
  - Remove the provided XA Resource Manager object from the XA Resource Manager Table.
  - If Pending Open Connections Table referenced by the XA Resource Manager object is not empty, the following actions MUST be performed on each XA Resource Manager CMP Connection in the Pending Open Connections Table referenced by the XA Resource Manager object:

     Remove the XA Resource Manager CMP Connection from the Pending Open Connections Table referenced by the XA Resource Manager object.
    - (2) If the **Outcome** of the **xa\_commit** call was XAER\_PROTO, send an **XATMUSER\_MTAG\_E\_RMPROTOCOL** message on the **XA Resource Manager CMP Connection**; otherwise, send an **XATMUSER\_MTAG\_E\_RMOPENFAILED** message on the **XA Resource Manager CMP Connection**.
    - (3) Set the **State** field of the **XA Resource Manager CMP Connection** to Ended.
  - Terminate the processing for this event.
- Otherwise:
  - Continue to the next XID to be recovered.
- Otherwise:
  - Call xa\_rollback on the XA Switch of the provided XA Resource Manager object with the following arguments:
    - The XID from xidbuffer.
    - The XA Resource Manager Identifier field of the provided XA Resource Manager object.
    - TMNOFLAGS.
  - If the **Outcome** is set to either XA\_HEURRB, XA\_OK, or XA\_RB\*:
    - Continue to next XID to be recovered.
  - Otherwise:
    - Set the State field of the XA Resource Manager object to Ended.

- Remove the provided XA Resource Manager object from the XA Resource Manager Durable Log.
- Remove the provided XA Resource Manager object from the XA Resource Manager Table.
- If Pending Open Connections Table referenced by the XA Resource Manager object is not empty:
  - The following actions MUST be performed on each XA Resource Manager CMP Connection in the Pending Open Connections Table referenced by the XA Resource Manager object: (1) Remove the XA Resource Manager CMP Connection from the Pending Open Connections Table referenced by the XA Resource Manager object.
    - (2) If the Outcome of the xa\_rollback call was XAER\_PROTO, send an XATMUSER\_MTAG\_E\_RMPROTOCOL message on the XA Resource Manager CMP Connection; otherwise, send an XATMUSER\_MTAG\_E\_RMOPENFAILED message on the XA Resource Manager CMP Connection.
    - (3) Set the **State** field of the **XA Resource Manager CMP Connection** to Ended.
- Terminate the processing for this event.
- Otherwise:
  - Proceed with the following processing.
- Call xa\_close on the XA Switch of the provided XA Resource Manager object with the following arguments:
  - The Data Source Name of the provided XA Resource Manager object.
  - The XA Resource Manager Identifier of the XA Resource Manager object.
  - TMNOFLAGS.
- If the **Pending Open Connections Table** referenced by the **XA Resource Manager object** is empty:
  - Remove the provided XA Resource Manager object from the XA Resource Manager Durable Log.
  - Remove the provided XA Resource Manager object from the XA Resource Manager Table.
  - Set the State field of the XA Resource Manager object to Ended.
- Otherwise:
  - Set the State field of the XA Resource Manager object to Active.
  - If Pending Open Connections Table referenced by the XA Resource Manager object is not empty:
    - The following actions MUST be performed on each XA Resource Manager CMP Connection in the Pending Open Connections Table referenced by the XA Resource Manager object:

- Remove the XA Resource Manager CMP Connection from the Pending Open Connections Table referenced by the XA Resource Manager object.
- Add the XA Resource Manager CMP Connection to the Request Connections Table referenced by the XA Resource Manager.
- Set the State field of the Connection to Active.
- Send an XATMUSER\_MTAG\_RMOPENOK message (section <u>2.2.3.2.6</u>) on the Connection with the following settings:
  - The localRmId field is set to the XA Resource Manager Identifier field of the XA Resource Manager object.
  - The guidRm field is set to the Resource Manager Global Identifier field of the XA Resource Manager object.
- Otherwise if Outcome is XAER RMERR:
  - Initialize a Recovery Interval Timer with a time out of the Recovery Interval field of the provided XA Resource Manager object and the following argument:
    - The provided XA Resource Manager object.
  - Recovery Interval field of the provided XA Resource Manager SHOULD be set to double its previous value, with a ceiling of XaTmMaxWarmRecoveryInterval.<53>
- Otherwise:
  - Remove the provided XA Resource Manager object from the XA Resource Manager Durable Log.
  - Remove the provided XA Resource Manager object from the XA Resource Manager Table.
  - If Pending Open Connections Table referenced by the XA Resource Manager object is not empty:
    - The following actions MUST be performed on each XA Resource Manager CMP Connection in the Pending Open Connections Table referenced by the XA Resource Manager object:
      - Remove the XA Resource Manager CMP Connection from the Pending Open Connections Table referenced by the XA Resource Manager object.
      - If the Outcome of the xa\_open call was XAER\_PROTO:
        - Send an XATMUSER\_MTAG\_E\_RMPROTOCOL message on the XA Resource Manager CMP Connection.
      - Otherwise:
        - Send an XATMUSER\_MTAG\_E\_RMOPENFAILED message on the XA Resource Manager CMP Connection.
      - Set the State field of the XA Resource Manager CMP Connection to Ended.

## 3.5 XA Resource Manager Bridge Details

#### 3.5.1 Abstract Data Model

This section describes a conceptual model of possible data organization that an implementation maintains to participate in this protocol. The described organization is provided to facilitate the explanation of how the protocol behaves. This document does not mandate the implementations adhere to this model as long as their external behavior is consistent with the behavior that is described in this document.

Note that the abstract data model can be implemented in a variety of ways. This protocol does not prescribe or advocate any specific implementation technique.

The XA Resource Manager Bridge MUST maintain all the data elements that are specified in section 3.1.1.

The XA Resource Manager Bridge MUST also maintain the following data elements:

- One-Pipe XA Resource Manager Proxy Table: A table of the currently active XA Resource Manager Proxy objects keyed by the Resource Manager Cookie that is passed in from the higher layer.
- Two-Pipe XA Resource Manager Proxy Table: A table of the currently active XA Resource Manager Proxy objects keyed by the Resource Manager Cookie that is passed in from the higher layer.
- XA Resource Manager Proxy object: Represents a currently active XA Resource Manager:
  - **Resource Manager Global Identifier:** Specifies a unique identifier associated with an XA Resource Manager.
  - Request Connection: Specifies the XA Resource Manager Proxy Connection to the XA Resource Manager Bridge Facet.
  - **DLL Name:** Specifies the DLL name of an XA Resource Manager.
  - **Data Store Name:** Implementation-specific ASCII string to be passed to xa\_open and xa\_close calls on the **XA Switch**.
  - Pipe: Identifies whether the XA Resource Manager Proxy is using the one pipe or Two Pipe protocol:
    - One: Uses the One-Pipe protocol.
    - **Two:** Uses the Two-Pipe protocol.
  - **Resource Manager**: Corresponds to the **resource manager** described in [MS-DTCO] section 3.5. This field is used only when the value of the Pipe field is set to One.
- XA Resource Manager Bridge Facet Name: A Name object that identifies the XA Bridge Facet that is associated with the XA Bridge.
- Transaction Manager Name: A Name object that identifies the transaction manager.
- XA Resource Manager Bridge CMP Connection object: CMP Connection associated with CONNTYPE\_XATM\_OPEN and CONNTYPE\_XATM\_OPENONEPIPE initiators. The definition of an <a href="MS-CMP">[MS-CMP]</a> connection object is extended to include the following elements:
  - Reference to a XA Resource Manager Proxy object.
  - **State:** A state enumeration that represents the current state of the connection.

# 3.5.1.1 CONNTYPE\_XATM\_OPEN Initiator States

The XA Resource Manager Bridge MUST act as an initiator for the **CONNTYPE\_XATM\_OPEN** connection type. In this role, the XA Resource Manager Bridge MUST provide support for the following states:

- Idle
- Awaiting Open Response
- Active
- Ended

#### 3.5.1.1.1 Idle

This is the initial state. The following event is processed in this state:

Register Two-Pipe XA Resource Manager (section <u>3.5.4.1</u>)

## 3.5.1.1.2 Awaiting Open Response

The following events are processed in this state:

- Receiving an XATMUSER\_MTAG\_RMOPENOK Message (section 3.5.5.1.1)
- Receiving Other XATMUSER\_MTAG\_RMOPEN Messages (section <u>3.5.5.1.2</u>)
- Connection Disconnected (section <u>3.5.5.1.3</u>)

#### 3.5.1.1.3 Active

The following events are processed in this state:

Connection Disconnected (section 3.5.5.1.3)

#### 3.5.1.1.4 Ended

This is the final state.

#### 3.5.1.1.5 State Diagram

The following figure shows the relationship between the CONNTYPE XATM OPEN initiator states.

197 / 252

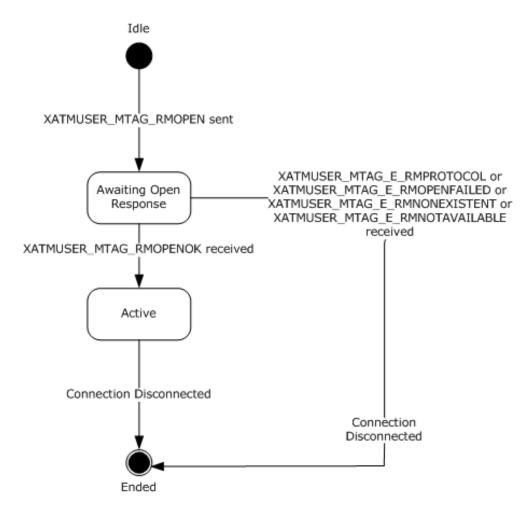


Figure 30: CONNTYPE\_XATM\_OPEN initiator states

## 3.5.1.2 CONNTYPE\_XATM\_OPENONEPIPE Initiator States

The XA Resource Manager Bridge MUST act as an initiator for the **CONNTYPE\_XATM\_OPENONEPIPE** connection type. In this role, the XA Resource Manager Bridge MUST provide support for the following states.

- Idle
- Awaiting Open Response
- Active
- Awaiting Close Response
- Ended

The following figure shows the relationship between the CONNTYPE\_XATM\_OPENONEPIPE initiator states.

# 3.5.1.2.1 Idle

This is the initial state. The following event is processed in this state:

Register One-Pipe XA Resource Manager (section <u>3.5.4.4</u>)

## 3.5.1.2.2 Awaiting Open Response

The following events are processed in this state:

- Receiving an XATMUSER\_MTAG\_RMOPENOK Message (section 3.5.5.2.1)
- Receiving Other XATMUSER\_MTAG\_RMOPEN Messages (section <u>3.5.5.2.2</u>)
- Connection Disconnected (section <u>3.5.5.2.5</u>)

#### 3.5.1.2.3 Active

The following events are processed in this state:

- Unregister One-Pipe XA Resource Manager (section 3.5.4.5)
- Connection Disconnected (section <u>3.5.5.2.5</u>)

## 3.5.1.2.4 Awaiting Close Response

The following events are processed in this state:

- Receiving an XATMUSER\_MTAG\_RMCLOSEOK Message (section <u>3.5.5.2.3</u>)
- Receiving Other XATMUSER\_MTAG\_RMCLOSE Messages (section <u>3.5.5.2.4</u>)
- Connection Disconnected (section <u>3.5.5.2.5</u>)

#### 3.5.1.2.5 Ended

This is the final state.

## 3.5.1.2.6 State Diagram

The following figure shows the relationship between the CONNTYPE\_XATM\_OPENONEPIPE initiator states.

199 / 252

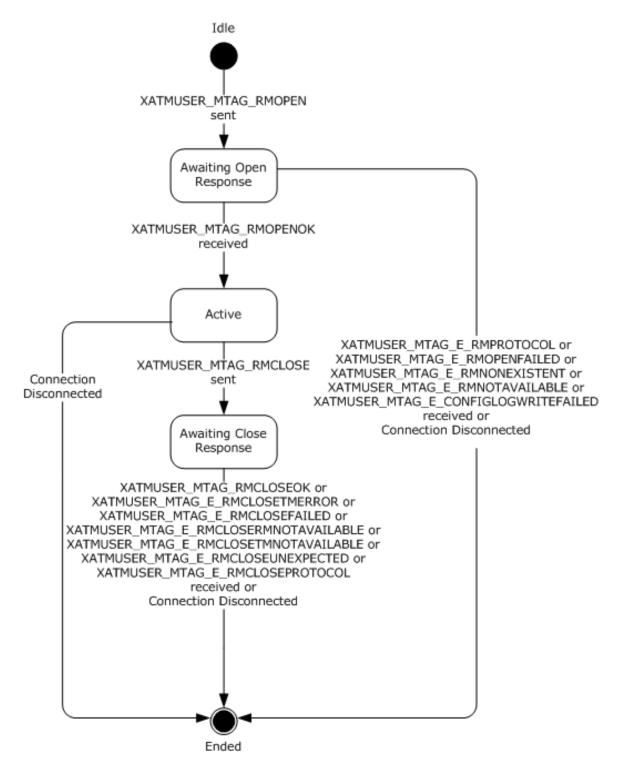


Figure 31: CONNTYPE\_XATM\_OPENONEPIPE initiator states

# 3.5.1.3 CONNTYPE\_XATM\_ENLIST Initiator States

The XA Resource Manager Bridge MUST act as an initiator for the **CONNTYPE\_XATM\_ENLIST** connection type. In this role, the XA Resource Manager Bridge MUST provide support for the following states:

- Idle
- Awaiting Enlist Response
- Ended

#### 3.5.1.3.1 Idle

This is the initial state. The following event is processed in this state:

Enlist Two-Pipe XA Resource Manager (section <u>3.5.4.3</u>)

# 3.5.1.3.2 Awaiting Enlist Response

The following events are processed in this state:

- Receiving Other XATMUSER\_MTAG\_RMENLIST Messages (section 3.5.5.3.2)
- Receiving an XATMUSER\_MTAG\_ENLISTMENTOK or an XATMUSER\_MTAG\_E\_ENLISTMENTDUPLICATE Message (section 3.5.5.3.1)
- Connection Disconnected (section <u>3.5.5.3.3</u>)

#### 3.5.1.3.3 Ended

This is the final state.

# 3.5.1.3.4 State Diagram

The following figure shows the relationship between the CONNTYPE\_XATM\_ENLIST initiator states.

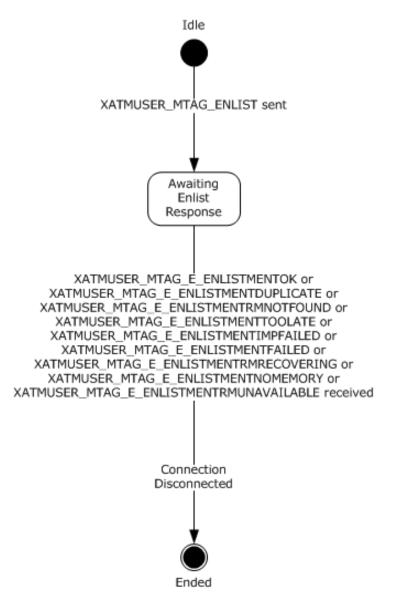


Figure 32: CONNTYPE\_XATM\_ENLIST initiator states

#### **3.5.2 Timers**

None.

#### 3.5.3 Initialization

The **XA Resource Manager Bridge Facet Name** field is the Name object of the XA Resource Manager Bridge Facet that MUST be set to a value that is obtained from an implementation-specific source. This value MUST remain consistent across multiple software restarts or transient failures.

The **Transaction Manager Name** field SHOULD be set to a value that is obtained from an implementation-specific source. This value MUST remain consistent across multiple software restarts or transient failures.

The XA Resource Manager Bridge SHOULD obtain the Security Configuration of the Transaction Manager by temporarily acting as an Application Role as specified in [MS-DTCO] section 3.3 and signaling the event specified in [MS-DTCO] section 3.3.4.11.

• If the grfXaTransactions field of the TXUSER\_GETSECURITYFLAGS\_MTAG\_FETCHED response message defined in [MS-DTCO] section 2.2.8.4.1.1 is set to 0x00000000, then when higher-layer events are triggered that would cause the XA Resource Manager Bridge to initiate any of the connection types defined in section 3.5, the XA Resource Manager Bridge SHOULD refuse to initiate the outgoing connections by returning a failure.

# 3.5.4 Higher-Layer Triggered Events

The operation of the XA Resource Manager Bridge MUST be prepared to process the higher-layer events in this section.

# 3.5.4.1 Register Two-Pipe XA Resource Manager

This event MUST be signaled by the higher-layer business logic with the following arguments:

- Data Store Name
- DLL Name
- Resource Manager Cookie

If the **Register Two-Pipe XA Resource Manager** event is signaled, the XA Resource Manager Bridge MUST perform the following actions:

- Attempt to find an XA Resource Manager Proxy object in the Two-Pipe XA Resource
   Manager Proxy Table referenced by the XA Resource Manager Bridge keyed by the provided
   Resource Manager Cookie.
- If an object is found:
  - Return Failure.
- Otherwise:
  - Attempt to create a new XA Resource Manager Proxy object with the following settings:
    - The Resource Manager Global Identifier field is set to NULL GUID.
    - The **DLL Name** field is set to the provided DLL Name.
    - The **Data Store Name** field is set to the provided **Data Store Name**.
    - The **Pipe** field is set to 2.
  - If Successful:
    - Create a new XA Resource Manager Bridge CMP connection using the XA Resource
       Manager Bridge Facet Name field of the XA Resource Manager Bridge:
      - Set the Connection Type to CONNTYPE\_XATM\_OPEN.
    - Set the Request Connection field of the XA Resource Manager Proxy object to the newly created CONNTYPE XATM OPEN connection.
    - Set the Connection's XA Resource Manager Proxy reference to the created XA Resource Manager Proxy object.

- Add the newly created XA Resource Manager Proxy to the Two-Pipe XA Resource Manager Proxy Table referenced by the XA Resource Manager Bridge keyed by the provided Resource Manager Cookie.
- Send an XATMUSER\_MTAG\_RMOPEN message (section <u>2.2.3.2.5</u>) with the following settings:
  - The lenDSN field is set to the length of the provided Data Store Name.
  - The **lenXaDII** field is set to the length of the provided **DLL** Name.
  - The Recover field is set to 0x00000000.
  - The DSN field is set to the provided Data Store Name.
  - The **XaDIIFileName** field is set to the provided **DLL** Name.
- Set the State of Connection referenced by the Request Connection field of the created
   XA Resource Manager Proxy object to Awaiting Open Response.
- Otherwise:
  - Return Failure.

## 3.5.4.2 Unregister Two-Pipe XA Resource Manager

This event MUST be signaled by the higher-layer business logic with the following arguments:

Resource Manager Cookie

If the **Unregister Two-Pipe XA Resource Manager** event is signaled, the XA Resource Manager Bridge MUST perform the following actions:

- Attempt to find an XA Resource Manager Proxy object in the Two-Pipe XA Resource Manager Proxy Table referenced by the XA Resource Manager Bridge keyed by the provided Resource Manager Cookie.
- If an object is found:
  - Remove the XA Resource Manager Proxy object from the Two-Pipe XA Resource Manager Proxy Table maintained by the XA Resource Manager Bridge.
  - If the State of Connection referenced by the Request Connection field of the XA Resource Manager Proxy is set to Active:
    - Signal the Disconnect Connection event using the connection referenced by the Request Connection field of the found XA Resource Manager Proxy object as the argument.
- Otherwise:
  - Return Failure.

## 3.5.4.3 Enlist Two-Pipe XA Resource Manager

This event MUST be signaled by the higher-layer business logic with the following arguments:

- Resource Manager Cookie
- Transaction object

If the Enlist **Two-Pipe XA Resource Manager** event is signaled, the **XA Resource Manager Bridge** MUST perform the following actions:

- Initiate a new CONNTYPE\_XATM\_ENLIST connection using the XA Resource Manager Bridge
   Facet Name field of the XA Resource Manager Bridge.
- Attempt to find an XA Resource Manager Proxy object in the Two-Pipe XA Resource Manager Proxy Table referenced by the XA Resource Manager Bridge keyed by the provided Resource Manager Cookie.
- If an object is found:
  - Construct an XA XID by signaling the Create XID event and passing the following arguments:
    - The specified Resource Manager Cookie.
    - The specified Transaction Object.
  - Construct an **STxInfo**, defined in [MS-DTCO] section 2.2.5.10, using the following settings:
    - Set the **guidSignature** field to the binary value representation of the GUID {2adb4463-bd41-11d0-b12e-00c04fc2f3ef}.
    - Set uowTx field to Identifier field of the provided Transaction object.
    - SHOULD set tmprotUsed field to 3.<54>
    - Set cbProtocolSpecificTxInfo to 0.
  - Send <u>XATMUSER MTAG ENLIST</u> message to the **CONNTYPE\_XATM\_ENLIST** connection created previously, with the following arguments:
    - The Resource Manager Global Identifier field of the found XA Resource Manager Proxy object.
    - The constructed XA\_XID.
    - lenImportCookie set to length of constructed STxInfo.
    - ImportCookie set to the constructed STxInfo.
  - Set the State of the CONNTYPE\_XATM\_ENLIST Connection to Awaiting Enlist Response.
- Otherwise:
  - Return Failure.

#### 3.5.4.4 Register One-Pipe XA Resource Manager

This event MUST be signaled by the higher-layer business logic with the following arguments:

- Data Store Name
- DLL Name
- Resource Manager Cookie

If the **Register One-Pipe XA Resource Manager** event is signaled, the **XA Resource Manager Bridge** MUST perform the following actions:

- Attempt to find an XA Resource Manager Proxy object in the One-Pipe XA Resource Manager Proxy Table referenced by the XA Resource Manager Bridge keyed by the provided Resource Manager Cookie.
- If an object is found:
  - Return Failure.
- Otherwise:
  - Attempt to create a new XA Resource Manager Proxy object with the following values:
    - The Resource Manager Global Identifier field is set to NULL GUID.
    - The **DLL Name** field is set to the provided DLL name.
    - The Data Store Name field is set to the provided Data Store Name.
    - The **Pipe** field is set to 1.
  - If successful:
    - Create a new XA Resource Manager Bridge CMP connection using the XA Resource
       Manager Bridge Facet Name field of the XA Resource Manager Bridge:
      - Set the **Connection Type** to CONNTYPE\_XATM\_OPENONEPIPE.
    - Set the Request Connection field of the XA Resource Manager Proxy to the newly created CONNTYPE\_XATM\_OPENONEPIPE connection.
    - Set the XA Resource Manager Proxy referenced by the Connection to the created XA Resource Manager Proxy object.
    - Add the newly created XA Resource Manager Proxy object to the One-Pipe XA
       Resource Manager Proxy Table referenced by the XA Resource Manager Bridge keyed by the provided Resource Manager Cookie.
    - Send an XATMUSER\_MTAG\_RMOPEN message (section <u>2.2.3.2.5</u>) with the following arguments:
      - The **lenDSN** field is set to the length of the provided Data Store Name.
      - The **lenXaDII** field is set to the length of the provided DLL Name.
      - The **Recover** field is set to 0x00000000.
      - The **DSN** field is set to the provided Data Store Name.
      - The **XaDIIFileName** field is set to the provided DLL Name.
    - Set the State of the Connection referenced by the Request Connection field of the created XA Resource Manager Proxy object to Awaiting Open Response.
  - Otherwise:
    - Return Failure.

#### 3.5.4.5 Unregister One-Pipe XA Resource Manager

This event MUST be signaled by the higher-layer business logic with the following arguments:

Resource Manager Cookie

RecoveryNotNecessary flag

If the **Unregister One-Pipe XA Resource Manager** event is signaled, the XA Resource Manager Bridge MUST perform the following actions:

- Attempt to find an XA Resource Manager Proxy object in the One-Pipe XA Resource Manager Proxy Table referenced by the XA Resource Manager Bridge keyed by the provided Resource Manager Cookie.
- If an object is found:
  - If the State of Connection referenced by XA Resource Manager Proxy object is set to Active:
    - If the provided RecoveryNotNecessary flag is set to TRUE:
      - Send an XATMUSER MTAG RMCLOSE message with the following arguments:
        - The ShutDownAbrupt field is set to 0x00000000.
        - The **Reserved** field is set to an implementation-specific value.
      - Set the State of the Connection referenced by XA Resource Manager Proxy object to Awaiting Close Response.
    - Otherwise:
      - Signal the Disconnect Connection event using the connection referenced by the Request Connection field of the XA Resource Manager Proxy object as the argument.
- Otherwise:
  - Return Failure.

# 3.5.4.6 Enlist One-Pipe XA Resource Manager

This event MUST be signaled by the higher-layer business logic with the following arguments:

- Resource Manager Cookie
- Transaction Object

If the **Enlist One-Pipe XA Resource Manager** event is signaled, the XA Resource Manager Bridge MUST perform the following actions:

- Attempt to find an XA Resource Manager Proxy object in the One-Pipe XA Resource Manager Proxy Table referenced by the XA Resource Manager Bridge keyed by the provided Resource Manager Cookie:
  - If an object is found:
    - Signal the Enlisting on a Specific Transaction event ([MS-DTCO] section 3.5.4.3) on the Resource Manager specified by the Resource Manager field of the found XA Resource Manager Proxy object with the provided Transaction object.
  - Otherwise:
    - Return Failure.

#### 3.5.4.7 Create XID

This event MUST be signaled by the higher-layer business logic with the following arguments:

- Resource Manager Cookie
- Transaction object
- BranchIdentifier (optional) A GUID that can be used by the higher-layer application and the XA
  Resource Manager for defining branches of work that are all associated with the same
  transaction.

This event returns an XA\_XID (section 2.2.1.3).

If the Create XID event is signaled, the XA Resource Manager Bridge MUST perform the following actions:

- Attempt to find an XA Resource Manager Proxy object in the Two-Pipe XA Resource Manager Proxy Table maintained by the XA Resource Manager Bridge keyed by the provided Resource Manager Cookie:
  - If an object is found:
    - Attempt to Create an XA\_XID object with the following values:
      - formatID field set to 0x00445443.
      - gtridLength set to 16.
      - **bqualLength** set to 48 if **BranchIdentifier** is set; otherwise, to 32.
      - data set to a 128-byte array with the following format:
        - The value of the **Identifier** field of the provided **Transaction Object** is copied to the first set of 16 bytes of data (bytes 0 thru 15).
        - The value of the contact identifier (CID) field of the XA Resource Manager
           Bridge Facet Name is copied to the second set of 16 bytes of data (bytes 16-31).
        - The value of the Resource Manager Global Identifier field of the found XA Resource Manager Proxy object is copied to the third set of 16 bytes of data (bytes 32-47).
        - If the BranchIdentifier is set:
          - The value of the BranchIdentifier field is copied to the fourth set of 16 bytes of data (bytes 48-63).
          - The remaining 64 bytes of data are not used.
        - Otherwise, the remaining 80 bytes of data are not used.
    - Return the XA\_XID.
  - If an object is not found or an attempt to Create an XA\_XID fails:
    - Return NULL to indicate failure.

## 3.5.5 Processing Events and Sequencing Rules

## 3.5.5.1 CONNTYPE\_XATM\_OPEN as Initiator

For all messages received in this Connection Type, the XA Resource Manager Bridge MUST process the message as specified in section 3.1. The XA Resource Manager Bridge MUST also follow the processing rules specified in the following sections.

## 3.5.5.1.1 Receiving an XATMUSER\_MTAG\_RMOPENOK Message

When the XA Resource Manager Bridge receives an **XATMUSER\_MTAG\_RMOPENOK** message (section <u>2.2.3.2.6</u>), it MUST perform the following actions:

- If the **State** of Connection is set to Awaiting Open Response:
  - Set the Resource Manager Global Identifier field of the XA Resource Manager Proxy object referenced by receiving Connection to the guidRm field of the message.
  - Set the **State** of receiving Connection to Active.
  - Return success to Register Two-Pipe XA Resource Manager event.
- Otherwise, the message MUST be processed as an invalid message as specified in section 3.1.6.

## 3.5.5.1.2 Receiving Other XATMUSER\_MTAG\_RMOPEN Messages

When the XA Resource Manager Bridge receives one of the following messages:

- XATMUSER\_MTAG\_E\_RMOPENFAILED (section <u>2.2.3.2.3</u>)
- XATMUSER\_MTAG\_E\_RMNONEXISTENT (section 2.2.3.2.1)
- XATMUSER\_MTAG\_E\_RMNOTAVAILABLE (section 2.2.3.2.2)
- XATMUSER\_MTAG\_E\_RMPROTOCOL (section <u>2.2.3.2.4</u>)

The XA Resource Manager Bridge MUST perform the following actions:

- If the **State** of Connection is set to Awaiting Open Response:
  - Remove the XA Resource Manager Proxy object referenced by receiving Connection from the two-pipe XA Resource Manager Proxy Table.
  - Signal the **Disconnect Connection** event using the receiving Connection as the argument.
  - Return failure to Register Two-Pipe XA Resource Manager event.
- Otherwise, the message MUST be processed as an invalid message as specified in section 3.1.6.

# 3.5.5.1.3 Connection Disconnected

When a <u>CONNTYPE XATM OPEN</u> connection is disconnected, the XA Resource Manager Bridge MUST perform the following actions:

- If the **State** of Connection is set to Awaiting Open Response:
  - Remove the XA Resource Manager Proxy object referenced by the receiving Connection from the Two-Pipe XA Resource Manager Proxy Table.
  - Set the **State** of the receiving Connection to Ended.

- Return failure to Register Two-Pipe XA Resource Manager event.
- Otherwise if the State of the Connection is set to Active:
  - Remove the XA Resource Manager Proxy object referenced by the receiving Connection from the Two-Pipe XA Resource Manager Proxy Table.
  - Set the **State** of receiving Connection to Ended.
- Otherwise, this event MUST be processed as specified in section 3.1.8.2.

# 3.5.5.2 CONNTYPE\_XATM\_OPENONEPIPE as Initiator

For all messages received in this Connection Type, the XA Resource Manager Bridge MUST process the message as specified in section 3.1. The XA Resource Manager Bridge MUST also follow the processing rules specified in the following sections.

# 3.5.5.2.1 Receiving an XATMUSER\_MTAG\_RMOPENOK Message

When the XA Resource Manager Bridge receives an **XATMUSER\_MTAG\_RMOPENOK** message (section 2.2.3.2.6), it MUST perform the following actions:

- If the **State** of the Connection is set to Awaiting Open Response:
  - Set the Resource Manager Global Identifier field of the XA Resource Manager Proxy object referenced by receiving Connection to the guidRm field of the message.
  - Set the **State** field of the receiving Connection to Active.
  - Create a new GUID.
  - Attempt to create a new Resource Manager object as defined in [MS-DTCO] section 3.5 using the newly created GUID as the Session Identifier.
  - If successful:
    - Set the Resource Manager field of the XA Resource Manager Proxy object to the newly created Resource Manager object.
    - Return success to the Register One-Pipe XA Resource Manager event (section 3.5.4.4).
  - Otherwise:
    - Return failure to the Register One-Pipe XA Resource Manager event.
- Otherwise, the message MUST be processed as an invalid message as specified in section 3.1.6.

#### 3.5.5.2.2 Receiving Other XATMUSER MTAG RMOPEN Messages

When the XA Resource Manager Bridge receives one of the following messages:

- XATMUSER\_MTAG\_E\_RMOPENFAILED (section 2.2.3.2.3)
- XATMUSER\_MTAG\_E\_RMNOTAVAILABLE (section <u>2.2.3.2.2</u>)
- XATMUSER\_MTAG\_E\_RMPROTOCOL (section 2.2.3.2.4)
- XATMUSER MTAG E CONFIGLOGWRITEFAILED (section 2.2.3.3.1)

The XA Resource Manager Bridge MUST perform the following actions:

- If the **State** of the Connection is set to Awaiting Open Response:
  - Remove the XA Resource Manager Proxy object referenced by the receiving Connection from the One-Pipe XA Resource Manager Proxy Table.
  - Signal the **Disconnect Connection** event using the receiving Connection as the argument.
  - Return failure to Register One-Pipe XA Resource Manager event.
- Otherwise, the message MUST be processed as an invalid message as specified in section 3.1.6.

## 3.5.5.2.3 Receiving an XATMUSER\_MTAG\_RMCLOSEOK Message

When the XA Resource Manager Bridge receives a <u>XATMUSER MTAG RMCLOSEOK</u> message, it MUST perform the following actions:

- If the **State** of the Connection is set to Awaiting Close Response:
  - Remove the XA Resource Manager Proxy object with Request Connection field set to the receiving Connection from the One-Pipe XA Resource Manager Proxy Table.
  - Signal the **Disconnect Connection** event using the receiving Connection as the argument.
  - Return success to <u>Unregister One-Pipe XA Resource Manager</u> event.
- Otherwise, the message MUST be processed as an invalid message as specified in section 3.1.6.

## 3.5.5.2.4 Receiving Other XATMUSER\_MTAG\_RMCLOSE Messages

When the XA Resource Manager Bridge receives one of the following messages:

- XATMUSER MTAG E RMCLOSEFAILED
- XATMUSER MTAG E RMCLOSERMNOTAVAILABLE
- XATMUSER MTAG E RMCLOSETMNOTAVAILABLE
- XATMUSER MTAG E RMCLOSETMERROR
- XATMUSER MTAG E RMCLOSEUNEXPECTED

The XA Resource Manager Bridge MUST perform the following actions:

- If the **State** of Connection is set to Awaiting Close Response:
  - Remove the XA Resource Manager Proxy object referenced by the receiving Connection from the One-Pipe XA Resource Manager Proxy Table.
  - Signal the **Disconnect Connection** event using the receiving Connection as the argument.
  - Return success to Unregister One-Pipe XA Resource Manager event.
- Otherwise, the message MUST be processed as an invalid message as specified in section 3.1.6.

# 3.5.5.2.5 Connection Disconnected

When a CONNTYPE\_XATM\_OPENONEPIPE connection (section <u>2.2.3.3</u>) is disconnected, the XA Resource Manager Bridge MUST perform the following actions:

• If the **State** of the receiving **Connection** is set to Awaiting Open Response (section 3.5.1.2.2):

- Remove the **XA Resource Manager Proxy object** referenced by the receiving **Connection** from the One-Pipe XA Resource Manager Proxy Table.
- Set the State of the receiving Connection to Ended.
- Return failure to the Register One-Pipe XA Resource Manager event (section 3.5.4.4).
- Otherwise, if the **State** of the receiving **Connection** is set to Awaiting Close Response (section 3.5.1.2.4):
  - Remove the XA Resource Manager Proxy object referenced by the receiving Connection from the One-Pipe XA Resource Manager Proxy Table.
  - Set the **State** of the receiving **Connection** to **Ended**.
  - Return success to the Unregister One-Pipe XA Resource Manager event (section 3.5.4.5).
- Otherwise, if the State of the Connection is set to Active:
  - Remove the XA Resource Manager Proxy object referenced by the receiving Connection from the One-Pipe XA Resource Manager Proxy Table.
  - Set the State of the receiving Connection to Ended.
- Otherwise, this event MUST be processed as specified in section 3.1.8.2.

## 3.5.5.3 CONNTYPE\_XATM\_ENLIST as Initiator

For all messages received in this Connection Type, the XA Resource Manager Bridge MUST process the message as specified in section <u>3.1</u>. The XA Resource Manager Bridge MUST also follow the processing rules specified in the following sections.

# 3.5.5.3.1 Receiving an XATMUSER\_MTAG\_ENLISTMENTOK or an XATMUSER\_MTAG\_E\_ENLISTMENTDUPLICATE Message

When the XA Resource Manager Bridge receives a <u>XATMUSER\_MTAG\_ENLISTMENTOK</u> or a <u>XATMUSER\_MTAG\_E\_ENLISTMENTDUPLICATE</u> message, it MUST perform the following actions:

- If the **State** of the Connection is set to Awaiting Enlist Response:
  - Set the **State** of receiving Connection to Ended.
  - Return success to Enlist Two-Pipe XA Resource Manager event.
- Otherwise the message MUST be processed as an invalid message as specified in section 3.1.6.

# 3.5.5.3.2 Receiving Other XATMUSER\_MTAG\_RMENLIST Messages

When the XA Resource Manager Bridge receives one of the following messages:

- XATMUSER MTAG E ENLISTMENTIMPFAILED
- XATMUSER MTAG E ENLISTMENTNOMEMORY
- XATMUSER MTAG E ENLISTMENTFAILED
- XATMUSER MTAG E ENLISTMENTTOOLATE
- XATMUSER MTAG E ENLISTMENTRMRECOVERING
- XATMUSER MTAG E ENLISTMENTRMUNAVAILABLE

## XATMUSER MTAG E ENLISTMENTRMNOTFOUND

The XA Resource Manager Bridge MUST perform the following actions:

- If the **State** of the Connection is set to Awaiting Enlist Response:
  - Signal the **Disconnect Connection** event using the receiving Connection as the argument.
  - Return failure to Enlist Two-Pipe XA Resource Manager event.
- Otherwise, the message MUST be processed as an invalid message as specified in section 3.1.6.

#### 3.5.5.3.3 Connection Disconnected

When a CONNTYPE\_XATM\_ENLIST connection (section <u>2.2.3.4</u>) is disconnected, the XA Resource Manager Bridge MUST perform the following actions:

- If the **State** of the Connection is set to Awaiting Enlist Response:
  - Set the State of receiving Connection to Ended.
  - Return failure to the Enlist Two-Pipe XA Resource Manager event (section 3.5.4.3).
- Otherwise, this event MUST be processed as specified in section 3.1.8.2.

#### 3.5.6 Timer Events

None.

#### 3.5.7 Other Local Events

None.

213 / 252

# 4 Protocol Examples

The following sections describe several examples of common scenarios to illustrate the function of the MSDTC Connection Manager: OleTx XA Transaction Protocol Extension. These protocol examples assume that an **OleTx** transports session, as specified in [MS-CMPO], has already been established between the two **participants**.

In these examples, the abbreviation "gtrid" is used for "**XA Global Transaction Identifier**" to conserve space.

Participants communicate with each other using OleTx multiplexing connections (as specified in [MS-CMP]) that are in turn layered on top of the OleTx transports infrastructure (as specified in [MS-CMPO]). In these examples, messages are sent from one participant to another by submitting a MESSAGE PACKET (section 2.2.1.1) to the underlying OleTx multiplexing layer, as specified in [MS-CMP].

# 4.1 XA Superior Scenarios

These scenarios show how an XA Superior Transaction Manager interoperates with an XA Subordinate Transaction Manager Facet.

# **4.1.1** Opening an XA Superior Connection with an XA Subordinate Transaction Manager Facet Scenario

This packet sequence is initiated by starting a connection on a transport session between an XA Superior Transaction Manager and an XA Subordinate Transaction Manager Facet.

<u>CONNTYPE XAUSER CONTROL</u>: The packet sequence starts when an XA Superior Transaction Manager initiates a connection with an XA Subordinate Transaction Manager Facet using CONNTYPE XAUSER CONTROL.

Field	Value	Value description
MsgTag	0x00000005	MTAG_CONNECTION_REQ
fIsMaster	0x00000001	1
dwConnectionId	0x00000001	1
dwUserMsgType	0x00000040	CONNTYPE_XAUSER_CONTROLL
dwcbVarLenData	0x00000000	0
dwReserved1	0x00000000	0

The XA Superior Transaction Manager then sends a <u>XAUSER\_CONTROL\_MTAG\_CREATE</u> user message specifying its **Resource Manager Recovery GUID** (guidXaRm: a9b05f39-2368-4c99-94bc-7b5a4bb3f07d).

Field	Value	Value description
MsgTag	0x00000FFF	MTAG_USER_MESSAGE
fIsMaster	0x0000001	1
dwConnectionId	0x0000001	1
dwUserMsgType	0x00004001	XAUSER_CONTROL_MTAG_CREATE

Field	Value	Value description
dwcbVarLenData	0x0000010	16
dwReserved1	0xCD64CD64	dwReserved1: 0xcd64cd64
guidXaRm	0xA9B05F39	a9b05f39-2368-4c99-94bc-7b5a4bb3f07d
	0x4C992368	
	0x5A7BBC94	
	0x7DF0B34B	

When the XA Subordinate Transaction Manager Facet receives the XAUSER\_CONTROL\_MTAG\_CREATE message from the XA Superior Transaction Manager, the XA Subordinate Transaction Manager Facet attempts to add the **Resource Manager Recovery GUID** to its list of known **Resource Manager Recovery GUIDs**. If the **Resource Manager Recovery GUID** is successfully added, then the XA Subordinate Transaction Manager Facet sends a **XAUSER\_CONTROL\_MTAG\_CREATED** user message to the XA Superior Transaction Manager.

Field	Value	Value description	
MsgTag	0x00000FFF	MTAG_USER_MESSAGE	
fIsMaster	0x00000000	0	
dwConnectionId	0x0000001	1	
dwUserMsgType	0x00004002	XAUSER_CONTROL_MTAG_CREATED	
dwcbVarLenData	0x00000000	0	
dwReserved1	0xCD64CD64	dwReserved1: 0xcd64cd64	

When the XA Superior Transaction Manager gets the XAUSER CONTROL MTAG CREATED response from the XA Subordinate Transaction Manager Facet, the XA Superior Transaction Manager maintains this connection to perform **transaction recovery** and new transactional work with the XA Subordinate Transaction Manager Facet. When the XA Superior Transaction Manager is finished with all transactional work with the XA Subordinate Transaction Manager Facet, it closes the connection by initiating the Disconnect sequence.

# **4.1.2** Starting an XA Superior Transaction with an XA Subordinate Transaction Manager Facet Scenario

This packet sequence is initiated by starting a connection on a transport session between an XA Superior Transaction Manager and an XA Subordinate Transaction Manager Facet. This scenario assumes that the XA Superior Transaction Manager is maintaining an XA Superior connection with the XA Subordinate Transaction Manager Facet (see section 4.1.1).

**CONNTYPE\_XAUSER\_XACT\_START:** The packet sequence starts when an XA Superior Transaction Manager initiates a connection with an XA Subordinate Transaction Manager Facet using CONNTYPE\_XAUSER\_XACT\_START.

Field	Value	Value description
MsgTag	0x00000005	MTAG_CONNECTION_REQ
fIsMaster	0x0000001	1

Field	Value	Value description
dwConnectionId	0x00000002	2
dwUserMsgType	0x00000041	CONNTYPE_XAUSER_XACT_START
dwcbVarLenData	0x00000000	0
dwReserved1	0xCD64CD64	dwReserved1: 0xcd64cd64

The XA Superior Transaction Manager then sends a **XAUSER\_XACT\_MTAG\_START** user message. In this example, the XA Superior Transaction Manager specifies its **Resource Manager Recovery GUID** (guidXaRm: a9b05f39-2368-4c99-94bc-7b5a4bb3f07d) and initializes the **XID** to a format different from the MSDTC format described in section 2.2.1.3. The XID specified has (formatId:"0x0000cafe";gtrid:"4f1f5346-e4d2-4ae8-9633-5ab7b8440ef8"; bqual:"0") and requests an associated **transaction** with ISOLATIONLEVEL\_SERIALIZABLE, no time out, a description of "sample transaction", and ISOFLAG\_RETAIN\_DONTCARE.

Field	Value	Value description
MsgTag	0x00000FFF	MTAG_USER_MESSAGE
fIsMaster	0x0000001	1
dwConnectionId	0x00000002	2
dwUserMsgType	0x00004010	XAUSER_XACT_MTAG_START
dwcbVarLenData	0x000000D4	212
dwReserved1	0xCD64CD64	dwReserved1: 0xcd64cd64
guidXaRm	0xA9B05F39	a9b05f39-2368-4c99-94bc-7b5a4bb3f07d
	0x4C992368	
	0x5A7BBC94	
	0x7DF0B34B	
lenXAIdentifier	0x0000008C	140 (+ 3 bytes of padding)
formatId	0x0000CAFE	formatId: 0x0000cafe
gtridLength	0x00000024	36
bqualLength	0x0000001	1
Data	0x66316634	gtrid:"4f1f5346-e4d2-4ae8-9633-5ab7b8440ef8"
	0x36343335	
	0x6434652D	
	0x61342D32	
	0x392D3865	
	0x2D333336	
	0x37626135	
	0x34343862	

Field	Value	Value description
	0x38666530	
	0x00000030	bqual:"0"
	0x00000000	
	0x0000000	
	0x00000000	
isoLevel	0x00100000	ISOLATIONLEVEL_SERIALIZABLE
dwTimeout	0x0000000	0
szDesc	0x706D6173	sample transaction
	0x7420656C	
	0x736E6172	
	0x69746361	
	0x00006E6F	
	0x0000000	

Field	Value	Value description
	0x00000000	
isoFlags	0x0000005	ISOFLAG_RETAIN_DONTCARE

When the XA Subordinate Transaction Manager Facet receives the **XAUSER\_XACT\_MTAG\_START** message from the XA Superior Transaction Manager, the XA Subordinate Transaction Manager Facet attempts to add the XID to its list of known XIDs.

In this example, the XID is successfully added. The XA Subordinate Transaction Manager Facet then creates an associated **OleTx** transaction and send a **XAUSER\_XACT\_MTAG\_STARTED** user message to the XA Superior Transaction Manager specifying the new OleTx **transaction identifier** (guidTx: 4046037e-9722-46c9-9883-99062341cb35).

Field	Value	Value description
MsgTag	0x00000FFF	MTAG_USER_MESSAGE
fIsMaster	0x00000000	0
dwConnectionId	0x00000002	2
dwUserMsgType	0x00004011	XAUSER_XACT_MTAG_STARTED
dwcbVarLenData	0x0000010	16
dwReserved1	0xCD64CD64	dwReserved1: 0xcd64cd64
guidTx	0x4046037E	4046037e-9722-46c9-9883-99062341cb35
	0x46C99722	
	0x06999883	
	0x35CB4123	

When the XA Superior Transaction Manager receives the XAUSER\_XACT\_MTAG\_STARTED response from the XA Subordinate Transaction Manager Facet, the XA Superior Transaction Manager maintains this connection to perform work on the transaction. When the XA Superior Transaction Manager is finished with all transactional work associated with the transaction, it closes the connection by initiating the Disconnect sequence.

## 4.1.3 XA Superior Two-Phase Commit Scenario

This scenario shows how an XA Superior Transaction Manager performs the **Two-Phase Commit Protocol** with an XA Subordinate Transaction Manager Facet. This scenario assumes that the XA Superior Transaction Manager is maintaining an XA Superior connection with the XA Subordinate Transaction Manager Facet (see section 4.1.1).

# 4.1.3.1 Preparing an XA Superior Transaction with an XA Subordinate Transaction Manager Facet

This packet sequence is initiated by starting a connection on a transport session between an XA Superior Transaction Manager and an XA Subordinate Transaction Manager Facet.

<u>CONNTYPE XAUSER XACT OPEN</u>: The packet sequence starts when an XA Superior Transaction Manager initiates a connection with an XA Subordinate Transaction Manager Facet using CONNTYPE XAUSER XACT OPEN.

Field	Value	Value description
MsgTag	0x00000005	MTAG_CONNECTION_REQ
fIsMaster	0x0000001	1
dwConnectionId	0x00000002	2
dwUserMsgType	0x00000042	CONNTYPE_XAUSER_XACT_OPEN
dwcbVarLenData	0x00000000	0
dwReserved1	0xCD64CD64	dwReserved1: 0xcd64cd64

The XA Superior Transaction Manager then sends a **XAUSER XACT MTAG OPEN** user message. In this example, the XA Superior Transaction Manager specifies its **Resource Manager Recovery GUID** (guidXaRm: a9b05f39-2368-4c99-94bc-7b5a4bb3f07d) and initializes the **XID** to a format different from the MSDTC format described in section 2.2.1.3. The XID specified has (formatId: "0x0000cafe"; gtrid:"4f1f5346-e4d2-4ae8-9633-5ab7b8440ef8"; bqual:"0").

Field	Value	Value description
MsgTag	0x00000FFF	MTAG_USER_MESSAGE
fIsMaster	0x0000001	1
dwConnectionId	0x00000002	2
dwUserMsgType	0x00004012	XAUSER_XACT_MTAG_OPEN
dwcbVarLenData	0x000000A0	160
dwReserved1	0xCD64CD64	dwReserved1: 0xcd64cd64
guidXaRm	0xA9B05F39	a9b05f39-2368-4c99-94bc-7b5a4bb3f07d
	0x4C992368	
	0x5A7BBC94	
	0x7DF0B34B	
lenXAIdentifier	0x0000008C	140 (+ 3 bytes of padding)
formatId	0x0000CAFE	formatId: 0x0000cafe
gtridLength	0x00000024	36
bqualLength	0x0000001	1
Data	0x66316634	gtrid:"4f1f5346-e4d2-4ae8-9633-5ab7b8440ef8"

Field	Value	Value description
	0x36343335	
	0x6434652D	
	0x61342D32	
	0x392D3865	
	0x2D333336	
	0x37626135	
	0x34343862	
	0x38666530	
	0x00000030	bqual:"0"
	0x00000000	

When the XA Subordinate Transaction Manager Facet receives the **XAUSER\_XACT\_MTAG\_OPEN** message from the XA Superior Transaction Manager, the XA Subordinate Transaction Manager Facet attempts to locate the XID to its list of known XIDs.

In this example, the XID is located and the XA Subordinate Transaction Manager Facet sends a **XAUSER\_XACT\_MTAG\_OPENED** user message to the XA Superior Transaction Manager specifying the OleTx transaction identifier (guidTx: 4046037e-9722-46c9-9883-99062341cb35).

Field	Value	Value description
MsgTag	0x00000FFF	MTAG_USER_MESSAGE
fIsMaster	0x00000000	0
dwConnectionId	0x00000002	2
dwUserMsgType	0x00004013	XAUSER_XACT_MTAG_OPENED
dwcbVarLenData	0x0000010	16
dwReserved1	0xCD64CD64	dwReserved1: 0xcd64cd64
guidTx	0x4046037E	4046037e-9722-46c9-9883-99062341cb35
	0x46C99722	
	0x06999883	
	0x35CB4123	

When the XA Superior Transaction Manager receives the **XAUSER\_XACT\_MTAG\_OPENED** response from the XA Subordinate Transaction Manager Facet, the XA Superior Transaction Manager sends a **XAUSER\_XACT\_MTAG\_PREPARE** user message to the XA Subordinate Transaction Manager Facet specifying that this is not a single-phase commit (fSinglePhase: 0).

Field	Value	Value description
MsgTag	0x00000FFF	MTAG_USER_MESSAGE
fIsMaster	0x0000001	1
dwConnectionId	0x00000002	2
dwUserMsgType	0x00004015	XAUSER_XACT_MTAG_PREPARE
dwcbVarLenData	0x00000004	4
dwReserved1	0xCD64CD64	dwReserved1: 0xcd64cd64
fSinglePhase	0x00000000	FALSE: 0

When the XA Subordinate Transaction Manager Facet receives the **XAUSER\_XACT\_MTAG\_PREPARE** message from the XA Superior Transaction Manager, the XA Subordinate Transaction Manager Facet signals the Core Transaction Manager Facet that transaction processing has begun.

In this example, the XA Subordinate Transaction Manager Facet receives Phase One Complete notification from the Core Transaction Manager Facet. In response, the XA Subordinate Transaction Manager Facet sends a **XAUSER\_XACT\_MTAG\_REQUEST\_COMPLETED** user message to XA Superior Transaction Manager indicating that the XA Subordinate Transaction Manager Facet is prepared to commit the transaction.

Field	Value	Value description
MsgTag	0x00000FFF	MTAG_USER_MESSAGE
fIsMaster	0x00000000	0
dwConnectionId	0x00000002	2
dwUserMsgType	0x00004017	XAUSER_XACT_MTAG_REQUEST_COMPLETED
dwcbVarLenData	0x00000000	0
dwReserved1	0xCD64CD64	dwReserved1: 0xcd64cd64

When the XA Superior Transaction Manager receives the

**XAUSER\_XACT\_MTAG\_REQUEST\_COMPLETED** response from the XA Subordinate Transaction Manager Facet, the XA Superior Transaction Manager closes the connection by initiating the Disconnect sequence.

## 4.1.3.2 Committing an XA Superior Transaction with an XA Subordinate Transaction Manager Facet

This packet sequence is initiated by starting a connection on a transport session between an XA Superior Transaction Manager and an XA Subordinate Transaction Manager Facet.

**CONNTYPE\_XAUSER\_XACT\_OPEN:** The packet sequence starts when an XA Superior Transaction Manager initiates a connection with an XA Subordinate Transaction Manager Facet using CONNTYPE XAUSER XACT OPEN.

Field	Value	Value description
MsgTag	0x0000005	MTAG_CONNECTION_REQ
fIsMaster	0x0000001	1
dwConnectionId	0x00000002	2
dwUserMsgType	0x00000042	CONNTYPE_XAUSER_XACT_OPEN
dwcbVarLenData	0x00000000	0
dwReserved1	0xCD64CD64	dwReserved1: 0xcd64cd64

The XA Superior Transaction Manager then sends a **XAUSER XACT MTAG OPEN** user message. In this example, the XA Superior Transaction Manager specifies its **Resource Manager Recovery GUID** (guidXaRm: a9b05f39-2368-4c99-94bc-7b5a4bb3f07d) and initializes the XID to a format different from the MSDTC format described in section 2.2.1.3. The XID specified has (formatId: "0x0000cafe"; gtrid:"4f1f5346-e4d2-4ae8-9633-5ab7b8440ef8"; bqual:"0").

Field	Value	Value description
MsgTag	0x00000FFF	MTAG_USER_MESSAGE
fIsMaster	0x0000001	1
dwConnectionId	0x00000002	2
dwUserMsgType	0x00004012	XAUSER_XACT_MTAG_OPEN
dwcbVarLenData	0x000000A0	160

Field	Value	Value description
dwReserved1	0xCD64CD64	dwReserved1: 0xcd64cd64
guidXaRm	0xA9B05F39	a9b05f39-2368-4c99-94bc-7b5a4bb3f07d
	0x4C992368	
	0x5A7BBC94	
	0x7DF0B34B	
lenXAIdentifier	0x0000008C	140 (+ 3 bytes of padding)
formatId	0x0000CAFE	formatId: 0x0000cafe
gtridLength	0x00000024	36
bqualLength	0x00000001	1
Data	0x66316634	gtrid:"4f1f5346-e4d2-4ae8-9633-5ab7b8440ef8"
	0x36343335	
	0x6434652D	
	0x61342D32	
	0x392D3865	
	0x2D333336	
	0x37626135	
	0x34343862	
	0x38666530	
	0x00000030	bqual:"0"
	0x00000000	
	0x0000000	

Field	Value	Value description
	0x00000000	

When the XA Subordinate Transaction Manager Facet receives the **XAUSER\_XACT\_MTAG\_OPEN** message from the XA Superior Transaction Manager, the XA Subordinate Transaction Manager Facet attempts to locate the XID to its list of known XIDs.

In this example, the XID is located and the XA Subordinate Transaction Manager Facet sends a **XAUSER\_XACT\_MTAG\_OPENED** user message to the XA Superior Transaction Manager specifying the OleTx transaction identifier (guidTx: 4046037e-9722-46c9-9883-99062341cb35).

Field	Value	Value description
MsgTag	0x00000FFF	MTAG_USER_MESSAGE
fIsMaster	0x00000000	0
dwConnectionId	0x00000002	2
dwUserMsgType	0x00004013	XAUSER_XACT_MTAG_OPENED
dwcbVarLenData	0x00000010	16
dwReserved1	0xCD64CD64	dwReserved1: 0xcd64cd64
guidTx	0x4046037E	4046037e-9722-46c9-9883-99062341cb35
	0x46C99722	
	0x06999883	
	0x35CB4123	

When the XA Superior Transaction Manager receives the **XAUSER\_XACT\_MTAG\_OPENED** response from the XA Subordinate Transaction Manager Facet, the XA Superior Transaction Manager sends an **XAUSER\_XACT\_MTAG\_COMMIT** user message to the XA Subordinate Transaction Manager Facet.

Field	Value	Value description
MsgTag	0x00000FFF	MTAG_USER_MESSAGE
fIsMaster	0x0000001	1
dwConnectionId	0x00000002	2

Field Value		Value description
dwUserMsgType	0x00004016	XAUSER_XACT_MTAG_COMMIT
dwcbVarLenData 0x00000000		0
dwReserved1	0xCD64CD64	dwReserved1: 0xcd64cd64

When the XA Subordinate Transaction Manager Facet receives the XAUSER XACT MTAG COMMIT message from the XA Superior Transaction Manager, the XA Subordinate Transaction Manager Facet signals the Core Transaction Manager Facet that the transaction has committed.

When the XA Subordinate Transaction Manager Facet receives <u>Commit Complete</u> notification from the Core Transaction Manager Facet, the XA Subordinate Transaction Manager Facet sends a <u>XAUSER\_XACT\_MTAG\_REQUEST\_COMPLETED</u> user message to XA Superior Transaction Manager indicating that the XA Subordinate Transaction Manager Facet has committed the transaction.

Field	Value	Value description
MsgTag	0x00000FFF	MTAG_USER_MESSAGE
fIsMaster	0x00000000	0
dwConnectionId	0x00000002	2
dwUserMsgType	0x00004017	XAUSER_XACT_MTAG_REQUEST_COMPLETED
dwcbVarLenData	0x00000000	0
dwReserved1	0xCD64CD64	dwReserved1: 0xcd64cd64

When the XA Superior Transaction Manager receives the

**XAUSER\_XACT\_MTAG\_REQUEST\_COMPLETED** response from the XA Subordinate Transaction Manager Facet, the XA Superior Transaction Manager closes the connection by initiating the Disconnect sequence.

#### 4.1.4 XA Superior Recovery Scenario

This scenario shows how an XA Superior Transaction Manager performs XA Recovery with an XA Subordinate Transaction Manager Facet. This scenario assumes that the XA Superior Transaction Manager is maintaining an XA Superior connection with the XA Subordinate Transaction Manager Facet (see section 4.1.1).

# 4.1.4.1 Obtaining a List of XA Superior Transactions to Recover with an XA Subordinate Transaction Manager Facet

This packet sequence uses the XA Superior connection already established with the  $\frac{XA \text{ Subordinate}}{\text{Transaction Manager Facet}}$  (see section 4.1.1).

To initiate recovery, the <u>XA Superior Transaction Manager</u> sends a <u>XAUSER CONTROL MTAG RECOVER</u> user message. In this example, the XA Superior Transaction Manager specifies to start a new scan (RequestFlags: XARECOVER\_START\_SCAN) and to return a maximum of five XIDs (totalUOWsRequested: 5).

Field	Value	Value description
MsgTag	0x00000FFF	MTAG_USER_MESSAGE

Field Value		Value description
fIsMaster	0x0000001	1
dwConnectionId	0x0000001	1
dwUserMsgType	0x00004003	XAUSER_CONTROL_MTAG_RECOVER
dwcbVarLenData 0x00000008		8
dwReserved1	0xCD64CD64	dwReserved1: 0xcd64cd64
RequestFlags	0x0000001	XARECOVER_START_SCAN
totalUOWsRequested	0x0000005	5

When the XA Subordinate Transaction Manager Facet receives the

**XAUSER\_CONTROL\_MTAG\_RECOVER** message from the XA Superior Transaction Manager, the XA Subordinate Transaction Manager Facet starts a scan through its list of known XIDs for any transactions that are prepared but for which the XA Subordinate Transaction Manager Facet does not know outcome. The scan is halted if the number of transactions needing recovery reaches five (totalUOWsRequested: 5).

In this example, the XA Subordinate Transaction Manager Facet locates a total of one transaction in need of recovery. The XA Subordinate Transaction Manager Facet sends a **XAUSER CONTROL MTAG RECOVER REPLY** user message to the XA Superior Transaction Manager specifying that there it has one transaction that needs recovery (ulTotalUOWs: 1) and that there are no more recovery records to scan (ReplyFlags: XARECOVER\_END\_OF\_RECS). The message also contains the list of one XID (formatId: "0x0000cafe"; gtrid:" 4046037e-9722-46c9-9883-99062341cb35"; bqual:"0") in need of outcome.

Field	Value	Value description
MsgTag	0x00000FFF	MTAG_USER_MESSAGE
fIsMaster	0x00000000	0
dwConnectionId	0x0000001	1
dwUserMsgType	0x00004005	XAUSER_CONTROL_MTAG_RECOVER_REPLY
dwcbVarLenData	0x00000098	152
dwReserved1	0xCD64CD64	dwReserved1: 0xcd64cd64
ReplyFlags	0x00000002	XARECOVER_END_OF_RECS
ulTotalUOWs	0x0000001	1
lenXAIdentifier	0x0000008C	140 (+ 3 bytes of padding)
formatId	0x0000CAFE	formatId: 0x0000cafe
gtridLength	0x00000024	36
bqualLength	0x0000001	1
Data	0x36343034	gtrid:"4046037e-9722-46c9-9883-99062341cb35"
	0x65373330	
	0x3237392D	

Field	Value	Value description
	0x36342D32	
	0x392D3963	
	0x2D333838	
	0x36303939	
	0x31343332	
	0x35336263	
	0x00000030	bqual:"0"
	0x00000000	

When the XA Superior Transaction Manager receives the XAUSER\_CONTROL\_MTAG\_RECOVER\_REPLY response from the XA Subordinate Transaction Manager Facet, the XA Superior Transaction Manager iterates through the list of recovery XIDs and locates the corresponding XID to determine the outcome of the transaction.

In this example, the XA Superior Transaction Manager determines that the transaction has aborted and, so it initiates a <u>CONNTYPE XAUSER XACT OPEN</u> connection with the XA Subordinate Transaction Manager Facet.

Field	Value	Value description
MsgTag	0x0000005	MTAG_CONNECTION_REQ
fIsMaster	0x0000001	1
dwConnectionId	0x00000002	2
dwUserMsgType	0x00000042	CONNTYPE_XAUSER_XACT_OPEN
dwcbVarLenData	0x00000000	0
dwReserved1	0xCD64CD64	dwReserved1: 0xcd64cd64

The XA Superior Transaction Manager then sends a **XAUSER XACT MTAG OPEN** user message. In this example, the XA Superior Transaction Manager specifies its **Resource Manager Recovery GUID** (guidXaRm: a9b05f39-2368-4c99-94bc-7b5a4bb3f07d) and the XID (formatId: "0x0000cafe"; gtrid:" 4046037e-9722-46c9-9883-99062341cb35"; bqual:"0") that needs recovery.

Field	Value	Value description
MsgTag	0x00000FFF	MTAG_USER_MESSAGE
fIsMaster	0x0000001	1
dwConnectionId	0x00000002	2
dwUserMsgType	0x00004012	XAUSER_XACT_MTAG_OPEN
dwcbVarLenData	0x000000A0	160
dwReserved1	0xCD64CD64	dwReserved1: 0xcd64cd64
guidXaRm	0xA9B05F39	a9b05f39-2368-4c99-94bc-7b5a4bb3f07d
	0x4C992368	
	0x5A7BBC94	
	0x7DF0B34B	
lenXAIdentifier	0x0000008C	140 (+ 3 bytes of padding)
formatId	0x0000CAFE	formatId: 0x0000cafe
gtridLength	0x00000024	36
bqualLength	0x0000001	1
formatId	0x0000CAFE	formatId: 0x0000cafe
gtridLength	0x00000024	36
bqualLength	0x0000001	1
Data	0x36343034	gtrid:"4046037e-9722-46c9-9883-99062341cb35"
	0x65373330	

Field	Value	Value description
	0x3237392D	
	0x36342D32	
	0x392D3963	
	0x2D333838	
	0x36303939	
	0x31343332	
	0x35336263	
	0x00000030	bqual:"0"
	0x00000000	
	0x0000000	

When the XA Subordinate Transaction Manager Facet receives the **XAUSER\_XACT\_MTAG\_OPEN** message from the XA Superior Transaction Manager, the XA Subordinate Transaction Manager Facet attempts to locate the XID to its list of known XIDs.

In this example, the XID is located and the XA Subordinate Transaction Manager Facet sends a **XAUSER XACT MTAG OPENED** user message to the XA Superior Transaction Manager specifying the OleTx transaction identifier (**guidTx**: 8f5204b3-5fb9-466a-a0b8-2daf3fcbd9aa).

Field	Value	Value description
MsgTag	0x00000FFF	MTAG_USER_MESSAGE
fIsMaster	0x00000000	0
dwConnectionId	0x00000002	2
dwUserMsgType	0x00004013	XAUSER_XACT_MTAG_OPENED
dwcbVarLenData	0x0000010	16
dwReserved1	0xCD64CD64	dwReserved1: 0xcd64cd64
guidTx	0x8F5204B3	8f5204b3-5fb9-466a-a0b8-2daf3fcbd9aa
	0x466A5FB9	
	0xAF2DA0B8	
	0xAAD9CB3F	

When the XA Superior Transaction Manager receives the XAUSER\_XACT\_MTAG\_OPENED response from the XA Subordinate Transaction Manager Facet, the XA Superior Transaction Manager sends a XAUSER XACT MTAG ABORT user message to the XA Subordinate Transaction Manager Facet.

Field	Value	Value description
MsgTag	0x00000FFF	MTAG_USER_MESSAGE
fIsMaster	0x0000001	1
dwConnectionId	0x00000002	2
dwUserMsgType	0x00004014	XAUSER_XACT_MTAG_ABORT
dwcbVarLenData	0x00000000	0
dwReserved1	0xCD64CD64	dwReserved1: 0xcd64cd64

When the XA Subordinate Transaction Manager Facet receives the **XAUSER\_XACT\_MTAG\_ABORT** message from the XA Superior Transaction Manager, the XA Subordinate Transaction Manager Facet signals the Core Transaction Manager Facet that the transaction has aborted.

When the XA Subordinate Transaction Manager Facet receives Rollback Complete notification from the Core Transaction Manager Facet, the XA Subordinate Transaction Manager Facet sends a XAUSER XACT MTAG REQUEST COMPLETED user message to XA Superior Transaction Manager indicating that the XA Subordinate Transaction Manager Facet has aborted the transaction.

Field	Value	Value description
MsgTag	0x00000FFF	MTAG_USER_MESSAGE
fIsMaster	0x00000000	0
dwConnectionId	0x00000002	2
dwUserMsgType	0x00004017	XAUSER_XACT_MTAG_REQUEST_COMPLETED
dwcbVarLenData	0x00000000	0
dwReserved1	0xCD64CD64	dwReserved1: 0xcd64cd64

When the XA Superior Transaction Manager receives the

**XAUSER\_XACT\_MTAG\_REQUEST\_COMPLETED** response from the XA Subordinate Transaction Manager Facet, the XA Superior Transaction Manager closes the connection by initiating the Disconnect sequence.

## 4.2 XA Resource Manager Bridge Facet Scenarios

These scenarios show how an XA Resource Manager Bridge Facet interoperates with an XA Resource Manager Bridge.

#### 4.2.1 Two-Pipe Model

These scenarios show the interactions that take place when a Two-Pipe XA Resource Manager is registered with a Transaction Manager.

#### 4.2.1.1 Registering a Two-Pipe XA Resource Manager

This scenario is initiated when the higher-level logic signals the <u>Register Two-Pipe XA Resource Manager</u> event on an **XA Resource Manager Bridge**, providing a Data Store Name, a DLL Name, and a **Resource Manager Cookie**.

The XA Resource Manager Bridge initiates a connection with the XA Resource Manager Bridge Facet using CONNTYPE XATM OPEN as follows.

Field	Value	Value description
MsgTag	0x0000005	MTAG_CONNECTION_REQ
fIsMaster	0x0000001	1
dwConnectionId	0x00000002	2
dwUserMsgType	0x00001001	CONNTYPE_XATM_OPEN
dwcbVarLenData	0x00000000	0
dwReserved1	0xCD64CD64	dwReserved1: 0xcd64cd64

The XA Resource Manager Bridge then sends an <u>XATMUSER MTAG RMOPEN</u> user message specifying the Data Store Name and DLL Name as follows.

Field	Value	Value description
MsgTag	0x00000FFF	MTAG_USER_MESSAGE
fIsMaster	0x0000001	1
dwConnectionId	0x00000002	2
dwUserMsgType	0x20000001	XATMUSER_MTAG_RMOPEN
dwcbVarLenData	0x00000024	36
dwReserved1	0xCD64CD64	dwReserved1: 0xcd64cd64
lenDSN	0x0000010	16
lenXaDII	0x00000008	8

Field	Value	Value description
Recover	0x00000000	The transaction manager does not perform recovery.
DSN	0x656D614E	"Data Source Name"
	0x20656372	
	0x756F5320	
	0x61746144	
XaDllFileName	0x6C6C642E	"AnXa.dll"
	0x61586E41	

When the XA Resource Manager Bridge Facet receives the **XATMUSER\_MTAG\_RMOPEN** message from the XA Resource Manager Bridge, the XA Resource Manager Bridge Facet attempts to find an **XA Resource Manager object** in the **XA Resource Manager Table** that has its **Data Source Name** set to the value of the **DSN** field of the message. In this example, assume such an object was found and its **State** is Active. The XA Resource Manager Bridge Facet then sends an **XATMUSER MTAG RMOPENOK** message to the XA Resource Manager Bridge specifying the **XA Resource Manager Identifier** field (**localRmId**:5) and the **Resource Manager Global Identifier** (**guidRm**: 31d8fe66-7752-4bd5-a2b2-b6c4937e601e) field of the **XA Resource Manager object**.

Field	Value	Value description
MsgTag	0x00000FFF	MTAG_USER_MESSAGE
fIsMaster	0x00000000	0
dwConnectionId	0x00000002	2
dwUserMsgType	0x20000002	XATMUSER_MTAG_RMOPENOK
dwcbVarLenData	0x00000014	20
dwReserved1	0xCD64CD64	dwReserved1: 0xcd64cd64
localRmId	0x00000005	5
guidRm	0x31D8FE66	0x31d8fe66-7752-4bd5-a2b2-b6c4937e601e
	0x4BD57752	
	0xC4B6A2B2	
	0x1E607E93	

When the XA Resource Manager Bridge receives the **XATMUSER\_MTAG\_RMOPEN** message, it sets the **Resource Manager Global Identifier** field of the **XA Resource Manager Proxy object** referenced by the receiving **Connection** to the **guidRm** field of the message, and returns success to the Register Two-Pipe XA Resource Manager event.

#### 4.2.1.2 Enlisting a Two-Pipe XA Resource Manager in an OleTx Transaction

This scenario is initiated when the higher-level logic signals the <u>Enlist Two-Pipe XA Resource Manager</u> event on **XA Resource Manager Bridge**, providing a **Transaction object** and a **Resource Manager Cookie**.

The XA Resource Manager Bridge initiates a connection with the **XA Resource Manager Bridge Facet** using <u>CONNTYPE XATM ENLIST</u> as follows.

Field	Value	Value description
MsgTag	0x00000005	MTAG_CONNECTION_REQ
fIsMaster	0x0000001	1
dwConnectionId	0x00000003	3
dwUserMsgType	0x00001002	CONNTYPE_XATM_ENLIST
dwcbVarLenData	0x00000000	0
dwReserved1	0xCD64CD64	dwReserved1: 0xcd64cd64

The XA Resource Manager Bridge then attempts to find an **XA Resource Manager Proxy object** in the **Two-Pipe XA Resource Manager Proxy Table** referenced by the XA Resource Manager Bridge keyed by the provided **Resource Manager Cookie**. Assuming such an object is found, the XA Resource Manager Bridge initializes an **XID** as specified in section 2.2.1.3, as follows.

Field	Value	Value description
formatId	0x00445443	formatId: 0x00445443
gtridLength	0x00000010	16
bqualLength	0x00000020	32
Data	0xCE5163B5	Global Tx Identifier: ce5163b5-61c6-4091-a1d1-e6b5ef55c26f
	0x409161C6	
	0xB5E6D1A1	
	0x6FC255EF	
	0xC59B5217	XATMGUID: c59b5217-c34a-4180-8575-dba2eb499cf2
	0x4180C34A	
	0xA2DB7585	
	0xF29C49EB	
	0x31D8FE66	RMGUID: 31d8fe66-7752-4bd5-a2b2-b6c4937e601e
	0x4BD57752	
	0xC4B6A2B2	
	0x1E607E93	
	0x00000000	

Field	Value	Value description
	0x00000000	

The XA Resource Manager Bridge then constructs an **STxInfo** (as defined in [MS-DTCO] section 2.2.5.10) using the following settings.

Field	Value	Value description
guidSignature	0x2ADB4463	2adb4463-bd41-11d0-b12e-00c04fc2f3ef
	0x11D0BD41	
	0xC0002EB1	
	0xEFF3C24F	
uowTx	0xCE5163B5	Global Tx Identifier: ce5163b5-61c6-4091-a1d1-e6b5ef55c26f
	0x409161C6	
	0xB5E6D1A1	
	0x6FC255EF	
tmprotUsed	0x00000003	3
cbProtocolSpecificTxInfo	0x00000000	0

The XA Resource Manager Bridge then sends an <u>XATMUSER\_MTAG\_ENLIST</u> user message specifying the **Data Store Name** and **DLL Name**.

Field	Value	Value description
MsgTag	0x00000FFF	MTAG_USER_MESSAGE

Field	Value	Value description
fIsMaster	0x00000001	1
dwConnectionId	0x00000003	3
dwUserMsgType	0x40000001	XATMUSER_MTAG_ENLIST
dwcbVarLenData	0x000000C8	200
dwReserved1	0xCD64CD64	dwReserved1: 0xcd64cd64
guidXaRm	0x31D8FE66	31d8fe66-7752-4bd5-a2b2-b6c4937e601e
	0x4BD57752	
	0xC4B6A2B2	
	0x1E607E93	
formatId	0x00445443	formatId: 0x00445443
gtridLength	0x00000010	16
bqualLength	0x00000020	32
Data (XID)	0xCE5163B5	Global Tx Identifier: ce5163b5-61c6-4091-a1d1-e6b5ef55c26f
	0x409161C6	
	0xB5E6D1A1	
	0x6FC255EF	
	0xC59B5217	XATMGUID: c59b5217-c34a-4180-8575-dba2eb499cf2
	0x4180C34A	
	0xA2DB7585	
	0xF29C49EB	
	0x10CADAB6	RMGUID: 10cadab6-8120-4409-8650-7395edc6bea0
	0x44098120	
	0x95735086	
	0xA0BEC6ED	
	0x00000000	

Field	Value	Value description
	0x00000000	
(lenImportCookie)	0x00000028	40
(ImportCookie)	0x2ADB4463	2adb4463-bd41-11d0-b12e-00c04fc2f3ef
	0x11D0BD41	
	0xC0002EB1	
	0xEFF3C24F	
	0xCE5163B5	Global Tx Identifier: ce5163b5-61c6-4091-a1d1-e6b5ef55c26f
	0x409161C6	
	0xB5E6D1A1	
	0x6FC255EF	
	0x00000003	3
	0x00000000	0

When the XA Resource Manager Bridge Facet receives the **XATMUSER\_MTAG\_ENLIST** message from the XA Resource Manager Bridge, the XA Resource Manager Bridge Facet attempts to find **an XA Resource Manager object** in the **XA Resource Manager Table** that has its **Resource Manager Global Identifier** field set to the **guidRM** field of the message. In this example, assume such an object was found.

Next, the XA Resource Manager Bridge Facet attempts to find an XA Subordinate Enlistment object in the XA Subordinate Enlistment Table referenced by the found XA Resource Manager object that has an XID field that contains an object that has a Data Field that contains an XA Global Transaction identifier that is set to the XA Global Transaction Identifier portion of the Data field of the XA\_XID structure contained in the Xid field of the message. In this example, assume such an object was NOT found.

Next, the XA Resource Manager Bridge Facet attempts to create an **XA Subordinate Enlistment object** as outlined in section 3.4.1 and import a transaction as specified in [MS-DTCO] section 3.3.4.6

using the **ImportCookie** value of the received message. Assume the transaction was imported successfully. The XA Resource Manager Bridge Facet signals the <u>Create Subordinate Enlistment Success</u> event (section 3.4.7.5) providing the created **XA Subordinate Enlistment object**.

The Create Subordinate Enlistment Success event sends an **XATMUSER MTAG ENLISTMENTOK** message to the XA Resource Manager Bridge.

Field	Value	Value description
MsgTag	0x00000FFF	MTAG_USER_MESSAGE
fIsMaster	0x00000000	0
dwConnectionId	0x00000003	3
dwUserMsgType	0x40000002	XATMUSER_MTAG_ENLISTMENTOK
dwcbVarLenData	0x00000000	0

When the XA Resource Manager Bridge receives the **XATMUSER\_MTAG\_ENLISTMENTOK** message, it returns success to the Enlist Two-Pipe XA Resource Manager event.

#### 4.2.2 One-Pipe Model

The scenarios in the following subsections show the interactions that take place when a One-Pipe XA Resource Manager is registered (section 3.5.4.4) with a Transaction Manager.

#### 4.2.2.1 Registering a One-Pipe XA Resource Manager

This scenario is initiated when the higher-level logic signals the <u>Register One-Pipe XA Resource</u> <u>Manager</u> event on **XA Resource Manager Bridge**, providing a **Data Store Name**, a **DLL Name**, and a **Resource Manager Cookie**.

The XA Resource Manager Bridge initiates a connection with the **XA Resource Manager Bridge Facet** using CONNTYPE XATM OPENONEPIPE.

Field	Value	Value description
MsgTag	0x00000005	MTAG_CONNECTION_REQ
fIsMaster	0x0000001	1
dwConnectionId	0x00000002	2
dwUserMsgType	0x00001003	CONNTYPE_XATM_OPENONEPIPE
dwcbVarLenData	0x00000000	0
dwReserved1	0xCD64CD64	dwReserved1: 0xcd64cd64

The XA Resource Manager Bridge then sends an **XATMUSER MTAG RMOPEN** user message specifying the **Data Store Name** and **DLL Name**.

Field	Value	Value description
MsgTag	0x00000FFF	MTAG_USER_MESSAGE
fIsMaster	0x0000001	1

Field	Value	Value description
dwConnectionId	0x00000002	2
dwUserMsgType	0x20000001	XATMUSER_MTAG_RMOPEN
dwcbVarLenData	0x00000024	36
dwReserved1	0xCD64CD64	dwReserved1: 0xcd64cd64
lenDSN	0x0000010	16
lenXaDII	0x00000008	8
Recover	0x00000000	The transaction manager does not perform recovery.
DSN	0x656D614E	"Data Source Name"
	0x20656372	
	0x756F5320	
	0x61746144	
XaDIIFileName	0x6C6C642E	"AnXa.dll"
	0x61586E41	

When the XA Resource Manager Bridge Facet receives the **XATMUSER\_MTAG\_RMOPEN** message from the XA Resource Manager Bridge, the XA Resource Manager Bridge Facet calls **xa\_open** function on the **XA Switch** of the **XA Resource Manager object** providing the following arguments: the **DSN** field of the message, a randomly generated integer, and TMNOFLAGS. Assuming that the outcome of the **xa\_open** function call is XA\_OK, the XA Resource Manager Bridge Facet calls **xa\_close** function on the **XA Switch** using the same arguments used for the **xa\_open** function call. Assuming that the outcome of the **xa\_close** function call is XA\_OK, the XA Resource Manager Bridge Facet creates a new **XA Resource Manager object** as outlined in section 3.4.5.2.1 and writes the new XA Resource Manager to the **XA Resource Manager Durable Log**.

The XA Resource Manager Bridge Facet then sends an XATMUSER MTAG RMOPENOK message to the XA Resource Manager Bridge specifying the XA Resource Manager Identifier field (localRmId:3) and the Resource Manager Global Identifier (guidRm: e3e6e8e7-f33c-40d7-81bf-fc23bb4e7fc4) field of the XA Resource Manager object.

Field	Value	Value description
MsgTag	0x00000FFF	MTAG_USER_MESSAGE
fIsMaster	0x00000000	0
dwConnectionId	0x00000002	2
dwUserMsgType	0x20000002	XATMUSER_MTAG_RMOPENOK
dwcbVarLenData	0x00000014	20
dwReserved1	0xCD64CD64	dwReserved1: 0xcd64cd64
localRmId	0x00000003	3
guidRm	0xE3E6E8E7	e3e6e8e7-f33c-40d7-81bf-fc23bb4e7fc4
	0x40D7F33C	

Field	Value	Value description
	0x23FCBF81	
	0xC47F4EBB	

When the XA Resource Manager Bridge receives the **XATMUSER\_MTAG\_RMOPENOK** message, it sets the **Resource Manager Global Identifier** field of the **XA Resource Manager Proxy object** referenced by receiving the **Connection** to the **guidRm** field of the message. Next, the XA Resource Manager Bridge attempts to create a new **Resource Manager object** as defined in [MS-DTCO] section 3.5 using a newly created **GUID** as the session identifier. Finally, the XA Resource Manager Bridge returns success to the Register One-Pipe XA Resource Manager event.

#### 4.2.2.2 Unregistering a One-Pipe XA Resource Manager

This scenario is initiated when the higher-level logic signals the <u>Unregister One-Pipe XA Resource Manager</u> event on **XA Resource Manager Bridge** providing a **Resource Manager Cookie** and a **RecoveryNotNecessary** flag. Assuming the **RecoveryNotNecessary** flag is set to TRUE, the XA Resource Manager Bridge then sends an <u>XATMUSER MTAG RMCLOSE</u> user message with the **ShutDownAbrupt** field set to 0.

Field	Value	Value description
MsgTag	0x00000FFF	MTAG_USER_MESSAGE
fIsMaster	0x0000001	1
dwConnectionId	0x00000002	2
dwUserMsgType	0x10000001	XATMUSER_MTAG_RMCLOSE
dwcbVarLenData	0x00000008	8
dwReserved1	0xCD64CD64	dwReserved1: 0xcd64cd64
ShutdownAbrupt	0x00000000	The shutdown is not abrupt.
Reserved	0x0000001	Implementation-specific and to be ignored.

When the XA Resource Manager Bridge Facet receives the XATMUSER\_MTAG\_RMCLOSE message from the XA Resource Manager Bridge, the XA Resource Manager Bridge Facet attempts to remove the XA Resource Manager object referenced by the XA Resource Manager CMP Connection from the XA Resource Manager Durable Log. Assuming the removal is successful, the XA Resource Manager Bridge Facet sends an XATMUSER MTAG RMCLOSEOK message.

Field	Value	Value description
MsgTag	0x00000FFF	MTAG_USER_MESSAGE
fIsMaster	0x00000000	0
dwConnectionId	0x00000002	2
dwUserMsgType	0x10000002	XATMUSER_MTAG_RMCLOSEOK
dwcbVarLenData	0x00000000	0

When the XA Resource Manager Bridge receives the **XATMUSER\_MTAG\_RMCLOSEOK** message, it signals the <u>Disconnect Connection</u> event using the receiving **Connection** as the argument. Then the XA Resource Manager Bridge returns success to the Unregister One-Pipe XA Resource Manager event.

# **5** Security

### **5.1 Security Considerations for Implementers**

The transaction processing protocol that is defined by this specification is intended for use in an environment where all participants are trusted to collaborate in driving transactions toward a final outcome.

Misuse of this transaction processing protocol can enable participants to perform simple denial of service attacks on their transaction managers. Because transaction managers generally communicate with multiple participants simultaneously, this condition represents a denial of service to other participants.

Consequently, implementers are strongly encouraged to take the following steps to ensure that transaction processing occurs in a secure environment:

- Each participant follows the security level usage outlined in [MS-DTCO] (section 2.1.2.1).
- No transaction remains In Doubt for a longer period of time than the application's higher-layer business logic accepts.

### **5.2 Index of Security Parameters**

None.

# 6 Appendix A: Product Behavior

The information in this specification is applicable to the following Microsoft products or supplemental software. References to product versions include updates to those products.

- Windows NT operating system
- Windows 2000 operating system
- Windows XP operating system
- Windows Server 2003 operating system
- Windows Vista operating system
- Windows Server 2008 operating system
- Windows 7 operating system
- Windows Server 2008 R2 operating system
- Windows 8 operating system
- Windows Server 2012 operating system
- Windows 8.1 operating system
- Windows Server 2012 R2 operating system
- Windows 10 operating system
- Windows Server 2016 operating system
- Windows Server operating system
- Windows Server 2019 operating system

Exceptions, if any, are noted in this section. If an update version, service pack or Knowledge Base (KB) number appears with a product name, the behavior changed in that update. The new behavior also applies to subsequent updates unless otherwise specified. If a product edition appears with the product version, behavior is different in that product edition.

Unless otherwise specified, any statement of optional behavior in this specification that is prescribed using the terms "SHOULD" or "SHOULD NOT" implies product behavior in accordance with the SHOULD or SHOULD NOT prescription. Unless otherwise specified, the term "MAY" implies that the product does not follow the prescription.

<1> Section 2.2.3.2.5: On Windows Server 2003, Windows Vista, Windows Server 2008, Windows 7, Windows Server 2008 R2, Windows 8, Windows Server 2012, Windows 8.1, and Windows Server 2012 R2, the lenDSN field is less than 256.

<2> Section 2.2.4.1: The CONNTYPE XAUSER XACT MIGRATE and CONNTYPE XAUSER XACT MIGRATE2 are not supported by Windows NT 4.0 operating system Option Pack for Windows NT Server or Windows XP. The CONNTYPE\_XAUSER\_XACT\_MIGRATE2 connection type is not supported by Windows 2000, Windows Server 2003, or Windows Vista. CONNTYPE\_XAUSER\_XACT\_MIGRATE connection type is used instead. The CONNTYPE XAUSER XACT BRANCH START and CONNTYPE XAUSER XACT BRANCH OPEN connection types are not supported by Windows NT 4.0 Option Pack, Windows 2000, Windows XP, Windows Server 2003, or Windows Vista.

```
<3> Section 2.2.4.2.4: When processing an XAUSER CONTROL MTAG RECOVER message, in Windows NT 4.0 Option Pack, Windows 2000, or Windows XP the value of totalUOWsRequested is not verified to be valid and when processing an Xa_recover event the count is not minimized by an implementation-specific value. On Windows Server 2003 the value for totalUOWsRequested is only verified not to be 0 and the value used is set to the minimum value between the provided value and 10000. When sending the message, Windows limits the value of the totalUOWsRequested field and the Open Count field of the XA Superior Proxy object to a maximum of 5.
```

<4> Section 2.2.4.2.6: When processing an XAUSER\_CONTROL\_MTAG\_RECOVER\_REPLY message (section 2.2.4.2.6) on Windows NT 4.0 Option Pack, Windows 2000, Windows XP, and Windows Server 2003, the ultotalUOWs field is not validated to be less than the number of requested XIDs (totalUOWsRequested).

<5> Section 2.2.4.3.1: Setting the **Timeout** of a **transaction** created by an **xa\_start** call is not supported on Windows NT 4.0 Option Pack, Windows 2000, Windows XP, and Windows Server 2003. The default value of 0x00000000 is used.

<a href="color: blue;"><6> Section 3.2.5.1.2</a>: When processing an **XAUSER\_CONTROL\_MTAG\_RECOVER** message, the value of **totalUOWsRequested** is not verified to be valid on Windows NT 4.0 Option Pack, Windows 2000, or Windows XP. On Windows Server 2003, it is only verified not to be 0.

<7> Section 3.2.5.1.2: When processing an XAUSER\_CONTROL\_MTAG\_RECOVER message, the value that Windows uses as a maximum for totalUOWsRequested is 10000.

<8> Section 3.2.5.1.2: When processing a XAUSER\_CONTROL\_MTAG\_RECOVER message, the value that Windows uses as a maximum for totalUOWsRequested is 10000.

<9> Section 3.2.5.1.2: When iterating over available XA Superior Enlistment Objects during processing of an XAUSER\_CONTROL\_MTAG\_RECOVER message (section 2.2.4.2.4) on Windows NT 4.0 Option Pack, no check is performed, and the actions are taken for all XA Superior Enlistment Objects. Under the same conditions, only XA Superior Enlistment Objects in the Preparing State are returned.

```
<10> Section 3.2.5.2.2: A Connection Disconnected event (section 3.2.5.2.2) on a
CONNTYPE_XAUSER_XACT_START (section 2.2.4.3),
CONNTYPE_XAUSER_XACT_OPEN (section 2.2.4.5),
CONNTYPE_XAUSER_XACT_BRANCH_START (section 2.2.4.4), or
CONNTYPE_XAUSER_XACT_BRANCH_OPEN (section 2.2.4.6) connection type is not processed on
Windows NT 4.0 Option Pack, Windows 2000, Windows XP, or Windows Server 2003.
<11> Section 3.2.5.3.5: A Connection Disconnected event (section 3.2.5.3.5) on a
CONNTYPE_XAUSER_XACT_START (section 2.2.4.3),
CONNTYPE XAUSER XACT OPEN (section 2.2.4.5),
CONNTYPE XAUSER XACT BRANCH START (section 2.2.4.4), or
CONNTYPE XAUSER XACT BRANCH OPEN (section 2.2.4.6) connection type is not processed on
Windows NT 4.0 Option Pack, Windows 2000, Windows XP, or Windows Server 2003.
<12> Section 3.2.5.5.2: A Connection Disconnected event (section 3.2.5.5.2) on a
CONNTYPE XAUSER XACT START (section 2.2.4.3),
CONNTYPE XAUSER_XACT_OPEN (section 2.2.4.5),
CONNTYPE_XAUSER_XACT_BRANCH_START (section 2.2.4.4), or
CONNTYPE XAUSER XACT BRANCH OPEN (section 2.2.4.6) connection type is not processed on
Windows NT 4.0 Option Pack, Windows 2000, Windows XP, or Windows Server 2003.
<13> Section 3.2.5.6.5: A Connection Disconnected event (section 3.2.5.6.5) on a
CONNTYPE XAUSER XACT START (section 2.2.4.3),
CONNTYPE XAUSER XACT OPEN (section 2.2.4.5),
CONNTYPE_XAUSER_XACT_BRANCH_START (section 2.2.4.4), or
CONNTYPE_XAUSER_XACT_BRANCH_OPEN (section 2.2.4.6) connection type is not processed on
Windows NT 4.0 Option Pack, Windows 2000, Windows XP, or Windows Server 2003.
```

- <14> Section 3.3.3: The **XATransactions** registry key, defined in [MS-CMOM] section 3.3.1.2.1, is not supported on Windows NT 4.0 Option Pack, Windows 2000, and Windows XP.
- <15> Section 3.3.4.3: Disabling **Require Thread Affinity** is not supported on Windows NT 4.0 Option Pack and Windows XP, and thus **Require Thread Affinity** is always set to TRUE.
- <16> Section 3.3.4.5: CONNTYPE\_XAUSER\_XACT\_MIGRATE2 connection type is not supported by Windows 2000, Windows Server 2003 or, Windows Vista. CONNTYPE\_XAUSER\_XACT\_MIGRATE connection type is used instead. CONNTYPE\_XAUSER\_XACT\_MIGRATE2 and CONNTYPE\_XAUSER\_XACT\_MIGRATE are not supported by Windows NT 4.0 Option Pack or Windows XP.
- <17> Section 3.3.4.5: The CONNTYPE\_XAUSER\_XACT\_MIGRATE2 connection type (section 2.2.4.8) is not supported by Windows 2000, Windows Server 2003, or Windows Vista; the CONNTYPE\_XAUSER\_XACT\_MIGRATE connection type (section 2.2.4.7) is used instead. The CONNTYPE\_XAUSER\_XACT\_MIGRATE2 and CONNTYPE\_XAUSER\_XACT\_MIGRATE connection types are not supported by the Windows NT 4.0 Option Pack or Windows XP; a result of XA\_RMFAIL is returned when attempting to connect.
- <18> Section 3.3.4.7: Setting the Timeout of a transaction created by an xa\_open call is not supported on Windows NT 4.0 Option Pack, Windows 2000, Windows XP, and Windows Server 2003. The default value of INFINITE is used.
- <19> Section 3.3.4.7: CONNTYPE\_XAUSER\_XACT\_BRANCH\_START and CONNTYPE\_XAUSER\_XACT\_BRANCH\_OPEN connection types are not supported by Windows NT 4.0 Option Pack, Windows 2000, Windows XP, Windows Server 2003, or Windows Vista. However, Windows Server 2003 operating system with Service Pack 2 (SP2) will support these connection types if updated using the hotfix located in [KB938653] the List of MS DTC bugs that are fixed in Windows Server 2003 Post-Service Pack 2 MS DTC Hotfix Rollup Package 13 version 2.
- <20> Section 3.3.4.8: Disabling **Require Thread Affinity** is not supported on Windows NT 4.0 Option Pack and Windows XP, and thus **Require Thread Affinity** is always set to TRUE.
- <21> Section 3.3.4.9: On Windows NT 4.0 Option Pack, Windows 2000, and Windows XP, the Recovery Complete field is not supported.
- <22> Section 3.3.4.9: On Windows NT 4.0 Option Pack, Windows 2000, and Windows XP, the Recovery Complete field is not supported.
- <23> Section 3.3.4.9: On Windows NT 4.0 Option Pack, Windows 2000, and Windows XP, the Recovery Complete field is not supported.
- <24> Section 3.3.4.9: On Windows Server 2003, Windows Vista, Windows Server 2008, Windows 7, Windows Server 2008 R2 operating system, Windows 8, Windows Server 2012, Windows 8.1, and Windows Server 2012 R2, the XARECOVER\_END\_SCAN flag is not set.
- <25> Section 3.3.4.9: The Flags argument provided for the xa\_recover event is not validated on Windows NT 4.0 Option Pack, Windows 2000, and Windows XP; therefore, in these releases, XAER\_INVAL is not returned if TMSTARTSCAN is not set, AND TMENDSCAN is not set, but the provided Flags argument is not TMNOFLAGS.
- <a href="\scriptor" < 26> Section 3.3.4.9"> Section 3.3.4.9</a>: The value provided to the **Recovery Request Number** field will not be minimized between the provided Count value and an implementation-specific value when processing an xa\_recover event on Windows NT 4.0 Option Pack, Windows 2000, and Windows XP.
- <27> Section 3.3.4.9: The value provided to the **Recovery Request Number** field will not be minimized between the provided Count value and an implementation-specific value when processing an xa recover event on Windows NT 4.0 Option Pack, Windows 2000, and Windows XP.

- <28> Section 3.3.4.10: Disabling Require Thread Affinity is not supported on Windows NT 4.0 Option Pack and Windows XP, and thus Require Thread Affinity is always set to TRUE.
- <29> Section 3.3.4.11: The CONNTYPE\_XAUSER\_XACT\_MIGRATE2 connection type is not supported by Windows 2000, Windows Server 2003, or Windows Vista. The CONNTYPE\_XAUSER\_XACT\_MIGRATE connection type is used instead. The CONNTYPE\_XAUSER\_XACT\_MIGRATE2 and CONNTYPE\_XAUSER\_XACT\_MIGRATE connection types are not supported by the Windows NT 4.0 Option Pack or Windows XP.
- <30> Section 3.3.4.11: Calling Xa\_start with TMJOIN will not resume a Suspended transaction on Windows NT 4.0 Option Pack and Windows XP.
- <31> Section 3.3.4.11: Disabling Require Thread Affinity is not supported on Windows NT 4.0 Option Pack or Windows XP, and thus Require Thread Affinity is always set to TRUE.
- <32> Section 3.3.4.11: The CONNTYPE\_XAUSER\_XACT\_MIGRATE2 connection type is not supported by Windows 2000, Windows Server 2003, or Windows Vista. The CONNTYPE\_XAUSER\_XACT\_MIGRATE connection type is used instead. The CONNTYPE\_XAUSER\_XACT\_MIGRATE2 and CONNTYPE\_XAUSER\_XACT\_MIGRATE connection types are not supported by the Windows NT 4.0 Option Pack or Windows XP.
- <33> Section 3.3.4.11: Disabling Require Thread Affinity is not supported on Windows NT 4.0 Option Pack or Windows XP, and thus Require Thread Affinity is always set to TRUE.
- <34> Section 3.3.5.1.4: On Windows NT 4.0 Option Pack and Windows 2000 if the connection is disconnected while waiting for an Abort or a Commit response, a result of XA\_RBCOMMFAIL is returned.
- <35> Section 3.3.5.1.4: When sending an XAUSER\_CONTROL\_MTAG\_RECOVER message (section 2.2.4.2.4), Windows limits the values of the totalUOWsRequested field and the Open Count field of the XA Superior Proxy object to a maximum of 5.
- <36> Section 3.3.5.3.7: Losing connection when waiting for an Abort or Commit response will result in a result of XA RBCOMMFAIL being returned on Windows NT 4.0 Option Pack and Windows 2000.
- <37> Section 3.3.5.3.7: Losing connection when waiting for an Abort or Commit response will result in a result of XA RBCOMMFAIL being returned on Windows NT 4.0 Option Pack and Windows 2000.
- <38> Section 3.3.5.6.8: Losing connection when waiting for an Abort or Commit response will cause a result of XA RBCOMMFAIL being returned on Windows NT 4.0 Option Pack and Windows 2000.
- <39> Section 3.3.5.6.8: Losing connection when waiting for an Abort or Commit response will cause a result of XA RBCOMMFAIL being returned on Windows NT 4.0 Option Pack and Windows 2000.
- <40> Section 3.3.5.7.6: The CONNTYPE\_XAUSER\_XACT\_MIGRATE2 connection type is not supported by Windows 2000, Windows Server 2003, or Windows Vista. If the Transaction Manager does not support this connection type and a MTAG\_CONNECTION\_REQ\_DENIED is returned, the connection type will be converted to CONNTYPE\_XAUSER\_XACT\_MIGRATE and processing continues.
- <41> Section 3.4.3.1: In applicable Windows releases, except Windows NT, the XaTmMinWarmRecoveryInterval is initialized to 15 seconds and is configurable to a positive number of seconds.
- <a>42> Section 3.4.3.1</a>: In applicable Windows releases, except Windows NT, the XaTmMaxWarmRecoveryInterval is initialized to 600 seconds and is configurable to a positive number of seconds.
- <43> Section 3.4.4.1: The Recovery Interval of all XA resource managers is set to 60 seconds on Windows NT 4.0 Option Pack.

- <44> Section 3.4.5.1.1: On Windows Server 2003, Windows Vista, Windows Server 2008, Windows 7, Windows Server 2008 R2, Windows 8, Windows Server 2012, Windows 8.1, and Windows Server 2012 R2, the lenDSN field in an XATMUSER\_MTAG\_RMOPEN message (section 2.2.3.2.5) is less than 256. On Windows 10 and Windows Server 2016, the lenDSN field in an XATMUSER\_MTAG\_RMOPEN message is less than 3072.
- <45> Section 3.4.5.1.1: On Windows Server 2003, Windows Vista, Windows Server 2008, Windows 7, Windows Server 2008 R2, Windows 8, Windows Server 2012, Windows 8.1, Windows Server 2012 R2, Windows 10, and Windows Server 2016, the lenXaDII field in an XATMUSER\_MTAG\_RMOPEN message (section 2.2.3.2.5) is less than 256.
- <46> Section 3.4.5.1.1: The Recovery Interval of all XA resource managers is set to 60 seconds on Windows NT 4.0 Option Pack.
- <47> Section 3.4.5.1.1: When an error condition other than those specified occurs during the processing of an XATMUSER\_MTAG\_RMOPEN message (section 2.2.3.2.5), a message with an invalid MTAG is sent back on Windows NT 4.0 Option Pack.
- <48> Section 3.4.5.1.1: On Windows NT, Windows 2000, and Windows XP, the message is ignored, and the connection state remains at Processing Open Request.
- On Windows Server 2003, Windows Vista, Windows Server 2008, Windows 7, Windows Server 2008 R2, Windows 8, Windows Server 2012, Windows 8.1, and Windows Server 2012 R2, if the value of the **lenDSN** field or the **lenXaDII** field in an **XATMUSER\_MTAG\_RMOPEN** message (section 2.2.3.2.5) is greater than or equal to 256, an **XATMUSER\_MTAG\_E\_RMOPENFAILED** response message (section 2.2.3.2.3) is sent, and the connection state is set to Ended.
- On Windows 10 and Windows Server 2016, if the value of the **lenDSN** field in an **XATMUSER\_MTAG\_RMOPEN** message is greater than or equal to 3072 or the **lenXaDII** field in an **XATMUSER\_MTAG\_RMOPEN** message is greater than or equal to 256, an **XATMUSER\_MTAG\_E\_RMOPENFAILED** response message is sent, and the connection state is set to Ended.
- <49> Section 3.4.5.2.1: In Windows Server 2003, Windows Vista, Windows Server 2008, Windows 7, Windows Server 2008 R2, Windows 8, Windows Server 2012, Windows 8.1, and Windows Server 2012 R2, the lenDSN field in an XATMUSER\_MTAG\_RMOPEN message (section 2.2.3.2.5) is less than 256. In Windows 10, and Windows Server 2016, the lenDSN field in an XATMUSER\_MTAG\_RMOPEN message is less than 3072.
- <50> Section 3.4.5.2.1: In applicable Windows releases, except Windows NT and Windows 2000, the lenXaDII field in an XATMUSER\_MTAG\_RMOPEN message (section 2.2.3.2.5) is less than 256.
- <51> Section 3.4.5.2.1: The Recovery Interval of all XA resource managers is set to 60 seconds on Windows NT 4.0 Option Pack.
- $\leq$ 52> Section 3.4.7.6: The Recovery Interval of an XA resource manager is not increased after signaling the Recovery Interval Timer (section 3.4.2.1) on Windows NT 4.0 Option Pack.
- <53> Section 3.4.7.6: The Recovery Interval of an XA resource manager is not increased after signaling the Recovery Interval Timer (section 3.4.2.1) on Windows NT 4.0 Option Pack.
- <54> Section 3.5.4.3: On Windows NT 4.0 Option Pack, the value of **tmprotUsed** field of an **STxInfo** is set to 2.

# 7 Change Tracking

This section identifies changes that were made to this document since the last release. Changes are classified as Major, Minor, or None.

The revision class **Major** means that the technical content in the document was significantly revised. Major changes affect protocol interoperability or implementation. Examples of major changes are:

- A document revision that incorporates changes to interoperability requirements.
- A document revision that captures changes to protocol functionality.

The revision class **Minor** means that the meaning of the technical content was clarified. Minor changes do not affect protocol interoperability or implementation. Examples of minor changes are updates to clarify ambiguity at the sentence, paragraph, or table level.

The revision class **None** means that no new technical changes were introduced. Minor editorial and formatting changes may have been made, but the relevant technical content is identical to the last released version.

The changes made to this document are listed in the following table. For more information, please contact <a href="mailto:dochelp@microsoft.com">dochelp@microsoft.com</a>.

Section	Description	Revision class
6 Appendix A: Product Behavior	Added Windows Server 2019 to the list of applicable products.	Major

# 8 Index

A	initiator states - XA Superior Transaction Manager
	122
Abstract data model	CONNTYPE_XAUSER_XACT_MIGRATE2 acceptor states - XA Subordinate Transaction
XA Resource Manager Bridge (section 3.1.1 69,	Manager Facet 82
section 3.5.1 196) XA Resource Manager Bridge Facet (section 3.1.1	connection type 68
69, <u>section 3.4.1</u> 168)	initiator states - XA Superior Transaction Manager
XA Subordinate Transaction Manager Facet	127
( <u>section 3.1.1</u> 69, <u>section 3.2.1</u> 70)	CONNTYPE_XAUSER_XACT_OPEN
XA Superior Transaction Manager (section 3.1.1	acceptor states - XA Subordinate Transaction
69, <u>section 3.3.1</u> 113)	Manager Facet 77
Applicability 36	connection type 59
	<u>initiator states - XA Superior Transaction Manager</u>
В	119
	CONNTYPE_XAUSER_XACT_START
<u> Bridge role - XA Resource Manager</u> 34	acceptor states - XA Subordinate Transaction
	Manager Facet 75
C	connection type 56
	initiator states - XA Superior Transaction Manager 117
Capability negotiation 36	117
Change tracking 246	D
Connection Disconnected event 70	
CONNTYPE enumeration 40	Data model - abstract
CONNTYPE_XATM_ENLIST acceptor states - XA Resource Manager Bridge	XA Resource Manager Bridge ( <u>section 3.1.1</u> 69,
Facet 173	section 3.5.1 196)
connection type 47	XA Resource Manager Bridge Facet (section 3.1.1
initiator states - XA Resource Manager Bridge 201	69, <u>section 3.4.1</u> 168)
CONNTYPE_XATM_OPEN	XA Subordinate Transaction Manager Facet
acceptor states - XA Resource Manager Bridge	( <u>section 3.1.1</u> 69, <u>section 3.2.1</u> 70)
Facet 170	XA Superior Transaction Manager (section 3.1.1
connection type 41	69, <u>section 3.3.1</u> 113)
initiator states - XA Resource Manager Bridge 197	<u>Disconnect Connection event</u> 70
CONNTYPE_XATM_OPENONEPIPE	_
<u>acceptor states - XA Resource Manager Bridge</u>	E
Facet 171	Examples - overview 214
connection type 44	<u>Lxamples - overview</u> 214
<u>initiator states - XA Resource Manager Bridge</u> 198 CONNTYPE_XAUSER_CONTROL	F
acceptor states - XA Subordinate Transaction	•
Manager Facet 73	Fields - vendor-extensible 36
connection type 52	Treitas Vertaer excensione
initiator states - XA Superior Transaction Manager	G
115	
CONNTYPE_XAUSER_XACT_BRANCH_OPEN	Glossary 12
acceptor states - XA Subordinate Transaction	
Manager Facet 81	Н
connection type 64	
<u>initiator states - XA Superior Transaction Manager</u>	Higher-layer triggered events
125 CONNTYPE_XAUSER_XACT_BRANCH_START	XA Resource Manager Bridge
acceptor states - XA Subordinate Transaction	Create XID 208
Manager Facet 79	Enlist One-Pipe XA Resource Manager 207
connection type 59	Enlist Two-Pipe XA Resource Manager 204 overview 203
initiator states - XA Superior Transaction Manager	Register One-Pipe XA Resource Manager 205
123	Register Two-Pipe XA Resource Manager 203
CONNTYPE_XAUSER_XACT_MIGRATE	Unregister One-Pipe XA Resource Manager 206
acceptor states - XA Subordinate Transaction	Unregister Two-Pipe XA Resource Manager 204
Manager Facet 78	XA Resource Manager Bridge Facet
connection type 64	overview 176
	Recovery Event 176

XA Subordinate Transaction Manager Facet	CONNTYPE XATM OPENONEPIPE acceptor 181
( <u>section 3.1.5</u> 70, <u>section 3.2.4</u> 85)	overview 70
XA Superior Transaction Manager	XA Subordinate Transaction Manager Facet
XA Lookup 130	CONNTYPE XAUSER CONTROL acceptor 85
Xa close 130	CONNTYPE XAUSER XACT BRANCH OPEN
Xa commit 131	acceptor 100
Xa complete 134 Xa end 134	CONNTYPE XAUSER XACT BRANCH START acceptor 96
Xa forget 136	CONNTYPE XAUSER XACT MIGRATE acceptor
Xa open 136	94
Xa prepare 138	CONNTYPE XAUSER XACT MIGRATE2 acceptor
Xa recover 140	106
Xa rollback 142	CONNTYPE XAUSER XACT OPEN acceptor 91
Xa start 144	CONNTYPE XAUSER XACT START acceptor 88
	XA Superior Transaction Manager
I	CONNTYPE XAUSER CONTROL initiator 150
	CONNTYPE XAUSER XACT START initiator 153
Implementer - security considerations 240	overview 70
Index of security parameters 240	MESSAGE PACKET packet 37
<u>Informative references</u> 16	Messages
Initialization	overview 37
XA Resource Manager Bridge ( <u>section 3.1.3</u> 70,	transport 37
<u>section 3.5.3</u> 202)	
XA Resource Manager Bridge Facet (section 3.1.3	N
70, <u>section 3.4.3</u> 175, <u>section 3.4.3.1</u> 176)	Name at the materials of E
XA Subordinate Transaction Manager Facet	Normative references 15
(section 3.1.3 70, section 3.2.3 84)	•
XA Superior Transaction Manager ( <u>section 3.1.3</u> 70, <u>section 3.3.3</u> 129)	0
Introduction 12	Overview (synopsis) 16
introduction 12	roles
L	overview 34
	Transaction Manager 35
Local events	XA Resource Manager Bridge 34
XA Resource Manager Bridge ( <u>section 3.1.8</u> 70,	XA Superior Transaction Manager 34
section 3.5.7 213)	scenarios
XA Resource Manager Bridge Facet	OleTx Resource Managers enlisting with XA
Begin Commit 186	Transaction Managers 17
Begin Phase One 187	XA Resource Managers enlisting with Transaction
Begin Rollback 189	Managers 22
Create Subordinate Enlistment Failure 190	
Create Subordinate Enlistment Success 191	P
Recover XA Resource Manager 191 XA Subordinate Transaction Manager Facet	D
Commit Complete 108	Parameters - security index 240
<u>Create Superior Enlistment Failure</u> 109	Preconditions 35
Create Superior Enlistment Success 108	Prerequisites 35 Product behavior 241
Phase One Complete 111	Protocol Details
Phase Zero Complete 110	overview 69
Recover In Doubt Transaction 112	<u></u>
Rollback Complete 112	R
<u>Unilaterally Aborted</u> 112	
XA Superior Transaction Manager (section 3.1.8	References 15
70, <u>section 3.3.7</u> 167)	informative 16
	normative 15
M	Relationship to other protocols 35
	Resource Manager
Message processing	OleTx - enlisting with XA Transaction Managers
XA Resource Manager Bridge	overview 17
CONNTYPE VATM OPEN initiator 212	transaction enlistment and completion 18
CONNTYPE XATM OPEN ONED DE initiator 210	transaction recovery 20
CONNTYPE XATM OPENONEPIPE initiator 210 XA Resource Manager Bridge Facet	XA
CONNTYPE XATM ENLIST acceptor 184	Bridge Facet 35
CONNTYPE XATM CHEIST acceptor 164  CONNTYPE XATM OPEN acceptor 177	Bridge role 34  XA - enlisting with Transaction Managers
COMMENTE ACCEPTOR 177	AA - CHIISHIY WILL HALISACHUL MAIIAYELS

one-pipe model 30	CONNTYPE XAUSER XACT MIGRATE2 acceptor
overview 22	106
transaction recovery 25	CONNTYPE XAUSER XACT OPEN acceptor 91
two-pipe model 26	CONNTYPE XAUSER XACT START acceptor 88
XA - registration and unregistration	XA Superior Transaction Manager
one-pipe model 30	<b>CONNTYPE XAUSER CONTROL initiator</b> 150
two-pipe model 26	CONNTYPE XAUSER XACT START initiator 153
Roles	overview 70
overview 34	Standards assignments 36
Transaction Manager	Superior Transaction Manager role - XA Transaction
overview 35	Manager 34
XA Resource Manager Bridge Facet 35	<u>Planager</u> 54
	_
XA Subordinate Transaction Manager Facet 35	Т
XA Resource Manager Bridge 34	
XA Superior Transaction Manager 34	Timer events
	XA Resource Manager Bridge ( <u>section 3.1.7</u> 70,
S	section 3.5.6 213)
	XA Resource Manager Bridge Facet
Scenarios	overview 70
OleTx Resource Managers enlisting with XA	Recovery Interval Timer 186
Transaction Managers	XA Subordinate Transaction Manager Facet
overview 17	( <u>section 3.1.7</u> 70, <u>section 3.2.6</u> 108)
transaction enlistment and completion 18	XA Superior Transaction Manager (section 3.1.7
transaction recovery 20	70, <u>section 3.3.6</u> 167)
XA Resource Managers enlisting with Transaction	Timers
Managers	XA Resource Manager Bridge ( <u>section 3.1.2</u> 69,
one-pipe model 30	section 3.5.2 202)
overview 22	XA Resource Manager Bridge Facet
transaction recovery 25	overview ( <u>section 3.1.2</u> 69, <u>section 3.4.2</u> 175)
two-pipe model 26	Recovery Interval Timer 175
XA Superior	XA Subordinate Transaction Manager Facet
committing a transaction with an XA Subordinate	( <u>section 3.1.2</u> 69, <u>section 3.2.2</u> 84)
<u>Transaction Manager Facet</u> 222	XA Superior Transaction Manager (section 3.1.2
obtaining a list of transactions to recover with an	69, <u>section 3.3.2</u> 129)
XA Subordinate Transaction Manager Facet 225	<u>Tracking changes</u> 246
opening a connection with an XA Subordinate	Transaction
<u>Transaction Manager Facet</u> 214	enlistment and completion
overview 214	OleTx Resource Managers enlisting with XA
preparing a transaction with an XA Subordinate	<u>Transaction Managers</u> 18
Transaction Manager Facet 219	XA Resource Managers enlisting with Transaction
Recovery 225	Managers (one-pipe model) 32
starting a transaction with an XA Subordinate	XA Resource Managers enlisting with Transaction
Transaction Manager Facet 215	Managers (two-pipe model) 28
Two-Phase Commit Protocol 218	recovery ( <u>section 1.3.1.1.2</u> 20, <u>section 1.3.1.2.1</u>
Security 210	25)
implementer considerations 240	Transaction Manager - XA
	<u> </u>
parameter index 240	OleTx Resource Managers enlisting with
Sequencing rules	overview 17
XA Resource Manager Bridge	transaction enlistment and completion 18
CONNTYPE XATM ENLIST initiator 212	transaction recovery 20
CONNTYPE XATM OPEN initiator 209	Superior Transaction Manager role 34
CONNTYPE XATM OPENONEPIPE initiator 210	Transaction Manager - XA Resource Managers
XA Resource Manager Bridge Facet	enlisting with
CONNTYPE XATM ENLIST acceptor 184	one-pipe model 30
CONNTYPE XATM OPEN acceptor 177	overview 22
CONNTYPE XATM OPENONEPIPE acceptor 181	transaction recovery 25
overview 70	two-pipe model 26
XA Subordinate Transaction Manager Facet	Transaction Manager role
CONNTYPE XAUSER CONTROL acceptor 85	overview 35
CONNTYPE XAUSER XACT BRANCH OPEN	XA Resource Manager Bridge Facet 35
acceptor 100	XA Subordinate Transaction Manager Facet 35
CONNTYPE XAUSER XACT BRANCH START	Transport 37
acceptor 96	Triggered events - higher-layer
CONNTYPE XAUSER XACT MIGRATE acceptor	XA Resource Manager Bridge
94	Create XID 208

Enlist One-Pipe XA Resource Manager 207	<b>CONNTYPE XATM ENLIST initiator</b> 212
Enlist Two-Pipe XA Resource Manager 204	<b>CONNTYPE XATM OPEN initiator</b> 209
overview 203	CONNTYPE XATM OPENONEPIPE initiator 210
Register One-Pipe XA Resource Manager 205	timer events ( <u>section 3.1.7</u> 70, <u>section 3.5.6</u> 213)
Register Two-Pipe XA Resource Manager 203	timers ( <u>section 3.1.2</u> 69, <u>section 3.5.2</u> 202)
Unregister One-Pipe XA Resource Manager 206	versioning ( <u>section 2.2.3.1</u> 40, <u>section 3.1.4</u> 70)
Unregister Two-Pipe XA Resource Manager 204	XA Resource Manager Bridge Facet
XA Resource Manager Bridge Facet	abstract data model (section 3.1.1 69, section
overview 176	3.4.1 168)
Recovery Event 176	CONNTYPE XATM ENLIST acceptor states 173
XA Subordinate Transaction Manager Facet	CONNTYPE XATM OPEN acceptor states 170
( <u>section 3.1.5</u> 70, <u>section 3.2.4</u> 85)	CONNTYPE XATM OPENONEPIPE acceptor states
XA Superior Transaction Manager	171
XA Lookup 130	higher-layer triggered events
Xa close 130	overview 176
Xa commit 131	Recovery Event 176
Xa complete 134	initialization ( <u>section 3.1.3</u> 70, <u>section 3.4.3</u> 175,
Xa end 134	<u>section 3.4.3.1</u> 176)
Xa forget 136	local events
Xa open 136	Begin Commit 186
Xa prepare 138	Begin Phase One 187
Xa recover 140	Begin Rollback 189
Xa rollback 142	Create Subordinate Enlistment Failure 190
Xa start 144	Create Subordinate Enlistment Success 191
	Recover XA Resource Manager 191
V	message processing
	CONNTYPE XATM ENLIST acceptor 184
Vendor-extensible fields 36	CONNTYPE XATM OPEN acceptor 177
Versioning 36	CONNTYPE XATM OPENONEPIPE acceptor 181
XA Resource Manager Bridge (section 2.2.3.1 40,	overview 70
section 3.1.4 70)	overview 69
XA Resource Manager Bridge Facet (section 2.2.3.1	sequencing rules
	CONNTYPE XATM ENLIST acceptor 184
40, <u>section 3.1.4</u> 70)	CONNTYPE XATM CHEIST acceptor 184  CONNTYPE XATM OPEN acceptor 177
XA Subordinate Transaction Manager Facet	CONNTYPE XATM OPENONEPIPE acceptor 181
( <u>section 2.2.4.1</u> 52, <u>section 3.1.4</u> 70, <u>section</u>	overview 70
<u>3.2.1.1</u> 73)	
XA Superior Transaction Manager (section 2.2.4.1	timer events
52, <u>section 3.1.4</u> 70, <u>section 3.3.1.1</u> 115)	overview 70
	Recovery Interval Timer 186
X	timers
	overview ( <u>section 3.1.2</u> 69, <u>section 3.4.2</u> 175)
XA Resource Manager Bridge	Recovery Interval Timer 175
abstract data model ( <u>section 3.1.1</u> 69, <u>section</u>	versioning ( <u>section 2.2.3.1</u> 40, <u>section 3.1.4</u> 70)
<u>3.5.1</u> 196)	XA Subordinate Transaction Manager Facet
CONNTYPE XATM ENLIST initiator states 201	abstract data model (section 3.1.1 69, section
CONNTYPE XATM OPEN initiator states 197	<u>3.2.1</u> 70)
CONNTYPE XATM OPENONEPIPE initiator states	CONNTYPE XAUSER CONTROL acceptor states 73
198	CONNTYPE XAUSER XACT BRANCH OPEN
higher-layer triggered events	acceptor states 81
Create XID 208	CONNTYPE XAUSER XACT BRANCH START
Enlist One-Pipe XA Resource Manager 207	acceptor states 79
Enlist Two-Pipe XA Resource Manager 204	CONNTYPE XAUSER XACT MIGRATE acceptor
overview 203	states 78
Register One-Pipe XA Resource Manager 205	CONNTYPE XAUSER XACT MIGRATE2 acceptor
Register Two-Pipe XA Resource Manager 203	states 82
Unregister One-Pipe XA Resource Manager 206	CONNTYPE XAUSER XACT OPEN acceptor states
Unregister Two-Pipe XA Resource Manager 204	77
initialization (section 3.1.3 70, section 3.5.3 202)	CONNTYPE XAUSER XACT START acceptor states
	75
local events (section 3.1.8 70, section 3.5.7 213)	higher-layer triggered events (section 3.1.5 70,
message processing	section 3.2.4 85)
CONNTYPE XATM OPEN initiator 212	initialization (section 3.1.3 70, section 3.2.3 84)
CONNTYPE XATM OPEN initiator 209	local events
CONNTYPE XATM OPENONEPIPE initiator 210	Commit Complete 108
overview 69	Create Superior Enlistment Failure 109
seauencina rules	<u>Create Superior Linistifient Failure</u> 109

Create Superior Enlistment Success 108	Xa start 144
Phase One Complete 111	initialization (section 3.1.3 70, section 3.3.3 129)
Phase Zero Complete 110	local events ( <u>section 3.1.8</u> 70, <u>section 3.3.7</u> 167)
Recover In Doubt Transaction 112	message processing
Rollback Complete 112 Unilaterally Aborted 112	CONNTYPE XAUSER CONTROL initiator 150 CONNTYPE XAUSER XACT START initiator 153
message processing	overview 70
CONNTYPE XAUSER CONTROL acceptor 85	overview 69
CONNTYPE XAUSER XACT BRANCH OPEN	sequencing rules
acceptor 100	CONNTYPE XAUSER CONTROL initiator 150
CONNTYPE XAUSER XACT BRANCH START	CONNTYPE XAUSER XACT START initiator 153
acceptor 96	overview 70
CONNTYPE XAUSER XACT MIGRATE acceptor	timer events ( <u>section 3.1.7</u> 70, <u>section 3.3.6</u> 167)
94	timers ( <u>section 3.1.2</u> 69, <u>section 3.3.2</u> 129)
CONNTYPE XAUSER XACT MIGRATE2 acceptor	versioning ( <u>section 2.2.4.1</u> 52, <u>section 3.1.4</u> 70,
106	section 3.3.1.1 115)
CONNTYPE XAUSER XACT OPEN acceptor 91	XA BQUAL 1 packet 38
CONNTYPE XAUSER XACT START acceptor 88	XA UOW packet 40
overview 69	XA XID packet 38
sequencing rules	XATMUSER MTAG E CONFIGLOGWRITEFAILED ONE
CONNTYPE XAUSER CONTROL acceptor 85	PIPE packet 44
CONNTYPE XAUSER XACT BRANCH OPEN	XATMUSER MTAG E ENLISTMENTDUPLICATE packet
acceptor 100	47
CONNTYPE XAUSER XACT BRANCH START	XATMUSER MTAG E ENLISTMENTFAILED packet 48
acceptor 96 CONNTYPE XAUSER XACT MIGRATE acceptor	XATMUSER MTAG E ENLISTMENTIMPFAILED packet 48
94	XATMUSER MTAG E ENLISTMENTNOMEMORY
CONNTYPE XAUSER XACT MIGRATE2 acceptor	packet 49
106	XATMUSER MTAG E ENLISTMENTRMNOTFOUND
CONNTYPE XAUSER XACT OPEN acceptor 91	packet 49
CONNTYPE XAUSER XACT START acceptor 88	XATMUSER MTAG E ENLISTMENTRMRECOVERING
timer events ( <u>section 3.1.7</u> 70, <u>section 3.2.6</u> 108)	packet 49
timers ( <u>section 3.1.2</u> 69, <u>section 3.2.2</u> 84)	XATMUSER MTAG E ENLISTMENTRMUNAVAILABLE
versioning ( <u>section 2.2.4.1</u> 52, <u>section 3.1.4</u> 70,	packet 50
<u>section 3.2.1.1</u> 73)	XATMUSER MTAG E ENLISTMENTTOOLATE packet
XA Superior Enlistment states 83	50
(A Superior Enlistment states - XA Subordinate	XATMUSER MTAG E RMCLOSEFAILED packet 45
Transaction Manager Facet 83	XATMUSER MTAG E RMCLOSERMNOTAVAILABLE
(A Superior Transaction Manager abstract data model ( <u>section 3.1.1</u> 69, <u>section</u>	packet 45 XATMUSER MTAG E RMCLOSETMERROR packet 45
3.3.1 113)	XATMUSER MTAG E RMCLOSETMNOTAVAILABLE
CONNTYPE XAUSER CONTROL initiator states 115	packet 46
CONNTYPE XAUSER XACT BRANCH OPEN	XATMUSER MTAG E RMCLOSEUNEXPECTED packet
initiator states 125	46
CONNTYPE XAUSER XACT BRANCH START	XATMUSER MTAG E RMNONEXISTENT TWOPIPE
<u>initiator states</u> 123	packet 41
CONNTYPE XAUSER XACT MIGRATE initiator	XATMUSER MTAG E RMNOTAVAILABLE TWOPIPE
states 122	packet 41
CONNTYPE XAUSER XACT MIGRATE2 initiator	XATMUSER MTAG E RMOPENFAILED TWOPIPE
states 127	packet 42
CONNTYPE XAUSER XACT OPEN initiator states	XATMUSER MTAG E RMPROTOCOL TWOPIPE
119	packet 42
CONNTYPE XAUSER XACT START initiator states 117	XATMUSER MTAG ENLIST packet 50 XATMUSER MTAG ENLISTMENTOK packet 51
higher-layer triggered events	XATMUSER MTAG RMCLOSE packet 46
XA Lookup 130	XATMUSER MTAG RMCLOSEOK packet 47
Xa close 130	XATMUSER MTAG RMOPEN TWOPIPE packet 42
Xa commit 131	XATMUSER MTAG RMOPENOK TWOPIPE packet 43
Xa complete 134	XAUSER CONTROL MTAG CREATE packet 52
Xa end 134	XAUSER CONTROL MTAG CREATE NO MEM packet
Xa forget 136	53
Xa open 136	XAUSER CONTROL MTAG CREATED packet 53
Xa prepare 138	XAUSER CONTROL MTAG RECOVER packet 54
Xa recover 140	XAUSER CONTROL MTAG RECOVER NO MEM
Xa rollback 142	packet 55

#### XAUSER CONTROL MTAG RECOVER REPLY packet 55 XAUSER XACT MTAG ABORT packet 59 XAUSER XACT MTAG COMMIT packet 60 XAUSER XACT MTAG OPEN packet 60 XAUSER XACT MTAG OPEN NOT FOUND packet 61 XAUSER XACT MTAG OPENED packet 61 XAUSER XACT MTAG PREPARE packet 62 XAUSER XACT MTAG PREPARE ABORT packet 62 XAUSER XACT MTAG PREPARE SINGLEPHASE IND **OUBT packet 63** XAUSER XACT MTAG READONLY packet 64 XAUSER XACT MTAG REQUEST COMPLETED packet XAUSER XACT MTAG REQUEST FAILED BAD PROT OCOL packet 63 XAUSER XACT MTAG RESUME packet 65 XAUSER XACT MTAG RESUME DONE packet 66 XAUSER XACT MTAG RESUME DONE 2 packet 68 XAUSER XACT MTAG START packet 56 XAUSER XACT MTAG START DUPLICATE packet 57 XAUSER XACT MTAG START LOG FULL packet 58 XAUSER XACT MTAG START NO MEM packet 58 XAUSER XACT MTAG STARTED packet 59 XAUSER XACT MTAG SUSPEND WITH MIGRATE packet 66 XAUSER XACT MTAG SUSPEND WITH MIGRATE D ONE packet 67 XAUSER XACT MTAG TRANSACTION NOT SUSPEN **DED** packet 67