[MC-DPLVP]: DirectPlay Voice Protocol

Intellectual Property Rights Notice for Open Specifications Documentation

- **Technical Documentation.** Microsoft publishes Open Specifications documentation for protocols, file formats, languages, standards as well as overviews of the interaction among each of these technologies.
- **Copyrights.** This documentation is covered by Microsoft copyrights. Regardless of any other terms that are contained in the terms of use for the Microsoft website that hosts this documentation, you may make copies of it in order to develop implementations of the technologies described in the Open Specifications and may distribute portions of it in your implementations using these technologies or your documentation as necessary to properly document the implementation. You may also distribute in your implementation, with or without modification, any schema, IDL's, or code samples that are included in the documentation. This permission also applies to any documents that are referenced in the Open Specifications.
- No Trade Secrets. Microsoft does not claim any trade secret rights in this documentation.
- Patents. Microsoft has patents that may cover your implementations of the technologies described in the Open Specifications. Neither this notice nor Microsoft's delivery of the documentation grants any licenses under those or any other Microsoft patents. However, a given Open Specification may be covered by Microsoft Open Specification Promise or the Community Promise. If you would prefer a written license, or if the technologies described in the Open Specifications are not covered by the Open Specifications Promise or Community Promise, as applicable, patent licenses are available by contacting ipla@microsoft.com.
- Trademarks. The names of companies and products contained in this documentation may be covered by trademarks or similar intellectual property rights. This notice does not grant any licenses under those rights. For a list of Microsoft trademarks, visit www.microsoft.com/trademarks.
- **Fictitious Names.** The example companies, organizations, products, domain names, email addresses, logos, people, places, and events depicted in this documentation are fictitious. No association with any real company, organization, product, domain name, email address, logo, person, place, or event is intended or should be inferred.

Reservation of Rights. All other rights are reserved, and this notice does not grant any rights other than specifically described above, whether by implication, estoppel, or otherwise.

Tools. The Open Specifications do not require the use of Microsoft programming tools or programming environments in order for you to develop an implementation. If you have access to Microsoft programming tools and environments you are free to take advantage of them. Certain Open Specifications are intended for use in conjunction with publicly available standard specifications and network programming art, and assumes that the reader either is familiar with the aforementioned material or has immediate access to it.

Revision Summary

Date	Revision History	Revision Class	Comments	
08/10/2007	0.1	Major	Initial Availability	
09/28/2007	0.2	Minor	Updated the technical content.	
10/23/2007	0.3	Minor	Updated the technical content.	
11/30/2007	1.0	Major	Updated and revised the technical content.	
01/25/2008	2.0	Major	Updated and revised the technical content.	
03/14/2008	3.0	Major	Updated and revised the technical content.	
05/16/2008	4.0	Major	Updated and revised the technical content.	
06/20/2008	5.0	Major	Updated and revised the technical content.	
07/25/2008	5.0.1	Editorial	Revised and edited the technical content.	
08/29/2008	5.0.2	Editorial	Revised and edited the technical content.	
10/24/2008	5.1	Minor	Updated the technical content.	
12/05/2008	5.1.1	Editorial	Editorial Update.	
01/16/2009	5.1.2	Editorial	Revised and edited the technical content.	
02/27/2009	6.0	Major	Updated and revised the technical content.	
04/10/2009	6.0.1	Editorial	Revised and edited the technical content.	
05/22/2009	6.1	Minor	Updated the technical content.	
07/02/2009	6.1.1	Editorial	Revised and edited the technical content.	
08/14/2009	7.0	Major	Updated and revised the technical content.	
09/25/2009	8.0	Major	Updated and revised the technical content.	
11/06/2009	8.0.1	Editorial	Revised and edited the technical content.	
12/18/2009	8.0.2	Editorial	Revised and edited the technical content.	
01/29/2010	9.0	Major	Updated and revised the technical content.	
03/12/2010	10.0	Major	Updated and revised the technical content.	
04/23/2010	11.0	Major	Updated and revised the technical content.	
06/04/2010	11.1	Minor	Updated the technical content.	
07/16/2010	12.0	Major	Significantly changed the technical content.	

Date	Revision History	Revision Class	Comments
08/27/2010	12.1	Minor	Clarified the meaning of the technical content.
10/08/2010	12.1	No change	No changes to the meaning, language, or formatting of the technical content.
11/19/2010	12.1	No change	No changes to the meaning, language, or formatting of the technical content.
01/07/2011	12.1	No change	No changes to the meaning, language, or formatting of the technical content.
02/11/2011	12.1	No change	No changes to the meaning, language, or formatting of the technical content.
03/25/2011	12.1	No change	No changes to the meaning, language, or formatting of the technical content.
05/06/2011	12.1	No change	No changes to the meaning, language, or formatting of the technical content.
06/17/2011	12.2	Minor	Clarified the meaning of the technical content.
09/23/2011	12.2	No change	No changes to the meaning, language, or formatting of the technical content.
12/16/2011	12.2	No change	No changes to the meaning, language, or formatting of the technical content.
03/30/2012	12.2	No change	No changes to the meaning, language, or formatting of the technical content.
07/12/2012	12.2	No change	No changes to the meaning, language, or formatting of the technical content.
10/25/2012	12.2	No change	No changes to the meaning, language, or formatting of the technical content.
01/31/2013	12.2	No change	No changes to the meaning, language, or formatting of the technical content.
08/08/2013	12.2	No change	No changes to the meaning, language, or formatting of the technical content.
11/14/2013	12.2	No change	No changes to the meaning, language, or formatting of the technical content.

Contents

1	Introduction	
	1.1 Glossary	
	1.2 References	
	1.2.1 Normative References	. 10
	1.2.2 Informative References	. 10
	1.3 Overview	. 10
	1.3.1 How DirectPlay Handles Voice Bursts	. 11
	1.3.2 Connection Subprotocol	. 12
	1.3.3 Peer Voice Session Subprotocol	
	1.3.3.1 Host Migration	
	1.3.4 Mixing Voice Session Subprotocol	
	1.3.5 Forwarding Voice Session Subprotocol	. 15
	1.3.6 Echo Voice Session Subprotocol	
	1.3.7 Required Codecs	
	1.4 Relationship to Other Protocols	16
	1.5 Prerequisites/Preconditions	
	1.6 Applicability Statement	
	1.7 Versioning and Capability Negotiation	
	1.8 Vendor-Extensible Fields	
	1.9 Standards Assignments	
	1.9 Standards Assignments	. 10
2	Messages	. 19
	2.1 Transport	
	2.2 Message Syntax	
	2.2.1 The Common Message Header	
	2.2.2 Common Messages	
	2.2.2.1 Session Lost Message	
	2.2.2.2 Client Disconnect Request Message	
	2.2.2.3 Client Disconnect Confirmation Message	. 22
	2.2.2.4 Add Voice Client Message	
	2.2.2.5 Set Client Voice Target Message	
	2.2.2.6 Speech with Target Message	
	2.2.2.7 Speech with Bounce Message	
	2.2.2.8 Client Capability Confirmation Message	
	2.2.3 Connection Subprotocol Messages	
	2.2.3.1 Connect Request Message	
	2.2.3.2 Connect Accept Message	
	2.2.3.3 Connect Refuse Message	
	2.2.4 Peer Voice Session Subprotocol Messages	
	2.2.4.1 Voice Client List Entry Structure	
	2.2.4.2 Voice Client List Message	
	2.2.4.3 Remove Voice Client Message	
	2.2.4.4 Speech Message	
	2.2.4.5 Host Migration Messages	
	2.2.4.5.1 Voice Server Exited with Host Migration Message	
	2.2.4.5.2 Host Migration Complete Message	
	2.2.5 Forwarding Voice Session Subprotocol Messages	. 32
	2.2.5.1 Speech with From Message	. 32
3	Protocol Details	.34

3.1 Voice Client Details	
3.1.1 Abstract Data Model	
3.1.2 Timers	
3.1.3 Initialization	
3.1.4 Higher-Layer Triggered Events	35
3.1.5 Processing Events and Sequencing Rules	
3.1.5.1 Connection Subprotocol	
3.1.5.1.1 Handling Unrecognized Messages	35
3.1.5.1.2 Sending Connect Request Message	
3.1.5.1.3 Receiving Connect Accept Message	
3.1.5.1.4 Receiving Connect Refuse Message	36
3.1.5.1.5 Sending a Client Capability Confirmation Message	36
3.1.5.2 Common Messages for All Voice Session Subprotocols	37
3.1.5.2.1 Receiving a Session Lost Message	
3.1.5.2.2 Receiving a Set Client Voice Target Message	
3.1.5.2.3 Sending a Client Disconnect Request Message	37
3.1.5.2.4 Receiving a Client Disconnect Confirmation Message	37
3.1.5.2.5 Receiving an Add Voice Client Message	
3.1.5.3 Peer Voice Session Subprotocol	
3.1.5.3.1 Handling Unrecognized Message	
3.1.5.3.2 Receiving a Voice Client List Message	
3.1.5.3.3 Receiving a Remove Voice Client Message	
3.1.5.3.4 Sending a Speech Message	
3.1.5.3.5 Receiving a Speech Message	
3.1.5.3.6 Host Migration	
3.1.5.3.6.1 Receiving a Voice Server Exited with Host Migration Message	
3.1.5.3.6.2 Receiving a Host Migration Complete Message	
3.1.5.3.6.3 Sending a Client Capability Confirmation Message	39
3.1.5.4 Mixing Voice Session Subprotocol	
3.1.5.4.1 Handling Unrecognized Messages	
3.1.5.4.2 Receiving a Speech with Bounce Message	39
3.1.5.4.3 Sending a Speech with Target Message	39
3.1.5.5 Forwarding Voice Session Subprotocol	
3.1.5.5.1 Handling Unrecognized Messages	
3.1.5.5.2 Receiving a Speech with From Message	
3.1.5.5.3 Sending a Speech with Target Message	
3.1.5.6 Echo Voice Session Subprotocol	
3.1.5.6.1 Handling Unrecognized Messages	
3.1.5.6.2 Sending a Speech Message	
3.1.5.6.3 Receiving a Speech with Bounce Message	
3.1.6 Timer Events	41
3.1.7 Other Local Events	
3.2 Voice Server Details	
3.2.1 Abstract Data Model	
3.2.2 Timers	42
3.2.3 Initialization	
3.2.3.1 Initialization with Host Migration	42
3.2.4 Higher-Layer Triggered Events	42
3.2.5 Processing Events and Sequencing Rules	43
3.2.5.1 Connection Subprotocol	43
3.2.5.1.1 Handling Unrecognized Messages	
3.2.5.1.2 Receiving Connect Request Message	43
3.2.5.1.3 Sending Connect Accept Message	

3.2.5.1.5 Receiving a Client Capability Confirmation Message	
3.2.5.2.1 Sending a Session Lost Message	
3.2.5.2.2 Sending a Set Client Voice Target Message	44
3.2.5.2.3 Receiving a Client Disconnect Request Message	
3.2.5.2.4 Sending a Client Disconnect Confirmation Message	
3.2.5.3 Peer Voice Session Subprotocol	
3.2.5.3.1 Handling Unrecognized Messages	
3.2.5.3.2 Sending a Voice Client List Message	44
3.2.5.3.3 Sending an Add Voice Client Message	
3.2.5.3.4 Sending a Remove Voice Client Message	
3.2.5.3.5 Host Migration	
3.2.5.3.5.1 Sending a Voice Server Exited with Host Migration Message	
3.2.5.3.5.2 Sending a Host Migration Complete Message	
3.2.5.3.5.3 Receiving a Client Capability Confirmation Message	
3.2.5.4 Mixing Voice Session Subprotocol	
3.2.5.4.1 Handling Unrecognized Messages	
3.2.5.4.2 Sending an Add Voice Client Message	
3.2.5.4.4 Receiving a Speech with Bounce Message	
3.2.5.4.4 Receiving a Speech with Target Message	
3.2.5.5.1 Handling Unrecognized Messages	
3.2.5.5.2 Receiving a Speech with Target Message	
3.2.5.5.3 Sending a Speech with From Message	
3.2.5.6 Echo Voice Session Subprotocol	
3.2.5.6.1 Handling Unrecognized Messages	
3.2.5.6.2 Receiving a Speech Message	
3.2.5.6.3 Sending a Speech with Bounce Message	
3.2.6 Timer Events	
3.2.7 Other Local Events	47
Protocol Examples	
4.1 Successful Connect Sequence	48
Security	50
5.1 Security Considerations for Implementers	50
5.2 Index of Security Parameters	
·	
Appendix A: Product Behavior	51
Change Tracking	52
Change Tracking	52
Index	53

5

6 7

1 Introduction

This specification describes the DirectPlay Voice Protocol. This protocol is used to provide voice communications for applications that use the DirectPlay Protocol to communicate.

Sections 1.8, 2, and 3 of this specification are normative and can contain the terms MAY, SHOULD, MUST, MUST NOT, and SHOULD NOT as defined in RFC 2119. Sections 1.5 and 1.9 are also normative but cannot contain those terms. All other sections and examples in this specification are informative.

1.1 Glossary

The following terms are defined in [MS-GLOS]:

```
client
client/server mode
DirectPlay
DirectPlay 4
DirectPlay 4 protocol
DirectPlay 8
DirectPlay 8 protocol
DirectPlay Client
DirectPlay Host
DirectPlay protocol
DPNID
globally unique identifier (GUID)
host
host migration
HRESULT
little-endian
peer
peer-to-peer mode
player
server (3)
```

The following terms are defined in <a>[MC-DPL4CS]:

```
player ID
```

The following terms are defined in [MS-DPDX]:

```
data frame (DFRAME)
game session
group
instance
payload
```

The following terms are specific to this document:

codec: An algorithm for converting audio encoded in one binary form to another.

compression ID: A **GUID** that indicates which **codec** is to be used for encoding and decoding speech data.

- DirectPlay client/server session: When the underlying transport is DirectPlay 4, this is a game session with the DPSESSION_CLIENTSERVER flag set in the Flags field of the DPSESSIONDESC2 field as specified in [MC-DPL4CS]. When the underlying transport is DirectPlay 8, this is equivalent to a client/server game session as specified in [MC-DPL8CS].
- **DirectPlay peer-to-peer session:** When the underlying transport is **DirectPlay 4**, this is a **game session** without the **DPSESSION_CLIENTSERVER** flag set in the **Flags** field of the **DPSESSIONDESC2** field as specified in [MC-DPL4CS]. When the underlying transport is **DirectPlay 8**, this is equivalent to a **peer-to-peer game session** as specified in [MC-DPL8CS].
- DirectPlay protocol voice message type: In DirectPlay 4, this is a DPSP_MSG_VOICE message as specified in [MC-DPL4CS]. In DirectPlay 8, this is a packet whose DFRAME has the PACKET_COMMAND_USER_2 flag set in the bCommand field as specified in [MC-DPL8R].
- **DVID:** A unique 32-bit identifier for an individual client instance or a group of client instances in the protocol. The unique identifier is equivalent to the player ID of the client or group if the underlying transport is **DirectPlay 4.** If the underlying transport is **DirectPlay 8,** the identifier is equivalent to the **DPNID** of the client or group. The value of 0x00000000 is reserved to indicate all **voice clients** in the game session.
- **encoded voice stream:** A stream of binary data representing speech encoded by a **codec**.
- host order ID: A monotonically increasing 32-bit identifier representing the priority of a voice client in a host migration election. The voice server assigns these to voice clients as they connect.
- **jitter buffer:** A buffer that is used to reorder **speech message** voice data to reconstruct an **encoded voice stream** in time for playback. All **speech messages** are sent unordered and nonguaranteed in order to provide the lowest possible latency. As a result, **speech messages** are not guaranteed to arrive, may be duplicated, and are not guaranteed to arrive in order. When two packets are received out of order and there are three packets of **jitter buffer**, the packets can easily be correctly reordered before they are required for playback. If the packets are not correctly reordered in time, the audio is skipped.
 - **Note** The size of a **jitter buffer** is implementation-specific. The minimum size is 0 frames and the initial size in the default implementation is 2 frames. Depending on the quality of the connection, the **jitter buffer** could be a passthrough.
- **message number:** An 8-bit identifier that identifies which **voice burst** a **speech frame** belongs to. This number starts at 0 and can wrap.
- **sequence number:** An 8-bit identifier that specifies the location order of a **speech frame** within a **voice burst**, and which is used to reorder **speech frames** upon their receipt. The value of the number starts at 0, increases by one for each **speech frame** within the **voice burst**, and may wrap through reuse of older "low" values that are no longer in the computing system.
 - **Note Sequence number** wrapping occurs when the transmitting client reuses a **sequence number** that was previously used. For example, after using **sequence numbers** 0x00 through 0xFF, the client transmits a **speech frame** that reuses the **sequence number** 0x00. It is the responsibility of the receiver to be aware that the **sequence numbers** of received **speech frames** may wrap. In order to allow for guaranteed reordering, the receiver must appropriately handle the situation where more than one received **speech frame** uses the same **sequence number**.

- server-controlled targeting: Server-controlled targeting occurs when a voice server controls the voice target list for the voice clients. This is enabled when the SessionFlags field of the Connect Accept Message (section 2.2.3.2) contains the DVSESSION_SERVERCONTROLTARGET (0x00000002) value.
- **speech frame:** Encoded voice streams are broken into pieces; each piece is called a **speech frame**. For the DirectPlay Voice Protocol, the size of each **speech frame** depends on the **codec** selected. This list of **codecs** and their frame sizes is specified in section <u>1.3.7</u>.
- **speech message:** A protocol message that contains at least a single **speech frame**, a **message number**, and a **sequence number**.
- voice burst: Individual speech frames are grouped together into voice bursts. A voice burst contains a set of speech frames during which the timing is preserved by receiving clients. Gaps in the voice burst will be filled with silence to preserve the timing of the received packets. Timing is not guaranteed to be preserved between voice bursts. For more information about voice bursts, see section 1.3.1.
- **voice client:** A **DirectPlay client** or **DirectPlay host** that understands the DirectPlay Voice Protocol and acts in a **voice client** role as specified in section 3.1.
- voice server: The DirectPlay client that is responsible for coordinating the voice session. This DirectPlay client understands the DirectPlay Voice Protocol and acts in a voice server role as specified in section 3.2.
- **voice session:** The collection of **DirectPlay clients** and the **DirectPlay host** that are running either a **voice client** and/or a **voice server**.
- **voice session subprotocol:** The type of subprotocol used by the **voice server** once the connection subprotocol has completed. See section $\underline{1.3}$ for a complete list of **voice session subprotocols**.
- voice session type: The DirectPlay Voice Protocol supports four different voice session types. Each voice session type corresponds to a voice session subprotocol as specified in section 1.3.
- **voice target list:** An array of **DVID** values, each representing a user or **group** of users for which the **speech messages** from a **voice client** are intended.
- MAY, SHOULD, MUST, SHOULD NOT, MUST NOT: These terms (in all caps) are used as described in [RFC2119]. All statements of optional behavior use either MAY, SHOULD, or SHOULD NOT.

1.2 References

References to Microsoft Open Specifications documentation do not include a publishing year because links are to the latest version of the documents, which are updated frequently. References to other documents include a publishing year when one is available.

A reference marked "(Archived)" means that the reference document was either retired and is no longer being maintained or was replaced with a new document that provides current implementation details. We archive our documents online [Windows Protocol].

1.2.1 Normative References

We conduct frequent surveys of the normative references to assure their continued availability. If you have any issue with finding a normative reference, please contact dochelp@microsoft.com. We will assist you in finding the relevant information. Please check the archive site, http://msdn2.microsoft.com/en-us/library/E4BD6494-06AD-4aed-9823-445E921C9624, as an additional source.

[MC-DPL4CS] Microsoft Corporation, "DirectPlay 4 Protocol: Core and Service Providers".

[MC-DPL8CS] Microsoft Corporation, "DirectPlay 8 Protocol: Core and Service Providers".

[MC-DPL8R] Microsoft Corporation, "DirectPlay 8 Protocol: Reliable".

[MS-DPDX] Microsoft Corporation, "DirectPlay DXDiag Usage Protocol".

[MS-DTYP] Microsoft Corporation, "Windows Data Types".

[MS-ERREF] Microsoft Corporation, "Windows Error Codes".

[RFC2119] Bradner, S., "Key words for use in RFCs to Indicate Requirement Levels", BCP 14, RFC 2119, March 1997, http://www.rfc-editor.org/rfc/rfc2119.txt

1.2.2 Informative References

[MS-GLOS] Microsoft Corporation, "Windows Protocols Master Glossary".

[MSDN-AUDIOFORMAT] Microsoft Corporation, "WAVEFORMATEX", http://msdn.microsoft.com/en-us/library/ms713497.aspx

1.3 Overview

The DirectPlay Voice Protocol enables **DirectPlay clients** within a **game session** to communicate voice. The exchange is coordinated by a **voice server** and works independently of the version of **DirectPlay** in use. The protocol depends on the underlying game session to handle connectivity and transport between the **voice clients** and the voice server.

The DirectPlay Voice Protocol provides a virtual game session that exists within the game session. It requires an existing game session to operate, but it maintains its own game session coordinated by the voice server. This means that not every DirectPlay client is required to participate. The voice server maintains the list of voice clients in the game session and coordinates the distribution of this information.

The voice server and voice clients use the <u>Connection Subprotocol</u> (section 1.3.2) to establish initial connectivity, and then the voice server tells the voice clients which **voice session subprotocol** to use based on the **voice session type** determined at initialization of the voice server. The following table shows the list of voice session types and the corresponding **voice session** protocol that is used.

Voice session type	Voice session subprotocol		
Peer game session	Peer Voice Session Subprotocol (section 1.3.3)		
Mixing game session	Mixing Voice Session Subprotocol (section 1.3.4)		
Forwarding game session	Forwarding Voice Session Subprotocol (section 1.3.5)		

Voice session type	Voice session subprotocol		
Echo game session	Echo Voice Session Subprotocol (section 1.3.6)		

The DirectPlay Voice Protocol also provides the ability to perform **host migration** as described in section <u>1.3.3.1</u>. Enabling host migration allows game sessions running under the peer voice session subprotocol to elect a new voice server if the existing voice server becomes unavailable.

The upper layer records audio from the user and uses a **codec** to create an **encoded voice stream**. The encoded voice stream is broken into **voice bursts** and then broken further into **speech messages**. The exact methodology of distributing speech messages varies depending on the type of voice session subprotocol. For more information about voice bursts, see How DirectPlay Handles Voice Bursts (section 1.3.1).

Only a single codec is used for any given game session. When a voice server is started, a codec is chosen to be used by that voice server. In order to connect to the voice server, a voice client is required to support the codec chosen by the voice server.

For a list of codecs required by the DirectPlay Voice Protocol, see <u>Required Codecs</u> (<u>section 1.3.7</u>). For implementation information regarding when the voice client does not support the codec chosen by the voice server, see <u>Receiving Connect Accept Message</u> (<u>section 3.1.5.1.3</u>).

1.3.1 How DirectPlay Handles Voice Bursts

A voice burst occurs when DirectPlay detects voice. Essentially, a single voice burst translates to a "segment of voice recorded sequentially". Multiple voice bursts simply mean that after a burst there is silence. When voice data is transmitted again, that transmittal is the next voice burst.

For example:

- 1. Begin recording
- 2. Two seconds of audio data
- 3. End recording
- 4. One-second pause
- 5. Begin recording
- 6. Three second of audio data
- 7. End recording

The preceding scenario generates two voice bursts. The first voice burst is 2 seconds of audio time and the second is 3 seconds of audio. The timing within an audio segment is preserved. The 1 second between bursts (per the preceding example) is not preserved. As a result, the time between voice bursts may end up being 0.8 seconds, or 1.5 seconds, or some other length, depending on network conditions.

All audio data within a voice burst is continuous. Each voice burst is equivalent to a single, continuous buffer of audio. When no audible audio (silence) is recorded, no transmission is necessary. Silence represents the time "between" voice bursts. DirectPlay continues to record/send audio 400 milliseconds (ms) after a user stops speaking. This allows for up to 400 ms of "silence" audio to be sent between words/sentences that the user speaks. This is not required in any way, but buffering in this manner allows for a more continuous transmission of voice data. The algorithm

used to begin/end the recording of audio data can be determined by any implementer writing to the DirectPlay Voice Protocol.

The DirectPlay Voice Protocol analyzes audio data to determine whether it needs to be sent. Essentially, this is accomplished by checking to see if there is any audio data over a certain threshold. Determining when a voice burst needs to start is left to the implementation. This is commonly accomplished by having the user press a button on the computer, such as "Press to Talk". The exact manner in which the start of the voice burst is determined is of no consequence to the DirectPlay Voice Protocol or the implementation. As long as an audio burst is a continuous stream of audio data, the data is considered to be in a voice burst. If two audio samples are appended when they are not sequential, this is not a true voice burst because the audio is not continuous.

A voice burst can be arbitrarily long, even indefinite, as determined by the implementation. However, the longer the voice burst, the more likely that audio data will be lost, resulting in "pops" or "skips" in the playback.

1.3.2 Connection Subprotocol

The voice client and voice server use the connection subprotocol to establish connectivity and to communicate which voice session subprotocol and codec to use for further communications.

The following illustration shows the connection subprotocol message sequence for a successful connect attempt.

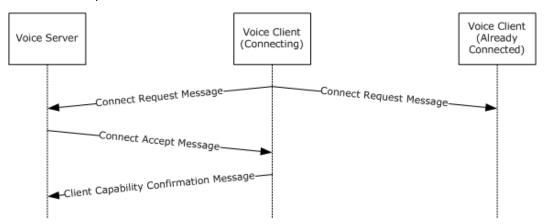


Figure 1: Connection protocol successful connect sequence

1.3.3 Peer Voice Session Subprotocol

The peer voice session subprotocol specifies the communication between a voice server and voice clients and between individual voice clients when a peer voice session type is used. The peer voice session subprotocol requires that the underlying game session is running **peer-to-peer**. The peer voice session subprotocol is indicated when the **SessionType** field of the <u>Connect Accept Message (section 2.2.3.2)</u> is set to DVSESSIONTYPE_PEER (0x00000001).

The roles in this subprotocol are as follows:

- The voice server is responsible for maintaining and distributing the list of voice clients in the voice session.
- The voice clients are responsible for:

12 / 56

- Sending speech messages directly to any voice clients that they want to send them to.
- Receiving and processing speech messages from other voice clients and converting them back into an encoded voice stream. The voice client maintains a jitter buffer for each voice client in the voice client list.
- Electing and creating a new voice server for voice sessions that enable host migration.

Note The voice clients maintain a list of voice clients.

1.3.3.1 Host Migration

Host migration enables a set of voice clients to elect and create a new voice server to replace a voice server that has become unavailable.

A voice server can become unavailable either because connectivity is lost or because the voice server has chosen to be shut down. If the voice server chooses to shut down, it informs all **clients** that a host migration needs to take place. The DirectPlay layer is responsible for determining when connectivity has been lost. In either case, the voice clients run a host migration election to determine who will create the new voice server.

Each voice client is assigned a **host order ID**, which indicates its priority in determining who should create the new voice server. The voice client that has the lowest host order ID is elected to create the new voice server. The lowest host order ID typically belongs to the oldest voice client in the game session, and is therefore most likely to have the most up-to-date list of voice clients. This algorithm enables each voice client to run the algorithm separately. However, all come up with the same answer.

The elected voice client immediately creates the new voice server and initializes it by using the voice client list from the voice client. This new voice server informs everyone that it is ready to accept voice clients. Through the use of host migration, each voice client updates its <u>Current Voice Server DVID</u> (section 3.1.1) value to equal the **DVID** of the new voice server.

The following illustration shows the typical message flow of a successful host migration when the voice server has chosen to shut down.

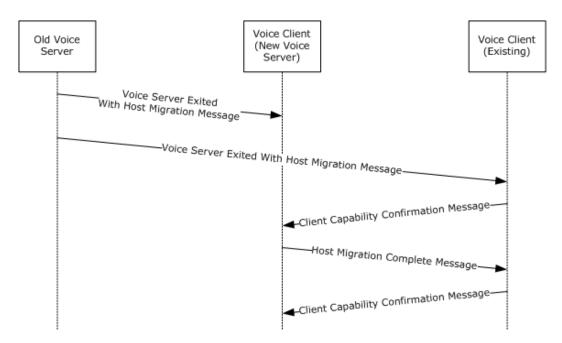


Figure 2: Successful host migration sequence

Host migration needs to be enabled when the protocol is initialized. Voice clients determine that host migration is in use if the peer voice session subprotocol is being used and the **SessionFlags** field in the <u>Connect Accept Message (section 2.2.3.2)</u> does not contain the DVSESSION NOHOSTMIGRATION (0x00000001) flag.

1.3.4 Mixing Voice Session Subprotocol

The mixing voice session subprotocol specifies the communication between a voice server and voice clients when a mixing game session type is used. The mixing voice session subprotocol requires a game session that provides connectivity between the voice server and the voice clients. Connectivity between individual voice clients is not required. The mixing voice session subprotocol is indicated when the **SessionType** field of the <u>Connect Accept Message (section 2.2.3.2)</u> is set to DVSESSIONTYPE MIXING (0x00000002).

The roles in this subprotocol are as follows:

- The voice server is responsible for the following:
 - Maintaining the list of voice clients in the voice session.
 - Receiving speech messages from each of the voice clients and distributing them to each of the voice clients for which they are intended. The voice server distributes the speech messages in a single encoded voice stream to each voice client by mixing together all speech messages intended for each individual voice client. The voice server maintains a jitter buffer for each voice client in the voice client list.
- The voice clients are responsible for the following:
 - Sending voice data and the targets of the data to the voice server.

 Receiving and processing speech messages from the voice server and converting them back into an encoded voice stream. The voice client maintains a single jitter buffer for incoming speech messages from the voice server.

Note The voice clients do not maintain a list of voice clients.

1.3.5 Forwarding Voice Session Subprotocol

The forwarding voice session subprotocol specifies the communication between a voice server and voice clients when a forwarding game session type is used. The forwarding voice session subprotocol requires at a minimum a **client/server session**, but it will also work with a **peer-to-peer session**. Connectivity between individual voice clients is not required. The forwarding voice session subprotocol is indicated when the **SessionType** field of the <u>Connect Accept Message (section 2.2.3.2)</u> is set to DVSESSIONTYPE FORWARDING (0x00000003).

The roles in this subprotocol are as follows:

- The voice server is responsible for:
 - Maintaining the list of voice clients in the voice session.
 - Receiving speech messages from each of the voice clients and forwarding them to each of the voice clients for which they are intended. Speech messages intended for each individual voice client.
- The voice clients are responsible for:
 - Sending voice data and the targets of the data to the voice server.
 - Receiving and processing speech messages from the voice server and converting them back into an encoded voice stream. The voice client maintains a jitter buffer for each voice client in the voice client list.

Note The voice clients maintain a list of voice clients.

1.3.6 Echo Voice Session Subprotocol

The echo voice session subprotocol specifies the communication between a voice server and voice clients when an echo game session type is used. The echo voice session subprotocol requires a client/server session but it will also operate with a peer-to-peer session. The forwarding voice session subprotocol is indicated when the **SessionType** field of the <u>Connect Accept Message</u> (section 2.2.3.2) is set to DVSESSIONTYPE_ECHO (0x00000004).

The roles in this subprotocol are as follows:

- The voice server is responsible for maintaining a list of voice clients and forwarding any incoming speech messages back to the sender.
- The voice clients are responsible for:
 - Sending voice data to the server.
 - Receiving and processing speech messages from the voice server and converting them back into an encoded voice stream. The voice client maintains a single jitter buffer for incoming speech messages from the voice server.

Note The voice clients do not maintain a list of voice clients.

1.3.7 Required Codecs

The DirectPlay Voice Protocol requires communication using one of the codecs listed in the following table. The codecs are opaque to the DirectPlay Voice Protocol, with the exception that in a voice session, the voice client and voice server need to use the same codec. The following table lists the codecs, the frame size used with the protocol, and the approximate amount of time (in milliseconds) that each frame represents.

Required codec	Frame size (bytes)	Frame size (milliseconds of data)	Approximate bit rate (bits/second)
Voxware VR12 (*)	Variable (Max 21)	90	Variable (max 1822)
Voxware SC03 (*)	40	100	3200
Voxware SC06 (*)	80	100	6400
Truespeech (*)	96	90	8536
Global System for Mobile Communications (GSM) (*)	130	80	13000
Microsoft Adaptive Delta Pulse Code Modulation (MS ADPCM) (**)	256	63	32768
Pulse Code Modulation (PCM) - 8 Kilohertz, 8-bit, and Mono (*)	394	50	64000

^{(*) =} This codec is licensed through a third party.

1.4 Relationship to Other Protocols

The DirectPlay Voice Protocol is embedded in either the **DirectPlay 4 Protocol** or the **DirectPlay 8 Protocol**. The **DirectPlay Protocol Voice Message Type** is used for all voice extensions to **DirectPlay Protocols**.

1.5 Prerequisites/Preconditions

The DirectPlay Voice Protocol operates only after a game session is established. If the game session is terminated, then the DirectPlay Voice Protocol Specification is also terminated.

There are further restrictions on the voice session type based on whether the specified type of game session is supported, including DirectPlay client/server sessions and DirectPlay peer-to-peer sessions. The following table illustrates these restrictions.

Session type	DirectPlay peer-to-peer session	DirectPlay client/server session
Peer Voice Session Subprotocol (section 1.3.3)	Supported	Not Supported

^{(**) =} Microsoft Adaptive Delta Pulse Code Modulation (MS ADPCM) is included with the Microsoft Windows Development Kit (WDK). For more information about the MS ADPCM codec, see [MSDN-AUDIOFORMAT].

Session type	DirectPlay peer-to-peer session	DirectPlay client/server session
Mixing Voice Session Subprotocol (section 1.3.4)	Supported	Supported
Forwarding Voice Session Subprotocol (section $1.3.5$)	Supported	Supported
Echo Voice Session Subprotocol (section 1.3.6)	Supported	Supported

1.6 Applicability Statement

The DirectPlay Voice Protocol is designed to provide voice communications between voice clients within a game session.

The following table describes the characteristics of each game session type based on latency of voice traffic, CPU usage of the voice clients and the voice server, and the bandwidth usage of the server and clients.

Voice session type	Latency (voice traffic)	CPU Usage (voice clients)	CPU usage (voice server)	Bandwidth (voice clients)	Bandwidth (voice server)
Peer Voice Session Subprotocol	Lowest	Scales with the number of people talking to a voice client.	Fixed	Scales with the number of people talking to voice client. Also scales by the number of people the voice client is talking to.	Fixed
Mixing Voice Session Subprotocol	Highest	Fixed	Scales with the number of unique mixes and number of people talking.	Fixed	Scales with the number of people receiving voice.
Forwarding Voice Session Subprotocol	Medium	Fixed	Fixed	Scales with the number of people talking to the voice client.	Scales with the number of people talking.
Echo Voice Session Subprotocol	Medium	Fixed	Fixed	Fixed	Scales with the number of people talking.

1.7 Versioning and Capability Negotiation

This specification covers versioning issues in the following areas:

 Supported transports: This protocol can be implemented on top of DirectPlay 4 and DirectPlay 8 protocols.

- **Supported codecs**: This protocol supports multiple codecs for encoding voice data into encoded voice streams. The connection subprotocol is used to inform clients which codec they must use through the <u>Connect Accept Message</u> (section 2.2.3.2).
- **Capability negotiation**: This voice server decides which voice session subprotocol, which codec, and what game session characteristics will be used for the communications. This information is communicated to clients through the connection subprotocol in the Connect Accept Message (section 2.2.3.2).

The DirectPlay Voice Protocol provides version fields in the connection subprotocol, but they are not used.

1.8 Vendor-Extensible Fields

This protocol uses **HRESULT** values as specified in [MS-ERREF] section 2.1. Vendors can define their own HRESULT values, provided they set the C bit (0x20000000) for each vendor-defined value, indicating that the value is a customer code.

1.9 Standards Assignments

None.

2 Messages

This protocol references commonly used data types as defined in <a>[MS-DTYP].

2.1 Transport

This protocol is designed to operate over the DirectPlay 4 or DirectPlay 8 protocols using the voice message type.

2.2 Message Syntax

The following sections contain DirectPlay Voice Protocol message syntax. All numeric values are transported in **little-endian** format.

The following table indicates which messages are used for each game session type subprotocol.

Message type	Connection subprotocol	Peer voice session subprotocol	Mixing voice session subprotocol	Forwarding voice session subprotocol	Echo voice session subprotocol
Add Voice Client Message (section 2.2.2.4)	No	Yes	Yes	Yes	Yes
Remove Voice Client Message (section 2.2.4.3)	No	Yes	No	No	No
Session Lost Message (section 2.2.2.1)	No	Yes	Yes	Yes	Yes
Host Migration Complete Message (section 2.2.4.5.2)	No	Yes (*)	No	No	No
Set Client Voice Target Message (section 2.2.2.5)	No	Yes (**)	Yes (**)	Yes (**)	Yes (**)
Connect Request Message (section 2.2.3.1)	Yes	No	No	No	No
Connect Refuse Message (section 2.2.3.3)	Yes	No	No	No	No
Client Disconnect Request Message (section 2.2.2.2)	No	Yes	Yes	Yes	Yes
Speech Message (section 2.2.4.4)	No	Yes	No	No	Yes

Message type	Connection subprotocol	Peer voice session subprotocol	Mixing voice session subprotocol	Forwarding voice session subprotocol	Echo voice session subprotocol
Connect Accept Message (section 2.2.3.2)	Yes	No	No	No	No
Client Capability Confirmation Message (section 2.2.2.8)	Yes	Yes (*)	No	No	No
Client Disconnect Confirmation Message (section 2.2.2.3)	No	Yes	Yes	Yes	Yes
Speech with Bounce Message (section 2.2.2.7)	No	No	Yes	No	Yes
Voice Client List Message (section 2.2.4.2)	No	Yes	No	No	No
Voice Server Exited with Host Migration Message (section 2.2.4.5.1)	No	Yes (*)	No	No	No
Speech with Target Message (section 2.2.2.6)	No	No	Yes	Yes	No
Speech with From Message (section 2.2.5.1)	No	No	No	Yes	No

^{(*) =} Only when host migration is enabled. For additional information, see section 1.3.3.1.

Note This protocol specification uses curly braced **GUID** strings as specified in [MS-DTYP] section 2.3.4.3.

2.2.1 The Common Message Header

All messages in the DirectPlay Voice Protocol share a common header, which is followed by a message-specific **payload**, as specified in the following sections. Some message types do not have any message-specific payload.

^{(**) =} Only when **server-controlled targeting** is enabled. This is indicated by the value DVSESSION_SERVERCONTROLTARGET (0x00000002) being present in the **SessionFlags** field in the Connect Accept Message (section 2.2.3.2).

0	1	2	3	4	5	6	7	8	9	1 0	1	2	3	4	5	6	7	8	9	2 0	1	2	3	4	5	6	7	8	9	3	1
		Me	ssag	geTy	ype									ı	Mes	sag	e-s	peci	fic	payl	loac	l (va	aria	ble))						

MessageType (1 byte): An 8-bit unsigned integer representing a unique packet type that identifies the message. **MessageType** MUST be one of the following values.

Value	Meaning
DVMSGID_CREATEVOICEPLAYER 0x01	Add Voice Client Message (section 2.2.2.4)
DVMSGID_DELETEVOICEPLAYER 0x02	Remove Voice Client Message (section 2.2.4.3)
DVMSGID_SESSIONLOST 0x03	Session Lost Message (section 2.2.2.1)
DVMSGID_HOSTMIGRATED 0x0C	Host Migration Complete Message (section 2.2.4.5.2)
DVMSGID_SETTARGETS 0x0D	Set Client Voice Target Message (section 2.2.2.5)
DVMSGID_CONNECTREQUEST 0x51	Connect Request Message (section 2.2.3.1)
DVMSGID_CONNECTREFUSE 0x53	Connect Refuse Message (section 2.2.3.3)
DVMSGID_DISCONNECT 0x54	Client Disconnect Request Message (section 2.2.2.2)
DVMSGID_SPEECH 0x55	Speech Message (section 2.2.4.4)
DVMSGID_CONNECTACCEPT 0x56	Connect Accept Message (section 2.2.3.2)
DVMSGID_SETTINGSCONFIRM 0x58	Client Capability Confirmation Message (section 2.2.2.8)
DVMSGID_DISCONNECTCONFIRM 0x5A	Client Disconnect Confirmation Message (section 2.2.2.3)
DVMSGID_SPEECHBOUNCE 0x60	Speech with Bounce Message (section 2.2.2.7)
DVMSGID_PLAYERLIST 0x61	Voice Client List Message (section 2.2.4.2)
DVMSGID_HOSTMIGRATELEAVE 0x62	Voice Server Exited with Host Migration Message (section 2.2.4.5.1)

Value	Meaning
DVMSGID_SPEECHWITHTARGET 0x63	Speech with Target Message (section 2.2.2.6)
DVMSGID_SPEECHWITHFROM 0x64	Speech with From Message (section 2.2.5.1)

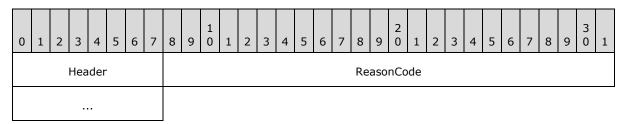
Message-specific payload (variable): A variable-length field the size of which depends on the type of packet designated in the **MessageType** field.

2.2.2 Common Messages

The following are messages that are applicable to more than one session type subprotocol or the connection subprotocol.

2.2.2.1 Session Lost Message

The voice server sends this message to the voice client in all voice session subprotocols to indicate that the game session has ended. This message can also be sent when the new voice server fails to initialize during host migration. These messages are transmitted as ordered and guaranteed with the DirectPlay protocol voice message type.

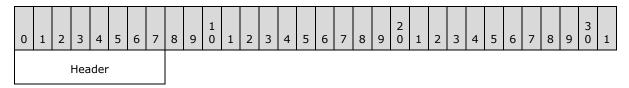


Header (1 byte): The common message header (as specified in section 2.2.1). The **MessageType** field MUST be set to DVMSGID_SESSIONLOST (0x03).

ReasonCode (4 bytes): This MUST be DVERR SESSIONLOST (0x8015012C).

2.2.2.2 Client Disconnect Request Message

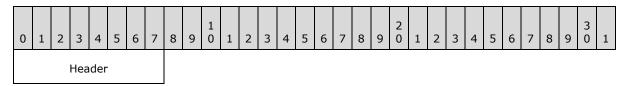
This message is sent by the voice client in all voice session subprotocols when they are exiting the voice session gracefully. These messages are transmitted as ordered and guaranteed with the DirectPlay protocol voice message type.



Header (1 byte): The common message header (as specified in section <u>2.2.1</u>). The **MessageType** field MUST be set to DVMSGID_DISCONNECT (0x54).

2.2.2.3 Client Disconnect Confirmation Message

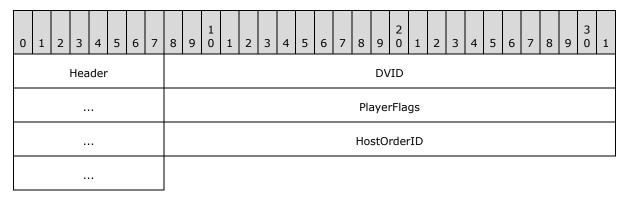
This message is sent from the voice server to the voice client in all voice session subprotocols when the voice server has successfully removed a voice client from the voice session. These messages are transmitted as ordered and guaranteed with the DirectPlay protocol voice message type.



Header (1 byte): The common message header (as specified in section <u>2.2.1</u>). The **MessageType** field MUST be set to DVMSGID_DISCONNECTCONFIRM (0x5A).

2.2.2.4 Add Voice Client Message

In the <u>Peer Voice Session Subprotocol (section 1.3.3)</u> this message is sent from the **host** to all voice clients in the game session to instruct them to add a voice client to their list of voice clients. In the <u>Mixing Voice Session Subprotocol (section 1.3.4)</u> this message is sent from the host to the voice client to indicate that the voice client has successfully joined the voice session. These messages are transmitted as ordered, guaranteed messages using the DirectPlay protocol voice message type.



Header (1 byte): The common message header (as specified in section 2.2.1). The **MessageType** field MUST be set to DVMSGID CREATEVOICEPLAYER (0x01).

DVID (4 bytes): A 32-bit unsigned integer containing the DVID of the voice client that is to be added.

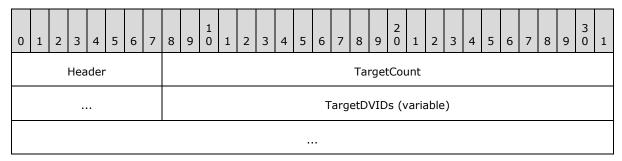
PlayerFlags (4 bytes): A 32-bit unsigned integer. This represents a set of bit flags representing voice client audio capabilities. This field MUST be composed of the bitwise OR of zero or more of the following values.

Value	Meaning
DVPLAYERCAPS_HALFDUPLEX 0x00000001	The voice client cannot record audio and will therefore not be transmitting any speech messages.

HostOrderID (4 bytes): A 32-bit unsigned integer representing the host order ID of the voice client. When host migration is enabled as described in section <u>1.3.3.1</u>, this field MUST be set to the host order ID of the voice client to be added. Otherwise, **HostOrderID** SHOULD be set to 0xFFFFFFFF.

2.2.2.5 Set Client Voice Target Message

This message is sent from the voice server to a voice client in all voice session subprotocols to update the voice client's **voice target list**, and is used only when server-controlled targeting is enabled. This message is sent guaranteed and ordered by the DirectPlay protocol voice message type.




Header (1 byte): The common message header (as specified in section <u>2.2.1</u>). The **MessageType** field MUST be set to DVMSGID_SETTARGETS (0x0D).

TargetCount (4 bytes): A 32-bit unsigned integer. This value MUST contain the length of the **TargetDVIDs** field in DVID elements, which MUST be greater than or equal to 0. The field MUST be less than or equal to 64.

TargetDVIDs (variable): An optional array of DVID values, each representing a user or **group** of users that the speech data is intended for. The number of DVIDs in this array MUST be equal to the value of the **TargetCount** field. This field will not contain any data if **TargetCount** is 0. This field cannot contain duplicate DVID values.

2.2.2.6 Speech with Target Message

When using the Mixing Voice Session Subprotocol (section 1.3.4) or the Forwarding Voice Session Subprotocol (section 1.3.5) this speech message is sent from the voice client to the voice server. The message contains the required fields of a speech message, in addition to the list of DVIDs it is intended for. This message is sent unordered and nonguaranteed using the DirectPlay protocol voice message type.

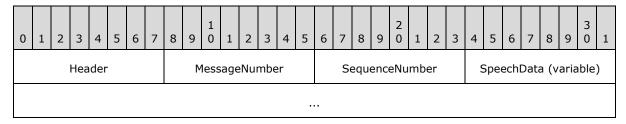


Header (1 byte): The common message header (as specified in section 2.2.1). The **MessageType** field MUST be set to DVMSGID_SPEECHWITHTARGET (0x63).

- **MessageNumber (1 byte):** An 8-bit unsigned integer representing this speech message's **Message Number**.
- **SequenceNumber (1 byte):** An 8-bit unsigned integer representing this speech message's **Sequence Number**.
- **TargetCount (4 bytes):** A 32-bit unsigned integer. This value MUST contain the length of the **TargetDVIDs** array in DVID elements. This field MUST be greater than 0 and less than or equal to 64.
- **TargetDVIDs (variable):** An array of DVID values, each representing a user or group of users that the speech data is intended for. The number of DVIDs in this array MUST be equal to the value of the **TargetCount** field and cannot contain duplicates.
- **SpeechData (variable):** An array of bytes containing a **speech frame** encoded in the currently selected codec.

2.2.2.7 Speech with Bounce Message

This message is used in both the Echo Voice Session Subprotocol (section 1.3.6) and the Mixing Voice Session Subprotocol (section 1.3.4). When used in the echo voice session subprotocol it is used to send a single frame of audio received from the voice client back to the same voice client. It contains the minimum fields necessary for a speech message. When used in the mixing voice session subprotocol it is used to transmit a single packet of mixed audio to a voice client. This message is sent unordered and nonguaranteed by using the DirectPlay protocol voice message type.



- **Header (1 byte):** The common message header (as specified in section <u>2.2.1</u>). The **MessageType** field MUST be set to DVMSGID_SPEECHBOUNCE (0x60).
- **MessageNumber (1 byte):** An 8-bit unsigned integer representing this speech message's Message Number.
- **SequenceNumber (1 byte):** An 8-bit unsigned integer representing this speech message's Sequence Number.
- **SpeechData (variable):** An array of bytes containing a speech frame encoded in the currently selected codec.

2.2.2.8 Client Capability Confirmation Message

This message is used by the <u>Connection Subprotocol (section 1.3.2)</u>, and for host migration of the <u>Peer Voice Session Subprotocol (section 1.3.3)</u>. For the connection subprotocol, it is sent by the voice client to complete capability negotiation. For host migration of the Peer Voice Session Subprotocol, it is used by voice clients to communicate capabilities to the new host when a host migration is complete. This message is sent as an ordered, guaranteed message using the DirectPlay protocol voice message type.

0	1	2	3	4	5	6	7	8	9	1 0	1	2	3	4	5	6	7	8	9	2 0	1	2	3	4	5	6	7	8	9	3 0	1
			Hea	der														Pla	aye	rFla	gs										
																		Но	stO	rdeı	·ID										

Header (1 byte): The common message header (as specified in section 2.2.1). The **MessageType** field MUST be set to DVMSGID_SETTINGSCONFIRM (0x58).

PlayerFlags (4 bytes): A 32-bit unsigned integer. This represents a set of bit flags representing client audio capabilities. This field MUST be composed of the bitwise OR of zero or more of the following values.

Value	Meaning
DVPLAYERCAPS_HALFDUPLEX 0x000000001	The voice client cannot record audio and will therefore not be transmitting any encoded audio data.

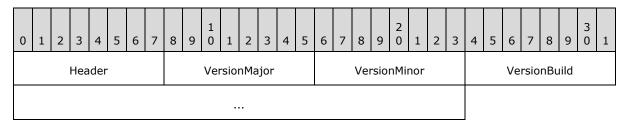
HostOrderID (4 bytes): A 32-bit unsigned integer representing the host order ID of the voice client. When host migration is enabled as described in section <u>1.3.3.1</u>, and the Client Capability Confirmation Message is used during host migration, the **HostOrderID** field MUST be set to the **Current Host Order ID** of the voice client. Otherwise, **HostOrderID** MUST be set to 0xFFFFFFFF. For more information about the **Current Host Order ID**, see sections <u>3.1.1</u> and <u>3.1.3</u>.

2.2.3 Connection Subprotocol Messages

The following messages are used only in the connection subprotocol.

2.2.3.1 Connect Request Message

When the underlying game session is peer-to-peer, this message is sent to all DirectPlay clients. When the underlying game session is **client/server**, this message is sent to the **DirectPlay host**. This message is sent as an ordered, guaranteed message by using the DirectPlay protocol voice message type.



Header (1 byte): The common message header (as specified in section 2.2.1). The **MessageType** field MUST be set to DVMSGID_CONNECTREQUEST (0x51).

VersionMajor (1 byte): An 8-bit unsigned integer. This value MUST be 0x01.

VersionMinor (1 byte): An 8-bit unsigned integer. This value MUST be 0x00.

VersionBuild (4 bytes): A 32-bit unsigned integer. This value MUST be 0x00000003.

2.2.3.2 Connect Accept Message

This message is sent by the voice server to inform the voice client of configuration of the game session. This message is sent as an ordered and guaranteed message by using the DirectPlay protocol voice message type.

0	1	2	3	4	5	6	7	8	9	1	1	2	3	4	5	6	7	8	9	2 0	1	2	3	4	5	6	7	8	9	3	1
			Hea	der	•													Se	ssio	onTy	/pe										
										Ver	sio	nMa	jor					Vei	rsic	nMi	nor					Ve	rsio	nBu	ıild		
																										Ses	ssio	nFla	ags		
																									Co	omp	res	sior	тур	ре	
															•																
															•																
																															'

Header (1 byte): The common message header (as specified in section <u>2.2.1</u>). The **MessageType** field MUST be set to DVMSGID_CONNECTACCEPT (0x56).

SessionType (4 bytes): A 32-bit unsigned integer. This value MUST be one of the following. It indicates which type of voice session is in use and, therefore, which voice session subprotocol to use when communicating for this voice session.

Value	Meaning
DVSESSIONTYPE_PEER 0x00000001	The peer-to-peer voice session type. Use the <u>Peer Voice Session Subprotocol (section 1.3.3)</u> .
DVSESSIONTYPE_MIXING 0x00000002	The mixing voice session type. Use the <u>Mixing Voice Session</u> <u>Subprotocol (section 1.3.4)</u> .
DVSESSIONTYPE_FORWARDING 0x00000003	The forwarding voice session type. Use the <u>Forwarding Voice</u> <u>Session Subprotocol (section 1.3.5)</u> .
DVSESSIONTYPE_ECHO 0x00000004	The echo voice session type. Use the Echo Voice Session Subprotocol (section 1.3.6).

VersionMajor (1 byte): An 8-bit, unsigned integer. This value MUST be 0x01.

VersionMinor (1 byte): An 8-bit, unsigned integer. This value MUST be 0x00.

VersionBuild (4 bytes): A 32-bit, unsigned integer. This value MUST be 0x00000003.

SessionFlags (4 bytes): A 32-bit, unsigned integer representing a set of bit flags that indicate the session flags for the voice session. This field SHOULD be composed of the bitwise OR of zero or more of the following.

Value	Meaning
DVSESSION_NOHOSTMIGRATION 0x00000001	Host migration (section $\underline{1.3.3.1}$) is not enabled in the current voice session. If the voice server leaves the game session, the game session will end.
DVSESSION_SERVERCONTROLTARGET 0x000000002	The target of a voice client's voice data is controlled by the voice server instead of the voice client itself.

CompressionType (16 bytes): A 16-byte GUID value indicating the **compression ID** for the codec that MUST be used for encoding voice data in this voice session. For a full description of the codecs and required parameters, see <u>Required Codecs (section 1.3.7)</u>.

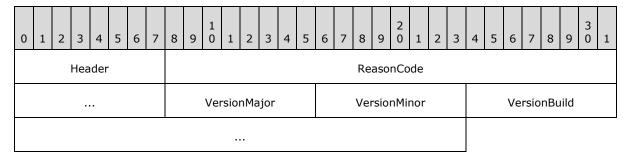
Note When the client receives the Connect Accept Message, it SHOULD check its local capabilities to ensure that it can support the specified codec. If it cannot support the specified codec, then the client will not send any more messages and MUST NOT reply with a <u>Client Capability Confirmation Message</u>.

This MUST be one of the following values.

Value	Meaning
DPVCTGUID_ADPCM 699B52C1-A885-46a8-A308- 97172419ADC7	Microsoft Adaptive Delta Pulse Code Modulation (MS-ADPCM)
DPVCTGUID_GSM 24768C60-5A0D-11d3-9BE4- 525400D985E7	Global System for Mobile Communications (GSM)
DPVCTGUID_NONE 8DE12FD4-7CB3-48ce-A7E8- 9C47A22E8AC5	Pulse Code Modulation (PCM)
DPVCTGUID_SC03 7D82A29B-2242-4f82-8F39- 5D1153DF3E41	Voxware SC03
DPVCTGUID_SC06 53DEF900-7168-4633-B47F- D143916A13C7	Voxware SC06
DPVCTGUID_TRUESPEECH D7954361-5A0B-11d3-9BE4- 525400D985E7	Truespeech
DPVCTGUID_VR12 FE44A9FE-8ED4-48bf-9D66- 1B1ADFF9FF6D	Voxware VR12

2.2.3.3 Connect Refuse Message

This message is sent by the voice server if a voice client requests to connect and the voice server is either shutting down or not yet initialized. This message is sent as an ordered and guaranteed message by using the DirectPlay protocol voice message type.



Header (1 byte): The common message header (as specified in section <u>2.2.1</u>). The **MessageType** field MUST be set to DVMSGID_CONNECTREFUSE (0x53).

ReasonCode (4 bytes): An HRESULT value indicating the reason the connection request was refused. This field MUST be set to DVERR NOTHOSTING (0x8015017B).

VersionMajor (1 byte): An 8-bit unsigned integer. This value MUST be 0x01.

VersionMinor (1 byte): An 8-bit unsigned integer. This value MUST be 0x00.

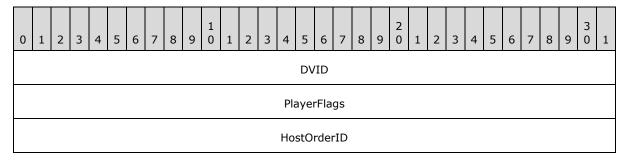
VersionBuild (4 bytes): A 32-bit unsigned integer. This value MUST be 0x00000003.

2.2.4 Peer Voice Session Subprotocol Messages

The following are messages that are specific to the Peer Voice Session Subprotocol (section 1.3.3).

2.2.4.1 Voice Client List Entry Structure

This structure is used to describe a single voice client.



DVID (4 bytes): A 32-bit unsigned integer representing the DVID of the voice client.

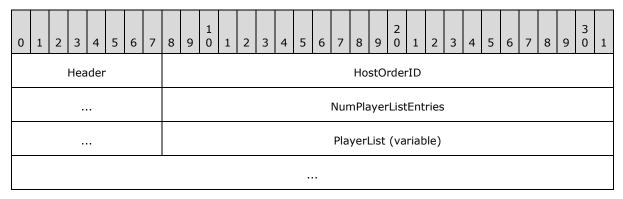
PlayerFlags (4 bytes): A 32-bit unsigned integer. This represents a set of bit flags representing client audio capabilities. This field MUST be composed of the bitwise OR of zero or more of the following values.

Value	Meaning
DVPLAYERCAPS_HALFDUPLEX 0x00000001	The voice client cannot record audio and will therefore not be transmitting any encoded audio data.

HostOrderID (4 bytes): A 32-bit unsigned integer representing the host order ID of the voice client. When host migration is enabled as described in section <u>1.3.3.1</u>, this field MUST be set to the host order ID of the voice client that is being described. Otherwise, **HostOrderID** SHOULD be set to 0xFFFFFFFF.

2.2.4.2 Voice Client List Message

This message is sent from the voice server to a voice client to provide that client with a list of all voice clients that are currently part of the voice session. If the game session is large, then the server MAY send more than one of these messages. The message is sent as an ordered, guaranteed message using the DirectPlay protocol voice message type.



Header (1 byte): The common message header (as specified in section 2.2.1). The **MessageType** field MUST be set to DVMSGID_PLAYERLIST (0x61).

HostOrderID (4 bytes): A 32-bit unsigned integer representing the host order ID of the voice client. When host migration is enabled as described in section <u>1.3.3.1</u>, this field MUST be set to the host order ID of the voice client to which the Voice Client List Message is being sent. Otherwise, **HostOrderID** SHOULD be set to 0xFFFFFFFF.

NumPlayerListEntries (4 bytes): A 32-bit unsigned integer. This value MUST indicate the length of the **PlayerList** field in the Voice Client List Message. This field will never be a value greater than 0x00000052. It is possible for this value to be 0.

PlayerList (variable): An optional array of <u>Voice Client List Entry (section 2.2.4.1)</u> structures. The number of structures present MUST equal the value of **NumPlayerListEntries**. If **NumPlayerListEntries** is 0, then there will be no data in this portion of the message.

2.2.4.3 Remove Voice Client Message

This message is sent from the voice server to a voice client to instruct it to remove a specific voice client from its list of voice clients. This message is sent ordered and guaranteed by using the DirectPlay protocol voice message type.

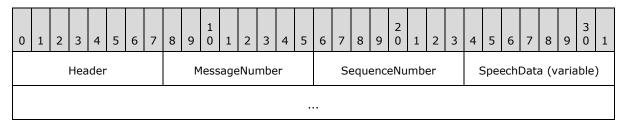
0	1	2	3	4	5	6	7	8	9	1 0	1	2	3	4	5	6	7	8	9	2	1	2	3	4	5	6	7	8	9	3	1
Header									DVID																						

Header (1 byte): The common message header (as specified in section 2.2.1). The **MessageType** field MUST be set to DVMSGID_DELETEVOICEPLAYER (0x02).

DVID (4 bytes): A 32-bit unsigned integer representing the DVID of the voice client to remove.

2.2.4.4 Speech Message

This message is sent from one voice client to another to send a single speech frame. It contains the minimum fields needed for a speech message. This message is sent unordered and nonguaranteed by using the DirectPlay protocol voice message type.



Header (1 byte): The common message header (as specified in section <u>2.2.1</u>). The **MessageType** field MUST be set to DVMSGID_SPEECH (0x55).

MessageNumber (1 byte): An 8-bit unsigned integer representing this speech message's message number.

SequenceNumber (1 byte): An 8-bit unsigned integer representing this speech message's sequence number.

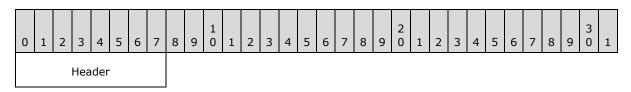
SpeechData (variable): An array of bytes containing a speech frame encoded in the currently selected codec.

2.2.4.5 Host Migration Messages

The following are messages that are specific to the <u>Peer Voice Session Subprotocol (section 1.3.3)</u> when host migration is enabled as described in section 1.3.3.1.

2.2.4.5.1 Voice Server Exited with Host Migration Message

This message is sent by the voice server when it is exiting the voice session and host migration is enabled. The message is sent ordered and guaranteed by using the DirectPlay protocol voice message type.



Header (1 byte): The common message header (as specified in section 2.2.1). The **MessageType** field MUST be set to DVMSGID_HOSTMIGRATELEAVE (0x62).

2.2.4.5.2 Host Migration Complete Message

When a host migration occurs, this message is sent when a new voice server has been successfully created and initialized. This message is sent by the new voice server to all of the voice clients in the voice session. This message is sent ordered and guaranteed by using the DirectPlay protocol voice message type.



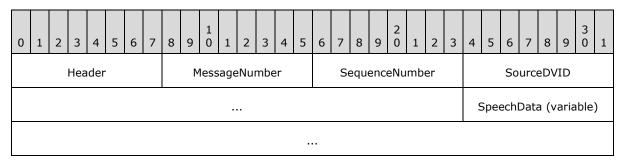
Header (1 byte): The common message header (as specified in section <u>2.2.1</u>). The **MessageType** field MUST be set to DVMSGID_HOSTMIGRATED (0x0C).

2.2.5 Forwarding Voice Session Subprotocol Messages

The following are messages that are specific to the $\underline{\text{Forwarding Voice Session Subprotocol (section } 1.3.5)}$.

2.2.5.1 Speech with From Message

This message is sent from the voice server to a voice client to relay a speech message on behalf of the voice client. It contains the minimum fields needed for a speech message as well as a DVID identifying the original voice client who sent the message. This message is sent unordered and nonguaranteed by using the DirectPlay protocol voice message type.



Header (1 byte): The common message header (as specified in section 2.2.1). The **MessageType** field MUST be set to DVMSGID_SPEECHWITHFROM (0x64).

MessageNumber (1 byte): An 8-bit unsigned integer representing this speech message's message number.

- **SequenceNumber (1 byte):** An 8-bit unsigned integer representing this speech message's sequence number.
- **SourceDVID (4 bytes):** A 32-bit unsigned integer representing the DVID of the original voice client who sent the message.
- **SpeechData (variable):** An array of bytes containing a speech frame encoded in the currently selected codec.

3 Protocol Details

3.1 Voice Client Details

3.1.1 Abstract Data Model

This section describes a conceptual model of possible data organization that an implementation maintains to participate in this protocol. The described organization is provided to facilitate the explanation of how the protocol behaves. This specification does not mandate that implementations adhere to this model as long as their external behavior is consistent with that described in this specification.

The following are abstract data items maintained by voice clients:

Voice Client List: When the voice client is operating with the <u>Peer Voice Session Subprotocol</u> (<u>section 1.3.3</u>) it maintains a list of other voice clients in the voice session. The **Voice Client List** contains the DVID and host order ID of each voice client in the voice session. Voice clients are added and removed from the list in response to messages from the voice server during connection and throughout the lifetime of the voice session.

When the voice client is operating with the <u>Forwarding Voice Session Subprotocol</u> (section 1.3.5) it maintains a list of other voice clients in the voice session. The **Voice Client List** contains the DVID of each voice client in the voice session. Voice clients are added to the list in response to a <u>Speech with From Message</u> (section 2.2.5.1) where the value of the **SourceDVID** field specifies a DVID that is not in the **Voice Client List**. Voice clients are removed from the **Voice Client List** when the voice session ends.

Current Host Order ID: When host migration is enabled as described in section $\underline{1.3.3.1}$, the voice client stores the current value of its host order ID.

Current Voice Server DVID: The DVID of the current voice server. If a host migration occurs, this value can change.

Current Voice Target List: The voice client maintains a voice target list. This list is used to target speech messages sent from the voice client. If the voice target list is empty, then speech messages are discarded rather than sent.

Jitter Buffers: When the voice client is using the Peer Voice Session Subprotocol (section 1.3.3) or the Forwarding Voice Session Subprotocol (section 1.3.5) it maintains a jitter buffer for each voice client in the **Voice Client List**. When the voice client is using any of the other voice session subprotocols, the voice client maintains a single **Jitter Buffer** for incoming speech messages from the voice server.

Current Message Number: The message number of the current voice burst. When a new voice burst is started, this value is incremented by one.

Current Sequence Number: The sequence number of the next speech message being sent within the current voice burst. When a new voice burst is started, this value is reset to 0.

3.1.2 Timers

The **Connection Retry Timer** is created when the voice client begins its connect sequence. It expires every 1,250 ms or when the voice client completes a successful connection with the <u>Connection Subprotocol (section 1.3.2)</u>.

The **Connection Request Timer** is created when the voice client begins its connect sequence. It expires after 30,000 ms or when the voice client completes a successful connection with the Connection Subprotocol.

The **Speech Data Transmission Timer** expires on the period indicated by the currently selected codec as described by the Frame Size (milliseconds of data) column in the list of codecs specified in section 1.3.7.

3.1.3 Initialization

The underlying game session MUST be established before the voice client can begin operation. In addition, the following MUST occur:

- The **Voice Client List** is set to empty.
- Current Host Order ID is set to 0xFFFFFFFF.
- **Current Voice Server DVID** is set to 0 if the game session is peer-to-peer or the DVID of the voice server if the game session is in client/server mode.
- Current Voice Target List is set to empty.
- Jitter Buffers are initialized.
- Current Message Number is set to 0.
- Current Sequence Number is set to 0.

3.1.4 Higher-Layer Triggered Events

The following are events that can be triggered by a higher level:

Disconnect Request: The higher level can initiate a disconnection from the voice session. This will cause a <u>Client Disconnect Confirmation Message (section 2.2.2.3)</u> to be sent to the voice server. This will also halt the transmission of speech messages.

Start Voice Burst: The higher level can start a voice burst. When a voice burst is started, speech messages are transmitted until the voice burst is stopped. When a voice burst is started, the **Current Message Number** is incremented by one and the **Current Sequence Number** is reset to 0. If the **Current Voice Target List** is empty, starting a voice burst has no effect.

Stop Voice Burst: The higher level can stop a voice burst. When a voice burst is stopped, speech messages stop transmitting and the sequence number is no longer incremented.

Change Voice Client List: The higher level can modify the **Current Voice Target List**. If the voice target list is emptied by the higher level and a voice burst is being transmitted, the voice burst will stop transmitting.

3.1.5 Processing Events and Sequencing Rules

3.1.5.1 Connection Subprotocol

3.1.5.1.1 Handling Unrecognized Messages

If an unrecognized or malformed message is received, it is ignored.

3.1.5.1.2 Sending Connect Request Message

The structure and fields of the <u>Connect Request Message</u> are specified in section <u>2.2.3.1</u>. This message is handled differently depending on the underlying game session type:

Peer-to-peer: The message is sent to all DirectPlay clients.

Client/server: The message is sent to the DirectPlay session host.

The client MUST send this message before any other messages.

3.1.5.1.3 Receiving Connect Accept Message

The structure and fields of the Connect Accept Message are specified in section 2.2.3.2.

This MUST be the first message a voice client receives from a voice server in the situation where the voice server accepts the connect request from the voice client. The client MUST receive this message only after it has successfully sent a <u>Connect Request Message</u>. The client processes only the first Connect Accept Message it receives and ignores any others it receives.

When the client receives this message it SHOULD check its local capabilities to ensure that it can support the specified codec. If it cannot support the specified codec, then the client will not send any more messages. If the client can support the specified codec, it SHOULD reply with a <u>Client Capability Confirmation Message</u>.

The voice client SHOULD update the value of its **Current Voice Server DVID** to match the DVID of the sender of the Connect Accept Message. The DVID value is determined differently depending on the DirectPlay Protocol version.<a><1>

3.1.5.1.4 Receiving Connect Refuse Message

The structure and fields of the Connect Refuse Message are specified in section 2.2.3.3.

This message MUST be the first message a voice client receives from a voice server in the situation where the voice server refuses the connect request from the voice client. The voice client MUST receive this message only after it has successfully sent a <u>Connect Request Message</u>. The client processes only the first Connect Refuse Message it receives and ignores any others it receives.

When the client receives this message, it SHOULD stop communicating. The **ReasonCode** field from the Connect Refuse Message can optionally be passed up to higher layers to indicate the cause of the failure.

3.1.5.1.5 Sending a Client Capability Confirmation Message

The structure and fields of the <u>Client Capability Confirmation Message</u> are specified in section 2.2.2.8.

This message MUST be sent only after a <u>Connect Accept Message</u> has been received. After sending this message, the voice client starts using the voice session subprotocol specified in the **SessionType** field of the Connect Accept Message. In the Client Capability Confirmation Message, the **HostOrderID** field MUST be set to 0xFFFFFFFF.

3.1.5.2 Common Messages for All Voice Session Subprotocols

3.1.5.2.1 Receiving a Session Lost Message

The structure and fields of the <u>Session Lost Message</u> are specified in section <u>2.2.2.1</u>. This message MUST come from the current voice server that is identified by the **Current Voice Server DVID**.

This message indicates that the voice session has ended. The voice client SHOULD ignore all messages after this message is received and stop sending messages. If the voice client is currently awaiting a <u>Client Disconnect Confirmation Message</u>, this message stops waiting.

3.1.5.2.2 Receiving a Set Client Voice Target Message

The structure and fields of the <u>Set Client Voice Target Message</u> are specified in section <u>2.2.2.5</u>. This message MUST come from the current voice server that is identified by the current voice server DVID.

This message is sent by the voice server to the voice client to update the **Current Voice Target List**. The message SHOULD be processed only if the game session is running Server Controlled Targeting.

When the message is processed the voice client SHOULD replace its **Current Voice Target List** with the list of voice targets in this message. All speech messages transmitted after this point SHOULD use the new set of targets.

3.1.5.2.3 Sending a Client Disconnect Request Message

The structure and fields of the Client Disconnect Request Message are specified in section 2.2.2.2.

This message is sent by the voice client to the voice server when the higher level indicates that the voice client SHOULD disconnect. When this message is sent, the voice client stops any currently transmitting voice bursts. The voice client then waits for a <u>Client Disconnect Confirmation Message</u>. If a <u>Session Lost Message</u> or a Client Disconnect Confirmation Message is received while waiting, the voice client stops waiting. If a <u>Host Migration Complete Message</u> is received while waiting, and host migration is enabled as described in section <u>1.3.3.1</u>, then the voice client retransmits the Client Disconnect Request Message.

3.1.5.2.4 Receiving a Client Disconnect Confirmation Message

The structure and fields of the <u>Client Disconnect Confirmation Message</u> are specified in section <u>2.2.2.3</u>. This message MUST come from the current voice server that is identified by the **Current Voice Server DVID**.

This message indicates that the current voice server has received the client's request to disconnect. When this message is received, the voice client SHOULD cease all communications.

3.1.5.2.5 Receiving an Add Voice Client Message

The structure and fields of the <u>Add Voice Client Message</u> are specified in section <u>2.2.2.4</u>. This message MUST come from the current voice server that is identified by the **Current Voice Server DVID**.

The client SHOULD add the voice client described by the Add Voice Client Message into its **Voice Client List**. Duplicate entries in the **Voice Client List** SHOULD be ignored.

If the voice session is running the <u>Mixing Voice Session Subprotocol (section 1.3.4)</u>, this message is also used to signal the voice client that they can start transmitting speech messages if a voice burst is active and there is a nonempty **Current Voice Target List**.

3.1.5.3 Peer Voice Session Subprotocol

The <u>Peer Voice Session Subprotocol (section 1.3.3)</u> is used by the voice client only after it has received a <u>Connect Accept Message</u> and responded with a <u>Client Capability Confirmation Message</u>. The peer voice session subprotocol is used when the **SessionType** field of the Connect Accept Message is set to DVSESSIONTYPE PEER (0x00000001).

3.1.5.3.1 Handling Unrecognized Message

If an unrecognized or malformed message is received, it is ignored.

3.1.5.3.2 Receiving a Voice Client List Message

The structure and fields of the <u>Voice Client List Message</u> are specified in section <u>2.2.4.2</u>. This message MUST come from the current voice server that is identified by the **Current Voice Server DVID**.

The client SHOULD iterate through the list of voice clients in the Voice Client List Message and add each of them to the **Voice Client List**. Duplicate entries in the **Voice Client List** SHOULD be ignored.

3.1.5.3.3 Receiving a Remove Voice Client Message

The structure and fields of the <u>Remove Voice Client Message</u> are specified in section <u>2.2.4.3</u>. This message MUST come from the current voice server that is identified by the **Current Voice Server DVID**.

The voice client SHOULD remove the voice client identified by the Remove Voice Client Message from its **Voice Client List**. If the specified voice client is already removed, this message will be safely ignored.

3.1.5.3.4 Sending a Speech Message

The structure and fields of the Speech Message are specified in section 2.2.4.4.

When the **Speech Data Transmission Timer** expires, if a voice burst is active, the next speech message is sent. The Speech Message is sent directly by the voice client to the voice clients in the **Current Voice Target List**. Speech Message SHOULD NOT be sent before the <u>Voice Client List Message</u> is received. Speech messages SHOULD NOT be sent after the <u>Client Disconnect Request Message</u> is sent to the voice server.

3.1.5.3.5 Receiving a Speech Message

The structure and fields of the Speech Message are specified in section 2.2.4.4.

A Speech Message is directly received from other voice clients. The speech message SHOULD be placed in the Jitter Buffer of the voice client it came from. The voice client SHOULD ignore Speech messages from Voice Clients that are not yet present in the Voice Client List.

3.1.5.3.6 Host Migration

3.1.5.3.6.1 Receiving a Voice Server Exited with Host Migration Message

The structure and fields of the <u>Voice Server Exited with Host Migration Message</u> are specified in section 2.2.4.5.1.

This message indicates that the voice server is exiting the game session and that host migration is enabled in the voice session. See section $\underline{1.3.3.1}$ for information about what the voice client SHOULD do in response to the message.

3.1.5.3.6.2 Receiving a Host Migration Complete Message

The structure and fields of the Host Migration Complete Message are specified in section 2.2.4.5.2. This message MUST come from the current voice server that is identified by the **Current Voice Server DVID.**

This message indicates that the voice server has exited the game session, a new voice server has been elected, and it has successfully initialized the new voice server. The voice client MUST respond to this message with a <u>Client Capability Confirmation Message</u> sent to the new voice server. If this message is received from a client that is not the newly elected host, it is ignored.

3.1.5.3.6.3 Sending a Client Capability Confirmation Message

The structure and fields of the <u>Client Capability Confirmation Message</u> are specified in section <u>2.2.2.8</u>. This message MUST be sent to the current voice server that is identified by the **Current Voice Server DVID**.

The voice client will send a Client Capability Confirmation Message to the new voice server when either a <u>Host Migration Complete Message (section 2.2.4.5.2)</u> or a <u>Voice Server Exited with Host Migration Message (section 2.2.4.5.1)</u> is received. The Client Capability Confirmation Message MUST have the **HostOrderID** field set to the **Current Host Order ID** of the voice client.

3.1.5.4 Mixing Voice Session Subprotocol

3.1.5.4.1 Handling Unrecognized Messages

If an unrecognized or malformed message is received, it is ignored.

3.1.5.4.2 Receiving a Speech with Bounce Message

The structure and fields of the <u>Speech with Bounce Message</u> are specified in section <u>2.2.2.7</u>. This message MUST come from the current voice server, which is identified by the **Current Voice Server DVID**. The voice client MUST pass the message to the jitter buffer.

3.1.5.4.3 Sending a Speech with Target Message

The structure and fields of the <u>Speech with Target Message</u> are specified in section <u>2.2.2.6</u>. This message MUST be sent to the current voice server that is identified by the **Current Voice Server DVID**.

When the **Speech Data Transmission Timer** expires, if a voice burst is active, the next Speech with Target Message is sent. The Speech with Target Message is sent directly by the voice client to the voice server and the clients in the **Current Voice Target List**. Speech with Target Messages SHOULD NOT be sent before the <u>Client Capability Confirmation Message</u> is sent. Speech with Target

Messages SHOULD NOT be sent after the $\underline{\text{Client Disconnect Request Message}}$ is sent to the voice server.

3.1.5.5 Forwarding Voice Session Subprotocol

3.1.5.5.1 Handling Unrecognized Messages

If an unrecognized or malformed message is received, it is ignored.

3.1.5.5.2 Receiving a Speech with From Message

The structure and fields of the <u>Speech with From Message</u> are specified in section <u>2.2.5.1</u>. This message MUST come from the current voice server that is identified by the **Current Voice Server DVID**.

The voice client SHOULD take the Speech with From Message and put it into the jitter buffer for the voice client identified in the **SourceDVID** field. However, if a voice client with the DVID value specified in **SourceDVID** does not exist, the voice client should add a new voice client entry in the Voice Client List.

3.1.5.5.3 Sending a Speech with Target Message

The structure and fields of the <u>Speech with Target Message</u> are specified in section <u>2.2.2.6</u>. This message MUST be sent to the current voice server that is identified by the **Current Voice Server DVID**.

When the **Speech Data Transmission Timer** expires, if a voice burst is active, the next Speech with Target Message is sent. The Speech with Target Message is sent directly by the voice client to the voice server and the voice clients in the **Current Voice Target List**. Speech with Target Messages SHOULD NOT be sent before the <u>Client Capability Confirmation Message</u> is sent. Speech with Target Messages SHOULD NOT be sent after the <u>Client Disconnect Request Message</u> is sent to the voice server.

3.1.5.6 Echo Voice Session Subprotocol

3.1.5.6.1 Handling Unrecognized Messages

If an unrecognized or malformed message is received, it is ignored.

3.1.5.6.2 Sending a Speech Message

The structure and fields of the **Speech Message** are specified in section 2.2.4.4.

When the **Speech Data Transmission Timer** expires, if a voice burst is active, the next speech message is sent. The speech message is sent directly to the voice server. Speech messages SHOULD NOT be sent after the Client Disconnect Request Message is sent to the voice server.

3.1.5.6.3 Receiving a Speech with Bounce Message

The structure and fields of the <u>Speech with Bounce Message</u> are specified in section <u>2.2.2.7</u>. This message MUST come from the current voice server, which is identified by the **Current Voice Server DVID**. The voice client MUST pass the message to the jitter buffer.

3.1.6 Timer Events

When the **Connection Retry Timer** expires, the voice client will resend the <u>Connection Request Message (section 2.2.3.1)</u>. If the **Connection Request Timer** expires, the voice client will fail its connection attempt.

When the **Speech Data Transmission Timer** expires, the voice client checks to see whether a voice burst is active and if it is, it sends the next speech message. The exact type of message sent to transmit the speech message depends on the voice session subprotocol.

3.1.7 Other Local Events

When the DirectPlay protocol indicates that a DirectPlay client has left the voice session for any reason, the voice clients check to see whether the DirectPlay client that left was the voice session host (voice server). If the DirectPlay client that left was the voice server and host migration is enabled, host migration is performed as specified in section <u>1.3.3.1</u>. If the DirectPlay client that left was the voice server and host migration is not enabled, the DirectPlay Voice Protocol will terminate all sending and receiving.

When the DirectPlay protocol indicates that connectivity with the DirectPlay voice session has been lost, the DirectPlay Voice Protocol will terminate all sending and receiving.

3.2 Voice Server Details

3.2.1 Abstract Data Model

This section describes a conceptual model of possible data organization that an implementation maintains to participate in this protocol. The described organization is provided to facilitate the explanation of how the protocol behaves. This specification does not mandate that implementations adhere to this model as long as their external behavior is consistent with that described in this specification.

Note In a peer-to-peer voice session, the voice client maintains the abstract data items identified in section 3.1.1. In a client/server voice session, the voice server maintains both the abstract data items identified in section 3.1.1, as well as those listed in this topic. Although the abstract data items identified in section 3.1.1 use the same names as those listed in this topic, there is no internal conflict. In a client/server configuration, the voice server maintains the abstract data items identified in this topic from the perspective of a voice server, while the items listed in section 3.1.1 are maintained from the perspective of the voice server as a **player** in the voice session, and therefore, as a voice client. Differentiation between the similarly named abstract data items is maintained internally by DirectPlay.

The following are abstract data items maintained by the voice server:

Voice Client List: A list of voice clients in the voice session. The Voice Client List contains the DVID and host order ID of each voice client in the voice session.

Next Host Order ID: When host migration is enabled as described in section 1.3.3.1, the voice server stores the value of the next host order ID.

Client Voice Target List: The voice server maintains a voice target list for each voice client in the voice session when server-controlled targeting is enabled. This list is used to target speech messages sent from the voice client. If the voice target list is empty, then speech messages are discarded rather than sent.

Jitter Buffers: When the voice server is using the <u>Mixing Voice Session Subprotocol (section 1.3.4)</u>, it maintains a jitter buffer for each voice client in the voice session.

Current Message Number: When the voice server is using the Mixing Voice Session Subprotocol (section 1.3.4), this contains the message number of the current voice burst. This value is stored per voice client. When a new voice burst to a voice client is started, this value is incremented by one for the specific voice client.

Current Sequence Number: When the voice server is using the Mixing Voice Session Subprotocol (section 1.3.4), this contains the sequence number of the next speech message being sent within the current voice burst. This value is stored per voice client. When a new voice burst is started, this value is reset to 0.

3.2.2 Timers

When the voice server is using the <u>Mixing Voice Session Subprotocol (section 1.3.4)</u>, a **Speech Data Transmission Timer** is created. It expires on the period indicated by the currently selected codec as specified by the Frame Size (ms of data) column in the list of codecs in section 1.3.7.

3.2.3 Initialization

The underlying game session MUST be established before the voice client can begin operation. In addition, the following MUST occur:

- Voice Client List is set to empty.
- Next Host Order ID is set to 0 if host migration is enabled as described in section 1.3.3.1.
- Current Voice Target List is set to empty for each voice client if server-controlled targeting is enabled.
- **Jitter Buffers** are initialized if the voice session is using the <u>Mixing Voice Session Subprotocol</u> (section 1.3.4).
- **Current Message Number** is set to 0 for all voice clients if the voice session is using the Mixing Voice Session Subprotocol (section 1.3.4).
- **Current Sequence Number** is set to 0 for all voice clients if the voice session is using the Mixing Voice Session Subprotocol (section 1.3.4).

3.2.3.1 Initialization with Host Migration

When host migration is enabled as described in section <u>1.3.3.1</u>, a voice server will be created by a voice client when host migration occurs. The voice server SHOULD start with the **Voice Client List** containing the list of clients for the voice client. The voice server SHOULD also initialize the **Next Host Order ID** to the highest host order ID in the **Voice Client List** plus 255.

3.2.4 Higher-Layer Triggered Events

The following are events that can be triggered by a higher level:

Shutdown Request: The higher level can initiate a shutdown for the voice session. This will cause a <u>Session Lost Message (section 2.2.2.1)</u> to be sent to all voice clients if host migration is disabled. If host migration is enabled as described in section <u>1.3.3.1</u>, then this will cause a <u>Voice Server Exited with Host Migration (section 2.2.4.5.1)</u>. It is also possible to disable host migration before shutdown to cause a voice session to stop without migrating the host.

Change Voice Client List: The higher level can modify the **Current Voice Target List** for a specific voice client if Server Controlled Targeting is enabled. This will trigger a <u>Set Client Voice Target Message (section 2.2.2.5)</u> to be sent to the voice client.

3.2.5 Processing Events and Sequencing Rules

3.2.5.1 Connection Subprotocol

3.2.5.1.1 Handling Unrecognized Messages

If an unrecognized or malformed message is received, it is ignored.

3.2.5.1.2 Receiving Connect Request Message

The structure and fields of the Connect Request Message are specified in section 2.2.3.1.

Voice clients send this message to request that the connection process with the voice server start. This MUST be the first message sent to a voice server from a new voice client. Voice clients MAY send more than one of these messages during the connection process.

The voice server MUST respond to this message with a <u>Connect Accept Message (section 2.2.3.2)</u> if the voice server is ready to communicate with voice clients. If the voice server responds with a Connect Accept Message, it does not need to respond to any further Connect Request Messages received from a voice client. If the voice server is not ready to communicate with voice clients, it SHOULD respond with a <u>Connect Refuse Message (section 2.2.3.3)</u>.

3.2.5.1.3 Sending Connect Accept Message

The structure and fields of the Connect Accept Message are specified in section 2.2.3.2.

The voice server responds directly to a voice client with this message after receiving a Connect Request Message (section 2.2.3.1) if the voice server is ready to accept connections.

3.2.5.1.4 Sending Connect Refuse Message

The structure and fields of the Connect Refuse Message are specified in section 2.2.3.3.

The voice server responds directly to a voice client with this message after receiving a <u>Connect Request Message (section 2.2.3.1)</u> if the voice server is not ready to accept connections.

3.2.5.1.5 Receiving a Client Capability Confirmation Message

The structure and fields of the <u>Client Capability Confirmation Message</u> are specified in section 2.2.2.8.

The voice client will send the voice server a Client Capability Confirmation Message when it has confirmed that it can support the type of voice session subprotocol and codec that the voice server is using. Once this message is received from a voice client, the voice server can start talking the specific voice session subprotocol with the voice client. The voice server SHOULD also take the following steps:

- Add the specified voice client to the Voice Client List.
- If host migration is enabled as described in section <u>1.3.3.1</u>:

- Assign the value of the Next Host Order ID to the new voice client.
- Increment the Next Host Order ID.
- If the voice client presents a host order ID that is not equal to 0xFFFFFFFF and exceeds the current value of **Next Host Order ID**, the **Next Host Order ID** is incremented by 255.
- If the voice server is running in <u>Mixing Voice Session Subprotocol (section 1.3.4)</u> it SHOULD initialize the jitter buffer for the individual voice client.

3.2.5.2 Common Message for All Voice Session Subprotocols

3.2.5.2.1 Sending a Session Lost Message

The structure and fields of the Session Lost Message are specified in section 2.2.2.1.

The voice server sends this message to all voice clients in the voice session when the voice server is shutting down and host migration (section 1.3.3.1) is not enabled. Once this message is sent, the voice server SHOULD no longer respond to messages from voice clients.

3.2.5.2.2 Sending a Set Client Voice Target Message

The structure and fields of the <u>Set Client Voice Target Message</u> are specified in section <u>2.2.2.5</u>.

The voice server sends a Set Client Voice Target Message when the higher level triggers a **Change Voice Client List** event.

3.2.5.2.3 Receiving a Client Disconnect Request Message

The structure and fields of the Client Disconnect Request Message are specified in section 2.2.2.2.

The voice client sends this message to the voice server when it wants to disconnect gracefully from the voice session. The voice server SHOULD remove the voice client from the **Voice Client List**. If the voice server is running the <u>Peer Voice Session Subprotocol (section 1.3.3)</u>, the voice server will also send a <u>Remove Voice Client Message (section 2.2.4.3)</u> to all the voice clients. The voice server will then respond to the sender of this message with a <u>Client Disconnect Confirmation (section 2.2.2.3)</u> message.

3.2.5.2.4 Sending a Client Disconnect Confirmation Message

The structure and fields of the <u>Client Disconnect Confirmation Message</u> are specified in section <u>2.2.2.3</u>.

The voice server sends this message to the voice client in response to a <u>Client Disconnect Request Message (section 2.2.2.2)</u>.

3.2.5.3 Peer Voice Session Subprotocol

3.2.5.3.1 Handling Unrecognized Messages

If an unrecognized or malformed message is received, it is ignored.

3.2.5.3.2 Sending a Voice Client List Message

The structure and fields of the Voice Client List Message are specified in section 2.2.4.2.

44 / 56

The voice server sends the voice client a list of the active voice clients in the voice session including the voice client this message is sent to. The voice server sends the list using one or more Voice Client List Messages. Each individual message can hold the information for up to 0x52 voice clients. If there are more than 0x52 voice clients, then one Voice Client List Message is also sent for each of the 0x52 voice clients and one for any remaining voice clients. After the voice server has sent the last Voice Client List Message to the voice client needed to provide the full voice client list, an Add Voice Client Message (section 2.2.2.4) is sent to all voice clients in the voice session.

3.2.5.3.3 Sending an Add Voice Client Message

The structure and fields of the Add Voice Client Message are specified in section 2.2.2.4.

The voice server sends the Add Voice Client Message to all voice clients in the game session to indicate that a new voice client has joined the voice session. This message is sent after the <u>Voice Client List Messages</u> are sent to the individual voice client.

3.2.5.3.4 Sending a Remove Voice Client Message

The structure and fields of the Remove Voice Client Message are specified in section 2.2.4.3.

The voice server sends the Remove Voice Client Message to all voice clients in the game session when a voice client has left the game session. If the voice client leaves the game session gracefully by sending a <u>Client Disconnect Request Message (section 2.2.2.2)</u>, then this message is sent after the <u>Client Disconnect Confirmation Message (section 2.2.2.3)</u> is sent to the voice client. If the voice client is removed from the game session through a notification from the DirectPlay layer, then this message is sent after the notification is received.

3.2.5.3.5 Host Migration

3.2.5.3.5.1 Sending a Voice Server Exited with Host Migration Message

The structure and fields of the <u>Voice Server Exited with Host Migration Message</u> are specified in section 2.2.4.5.1.

The voice server sends this message to all voice clients when the voice server shuts down. The voice server can ignore all messages after this message is sent.

3.2.5.3.5.2 Sending a Host Migration Complete Message

The structure and fields of the Host Migration Complete Message are specified in section 2.2.4.5.2.

When a new voice server is created by a voice client and is ready to receive traffic, it sends this message to all voice clients in the game session.

3.2.5.3.5.3 Receiving a Client Capability Confirmation Message

The structure and fields of the <u>Client Capability Confirmation Message</u> are specified in section <u>2.2.2.8</u>.

When voice clients determine that a host migration is occurring, they send a Client Capability Confirmation Message to the new voice server. If the new voice server does not recognize the voice client, the voice server processes the message as if it were receiving a Client Capability Confirmation Message from the <u>Connection Subprotocol (section 1.3.2)</u>.

3.2.5.4 Mixing Voice Session Subprotocol

3.2.5.4.1 Handling Unrecognized Messages

If an unrecognized or malformed message is received, it is ignored.

3.2.5.4.2 Sending an Add Voice Client Message

The structure and fields of the Add Voice Client Message are specified in section 2.2.2.4.

The voice server sends an Add Voice Client Message after they have received the <u>Client Capability</u> Confirmation Message (section 2.2.2.8) during the <u>Connection Subprotocol</u> (section 1.3.2).

3.2.5.4.3 Sending a Speech with Bounce Message

The structure and fields of the <u>Speech with Bounce Message</u> are specified in section <u>2.2.2.7</u>.

When the **Speech Data Transmission Timer** expires, the voice server does the following for each voice client:

- Checks the jitter buffer for each of the other voice clients to see if any of them have a speech message to send to the voice client. If no other voice clients have a speech message for the voice client, the voice server moves onto the next voice client.
- Decompresses each of the voice messages that are intended for the voice client using the codec in use by this game session.
- Mixes the audio to create a single voice message that combines all the voice messages.
- Compresses the combined voice message by using the codec in use by this game session.
- Transmits the combined voice message by using a Speech with Bounce Message to the voice client.

3.2.5.4.4 Receiving a Speech with Target Message

The structure and fields of the Speech with Target Message are specified in section 2.2.2.6.

When the voice server receives a Speech with Target Message from a voice client, it places the enclosed speech message and the list of targets into the jitter buffer for the originating voice client.

3.2.5.5 Forwarding Voice Session Subprotocol

3.2.5.5.1 Handling Unrecognized Messages

If an unrecognized or malformed message is received, it is ignored.

3.2.5.5.2 Receiving a Speech with Target Message

The structure and fields of the Speech with Target Message are specified in section 2.2.2.6.

When the voice server receives a Speech with Target Message from a voice client, it creates a new <u>Speech with From Message (section 2.2.5.1)</u> and copies the **SpeechData**, **MessageNumber**, and **SequenceNumber** fields from the Speech with Target Message. The voice server then copies the DVID of the voice client that sent the message into the **SourceDVID** field of the new Speech with

From Message. The Speech with From Message is then sent to the list of DVIDs from the **TargetDVIDs** field of the Speech with Target Message.

3.2.5.5.3 Sending a Speech with From Message

The structure and fields of the <u>Speech with From Message</u> are specified in section <u>2.2.5.1</u>. See <u>Receiving a Speech with Target Message</u> (section <u>3.2.5.5.2</u>) for information about this message.

3.2.5.6 Echo Voice Session Subprotocol

3.2.5.6.1 Handling Unrecognized Messages

If an unrecognized or malformed message is received, it is ignored.

3.2.5.6.2 Receiving a Speech Message

The structure and fields of the Speech Message are specified in section 2.2.4.4.

When the voice server receives a **Speech Message** it immediately sends a <u>Speech with Bounce</u> <u>Message (Section 2.2.2.7)</u> back to the originating voice client. The **MessageNumber**, **SequenceNumber**, and **SpeechData** fields are copied from the contents of the Speech Message.

3.2.5.6.3 Sending a Speech with Bounce Message

The structure and fields of the <u>Speech with Bounce Message</u> are specified in section <u>2.2.2.7</u>. See <u>Receiving a Speech Message</u> (section <u>3.2.5.6.2</u>) for information about this message.

3.2.6 Timer Events

When the voice server is using the <u>Mixing Voice Session Subprotocol (section 1.3.4)</u> a **Speech Data Transmission Timer** is created. It expires on the period indicated by the currently selected codec as specified by the frame size (ms of data) column in the list of codecs in section 1.3.7.

When the **Speech Data Transmission Timer** expires, the next <u>Speech with Bounce Message</u> (<u>section 2.2.2.7</u>) is sent to each voice client in the voice session (if there is one). For additional information, see <u>Sending a Speech with Bounce Message</u> (<u>section 3.2.5.4.3</u>).

3.2.7 Other Local Events

When the DirectPlay protocol indicates that a DirectPlay client has left the game session for any reason, the voice server will check to see whether the DirectPlay client was one of the voice clients. If the DirectPlay client was one of the voice clients, then the voice server removes it from the voice client list. If the <u>Peer Voice Session Subprotocol (section 1.3.3)</u> is being used, then a <u>Remove Voice Client Message</u> is sent to all voice clients.

When the DirectPlay protocol indicates that connectivity with the DirectPlay game session has been lost, the DirectPlay Voice Protocol will terminate all sending and receiving.

4 Protocol Examples

4.1 Successful Connect Sequence

The following examples demonstrate successful connect sequences.

Connect Request Message (section 2.2.3.1):

DirectPlay protocol, Client to Server, Guaranteed and Ordered

```
00000000 51 01 00 03 00 00 00

51 -> MessageType = DVMSGID_CONNECTREQUEST = 0x51

01 -> VersionMajor = 0x01

00 -> VersionMinor = 0x00

03 00 00 00 -> VersionBuild = 0x00000003
```

Connect Accept Message (section 2.2.3.2):

DirectPlay protocol, Server to Client, Guaranteed and Ordered

```
00000000 56 01 00 00 00 01 00 03

00000008 00 00 00 00 00 00 00 9B

00000010 A2 82 7D 42 22 82 4F 8F

00000018 39 5D 11 53 DF 3E 41

56 -> MessageType = DVMSGID_CONNECTACCEPT = 0x56

01 00 00 00 -> SessionType = DVSESSIONTYPE_PEER = 0x00000001

01 -> VersionMajor = 0x01

00 -> VersionMinor = 0x00

03 00 00 00 -> VersionBuild = 0x00000003

00 00 00 00 -> Session Flags = 0x00000000

9B A2 82 7D 42 22 82 4F 8F 39 5D 11 53 DF 3E 41 -> CompressionType = DPVCTGUID SC03 {7D82A29B-2242-4F82-8F39-5D1153DF3E41}
```

Client Capability Confirmation Message (section 2.2.2.8):

DirectPlay protocol, Client to Server, Guaranteed and Ordered

```
00000000 58 00 00 00 FF FF FF FF

58 -> MessageType = DVMSGID_SETTINGSCONFIRM = 0x58

00 00 00 00 -> PlayerFlags = 0x00000000

FF FF FF FF -> HostOrderID = 0xFFFFFFFF
```

At this point the voice server starts communicating with the <u>Peer Voice Session Subprotocol (section</u> 1.3.3).

Voice Client List Message (section 2.2.4.2):

DirectPlay protocol, Server to Client, Guaranteed and Ordered

48 / 56

[MC-DPLVP] — v20131025 DirectPlay Voice Protocol

Copyright © 2013 Microsoft Corporation.

Release: Friday, October 25, 2013

```
61 -> MessageType = DVMSGID_PLAYERLIST = 0x61
01 00 00 00 -> HostOrderID = 0x00000001
02 00 00 00 -> NumPlayerListEntries = 0x00000002
AE F4 42 59 -> Voice Client[0] DVID = 0x5942F4AE
00 00 00 00 -> Voice Client[0] PlayerFlags = 0x00000000
01 00 00 00 -> Voice Client[0] Host Order ID = 0x00000001
AE F4 52 59 -> Voice Client[1] DVID = 0x5952F4AE
00 00 00 00 -> Voice Client[1] PlayerFlags = 0x00000000
00 00 00 00 -> Voice Client[1] PlayerFlags = 0x00000000
```

Add Voice Client Message (section 2.2.2.4):

DirectPlay protocol, Server to Server, Guaranteed and Ordered

```
00000000 01 AE F4 42 59 00 00 00

00000008 00 01 00 00 00

01 -> MessageType = DVMSGID_CREATEVOICEPLAYER = 0x01

AE F4 42 59 -> DVID = 0x5942F4AE

00 00 00 00 -> PlayerFlags = 0x00000000

01 00 00 00 -> HostOrderID = 0x00000001
```

5 Security

5.1 Security Considerations for Implementers

The DirectPlay Voice Protocol does not provide any specific security features. Following are some considerations implementers should be aware of:

- Check all packets to ensure that they are of the proper length and that they contain valid values.
- Do not allocate any resources for a voice client until a <u>Client Capability Confirmation Message</u> (section 2.2.2.8) has been received.

5.2 Index of Security Parameters

None.

6 Appendix A: Product Behavior

The information in this specification is applicable to the following Microsoft products or supplemental software. References to product versions include released service packs:

- Windows XP operating system
- Windows Server 2003 operating system

Exceptions, if any, are noted below. If a service pack or Quick Fix Engineering (QFE) number appears with the product version, behavior changed in that service pack or QFE. The new behavior also applies to subsequent service packs of the product unless otherwise specified. If a product edition appears with the product version, behavior is different in that product edition.

Unless otherwise specified, any statement of optional behavior in this specification that is prescribed using the terms SHOULD or SHOULD NOT implies product behavior in accordance with the SHOULD or SHOULD NOT prescription. Unless otherwise specified, the term MAY implies that the product does not follow the prescription.

<1> Section 3.1.5.1.3: In DirectPlay 4, the Connect Accept Message arrives as type DPSP_MSG_VOICE ([MC-DPL4CS] section 2.2.54). This message type includes the dwIDFrom field that identifies the player ID of the source for the voice data. The value of the dwIDFrom field is passed up to the voice layer of the DirectPlay Protocol and becomes the DVID of the sender of the Connect Accept Message.

In DirectPlay 8, whenever any voice message is passed up to the voice layer of the DirectPlay Protocol, the **DPNID** of the sender of the message is always included. The value of the **DPNID** becomes the DVID of the sender of the Connect Accept Message.

7 Change Tracking

No table of changes is available. The document is either new or has had no changes since its last release.

8 Index

A	sending Connect Refuse Message 43
Abstract data model	D
voice client 34	
voice server 41	Data model - abstract
Add Voice Client packet 23	voice client 34
Applicability 17	voice server 41
С	E
Capability negotiation 17	Echo voice session subprotocol
Change tracking 52	overview 15
Client	voice client
abstract data model 34	handling unrecognized messages 40
higher-layer triggered events 35	receiving Speech with Bounce Message 40
initialization 35	sending Speech Message 40
local events 41	voice server
message processing	handling unrecognized messages 47
common messages for all voice session	receiving Speech Message 47
subprotocols 37	sending Speech with Bounce Message 47
connection subprotocol 35	Examples - successful connect sequences 48
echo voice session subprotocol 40	Examples Successful connect sequences 40
forwarding voice session subprotocol 40	F
mixing voice session subprotocol 39	•
peer voice session subprotocol 38	Fields - vendor-extensible 18
sequencing rules	Forwarding voice session subprotocol
common messages for all voice session	messages 32
subprotocols 37	overview 15
connection subprotocol 35	voice client
echo voice session subprotocol 40	handling unrecognized messages 40
forwarding voice session subprotocol 40	receiving Speech with From Message 40
mixing voice session subprotocol 39	sending Speech with Target Message 40
peer voice session subprotocol 38	voice server
timer events 41	handling unrecognized messages 46
timers 34	receiving Speech with Target Message 46
Client Capability Confirmation packet 25	sending Speech with From Message 47
Client Disconnect Confirmation packet 23	seriality opecen with From Fressage 17
Client Disconnect Request packet 22	G
Codecs 16	
Common Message Header packet 20	Glossary 7
Connect Accept packet 27	
Connect Refuse packet 29	Н
Connect Request packet 26	
Connection subprotocol	Higher-layer triggered events
messages 26	voice client 35
overview 12	voice server 42
voice client	Host migration
handling unrecognized messages 35	messages
receiving Connect Accept Message 36	<u>Host Migration Complete</u> 32
receiving Connect Refuse Message 36	overview 31
sending Client Capability Confirmation Message	receiving Client Capability Confirmation 45
36	receiving Host Migration Complete 39
sending Connect Request Message 36	receiving Voice Server Exited with Host
voice server	Migration 39
handling unrecognized messages 43	sending Client Capability Confirmation 39
receiving Client Capability Confirmation	sending Host Migration Complete 45
Message 43	sending Voice Server Exited with Host
receiving Connect Request Message 43	Migration 45
sending Connect Accept Message 43	Voice Server Exited with Host Migration 31

Release: Friday, October 25, 2013

overview 13	transport 19
voice client	Messages - common
receiving Host Migration Complete Message 39	overview 22
receiving Voice Server Exited with Host	voice client
Migration Message 39	receiving Add Voice Client Message 37
sending Client Capability Confirmation Message	receiving Client Disconnect Confirmation
39	Message 37
voice server	receiving Session Lost Message 37
receiving Client Capability Confirmation	receiving Set Client Voice Target Message 37
Message 45	sending Client Disconnect Request Message 37
sending Host Migration Complete Message 45	voice server
sending Voice Server Exited with Host	receiving Client Disconnect Request Message
Migration Message 45	44
Host Migration Complete packet 32	sending Client Disconnect Confirmation
	Message 44
I	sending Session Lost Message 44
-	sending Set Client Voice Target Message 44
Implementer - security considerations 50	Mixing voice session subprotocol
Index of security parameters 50	overview 14
Informative references 10	voice client
Initialization	handling unrecognized messages 39
voice client 35	receiving Speech with Bounce Message 39
voice server	sending Speech with Target Message 39
initialization with host migration 42	voice server
overview 42	handling unrecognized messages 46
Introduction 7	receiving Speech with Target Message 46
	sending Add Voice Client Message 46
L	sending Speech with Bounce Message 46
Local evente	NI .
Local events	N
voice client 41	N
voice server 47	Normative references 10
М	0
••	
Message processing	Overview (synopsis)
voice client	connection subprotocol 12
common messages for all voice session	echo voice session subprotocol 15
subprotocols 37	forwarding voice session subprotocol 15
connection subprotocol 35	handling voice bursts 11
echo voice session subprotocol 40	mixing voice session subprotocol 14
forwarding voice session subprotocol 40	overview 10
mixing voice session subprotocol 39	peer voice session subprotocol 12
peer voice session subprotocol 38	required codecs 16
voice server	required codecs 10
common messages for all voice session	P
subprotocols 44	•
connection subprotocol 43	Parameters cocurity index 50
echo voice session subprotocol 47	Parameters - security index 50
	Peer voice session subprotocol
forwarding voice session subprotocol 46	host migration 13
mixing voice session subprotocol 46	messages
peer voice session subprotocol 44	overview 29
Messages	Remove Voice Client 30
common header 20	Speech 31
connection subprotocol 26	Voice Client List Entry structure 29
forwarding voice session subprotocol 32	overview 12
peer voice session subprotocol	voice client
overview 29	handling unrecognized message 38
Remove Voice Client 30	overview 38
Speech 31	receiving Host Migration Complete Message 39
Voice Client List Entry structure 29	receiving Remove Voice Client Message 38
syntax - overview 19	receiving Speech Message 38

receiving Voice Client List Message 38	echo voice session subprotocol 47
receiving Voice Server Exited with Host	forwarding voice session subprotocol 46
Migration Message 39	mixing voice session subprotocol 46
sending Client Capability Confirmation Message	peer voice session subprotocol 44
39	sequencing rules
sending Speech Message 38	common messages for all voice session
voice server	subprotocols 44
handling unrecognized messages 44	connection subprotocol 43
receiving Client Capability Confirmation	echo voice session subprotocol 47
Message 45	forwarding voice session subprotocol 46
sending Add Voice Client Message 45	mixing voice session subprotocol 46
sending Host Migration Complete Message 45	peer voice session subprotocol 44
sending Remove Voice Client Message 45	timer events 47
sending Voice Client List Message 44	timers 42
sending Voice Server Exited with Host	Session Lost packet 22
Migration Message 45	Set Client Voice Target packet 24
Preconditions 16	Speech message 31
Prerequisites 16	Speech packet 31
Product behavior 51	Speech with Bounce packet 25
<u> </u>	Speech With From packet 32
R	Speech with Target packet 24
	Standards assignments 18
References	Successful connect sequence examples 48
informative 10	Syntax - overview 19
normative 10	<u> </u>
Relationship to other protocols 16	т
Remove Voice Client message 30	•
Remove Voice Client packet 30	Timer events
	voice client 41
S	voice server 47
	Timers
Security	voice client 34
implementer considerations 50	voice server 42
parameter index 50	Tracking changes 52
Sequencing rules	Transport 19
voice client	Triggered events - higher-layer
common messages for all voice session	voice client 35
subprotocols 37	voice server 42
connection subprotocol 35	<u> </u>
echo voice session subprotocol 40	V
forwarding voice session subprotocol 40	-
mixing voice session subprotocol 39	Vendor-extensible fields 18
peer voice session subprotocol 38	Versioning 17
voice server	Voice bursts 11
common messages for all voice session	Voice client
subprotocols 44	abstract data model 34
connection subprotocol 43	higher-layer triggered events 35
echo voice session subprotocol 47	initialization 35
forwarding voice session subprotocol 46	local events 41
mixing voice session subprotocol 46	message processing
peer voice session subprotocol 44	common messages for all voice session
Server	subprotocols 37
abstract data model 41	connection subprotocol 35
higher-layer triggered events 42	echo voice session subprotocol 40
initialization	forwarding voice session subprotocol 40
overview 42	mixing voice session subprotocol 39
with host migration 42	peer voice session subprotocol 38
local events 47	sequencing rules
message processing	common messages for all voice session
common messages for all voice session	subprotocols 37
subprotocols 44	connection subprotocol 35
connection subprotocol 43	echo voice session subprotocol 40
Connection Supprotocol 45	cerio voice session subprotocor 40

```
forwarding voice session subprotocol 40
    mixing voice session subprotocol 39
    peer voice session subprotocol 38
  timer events 41
  timers 34
Voice Client List Entry structure 29
Voice server
  abstract data model 41
  higher-layer triggered events 42
  initialization
   overview 42
   with host migration 42
  local events 47
 message processing
    common messages for all voice session
      subprotocols 44
    connection subprotocol 43
    echo voice session subprotocol 47
    forwarding voice session subprotocol 46
    mixing voice session subprotocol 46
    peer voice session subprotocol 44
  sequencing rules
    common messages for all voice session
      subprotocols 44
    connection subprotocol 43
    echo voice session subprotocol 47
    forwarding voice session subprotocol 46
    mixing voice session subprotocol 46
    peer voice session subprotocol 44
 timer events 47
  timers 42
Voice Client List packet 30
Voice Client List Entry Structure packet 29
Voice Server Exited With Host Migration packet
```