[MC-DPL8CS]: DirectPlay 8 Protocol: Core and Service Providers

Intellectual Property Rights Notice for Open Specifications Documentation

- Technical Documentation. Microsoft publishes Open Specifications documentation for protocols, file formats, languages, standards as well as overviews of the interaction among each of these technologies.
- **Copyrights.** This documentation is covered by Microsoft copyrights. Regardless of any other terms that are contained in the terms of use for the Microsoft website that hosts this documentation, you may make copies of it in order to develop implementations of the technologies described in the Open Specifications and may distribute portions of it in your implementations using these technologies or your documentation as necessary to properly document the implementation. You may also distribute in your implementation, with or without modification, any schema, IDL's, or code samples that are included in the Open Specifications.
- **No Trade Secrets.** Microsoft does not claim any trade secret rights in this documentation.
- Patents. Microsoft has patents that may cover your implementations of the technologies described in the Open Specifications. Neither this notice nor Microsoft's delivery of the documentation grants any licenses under those or any other Microsoft patents. However, a given Open Specification may be covered by Microsoft <u>Open Specification Promise</u> or the <u>Community Promise</u>. If you would prefer a written license, or if the technologies described in the Open Specifications are not covered by the Open Specifications Promise or Community Promise, as applicable, patent licenses are available by contacting <u>iplq@microsoft.com</u>.
- Trademarks. The names of companies and products contained in this documentation may be covered by trademarks or similar intellectual property rights. This notice does not grant any licenses under those rights. For a list of Microsoft trademarks, visit www.microsoft.com/trademarks.
- Fictitious Names. The example companies, organizations, products, domain names, email addresses, logos, people, places, and events depicted in this documentation are fictitious. No association with any real company, organization, product, domain name, email address, logo, person, place, or event is intended or should be inferred.

Reservation of Rights. All other rights are reserved, and this notice does not grant any rights other than specifically described above, whether by implication, estoppel, or otherwise.

Tools. The Open Specifications do not require the use of Microsoft programming tools or programming environments in order for you to develop an implementation. If you have access to Microsoft programming tools and environments you are free to take advantage of them. Certain Open Specifications are intended for use in conjunction with publicly available standard specifications and network programming art, and assumes that the reader either is familiar with the aforementioned material or has immediate access to it.

[MC-DPL8CS] — v20130722 DirectPlay 8 Protocol: Core and Service Providers

Copyright © 2013 Microsoft Corporation.

Revision Summary

Date	Revision History	Revision Class	Comments
08/10/2007	0.1	Major	Initial Availability
09/28/2007	0.2	Minor	Updated the technical content.
10/23/2007	0.2.1	Editorial	Revised and edited the technical content.
11/30/2007	1.0	Major	Updated and revised the technical content.
01/25/2008	2.0	Major	Updated and revised the technical content.
03/14/2008	3.0	Major	Updated and revised the technical content.
05/16/2008	4.0	Major	Updated and revised the technical content.
06/20/2008	5.0	Major	Updated and revised the technical content.
07/25/2008	6.0	Major	Updated and revised the technical content.
08/29/2008	7.0	Major	Updated and revised the technical content.
10/24/2008	8.0	Major	Updated and revised the technical content.
12/05/2008	9.0	Major	Updated and revised the technical content.
01/16/2009	10.0	Major	Updated and revised the technical content.
02/27/2009	11.0	Major	Updated and revised the technical content.
04/10/2009	12.0	Major	Updated and revised the technical content.
05/22/2009	12.1	Minor	Updated the technical content.
07/02/2009	13.0	Major	Updated and revised the technical content.
08/14/2009	14.0	Major	Updated and revised the technical content.
09/25/2009	14.1	Minor	Updated the technical content.
11/06/2009	14.1.1	Editorial	Revised and edited the technical content.
12/18/2009	14.1.2	Editorial	Revised and edited the technical content.
01/29/2010	15.0	Major	Updated and revised the technical content.
03/12/2010	15.0.1	Editorial	Revised and edited the technical content.
04/23/2010	16.0	Major	Updated and revised the technical content.
06/04/2010	17.0	Major	Updated and revised the technical content.
07/16/2010	18.0	Major	Significantly changed the technical content.

[MC-DPL8CS] — v20130722 DirectPlay 8 Protocol: Core and Service Providers

Copyright © 2013 Microsoft Corporation.

Date	Revision History	Revision Class	Comments
08/27/2010	18.0	No change	No changes to the meaning, language, or formatting of the technical content.
10/08/2010	18.0	No change	No changes to the meaning, language, or formatting of the technical content.
11/19/2010	18.0	No change	No changes to the meaning, language, or formatting of the technical content.
01/07/2011	18.0	No change	No changes to the meaning, language, or formatting of the technical content.
02/11/2011	18.0	No change	No changes to the meaning, language, or formatting of the technical content.
03/25/2011	18.0	No change	No changes to the meaning, language, or formatting of the technical content.
05/06/2011	18.0	No change	No changes to the meaning, language, or formatting of the technical content.
06/17/2011	18.1	Minor	Clarified the meaning of the technical content.
09/23/2011	18.1	No change	No changes to the meaning, language, or formatting of the technical content.
12/16/2011	19.0	Major	Significantly changed the technical content.
03/30/2012	19.0	No change	No changes to the meaning, language, or formatting of the technical content.
07/12/2012	19.0	No change	No changes to the meaning, language, or formatting of the technical content.
10/25/2012	19.0	No change	No changes to the meaning, language, or formatting of the technical content.
01/31/2013	19.0	No change	No changes to the meaning, language, or formatting of the technical content.
08/08/2013	20.0	Major	Significantly changed the technical content.

Copyright © 2013 Microsoft Corporation.

Contents

1	Introduction	.7
	1.1 Glossary	
	1.2 References	
	1.2.1 Normative References	
	1.2.2 Informative References	
	1.3 Overview	
	1.3.1 DirectPlay 8 Protocol: Core and Service Providers Session Management	
	1.3.2 Session Modes	
	1.3.2.1 Client/Server	
	1.3.2.2 Peer-to-Peer (Peer/Host)	
	1.3.3 Connecting to a Session	
	1.3.3.1 Client/Server Connect	
	1.3.3.2 Peer-to-Peer Connect	
	1.3.4 Disconnecting from a Session	
	1.3.4.1 Client/Server Disconnect	
	1.3.4.2 Peer-to-Peer Disconnect	
	1.3.5 Integrity Check (Peer-to-Peer)	11
	1.3.6 Host Migration (Peer-to-Peer)	
	1.3.7 Groups	
	1.3.7.1 Client/Server Groups	
	1.3.7.2 Peer-to-Peer Groups	
	1.4 Relationship to Other Protocols	
	1.5 Prerequisites/Preconditions	
	1.6 Applicability Statement	
		13
	1.7 Versioning and Capability Negotiation	
	1.8 Vendor-Extensible Fields	13
		13
	 1.8 Vendor-Extensible Fields 1.9 Standards Assignments 	13 13
2	 1.8 Vendor-Extensible Fields 1.9 Standards Assignments Messages 	13 13 14
2	1.8 Vendor-Extensible Fields 1.9 Standards Assignments Messages 2.1 Z.1 Transport	13 13 14 14
2	1.8 Vendor-Extensible Fields	13 13 14 14 14
2	1.8 Vendor-Extensible Fields 1.9 Standards Assignments Messages 2.1 2.1 Transport 2.1.1 Packet Structure 2.2 Message Syntax	13 13 14 14 14 14
2	1.8 Vendor-Extensible Fields	13 13 14 14 14 14 14
2	1.8 Vendor-Extensible Fields 1.9 Standards Assignments Messages 2.1 2.1 Transport 2.1.1 Packet Structure 2.2 Message Syntax 2.2.1.1 Connect Messages 2.2.1.1 DN_INTERNAL_MESSAGE_PLAYER_CONNECT_INFO	13 13 14 14 14 14 14
2	1.8 Vendor-Extensible Fields 1.9 Standards Assignments Messages 2.1 Transport 2.1.1 Packet Structure 2.2 Message Syntax 2.2.1.1 Connect Messages 2.2.1.1 DN_INTERNAL_MESSAGE_PLAYER_CONNECT_INFO 2.2.1.2 DN INTERNAL MESSAGE PLAYER CONNECT INFO EX	13 13 14 14 14 14 14 14
2	1.8 Vendor-Extensible Fields 1.9 Standards Assignments 2.1 Transport. 2.1.1 Packet Structure 2.2 Messages 2.2.1 Connect Messages 2.2.1.1 DN_INTERNAL_MESSAGE_PLAYER_CONNECT_INFO 2.2.1.2 DN_INTERNAL_MESSAGE_PLAYER_CONNECT_INFO_EX 2.2.1.3 DN_CONNECT_FAILED	13 13 14 14 14 14 14 14 18 22
2	1.8 Vendor-Extensible Fields 1.9 Standards Assignments 2.1 Transport. 2.1.1 Packet Structure 2.2 Messages 2.2.1 Connect Messages 2.2.1.1 DN_INTERNAL_MESSAGE_PLAYER_CONNECT_INFO 2.2.1.2 DN_INTERNAL_MESSAGE_PLAYER_CONNECT_INFO_EX 2.2.1.3 DN_CONNECT_FAILED 2.2.1.4 DN_SEND_CONNECT_INFO	13 13 14 14 14 14 14 14 14 18 22 23
2	1.8 Vendor-Extensible Fields 1.9 Standards Assignments 2.1 Transport. 2.1.1 Packet Structure 2.2 Messages 2.2.1 Connect Messages 2.2.1.1 DN_INTERNAL_MESSAGE_PLAYER_CONNECT_INFO 2.2.1.2 DN_INTERNAL_MESSAGE_PLAYER_CONNECT_INFO 2.2.1.3 DN_CONNECT_FAILED 2.2.1.4 DN_SEND_CONNECT_INFO 2.2.1.5 DN_NAMETABLE_ENTRY_INFO	13 13 14 14 14 14 14 14 14 18 22 23 28
2	1.8 Vendor-Extensible Fields 1.9 Standards Assignments 2.1 Transport. 2.1.1 Packet Structure 2.2 Messages 2.2.1 Connect Messages 2.2.1.1 DN_INTERNAL_MESSAGE_PLAYER_CONNECT_INFO 2.2.1.2 DN_INTERNAL_MESSAGE_PLAYER_CONNECT_INFO 2.2.1.3 DN_CONNECT_FAILED 2.2.1.4 DN_SEND_CONNECT_INFO 2.2.1.5 DN_NAMETABLE_ENTRY_INFO	13 13 14 14 14 14 14 14 14 18 22 23 28 31
2	1.8 Vendor-Extensible Fields 1.9 Standards Assignments 2.1 Transport. 2.1.1 Packet Structure 2.2 Messages 2.1.1 Dacket Structure 2.2 Message Syntax 2.1.1 DN_INTERNAL_MESSAGE_PLAYER_CONNECT_INFO 2.2.1.2 DN_INTERNAL_MESSAGE_PLAYER_CONNECT_INFO 2.2.1.3 DN_CONNECT_FAILED 2.2.1.4 DN_SEND_CONNECT_INFO 2.2.1.5 DN_NAMETABLE_ENTRY_INFO 2.2.1.6 DN_NAMETABLE_MEMBERSHIP_INFO 2.2.1.7 DN_ADD_PLAYER (Peer-to-Peer Mode Only) 2.2.1.8 DN_ACK_CONNECT_INFO	13 13 14 14 14 14 14 14 14 18 22 23 28 31 31 31
2	1.8 Vendor-Extensible Fields 1.9 Standards Assignments 2.1 Transport. 2.1.1 Packet Structure 2.2 Messages 2.1.1 Dacket Structure 2.2 Message Syntax 2.1.1 DN_INTERNAL_MESSAGE_PLAYER_CONNECT_INFO 2.2.1.2 DN_INTERNAL_MESSAGE_PLAYER_CONNECT_INFO 2.2.1.3 DN_CONNECT_FAILED 2.2.1.4 DN_SEND_CONNECT_INFO 2.2.1.5 DN_NAMETABLE_ENTRY_INFO 2.2.1.6 DN_NAMETABLE_MEMBERSHIP_INFO 2.2.1.7 DN_ADD_PLAYER (Peer-to-Peer Mode Only) 2.2.1.8 DN_ACK_CONNECT_INFO	13 13 14 14 14 14 14 14 14 18 22 23 28 31 31 31
2	1.8 Vendor-Extensible Fields	13 13 14 14 14 14 14 14 14 14 14 22 23 28 31 31 31 34 35
2	1.8 Vendor-Extensible Fields 1.9 Standards Assignments 2.1 Transport. 2.1.1 Packet Structure 2.2 Messages 2.1.1 Dacket Structure 2.2 Message Syntax 2.1.1 DN_INTERNAL_MESSAGE_PLAYER_CONNECT_INFO 2.2.1.2 DN_INTERNAL_MESSAGE_PLAYER_CONNECT_INFO 2.2.1.3 DN_CONNECT_FAILED 2.2.1.4 DN_SEND_CONNECT_INFO 2.2.1.5 DN_NAMETABLE_ENTRY_INFO 2.2.1.6 DN_NAMETABLE_MEMBERSHIP_INFO 2.2.1.7 DN_ADD_PLAYER (Peer-to-Peer Mode Only) 2.2.1.8 DN_ACK_CONNECT_INFO	13 13 14 14 14 14 14 14 14 14 14 22 23 28 31 31 31 34 35 35
2	1.8 Vendor-Extensible Fields 1.9 Standards Assignments 2.1 Transport. 2.1.1 Packet Structure 2.2 Messages 2.1.1 Dacket Structure 2.2 Message Syntax 2.1.1 Dacket Structure 2.2 Message Syntax 2.1.1 DN_INTERNAL_MESSAGE_PLAYER_CONNECT_INFO 2.2.1.2 DN_INTERNAL_MESSAGE_PLAYER_CONNECT_INFO 2.2.1.2 DN_INTERNAL_MESSAGE_PLAYER_CONNECT_INFO_EX 2.2.1.3 DN_CONNECT_FAILED 2.2.1.4 DN_SEND_CONNECT_INFO 2.2.1.5 DN_NAMETABLE_ENTRY_INFO 2.2.1.6 DN_NAMETABLE_MEMBERSHIP_INFO 2.2.1.6 DN_ANMETABLE_MEMBERSHIP_INFO 2.2.1.7 DN_ADD_PLAYER (Peer-to-Peer Mode Only) 2.2.1.8 DN_ACK_CONNECT_INFO 2.2.1.9 DN_INSTRUCT_CONNECT 2.2.1.10 DN_SEND_PLAYER_DPNID	13 13 14 14 14 14 14 14 14 14 22 23 28 31 31 34 35 35 36
2	1.8 Vendor-Extensible Fields. 1.9 Standards Assignments . 2.1 Transport. 2.1.1 Packet Structure . 2.2 Messages Syntax . 2.2.1 Connect Messages . 2.2.1.1 DN_INTERNAL_MESSAGE_PLAYER_CONNECT_INFO. 2.2.1.2 DN_INTERNAL_MESSAGE_PLAYER_CONNECT_INFO. 2.2.1.3 DN_CONNECT_FAILED . 2.2.1.4 DN_SEND_CONNECT_INFO . 2.2.1.5 DN_NAMETABLE_ENTRY_INFO . 2.2.1.6 DN_NAMETABLE_MEMBERSHIP_INFO . 2.2.1.7 DN_ADD_PLAYER (Peer-to-Peer Mode Only) . 2.2.1.8 DN_ACK_CONNECT_INFO . 2.2.1.9 DN_INSTRUCT_CONNECT . 2.2.1.10 DN_SEND_PLAYER_DPNID . 2.2.1.11 DN_INSTRUCTED_CONNECT_FAILED .	13 13 14 14 14 14 14 14 14 14 23 23 31 31 35 35 36 36
2	1.8 Vendor-Extensible Fields	13 13 14 14 14 14 14 14 14 14 14 22 23 28 31 34 35 36 37
2	1.8 Vendor-Extensible Fields 1.9 Standards Assignments 2.1 Transport. 2.1.1 Packet Structure 2.2 Message Syntax 2.2.1 Connect Messages 2.2.1.1 DN_INTERNAL_MESSAGE_PLAYER_CONNECT_INFO 2.2.1.2 DN_INTERNAL_MESSAGE_PLAYER_CONNECT_INFO. 2.2.1.3 DN_CONNECT_FAILED 2.2.1.4 DN_SEND_CONNECT_INFO 2.2.1.5 DN_NAMETABLE_ENTRY_INFO 2.2.1.6 DN_NAMETABLE_MEMBERSHIP_INFO. 2.2.1.7 DN_ADD_PLAYER (Peer-to-Peer Mode Only). 2.2.1.8 DN_ACK_CONNECT_INFO 2.2.1.9 DN_INSTRUCT_CONNECT 2.2.1.10 DN_SEND_PLAYER_OPNID 2.2.1.11 DN_INSTRUCTE_CONNECT_FAILED 2.2.1.11 DN_INSTRUCTED_CONNECT_FAILED 2.2.1.12 DN_CONNECT_ATTEMPT_FAILED 2.2.2.1 DN_TERMINATE_SESSION	13 13 14 14 14 14 14 14 14 14 22 32 31 34 35 36 37 37 37
2	1.8 Vendor-Extensible Fields. 1.9 Standards Assignments 2.1 Transport. 2.1.1 Packet Structure 2.2 Message Syntax 2.2.1 Connect Messages 2.2.1.1 DN_INTERNAL_MESSAGE_PLAYER_CONNECT_INFO. 2.2.1.2 DN_INTERNAL_MESSAGE_PLAYER_CONNECT_INFO. 2.2.1.3 DN_CONNECT_FAILED 2.2.1.4 DN_SEND_CONNECT_INFO. 2.2.1.5 DN_NAMETABLE_ENTRY_INFO 2.2.1.6 DN_NAMETABLE_ENTRY_INFO 2.2.1.7 DN_ADD_PLAYER (Peer-to-Peer Mode Only) 2.2.1.8 DN_ACK_CONNECT_INFO. 2.2.1.9 DN_INSTRUCT_CONNECT 2.2.1.10 DN_SEND_PLAYER_PPNID 2.2.1.11 DN_INSTRUCTED_CONNECT_FAILED 2.2.1.12 DN_CONNECT_ATTEMPT_FAILED 2.2.1.12 DN_CONNECT_ATTEMPT_FAILED 2.2.2.1 DN_TERMINATE_SESSION 2.2.2.2 DN_DESTROY_PLAYER	13 13 14 14 14 14 14 14 14 14 14 22 31 31 35 36 37 37 38
2	1.8 Vendor-Extensible Fields. 1.9 Standards Assignments 2.1 Transport. 2.1.1 Packet Structure 2.2 Message Syntax 2.2.1 Connect Messages 2.2.1.1 DN_INTERNAL_MESSAGE_PLAYER_CONNECT_INFO 2.2.1.2 DN_INTERNAL_MESSAGE_PLAYER_CONNECT_INFO. 2.2.1.3 DN_CONNECT_FAILED 2.2.1.4 DN_SEND_CONNECT_INFO. 2.2.1.5 DN_NAMETABLE_ENTRY_INFO 2.2.1.6 DN_NAMETABLE_ENTRY_INFO 2.2.1.7 DN_ADD_PLAYER (Peer-to-Peer Mode Only) 2.2.1.8 DN_ACK_CONNECT_INFO 2.2.1.9 DN_INSTRUCT_CONNECT 2.2.1.10 DN_SEND_PLAYER_OPNID 2.2.1.11 DN_INSTRUCTED_CONNECT_FAILED 2.2.1.12 DN_CONNECT_ATTEMPT_FAILED 2.2.1.12 DN_CONNECT_ATTEMPT_FAILED 2.2.2 Disconnect Messages 2.2.2.1 DN_TERMINATE_SESSION 2.2.2.2 DN_DESTROY_PLAYER	13 13 14 14 14 14 14 14 14 14 22 23 28 31 35 36 37 38 37 38 38

[MC-DPL8CS] — v20130722 DirectPlay 8 Protocol: Core and Service Providers

Copyright © 2013 Microsoft Corporation.

2.2.2.5 DN_RESYNC_VERSION	39
2.2.2.6 DN_REQ_INTEGRITY_CHECK	40
2.2.2.7 DN INTEGRITY CHECK	40
2.2.2.8 DN INTEGRITY CHECK RESPONSE	41
2.2.2.9 DN_REQ_NAMETABLE_OP	
2.2.2.10 DN_ACK_NAMETABLE_OP	42
2.2.2.11 DN_HOST_MIGRATE_COMPLETE	
2.2.3 Send/Receive Messages	
2.2.3.1 DN SEND DATA	
2.2.3.2 DN REQ PROCESS COMPLETION	
2.2.3.3 DN_RCQ_PROCESS_COMPLETION	
2.2.5.5 DN_PROCESS_COMPLETION 2.2.4 Group Messages (Peer-to-Peer Mode Only)	
2.2.4.1 DN_REQ_CREATE_GROUP	
2.2.4.2 DN_CREATE_GROUP	
2.2.4.3 DN_REQ_ADD_PLAYER_TO_GROUP	
2.2.4.4 DN_ADD_PLAYER_TO_GROUP	
2.2.4.5 DN_REQ_DELETE_PLAYER_FROM_GROUP	49
2.2.4.6 DN_DELETE_PLAYER_FROM_GROUP	50
2.2.4.7 DN REQ DESTROY GROUP	51
2.2.4.8 DN DESTROY GROUP	51
2.2.5 Update Information	
2.2.5.1 DN_REQ_UPDATE_INFO	
2.2.5.2 DN_UPDATE_INFO	54
2.2.6 DN NAMETABLE	
2.2.7 DN DPNID	
2.2.7 DN_DFNID	
2.2.9 DN_ALTERNATE_ADDRESS (IPv4)	
2.2.10 DN_ALTERNATE_ADDRESS (IPv6)	
2.2.10 DN_ALTERNATE_ADDRESS (IPv6)	59
2.2.10 DN_ALTERNATE_ADDRESS (IPv6)	59 61
2.2.10 DN_ALTERNATE_ADDRESS (IPv6)	59 61
2.2.10 DN_ALTERNATE_ADDRESS (IPv6)	59 61 61 65
 2.2.10 DN_ALTERNATE_ADDRESS (IPv6) 3 Protocol Details 3.1 Connect Role Details 3.1.1 Abstract Data Model 3.1.2 Timers 	59 61 61 65 65
 2.2.10 DN_ALTERNATE_ADDRESS (IPv6) 3 Protocol Details 3.1 Connect Role Details 3.1.1 Abstract Data Model 3.1.2 Timers 3.1.3 Initialization 	61 61 65 65 65
 2.2.10 DN_ALTERNATE_ADDRESS (IPv6) 3 Protocol Details 3.1 Connect Role Details 3.1.1 Abstract Data Model 3.1.2 Timers 3.1.3 Initialization 3.1.4 Higher-Layer Triggered Events 	59 61 65 65 65 65
 2.2.10 DN_ALTERNATE_ADDRESS (IPv6) 3 Protocol Details 3.1 Connect Role Details 3.1.1 Abstract Data Model 3.1.2 Timers 3.1.3 Initialization 3.1.4 Higher-Layer Triggered Events 3.1.5 Processing Events and Sequencing Rules 	61 65 65 65 65 66
 2.2.10 DN_ALTERNATE_ADDRESS (IPv6) 3 Protocol Details 3.1 Connect Role Details 3.1.1 Abstract Data Model 3.1.2 Timers 3.1.3 Initialization 3.1.4 Higher-Layer Triggered Events 3.1.5 Processing Events and Sequencing Rules 3.1.5.1 Client/Server Connect Sequence 	61 65 65 65 66 66 66
 2.2.10 DN_ALTERNATE_ADDRESS (IPv6) 3 Protocol Details 3.1 Connect Role Details 3.1.1 Abstract Data Model 3.1.2 Timers 3.1.3 Initialization 3.1.4 Higher-Layer Triggered Events 3.1.5 Processing Events and Sequencing Rules 3.1.5.1 Client/Server Connect Sequence 3.1.5.2 Peer-to-Peer Connect Sequence 	61 65 65 65 66 66 66 66
 2.2.10 DN_ALTERNATE_ADDRESS (IPv6) 3 Protocol Details 3.1 Connect Role Details 3.1.1 Abstract Data Model 3.1.2 Timers 3.1.3 Initialization 3.1.4 Higher-Layer Triggered Events 3.1.5 Processing Events and Sequencing Rules 3.1.5.1 Client/Server Connect Sequence 3.1.5.2 Peer-to-Peer Connect Sequence 3.1.6 Timer Events 	59 61 65 65 65 66 66 66 67 69
 2.2.10 DN_ALTERNATE_ADDRESS (IPv6) 3 Protocol Details 3.1 Connect Role Details 3.1.1 Abstract Data Model 3.1.2 Timers 3.1.3 Initialization 3.1.4 Higher-Layer Triggered Events 3.1.5 Processing Events and Sequencing Rules 3.1.5.1 Client/Server Connect Sequence 3.1.5.2 Peer-to-Peer Connect Sequence 3.1.6 Timer Events 3.1.7 Other Local Events 	59 61 65 65 65 66 66 66 66 67 69 69
 2.2.10 DN_ALTERNATE_ADDRESS (IPv6) 3 Protocol Details 3.1 Connect Role Details 3.1.1 Abstract Data Model 3.1.2 Timers 3.1.3 Initialization 3.1.4 Higher-Layer Triggered Events 3.1.5 Processing Events and Sequencing Rules 3.1.5.1 Client/Server Connect Sequence 3.1.5.2 Peer-to-Peer Connect Sequence 3.1.6 Timer Events 	59 61 65 65 65 66 66 66 66 67 69 69
 2.2.10 DN_ALTERNATE_ADDRESS (IPv6) 3 Protocol Details 3.1 Connect Role Details 3.1.1 Abstract Data Model 3.1.2 Timers 3.1.3 Initialization 3.1.4 Higher-Layer Triggered Events 3.1.5 Processing Events and Sequencing Rules 3.1.5.1 Client/Server Connect Sequence 3.1.5.2 Peer-to-Peer Connect Sequence 3.1.6 Timer Events 3.1.7 Other Local Events 	59 61 65 65 65 66 66 66 66 66 69 69 70
 2.2.10 DN_ALTERNATE_ADDRESS (IPv6) 3 Protocol Details 3.1 Connect Role Details 3.1.1 Abstract Data Model 3.1.2 Timers 3.1.3 Initialization 3.1.4 Higher-Layer Triggered Events 3.1.5 Processing Events and Sequencing Rules 3.1.5.1 Client/Server Connect Sequence 3.1.5.2 Peer-to-Peer Connect Sequence 3.1.6 Timer Events 3.1.7 Other Local Events 3.2 Disconnect Roles Details 	59 61 65 65 65 66 66 66 66 66 67 69 70 70
 2.2.10 DN_ALTERNATE_ADDRESS (IPv6) 3 Protocol Details 3.1 Connect Role Details 3.1.1 Abstract Data Model 3.1.2 Timers 3.1.3 Initialization 3.1.4 Higher-Layer Triggered Events 3.1.5 Processing Events and Sequencing Rules 3.1.5.1 Client/Server Connect Sequence 3.1.5.2 Peer-to-Peer Connect Sequence 3.1.6 Timer Events 3.1.7 Other Local Events 3.2 Disconnect Roles Details 3.2.1 Abstract Data Model 3.2.2 Timers 	59 61 65 65 65 66 66 66 66 67 69 69 70 76 76
 2.2.10 DN_ALTERNATE_ADDRESS (IPv6) 3 Protocol Details 3.1 Connect Role Details 3.1.1 Abstract Data Model 3.1.2 Timers 3.1.3 Initialization 3.1.4 Higher-Layer Triggered Events 3.1.5 Processing Events and Sequencing Rules 3.1.5.1 Client/Server Connect Sequence 3.1.5.2 Peer-to-Peer Connect Sequence 3.1.6 Timer Events 3.1.7 Other Local Events 3.2 Disconnect Roles Details 3.2.1 Abstract Data Model 3.2.2 Timers 3.2.3 Initialization 	59 61 65 65 66 66 66 66 66 67 69 70 76 76 76 76
 2.2.10 DN_ALTERNATE_ADDRESS (IPv6) 3 Protocol Details 3.1 Connect Role Details 3.1.1 Abstract Data Model 3.1.2 Timers 3.1.3 Initialization 3.1.4 Higher-Layer Triggered Events 3.1.5 Processing Events and Sequencing Rules 3.1.5.1 Client/Server Connect Sequence 3.1.5.2 Peer-to-Peer Connect Sequence 3.1.6 Timer Events 3.1.7 Other Local Events 3.2 Disconnect Roles Details 3.2.1 Abstract Data Model 3.2.2 Timers 3.2.3 Initialization 3.2.4 Higher-Layer Triggered Events 	59 61 65 65 65 66 66 66 66 67 69 70 76 76 76 76 76
 2.2.10 DN_ALTERNATE_ADDRESS (IPv6) 3 Protocol Details 3.1 Connect Role Details 3.1.1 Abstract Data Model 3.1.2 Timers 3.1.3 Initialization 3.1.4 Higher-Layer Triggered Events 3.1.5 Processing Events and Sequencing Rules 3.1.5.1 Client/Server Connect Sequence 3.1.5.2 Peer-to-Peer Connect Sequence 3.1.6 Timer Events 3.1.7 Other Local Events 3.2 Disconnect Roles Details 3.2.1 Abstract Data Model 3.2.2 Timers 3.2.3 Initialization 3.2.4 Higher-Layer Triggered Events 3.2.5 Processing Events and Sequencing Rules 	59 61 65 65 65 66 66 66 66 67 69 70 76 76 76 76 76 77
 2.2.10 DN_ALTERNATE_ADDRESS (IPv6) 3 Protocol Details 3.1 Connect Role Details 3.1.1 Abstract Data Model 3.1.2 Timers 3.1.3 Initialization 3.1.4 Higher-Layer Triggered Events 3.1.5 Processing Events and Sequencing Rules 3.1.5.1 Client/Server Connect Sequence 3.1.6 Timer Events 3.1.7 Other Local Events 3.2 Disconnect Roles Details 3.2.1 Abstract Data Model 3.2.2 Timers 3.2.3 Initialization 3.2.4 Higher-Layer Triggered Events 3.2.5 Processing Events and Sequencing Rules 3.2.5 Processing Events 	59 61 65 65 66 66 66 66 69 70 76 76 76 76 77 77
 2.2.10 DN_ALTERNATE_ADDRESS (IPv6) 3 Protocol Details 3.1 Connect Role Details 3.1.1 Abstract Data Model 3.1.2 Timers 3.1.3 Initialization 3.1.4 Higher-Layer Triggered Events. 3.1.5 Processing Events and Sequencing Rules. 3.1.5.1 Client/Server Connect Sequence 3.1.5.2 Peer-to-Peer Connect Sequence 3.1.6 Timer Events 3.1.7 Other Local Events 3.2 Disconnect Roles Details. 3.2.1 Abstract Data Model 3.2.2 Timers 3.2.3 Initialization 3.2.4 Higher-Layer Triggered Events. 3.2.5 Processing Events and Sequencing Rules. 3.2.5 Processing Events and Sequencing Rules. 3.2.4 Higher-Layer Triggered Events. 3.2.5 Processing Events and Sequencing Rules. 3.2.5 Processing Events and Sequence 3.2.5.1 Client/Server Disconnect Sequence 3.2.5.2 Peer-to-Peer Host Disconnect Peer Sequence 	59 61 65 65 66 66 66 66 69 70 76 76 76 76 77 77 77
 2.2.10 DN_ALTERNATE_ADDRESS (IPv6) 3 Protocol Details 3.1 Connect Role Details 3.1.1 Abstract Data Model 3.1.2 Timers 3.1.3 Initialization 3.1.4 Higher-Layer Triggered Events. 3.1.5 Processing Events and Sequencing Rules 3.1.5.1 Client/Server Connect Sequence 3.1.5.2 Peer-to-Peer Connect Sequence 3.1.6 Timer Events 3.1.7 Other Local Events 3.2 Disconnect Roles Details 3.2.1 Abstract Data Model 3.2.2 Timers 3.2.3 Initialization 3.2.4 Higher-Layer Triggered Events 3.2.5 Processing Events and Sequencing Rules 3.2.5.1 Client/Server Disconnect Sequence 3.2.5.2 Peer-to-Peer Host Disconnect Peer Sequence 3.2.5.3 Peer-to-Peer Integrity Check Sequence 	59 61 65 65 65 66 66 66 66 69 70 76 76 76 76 77 77 77 77 77
2.2.10 DN_ALTERNATE_ADDRESS (IPv6) 3 Protocol Details 3.1 Connect Role Details 3.1.1 Abstract Data Model 3.1.2 Timers 3.1.3 Initialization 3.1.4 Higher-Layer Triggered Events 3.1.5 Processing Events and Sequencing Rules 3.1.5.1 Client/Server Connect Sequence 3.1.5.2 Peer-to-Peer Connect Sequence 3.1.5.1 Client/Server Connect Sequence 3.1.5.1 Client/Server Connect Sequence 3.1.5.2 Peer-to-Peer Connect Sequence 3.1.5.1 Other Local Events 3.1.5.2 Disconnect Roles Details 3.1.7 Other Local Events 3.2 Disconnect Roles Details 3.2.1 Abstract Data Model 3.2.2 Timers 3.2.3 Initialization 3.2.4 Higher-Layer Triggered Events 3.2.5.1 Client/Server Disconnect Requence 3.2.5.2 Peer-to-Peer Host Disconnect Peer Sequence 3.2.5.3 Peer-to-Peer Host Disconnect Peer Sequence 3.2.5.4 Peer-to-Peer Host Disconnect (Possible Host Migra	59 61 65 65 65 65 66 66 66 66 69 70 76 76 76 76 77 77 77 77 77 78 79
 2.2.10 DN_ALTERNATE_ADDRESS (IPv6) 3 Protocol Details 3.1 Connect Role Details 3.1.1 Abstract Data Model 3.1.2 Timers 3.1.3 Initialization 3.1.4 Higher-Layer Triggered Events 3.1.5 Processing Events and Sequencing Rules 3.1.5.1 Client/Server Connect Sequence 3.1.6 Timer Events 3.1.7 Other Local Events 3.2 Disconnect Roles Details 3.2.1 Abstract Data Model 3.2.2 Timers 3.2.3 Initialization 3.2.4 Higher-Layer Triggered Events 3.2.5 Processing Events and Sequencing Rules 3.2.5 Processing Events and Sequencing Rules 3.2.4 Higher-Layer Triggered Events 3.2.5 Processing Events and Sequencing Rules 3.2.5.1 Client/Server Disconnect Sequence 3.2.5.2 Peer-to-Peer Host Disconnect Peer Sequence 3.2.5.3 Peer-to-Peer Integrity Check Sequence 3.2.5.4 Peer-to-Peer Host Disconnect (Possible Host Migration) 3.2.6 Timer Events 	59 61 65 65 65 65 66 66 66 66 67 70 76 76 76 76 77 77 77 77 78 80
2.2.10 DN_ALTERNATE_ADDRESS (IPv6) 3 Protocol Details 3.1 Connect Role Details 3.1.1 Abstract Data Model 3.1.2 Timers 3.1.3 Initialization 3.1.4 Higher-Layer Triggered Events 3.1.5 Processing Events and Sequencing Rules 3.1.5.1 Client/Server Connect Sequence 3.1.5.2 Peer-to-Peer Connect Sequence 3.1.5.1 Client/Server Connect Sequence 3.1.5.1 Client/Server Connect Sequence 3.1.5.2 Peer-to-Peer Connect Sequence 3.1.5.1 Other Local Events 3.1.5.2 Disconnect Roles Details 3.1.7 Other Local Events 3.2 Disconnect Roles Details 3.2.1 Abstract Data Model 3.2.2 Timers 3.2.3 Initialization 3.2.4 Higher-Layer Triggered Events 3.2.5.1 Client/Server Disconnect Requence 3.2.5.2 Peer-to-Peer Host Disconnect Peer Sequence 3.2.5.3 Peer-to-Peer Host Disconnect Peer Sequence 3.2.5.4 Peer-to-Peer Host Disconnect (Possible Host Migra	59 61 65 65 65 66 66 66 66 66 69 70 76 76 76 76 77 77 77 77 78 80 80

Copyright © 2013 Microsoft Corporation.

	3.3.2 Timers 3.3.3 Initialization	
	3.3.4 Higher-Layer Triggered Events	
	3.3.5 Processing Events and Sequencing Rules	82
	3.3.5.1 Client/Server and Peer-to-Peer Send/Receive Communications Sequence	82
	3.3.6 Timer Events	
	3.3.7 Other Local Events	
	3.4 Groups Role Details.	
	3.4.1 Abstract Data Model	
	3.4.2 Timers	84
	3.4.3 Initialization	85
	3.4.4 Higher-Layer Triggered Events	
	3.4.5 Processing Events and Sequencing Rules	
	3.4.5.1 Client/Server Group Role	
	3.4.5.2 Peer-to-Peer Group Sequence	
	3.4.6 Timer Events	
	3.4.7 Other Local Events	
	3.5 Update Information Role Details	
	3.5.1 Abstract Data Model	
	3.5.2 Initialization	
	3.5.4 Higher-Layer Triggered Events	
	3.5.5 Processing Events and Sequencing Rules	88
	3.5.5.1 Update Information Sequence	
	3.5.6 Timer Events	
	3.5.7 Other Local Events	
_		
4	Protocol Examples	90
5	Security	
ļ	5.1 Security Considerations for Implementers	
ļ	5.2 Index of Security Parameters	93
6	Appendix A: Product Behavior	94
7	Change Tracking	95
~	To down	0-
8	Index	9/

1 Introduction

This specification describes the core protocol services of the DirectPlay 8 Protocol. The protocol provides functionality necessary for multiplayer game communication, including the ability to create and manage game sessions over existing datagram protocols such as **User Datagram Protocol (UDP)**. The DirectPlay 8 Protocol: Core and Service Providers relies on the DirectPlay 8 Protocol: Reliable (as specified in [MC-DPL8R]) to manage network connections, to send and receive packets, and to perform reliable communication.

Sections 1.8, 2, and 3 of this specification are normative and can contain the terms MAY, SHOULD, MUST, MUST NOT, and SHOULD NOT as defined in RFC 2119. Sections 1.5 and 1.9 are also normative but cannot contain those terms. All other sections and examples in this specification are informative.

1.1 Glossary

The following terms are defined in [MS-GLOS]:

acknowledgment (ACK) client client/server mode DirectPlay **DirectPlay 8 DirectPlay 8 application DirectPlay 8 client application DirectPlay 8 protocol DirectPlay 8 server application DirectPlay 8 service provider** DirectX DirectX Diagnostic (DXDiag) DPNID game globally unique identifier (GUID) host host migration HRESULT Internet Protocol security (IPsec) Internet Protocol version 4 (IPv4) Internetwork Packet Exchange (IPX) little-endian name table network byte order peer peer-to-peer mode player server (3) service provider Unicode User Datagram Protocol (UDP)

The following terms are defined in [MS-DPDX]:

[MC-DPL8CS] — v20130722 DirectPlay 8 Protocol: Core and Service Providers

Copyright © 2013 Microsoft Corporation.

data frame (DFRAME) game session group modem link name table entry payload serial link

The following terms are specific to this document:

- **wide characters:** Characters represented by a 2-byte value, encoded using **Unicode** UTF-16. No range restrictions apply unless otherwise stated.
- **MAY, SHOULD, MUST, SHOULD NOT, MUST NOT:** These terms (in all caps) are used as described in [RFC2119]. All statements of optional behavior use either MAY, SHOULD, or SHOULD NOT.

1.2 References

References to Microsoft Open Specifications documentation do not include a publishing year because links are to the latest version of the documents, which are updated frequently. References to other documents include a publishing year when one is available.

A reference marked "(Archived)" means that the reference document was either retired and is no longer being maintained or was replaced with a new document that provides current implementation details. We archive our documents online [Windows Protocol].

1.2.1 Normative References

We conduct frequent surveys of the normative references to assure their continued availability. If you have any issue with finding a normative reference, please contact <u>dochelp@microsoft.com</u>. We will assist you in finding the relevant information. Please check the archive site, <u>http://msdn2.microsoft.com/en-us/library/E4BD6494-06AD-4aed-9823-445E921C9624</u>, as an additional source.

[MC-DPL8R] Microsoft Corporation, "DirectPlay 8 Protocol: Reliable".

[MS-DPDX] Microsoft Corporation, "DirectPlay DXDiag Usage Protocol".

[MS-DTYP] Microsoft Corporation, "Windows Data Types".

[MS-ERREF] Microsoft Corporation, "Windows Error Codes".

[RFC2119] Bradner, S., "Key words for use in RFCs to Indicate Requirement Levels", BCP 14, RFC 2119, March 1997, <u>http://www.rfc-editor.org/rfc/rfc2119.txt</u>

1.2.2 Informative References

[MC-DPLHP] Microsoft Corporation, "DirectPlay 8 Protocol: Host and Port Enumeration".

[MC-DPLVP] Microsoft Corporation, "DirectPlay Voice Protocol".

[MS-GLOS] Microsoft Corporation, "Windows Protocols Master Glossary".

[MC-DPL8CS] — v20130722 DirectPlay 8 Protocol: Core and Service Providers

Copyright © 2013 Microsoft Corporation.

1.3 Overview

The DirectPlay 8 Protocol: Core and Service Providers enables two or more participants to collectively communicate multiplayer **game session** information. The exchange is coordinated by either the **server** or a **host peer**. The protocol depends on the underlying DirectPlay 8 Protocol: Reliable messaging protocol [MC-DPL8R] to handle connectivity and transport between the **clients** and the server or host.

1.3.1 DirectPlay 8 Protocol: Core and Service Providers Session Management

The DirectPlay 8 Protocol: Core and Service Providers is used to manage the list of clients participating in a **DirectPlay** game session. A designated server or host peer owns all changes to that list and coordinates the distribution of information and associated commands to the other clients or peers.

1.3.2 Session Modes

DirectPlay game sessions are created in one of two modes: client/server or peer-to-peer.

1.3.2.1 Client/Server

Client/server mode consists of one server with many client connections (one-to-many). From the perspective of each client, there is only one connection: the connection to the server.

1.3.2.2 Peer-to-Peer (Peer/Host)

Peer-to-peer mode consists of multiple peers. Each peer has a connection to all other peers in the game session. If there are N peers in the game session, each peer has N-1 connections.

During a peer-to-peer game session, one peer in the game session is considered the host. The host is responsible for the synchronization of all other peers in the game session.

1.3.3 Connecting to a Session

The DirectPlay 8 Protocol: Core and Service Providers requires that clients first be connected through the DirectPlay 8 Protocol: Reliable (as specified in [MC-DPL8R]). After clients are connected through the DirectPlay 8 Protocol: Reliable, they can then connect to a DirectPlay 8 Protocol: Core and Service Providers multiplayer game session as described in section 3.1.

1.3.3.1 Client/Server Connect

Clients attempt to connect to a multiplayer game session server by sending a connection request message to the server.

The server attempts to validate the **payload** sent in with the connection request message. If the payload is valid, the server sends a connect information request message. If the server fails to validate the connection request message, the server sends a connection failed message.

Upon receiving an **acknowledgment (ACK)** from the server, the client acknowledges the connection by sending a connection ACK message confirming the connection.

1.3.3.2 Peer-to-Peer Connect

The first peer in a DirectPlay game session is considered the host of the multiplayer game session. This host peer waits for additional peers to connect to the DirectPlay game session.

[MC-DPL8CS] — v20130722 DirectPlay 8 Protocol: Core and Service Providers

Copyright © 2013 Microsoft Corporation.

A new peer that wants to connect to the multiplayer game session sends a connection request message.

The host validates the payload sent in and, if it is valid, the host will respond with connection information to the peer.

If the host fails to validate the connection request message, the host sends a connection failed message to the peer.

If the host has successfully validated the connection package, then at the same time it is responding to the connecting peer, the host will also send a message to the other connected **players** indicating that a new player is joining. This informs each existing client that a new peer has joined the game session.

When the connecting peer has received confirmation from the host, it acknowledges the connection by sending a message back to the host.

After the host receives the acknowledgment (ACK) message from the newly connected client peer, the host will send a connect instruct message to all existing peers, instructing them to also establish a connection to the new peer. The existing peers will send their unique identifiers to the newly connected peer.

It may be the case that existing peers are unable to connect to the new peer. Existing peers that are unable to connect to the newly connecting peer issue a failure notification back to the host. If the host receives a failure message from any existing peers, the host sends a connection failure message to the peer that is requesting a connection.

1.3.4 Disconnecting from a Session

1.3.4.1 Client/Server Disconnect

If the server wants to remove a client from the multiplayer game session, it will send a disconnect message to the client. In response, the client is required to disconnect itself from the DirectPlay 8 Protocol: Reliable [MC-DPL8R] game session.

If a client wants to leave a multiplayer game session, it disconnects itself from the DirectPlay 8 Protocol: Reliable game session.

There are no messages specific to the DirectPlay 8 Protocol: Core and Service Providers that a client uses to disconnect itself from a multiplayer game session.

1.3.4.2 Peer-to-Peer Disconnect

If the host peer wants to remove a peer from the multiplayer game session, the host sends a disconnect message to the peer. In response, the peer disconnects itself from each peer in the multiplayer game session and then disconnects itself from the DirectPlay 8 Protocol: Reliable [MC-DPL8R] game session.

The host also sends a remove player message to all other peers in the multiplayer game session to indicate removal of the disconnecting peer. Peers can receive this message before or after the disconnecting peer has disconnected itself from the DirectPlay 8 Protocol: Reliable game session (that is, a peer may receive a remove player message from the host even though the referenced peer has already disconnected from the game session).

If the disconnecting peer is the game session host, **host migration** is performed (as specified in section 1.3.6).

[MC-DPL8CS] — v20130722 DirectPlay 8 Protocol: Core and Service Providers

Copyright © 2013 Microsoft Corporation.

1.3.5 Integrity Check (Peer-to-Peer)

If a client peer detects a connection loss to another peer and has not been notified by the host that the peer has left, the detecting client peer sends a disconnect notification message to the host to request that the host verify the connection to the possibly disconnected peer.

In response, the host sends an integrity check to the peer that has been reported as disconnected. This message includes an identifier to the requesting peer (the client peer that detected the loss of connection).

Whenever a client peer receives an integrity check message from the host, it must respond to the host by sending an integrity check response message.

The integrity check that was sent from the host is sent via a reliable message through the protocol. If the peer in question has dropped, the message will fail to be sent via the protocol, and the player will be removed from the game session.

If the host receives an integrity check response message from the client peer in question, the host will terminate the requesting peer (the peer that detected a connection loss and questioned the integrity of the other peer) by sending a disconnect message to the requesting peer, removing it from the multiplayer game session.

1.3.6 Host Migration (Peer-to-Peer)

Host migration enables a set of peer-to-peer clients to elect a new host peer to replace an existing host peer that either drops from the game session, cannot be reached, or is otherwise unavailable. A host peer could become unavailable due to lost connectivity, game session disconnect, or termination.

Host migration is not performed in game sessions that are operating in client/server mode. Only peer-to-peer game sessions may perform host migration.

Host migration is initiated when one or more peer-to-peer clients detects a disconnect with the current host. When this occurs, the current **name table** is referenced to determine the oldest client (the peer that has been connected to the game session for the longest time determined by the name table version when the player was added to the game session) that is still connected to the game session. This client becomes the new host candidate. Note that there may be more than one host candidate if a game session splits and multiple connections are severed.

The host candidate (or candidates) sends a message to all connected peers. Each peer that receives the message responds to the candidate with a message to provide the client's name table version to the host candidate.

If the host candidate detects a peer with a name table that is newer than the candidate's, the candidate will send a message back to that peer instructing the peer to send the name table operations that are in the peer's name table and not in the candidate's name table.

The peer responds by sending a message back to the host candidate. The message must contain the name table operations that are in the peer's name table but not in the host candidate's name table. The host candidate then begins execution against the name table operations that were returned, which in turn will resynchronize all of the players' name tables in the game session.

Once all name table operations have been executed, the host candidate then sends a message to all peers informing them that host migration is complete and that the host candidate is now the game session host.

[MC-DPL8CS] — v20130722 DirectPlay 8 Protocol: Core and Service Providers

Copyright © 2013 Microsoft Corporation.

1.3.7 Groups

Note When working with **groups**, be aware of considerations related to **DirectX Diagnostic (DXDiag)**. The DXDiag tool (DxDiag.exe) implementation of this specification does not support groups.

1.3.7.1 Client/Server Groups

Although the concept of groups exists in a **DirectPlay 8** client/server game session, all activity related to groups is handled by the **DirectPlay 8 server**. There is no network traffic between the client and the server to indicate the existence of a group.

1.3.7.2 Peer-to-Peer Groups

Only the game session host can create or modify groups. These capabilities include creating and destroying groups along with adding and removing players from groups.

If a non-host peer wants to create a group, it will issue a message to the host requesting that a new group be generated. Once the host has created the new group (via a request from a peer or locally), it issues a message to all the connected peers indicating to them that a new group has been created.

If a non-host peer wants to add a new player to an existing group, it will issue a message to the host requesting that an existing player be added to an existing group. Once the host receives the request and adds the new player to the group (via a peer or locally), the host will send a message to all connected peers indicating to them that a new peer/group matching has been created.

If a non-host peer wants to delete a player from an existing group, it must issue a message to the host requesting that a player be removed. Once the host has received the request and has deleted the player from the group (via a peer or locally), the host sends a message to all connected peers letting them know that a peer/group match has been deleted.

If a non-host peer wants to destroy an existing group, it will issue a request to the host. Once the host has received the request and has destroyed the group (via a peer or locally), the host will respond to all connected peers letting them know that a group has been destroyed from the game session.

1.4 Relationship to Other Protocols

DirectPlay 8 Protocol: Core and Service Providers packets are embedded within DirectPlay 8 Protocol: Reliable [MC-DPL8R] packets.

1.5 Prerequisites/Preconditions

The DirectPlay 8 Protocol: Core and Service Providers functions only after a DirectPlay 8 Protocol: Reliable [MC-DPL8R] game session is established. If the DirectPlay 8 Protocol: Reliable game session is terminated, the DirectPlay 8 Protocol: Core and Service Providers game session is also terminated.

1.6 Applicability Statement

The DirectPlay 8 Protocol: Core and Service Providers is designed to provide a mechanism for managing multiplayer game sessions within a DirectPlay 8 Protocol: Reliable [MC-DPL8R] game session.

[MC-DPL8CS] — v20130722 DirectPlay 8 Protocol: Core and Service Providers

Copyright © 2013 Microsoft Corporation.

1.7 Versioning and Capability Negotiation

This specification covers versioning issues in the following areas:

Supported Transports: This protocol can be implemented on top of the DirectPlay 8 Protocol: Reliable <u>[MC-DPL8R]</u>.

1.8 Vendor-Extensible Fields

This protocol uses **HRESULT** values as specified in [MS-ERREF] section 2.1. Vendors can define their own HRESULT values, provided they set the C bit (0x20000000) for each vendor-defined value, indicating that the value is a customer code.

1.9 Standards Assignments

None.

Copyright © 2013 Microsoft Corporation.

2 Messages

This protocol references commonly used data types as defined in [MS-DTYP].

2.1 Transport

The DirectPlay 8 Protocol: Core and Service Providers creates and manages game sessions by using the DirectPlay 8 Protocol: Reliable [MC-DPL8R]. The DirectPlay 8 Protocol: Reliable is responsible for managing network connections, sending and receiving packets, and performing reliable communications. All game session messages are sent reliably through the DirectPlay 8 Protocol: Reliable.

Network addresses that are passed to the DirectPlay 8 Protocol: Reliable are used to establish connections via the **DN_ADDRESSING_URL** structure (as specified in section 2.2.8).

The data that is passed from the DirectPlay 8 Protocol: Core and Service Providers is passed in the clear to the DirectPlay 8 Protocol: Reliable.

2.1.1 Packet Structure

In regard to a DirectPlay 8 game session, all packets are actually embedded within the **data frame** (DFRAME) from the protocol. If the **bCommand** field within the DFRAME has the **PACKET_COMMAND_USER_1** flag set, this is a system message that needs to be interpreted. However, if the **PACKET_COMMAND_USER_1** or **PACKET_COMMAND_USER_2** flags are not set, this is data that SHOULD be passed directly to the application.

Note PACKET_COMMAND_USER_2 is used specifically for DirectPlay Voice Protocol [MC-DPLVP].

2.2 Message Syntax

This protocol specification uses curly braced **GUID** strings as specified in [MS-DTYP] section 2.3.4.3.

2.2.1 Connect Messages

2.2.1.1 DN_INTERNAL_MESSAGE_PLAYER_CONNECT_INFO

This is the first message passed into a host/server to initiate the connect sequence.

Note <u>DN_INTERNAL_MESSAGE_PLAYER_CONNECT_INFO_EX</u> is an extended version of this packet for DirectPlay 9. If the value of the **dwDNETVersion** field is 7 or greater, the message is DN_INTERNAL_MESSAGE_PLAYER_CONNECT_INFO_EX; otherwise, if it is less than 7, the message is DN_INTERNAL_MESSAGE_PLAYER_CONNECT_INFO. The host/server has to recognize both messages, as clients/peers can send in either type of message depending on the client/peer version.

0	1	2	3	4	5	6	7	8	9	1 0	1	2	3	4	5	6	7	8	9	2 0	1	2	3	4	5	6	7	8	9	3 0	1
	dwPacketType																														
														C	lwF	lags	5														
													c	lwD	NET	Ver	sio	n													

[MC-DPL8CS] — v20130722 DirectPlay 8 Protocol: Core and Service Providers

Copyright © 2013 Microsoft Corporation.

dwNameOffset
dwNameSize
dwDataOffset
dwDataSize
dwPasswordOffset
dwPasswordSize
dwConnectDataOffset
dwConnectDataSize
dwURLOffset
dwURLSize
guidInstance
guidApplication
url (variable)
connectData (variable)
Password (variable)

Copyright © 2013 Microsoft Corporation.

data (variable)
name (variable)

dwPacketType (4 bytes): A 32-bit field that contains the packet type.

Value	Meaning
DN_MSG_INTERNAL_PLAYER_CONNECT_INFO 0x000000C1	Sends client/peer connection information to the server/host.

dwFlags (4 bytes): A 32-bit field that specifies the connect flags.

Value	Meaning
DP_OBECT_TYPE_CLIENT 0x00000002	Connecting application is a client.
DN_OBJECT_TYPE_PEER 0x00000004	Connecting application is a peer.

dwDNETVersion (4 bytes): A 32-bit field that specifies the DirectPlay version.

Value	Meaning
0x0000001	DirectX 8.0
0x0000002	DirectX 8.1
0x0000003	PocketPC
0x0000004	Not used
0x0000005	Windows Server 2003
0x0000006	DirectX 8.2

- dwNameOffset (4 bytes): A 32-bit field that provides the offset from the end of dwPacketType of the connecting application's name field. If dwNameOffset is 0, the packet does not include name data.
- dwNameSize (4 bytes): A 32-bit field that specifies the size, in bytes, of the data in the name field. If dwNameOffset is set to 0, dwNameSize SHOULD also be 0. If dwNameOffset is not 0, dwNameSize SHOULD also not be 0.

[MC-DPL8CS] — v20130722 DirectPlay 8 Protocol: Core and Service Providers

Copyright © 2013 Microsoft Corporation.

- dwDataOffset (4 bytes): A 32-bit field that specifies the offset from the end of dwPacketType of the data field. If dwNameOffset is 0, the packet does not include application data.
- dwDataSize (4 bytes): A 32-bit field that specifies the size, in bytes, of the data field. If dwDataOffset is set to 0, dwDataSize SHOULD also be 0. If dwDataOffset is not 0, dwDataSize SHOULD also not be 0.
- **dwPasswordOffset (4 bytes):** A 32-bit field that specifies the offset from the end of **dwPacketType** of the **Password** field.
- dwPasswordSize (4 bytes): A 32-bit field that specifies the size, in bytes, of the Password field. If dwPasswordOffset is set to 0, dwPasswordSize SHOULD also be 0. If dwPasswordOffset is not 0, dwPasswordSize SHOULD also not be 0.
- dwConnectDataOffset (4 bytes): A 32-bit field that specifies the offset from the end of dwPacketType of the connectData field. If dwConnectDataOffset is 0, the packet does not include connection data.
- dwConnectDataSize (4 bytes): A 32-bit field that specifies the size, in bytes, of the connectData field. If dwConnectDataOffset is 0, dwConnectDataSize SHOULD also be 0. If dwConnectDataOffset is not 0, dwConnectDataSize SHOULD also not be 0.
- **dwURLOffset (4 bytes):** A 32-bit field that specifies the offset from the end of **dwPacketType** to the **url** field. If **dwURLOffset** is 0, the packet does not include the client URL. This URL represents the address of the client/peer that is connecting to the game session.
- dwURLSize (4 bytes): A 32-bit field that specifies the size, in bytes, of the url field. If dwURLOffset is 0, dwURLSize SHOULD also be 0. If dwURLOffset is not 0, dwURLSize SHOULD also not be 0.
- **guidInstance (16 bytes):** A 128-bit field that contains the GUID that identifies the particular instance of the server/host application to which the client/peer is attempting to connect. Each instance of a DirectPlay server/host application generates a new unique GUID each time the application hosts a new game session. In order for the client/peer to connect, the value of **guidInstance** MUST match the value of the GUID instance defined on the server/host or the value MUST be all zeroes. If a different, nonzero GUID instance value is specified, the recipient MUST send a <u>DN CONNECT FAILED</u> message with the result code DPNERR_INVALIDINSTANCE (0x80158380) and terminate the [MC-DPL8R] connection. For information on how a client/peer retrieves the value of the GUID instance defined on the server/host, see the description of the **ApplicationInstanceGUID** field in the <u>EnumResponse</u> message defined in [MC-DPLHP] section 2.2.2.
- **guidApplication (16 bytes):** A 128-bit field that specifies the application's assigned GUID. This is the unique identifier for the specific application, not per instance.
- **url (variable):** A variable-length field that contains a 0-terminated byte character array that specifies the client URL. This field's position is determined by **dwURLOffset** and the size stated in **dwURLSize**. It is defined in <u>DN_ADDRESSING_URL</u>.
- connectData (variable): A variable-length field that contains a byte array that provides the connection data. This field's position is determined by dwConnectDataOffset and the size stated in dwConnectDataSize.
- **Password (variable):** A variable-length field that contains a 0-terminated **wide character** array that specifies the application password data. This field's position is determined by

Copyright © 2013 Microsoft Corporation.

dwPasswordOffset and the size stated in **dwPasswordSize**. This data is passed in clear text to the protocol layer.

- **data (variable):** A variable-length field that contains a byte array that specifies the application data. This field's position is determined by **dwDataOffset** and the size stated in **dwDataSize**.
- **name (variable):** A variable-length field that contains a 0-terminated wide character array that specifies the client/peer name. This field's position is determined by **dwNameOffset** and the size stated in **dwNameSize**.

2.2.1.2 DN_INTERNAL_MESSAGE_PLAYER_CONNECT_INFO_EX

This is the first message passed into a host/server to initiate the connect sequence.

Note This packet is an extended version of the <u>DN INTERNAL MESSAGE PLAYER CONNECT INFO</u> packet for DirectPlay 9 that includes the **dwAlternateAddressDataOffset**,

dwAlternateAddressDataSize, and **alternateAddressData** fields. If the value of the **dwDNETVersion** field is 7 or greater, the message is

DN_INTERNAL_MESSAGE_PLAYER_CONNECT_INFO_EX; otherwise, if it is less than 7, the message is DN_INTERNAL_MESSAGE_PLAYER_CONNECT_INFO. The host/server has to recognize both messages, as clients/peers can send in either type of message depending on the client/peer version.

0	1 2	2 3	2	4	5	6	7	8	3 9	1 0	1	2	3	4	5	6	7	8	9	2 0	1	2	3	4	5	6	7	8	9	3 0	1
	dwPacketType																														
	dwFlags																														
	dwDNETVersion																														
	dwNameOffset																														
														dw	Nai	neS	lize														
														dw	Dat	aOfl	fset														
														dv	vDa	taSi	ize														
													ď	wPa	ssw	ord	Offs	set													
													C	dwP	assı	word	dSiz	e													
													dw	Con	nec	tDat	aOf	ffset	t												
													d٧	/Cor	nne	ctDa	ataS	Size													
														dw	UR	LOff	set														
														d	wUF	RLSi	ze														

[MC-DPL8CS] — v20130722 DirectPlay 8 Protocol: Core and Service Providers

Copyright © 2013 Microsoft Corporation.

guidInstance
guidApplication
dwAlternateAddressDataOffset
dwAlternateAddressDataSize
alternateAddressData (variable)
url (variable)
connectData (variable)
Password (variable)
data (variable)
name (variable)

dwPacketType (4 bytes): A 32-bit field that contains the packet type.

[MC-DPL8CS] — v20130722 DirectPlay 8 Protocol: Core and Service Providers

Copyright © 2013 Microsoft Corporation.

Value	Meaning
DN_MSG_INTERNAL_PLAYER_CONNECT_INFO 0x000000C1	Sends client/peer connection information to the server/host.

dwFlags (4 bytes): A 32-bit field that specifies the connect flags.

Value	Meaning
DP_OBECT_TYPE_CLIENT 0x00000002	Connecting application is a client.
DN_OBJECT_TYPE_PEER 0x00000004	Connecting application is a peer.

dwDNETVersion (4 bytes): A 32-bit field that specifies the DirectPlay version.

Value	Meaning
0x0000007	DirectX 9.0
0x0000008	DirectX 9.0

- dwNameOffset (4 bytes): A 32-bit field that provides the offset from the end of dwPacketType of the connecting application's name field. If dwNameOffset is 0, the packet does not include name data.
- dwNameSize (4 bytes): A 32-bit field that specifies the size, in bytes, of the data in the name field. If dwNameOffset is set to 0, dwNameSize SHOULD also be 0. If dwNameOffset is not 0, dwNameSize SHOULD also not be 0.
- dwDataOffset (4 bytes): A 32-bit field that specifies the offset from the end of dwPacketType of the data field. If dwNameOffset is 0, the packet does not include application data.
- dwDataSize (4 bytes): A 32-bit field that specifies the size, in bytes, of the data field. If dwDataOffset is set to 0, dwDataSize SHOULD also be 0. If dwDataOffset is not 0, dwDataSize SHOULD also not be 0.
- **dwPasswordOffset (4 bytes):** A 32-bit field that specifies the offset from the end of **dwPacketType** of the **Password** field.
- dwPasswordSize (4 bytes): A 32-bit field that specifies the size, in bytes, of the password. If dwPasswordOffset is set to 0, dwPasswordSize SHOULD also be 0. If dwPasswordOffset is not 0, dwPasswordSize SHOULD also not be 0.
- dwConnectDataOffset (4 bytes): A 32-bit field that specifies the offset from the end of dwPacketType of the connectData field. If dwConnectDataOffset is 0, the packet does not include connection data.
- dwConnectDataSize (4 bytes): A 32-bit field that specifies the size, in bytes, of the connectData field. If dwConnectDataOffset is 0, dwConnectDataSize SHOULD also be 0. If dwConnectDataOffset is not 0, dwConnectDataSize SHOULD also not be 0.

[MC-DPL8CS] — v20130722 DirectPlay 8 Protocol: Core and Service Providers

Copyright © 2013 Microsoft Corporation.

- **dwURLOffset (4 bytes):** A 32-bit field that specifies the offset from the end of **dwPacketType** to the **url** field. If **dwURLOffset** is 0, the packet does not include the client URL. This URL represents the address of the client/peer that is connecting to the game session.
- dwURLSize (4 bytes): A 32-bit field that specifies the size, in bytes, of the url field. If dwURLOffset is 0, dwURLSize SHOULD also be 0. If dwURLOffset is not 0, dwURLSize SHOULD also not be 0.
- **guidInstance (16 bytes):** A 128-bit field that contains the GUID that identifies the particular instance of the server/host application to which the client/peer is attempting to connect. Each instance of a DirectPlay server/host application generates a new unique GUID each time the application hosts a new game session. In order for the client/peer to connect, the value of **guidInstance** MUST match the value of the GUID instance defined on the server/host or the value MUST be all zeroes. If a different, nonzero GUID instance value is specified, the recipient MUST send a <u>DN CONNECT FAILED</u> message with the result code DPNERR_INVALIDINSTANCE (0x80158380) and terminate the [MC-DPL8R] connection. For information on how a client/peer retrieves the value of the GUID instance defined on the server/host, see the description of the **ApplicationInstanceGUID** field in the <u>EnumResponse</u> message defined in [MC-DPLHP] section 2.2.2.
- **guidApplication (16 bytes):** A 128-bit field that specifies the application's assigned GUID. This is the unique identifier for the specific application, not per instance.
- dwAlternateAddressDataOffset (4 bytes): A 32-bit field that specifies the offset from the end of dwPacketType to the alternateAddressData field. If dwAlternateAddressDataOffset is 0, the packet does not include the alternate address data.
- dwAlternateAddressDataSize (4 bytes): A 32-bit field that specifies the size, in bytes, of the alternateAddressData field. If dwAlternateAddressDataOffset is set to 0, dwAlternateAddressDataSize SHOULD also be 0. If dwAlternateAddressDataOffset is not 0, dwAlternateAddressDataSize SHOULD also not be 0.
- alternateAddressData (variable): A variable-length field that specifies alternative address data used to connect the client. This field's position is determined by dwAlternateAddressDataOffset and the size stated in dwAlternateAddressDataSize. The addresses that are passed into the alternateAddressData field are formatted via the <u>DN_ALTERNATE_ADDRESS</u> structure. Because DN_ALTERNATE_ADDRESS contains its own size, multiple alternate addresses can be passed in by appending the DN_ALTERNATE_ADDRESS structures together. However, the maximum number of alternate addresses that can be passed in at a single time is limited to 12.
- **url (variable):** A variable-length field that contains a 0-terminated byte character array that specifies the client URL. This field's position is determined by **dwURLOffset** and the size stated in **dwURLSize**. It is defined in <u>DN_ADDRESSING_URL</u>.
- connectData (variable): A variable-length field that contains a byte array that provides the connection data. This field's position is determined by dwConnectDataOffset and the size stated in dwConnectDataSize.
- Password (variable): A variable-length field that contains a 0-terminated wide character array that specifies the application password data. This field's position is determined by dwPasswordOffset and the size stated in dwPasswordSize. This data is passed in clear text to the protocol layer.

Copyright © 2013 Microsoft Corporation.

data (variable): A variable-length field that contains a byte array that specifies the application data. This field's position is determined by **dwDataOffset** and the size stated in **dwDataSize**.

name (variable): A variable-length field that contains a 0-terminated wide character array that specifies the client/peer name. This field's position is determined by **dwNameOffset** and the size stated in **dwNameSize**.

2.2.1.3 DN_CONNECT_FAILED

The DN_CONNECT_FAILED packet indicates that a connection attempt failed.

0	1	2	3	4	5	6	7	8	9	1 0	1	2	3	4	5	6	7	8	9	2 0	1	2	3	4	5	6	7	8	9	3 0	1
	dwPacketType																														
	hResultCode																														
	dwReplyOffset																														
														dw	Rep	lyS	ize														
	reply (variable)																														

dwPacketType (4 bytes): A 32-bit field that contains the packet type.

Value	Meaning
DN_MSG_INTERNAL_CONNECT_FAILED 0x000000C5	Connection attempt failed.

hResultCode (4 bytes): A 32-bit field that contains the failure code.

Value	Meaning
DPNERR_ALREADYCLOSING 0x80158050	Server/host is closing or host is migrating.
DPNERR_NOTHOST 0x80158530	Attempting to connect to an application that is not the host/server.
DPNERR_INVALIDINTERFACE 0x80158390	Nonclient attempting to connect to a server. Nonpeer attempting to connect to a host/peer.
DPNERR_INVALIDVERSION 0x80158460	Version passed in is not a valid DirectPlay version.
DPNERR_INVALIDINSTANCE 0x80158380	Instance GUID is not valid for this game session.
DPNERR_INVALIDAPPLICATION	Application GUID is not valid for this application.

[MC-DPL8CS] — v20130722 DirectPlay 8 Protocol: Core and Service Providers

Copyright © 2013 Microsoft Corporation.

Value	Meaning
0x80158300	
DPNERR_INVALIDPASSWORD 0x80158410	Password passed in does not match what is expected.
DPNERR_HOSTREJECTEDCONNECTION 0x80158260	Application declined connection attempt.
DPNERR_GENERIC 0x80004005	An undetermined error occurred inside a DirectX subsystem. This includes uncommon errors that cannot be generalized.

dwReplyOffset (4 bytes): A 32-bit field that specifies the offset from the end of dwPacketType to the reply field. If dwReplyOffset is 0, there is no reply data.

- dwReplySize (4 bytes): A 32-bit field that specifies the size, in bytes, of the data in the reply
 field. If dwReplyOffset is 0, dwReplySize SHOULD also be 0. If dwReplyOffset is not 0,
 dwReplySize SHOULD also not be 0.
- **reply (variable):** A variable-length field that contains an array of bytes that provides a reply message from the application identifying the connection failure. Reply data is only expected when the failure type is **DPNERR_HOSTREJECTEDCONNECTION**.

2.2.1.4 DN_SEND_CONNECT_INFO

The DN_SEND_CONNECT_INFO packet is sent from the host/server indicating to the connecting peer/client that it has joined the game session.

0	1	2	3	4	5	6	7	8	9	1 0	1	2	3	4	5	6	7	8	9	2 0	1	2	3	4	5	6	7	8	9	3 0	1
	dwPacketType																														
	dwReplyOffset																														
	dwReplySize																														
	dwSize																														
														(dwF	lags	5														
														dwl	٩ax	Play	/ers	;													
													d١	wСu	rrei	ntPla	aye	rs													
	dwSessionNameOffset																														
	dwSessionNameSize																														

[MC-DPL8CS] — v20130722 DirectPlay 8 Protocol: Core and Service Providers

Copyright © 2013 Microsoft Corporation.

dwPasswordOffset								
dwPasswordSize								
dwReservedDataOffset								
dwReservedDataSize								
dwApplicationReservedDataOffset								
dwApplicationReservedDataSize								
guidInstance								
guidApplication								
dpnid								
dwVersion								
dwVersionNotUsed								
dwEntryCount								
dwMembershipCount								
DN_NameTable_Entry_Info (variable)								
DN_NameTable_Membership_Info (variable)								

Copyright © 2013 Microsoft Corporation.

Release: Monday, July 22, 2013

24 / 99

URL (variable)
Data (variable)
Name (variable)
ApplicationReservedData (variable)
ReservedData (variable)
Password (variable)
SessionName (variable)
Reply (variable)

dwPacketType (4 bytes): A 32-bit integer that indicates the packet type.

Value	Meaning
DN_MSG_INTERNAL_SEND_CONNECT_INFO 0x000000C2	The server/host response to a client/peer that contains game session information.

dwReplyOffset (4 bytes): A 32-bit field that specifies the offset in bytes from the end of dwPacketType of the reply field. If dwReplyOffset is 0, the packet does not include a reply.

dwReplySize (4 bytes): A 32-bit field that specifies the size, in bytes, of the reply field. If dwReplyOffset is set to 0, dwReplySize MUST be 0. If dwReplyOffset is not 0, dwReplySize MUST NOT be 0.

[MC-DPL8CS] — v20130722 DirectPlay 8 Protocol: Core and Service Providers

Copyright © 2013 Microsoft Corporation.

dwSize (4 bytes): A 32-bit field that specifies the size, in bytes, of the application description information. This includes all fields starting with **dwSize** through **guidApplication**.

dwFlags (4 bytes): A 32-bit integer that specifies the applic

Value	Meaning
DPNSESSION_CLIENT_SERVER 0x00000001	A client/server game session.
DPNSESSION_MIGRATE_HOST 0x00000004	Host migration is allowed.
DPNSESSION_NODPNSVR 0x00000040	The DirectPlay enumeration server is not running.
DPNSESSION_REQUIREPASSWORD 0x00000080	Password is REQUIRED.
DPNSESSION_NOENUMS 0x00000100	No enumerations are allowed from the game session. This value is only available in DirectPlay 9.
DPNSESSION_FAST_SIGNED 0x00000200	Fast signing is turned on for the game session. Passed to protocol layer. Cannot be used with DPNSESSION_FULL_SIGNED . This value is available only in DirectPlay 9.
DPNSESSION_FULL_SIGNED 0x00000400	Full signing turned on for the game session. Passed to protocol layer. Cannot be used with DPNSESSION_FAST_SIGNED . This value is available only in DirectPlay 9.

- **dwMaxPlayers (4 bytes):** A 32-bit integer that specifies the maximum number of clients/peers allowed in the game session. A value of 0 indicates that the maximum number of players is not specified.
- **dwCurrentPlayers (4 bytes):** A 32-bit integer that specifies the current number of clients/peers in the game session.
- dwSessionNameOffset (4 bytes): A 32-bit field that specifies the offset in bytes from the end of dwPacketType to the sessionName field. If dwSessionNameOffset is 0, the packet does not include a game session name.
- dwSessionNameSize (4 bytes): A 32-bit field that specifies the size, in bytes, of the sessionName field. If dwSessionNameOffset is 0, dwSessionNameSize MUST be 0. If dwSessionNameOffset is not 0, dwSessionNameSize MUST NOT be 0.
- dwPasswordOffset (4 bytes): A 32-bit field that specifies the offset, in bytes, from the end of dwPacketType to the start of the password. If dwPasswordOffset is 0, the packet does not include a password.
- dwPasswordSize (4 bytes): A 32-bit field that specifies the size, in bytes, of the password. If dwPasswordOffset is 0, dwPasswordSize MUST be 0. If dwPasswordOffset is not 0, dwPasswordSize MUST NOT be 0.

[MC-DPL8CS] — v20130722 DirectPlay 8 Protocol: Core and Service Providers

Copyright © 2013 Microsoft Corporation.

- **dwReservedDataOffset (4 bytes):** A 32-bit field that specifies the offset, in bytes, from the end of **dwPacketType** to the **reservedData** field. If **dwReservedDataOffset** is 0, the packet does not include reserved data.
- dwReservedDataSize (4 bytes): A 32-bit field that specifies the size, in bytes, of the
 reservedData field. If dwReservedDataOffset is 0, dwReservedDataSize MUST be 0. If
 dwReservedDataOffset is not 0, dwReservedDataSize MUST NOT be 0.
- dwApplicationReservedDataOffset (4 bytes): A 32-bit field that specifies the offset, in bytes, from the end of dwPacketType to the applicationReservedData field. If dwApplicationReservedDataOffset is 0, the packet does not include application reserved data.
- dwApplicationReservedDataSize (4 bytes): A 32-bit field that specifies the size, in bytes, of the applicationReservedData field. If dwApplicationReservedDataOffset is 0, dwApplicationReservedDataSize MUST also be 0. If dwApplicationReservedDataOffset is not 0, dwApplicationReservedDataSize MUST NOT be 0.
- **guidInstance (16 bytes):** A 128-bit field that contains the GUID that identifies the particular instance of the server/host application. The value of this field implicitly SHOULD match the value of the **guidInstance** field specified in the

DN INTERNAL MESSAGE PLAYER CONNECT INFO or

<u>DN INTERNAL MESSAGE PLAYER CONNECT INFO EX</u> message, unless that field contained all zeroes, in which case this **guidInstance** value informs the receiving client of the actual game session instance GUID.

guidApplication (16 bytes): The application GUID as defined by the host/server.

dpnid (4 bytes): A 32-bit integer created by the server/host that provides the identifier for the new client joining the game session. For more information, see <u>DN DPNID</u>.

dwVersion (4 bytes): A 32-bit integer that specifies the current name table version.

dwVersionNotUsed (4 bytes): Not used.

- **dwEntryCount (4 bytes):** A 32-bit integer that provides the number of entries in the name table contained in the <u>DN_NAMETABLE_ENTRY_INFO</u> field below. These are in essence players in the game session.
- **dwMembershipCount (4 bytes):** A 32-bit integer that provides the number of memberships in the name table contained in the <u>DN NAMETABLE MEMBERSHIP INFO</u> field below. These are in essence player to group combinations.
- **DN_NameTable_Entry_Info (variable):** This field contains a variable-length array of DN_NAMETABLE_ENTRY_INFO structures. The length of this array is described above in the **dwEntryCount** field. Each entry in this array describes a player or group in the game session. In peer-to-peer mode, the host MUST transmit entries for all existing participants and the new participant. In client/server mode, the server MUST transmit only two entries: one for the server player and one for the new participant.
- **DN_NameTable_Membership_Info (variable):** This field contains a variable-length array of DN_NAMETABLE_MEMBERSHIP_INFO structures. The length of this array is described above in the **dwMembershipCount** field. Each entry in this array describes a player/group combination.
- **URL (variable):** A variable-length field that contains a 0-terminated character array that provides the URL of a user in the game session. This field's position is determined by

[MC-DPL8CS] — v20130722 DirectPlay 8 Protocol: Core and Service Providers 27 / 99

Copyright \odot 2013 Microsoft Corporation.

dwURLOffset and the size stated in **dwURLSize**, both fields in the corresponding DN_NAMETABLE_ENTRY_INFO structure. There can be multiple instances of the URL field, as defined by the number of DN_NAMETABLE_ENTRY_INFO sections that are included.

- **Data (variable):** A variable-length field that contains a 0-terminated character array that specifies the user data. This field's position is determined by **dwDataOffset** and the size stated in **dwDataSize**, both fields in the corresponding DN_NAMETABLE_ENTRY_INFO structure. There can be multiple instances of the Data field, as defined by the number of DN_NAMETABLE_ENTRY_INFO sections that are included.
- Name (variable): A variable-length field that contains a 0-terminated wide character array that contains the client name. This field's position is determined by dwNameOffset and the size stated in dwNameSize, both fields in the corresponding DN_NAMETABLE_ENTRY_INFO structure. There can be multiple instances of the Name field, as defined by the number of DN_NAMETABLE_ENTRY_INFO sections that are included.
- ApplicationReservedData (variable): A variable-length field that contains a 0-terminated character array that specifies the application reserved data. This field's position is determined by dwApplicationReservedDataOffset and the size stated in dwApplicationReservedDataSize.
- **ReservedData (variable):** A variable-length field that contains a byte array that provides the reserved data. This field's position is determined by **dwReservedDataOffset** and the size stated in **dwReservedDataSize**.
- Password (variable): A variable-length field that contains a 0-terminated wide character array that specifies the application password data. This field's position is determined by dwPasswordOffset and the size stated in dwPasswordSize. This data is passed in clear text to the protocol layer.
- SessionName (variable): A variable-length field that contains a 0-terminated wide character array that specifies the game session name. This field's position is determined by dwSessionNameOffset and the size stated in dwSessionNameSize.
- **Reply (variable):** A variable-length field that contains a byte array that provides the reply. This field's position is determined by **dwReplyOffset** and the size stated in **dwReplySize**.

2.2.1.5 DN_NAMETABLE_ENTRY_INFO

The DN_NAMETABLE_ENTRY_INFO contains a player or group that exists in a DirectPlay 8 name table. This includes all the information that the DirectPlay 8 Protocol: Core and Service Providers would need about a certain entry.

0	1	2	3	4	5	6	7	8	9	1 0	1	2	3	4	5	6	7	8	9	2 0	1	2	3	4	5	6	7	8	9	3 0	1
															dpı	nid															
														dp	nid0	Dwr	ner														
														(lwF	lags	5														
														d١	٧Ve	rsio	n														

[MC-DPL8CS] — v20130722 DirectPlay 8 Protocol: Core and Service Providers

Copyright © 2013 Microsoft Corporation.

dwVersionNotUsed
dwDNETVersion
dwNameOffset
dwNameSize
dwDataOffset
dwDataSize
dwURLOffset
dwURLSize

- **dpnid (4 bytes):** A 32-bit integer that specifies the DirectPlay identifier **(DPNID)** of the player or group that has been defined by the host/server. For more information about DPNIDs, see section 2.2.7.
- dpnidOwner (4 bytes): A 32-bit integer that provides the DirectPlay identifier (DPNID) for the owner of the player or group. When the DN_NAMETABLE_ENTRY_INFO message represents a group, that is, NAMETABLE_ENTRY_FLAG_GROUP is set in the dwFlags field, the dpnidOwner field MUST be nonzero. When DN_NAMETABLE_ENTRY_INFO represents a player, dpnidOwner SHOULD be set to zero when sending and MUST be ignored on receipt. For more information about DPNIDs, see section 2.2.7.
- **dwFlags (4 bytes):** A 32-bit integer that specifies the name table entry flags. Entries are OR'd together.

Value	Meaning
NAMETABLE_ENTRY_FLAG_LOCAL 0x00000001	The name table entry is the local player.
NAMETABLE_ENTRY_FLAG_HOST 0x00000002	The name table entry is the host.
NAMETABLE_ENTRY_FLAG_ALL_PLAYERS_GROUP 0x00000004	The name table entry is the All Players Group.
NAMETABLE_ENTRY_FLAG_GROUP 0x00000010	The name table entry is a group.
NAMETABLE_ENTRY_FLAG_GROUP_AUTODESTRUCT 0x00000040	The name table entry supports group autodestruct.
NAMETABLE_ENTRY_FLAG_PEER 0x00000100	The name table entry is a peer. In peer-to- peer mode, the name table entry representing the host of the game session is also marked as a peer.
NAMETABLE_ENTRY_FLAG_CLIENT	The name table entry is a client.

Copyright © 2013 Microsoft Corporation.

Value	Meaning
0x0000200	
NAMETABLE_ENTRY_FLAG_SERVER 0x00000400	The name table entry is a server.
NAMETABLE_ENTRY_FLAG_CONNECTING 0x00001000	The name table entry is connecting.
NAMETABLE_ENTRY_FLAG_AVAILABLE 0x00002000	The name table entry is to make the member available for use.
NAMETABLE_ENTRY_FLAG_DISCONNECTING 0x00004000	The name table entry to indicate disconnecting.
NAMETABLE_ENTRY_FLAG_INDICATED 0x00010000	The name table entry to indicate connection to the application.
NAMETABLE_ENTRY_FLAG_CREATED 0x00020000	The name table entry to indicate the application was given a created player.
NAMETABLE_ENTRY_FLAG_NEED_TO_DESTROY 0x00040000	The name table entry to indicate the need to destroy the player.
NAMETABLE_ENTRY_FLAG_IN_USE 0x00080000	The name table entry to indicate that the player is in use.

dwVersion (4 bytes): A 32-bit integer that specifies the version number of the name table.

dwVersionNotUsed (4 bytes): Not used.

dwDNETVersion (4 bytes): A 32-bit integer that provides the DirectPlay version.

Value	Meaning
0x0000001	DirectX 8.0
0x0000002	DirectX 8.1
0x0000003	PocketPC
0x0000004	Not used.
0x0000005	Windows Server 2003
0x0000006	DirectX 8.2
0x0000007	DirectX 9.0
0x0000008	DirectX 9.0

dwNameOffset (4 bytes): The offset, in bytes, from the end of **dwPacketType** to the **name** field. (Defined in <u>DN_SEND_CONNECT_INFO</u>). If **dwNameOffset** is 0, there is not a name.

dwNameSize (4 bytes): The size, in bytes, of the name field. (Specified in section 2.2.1.4). If dwNameOffset is 0, dwNameSize SHOULD also be 0. If dwNameOffset is not 0, dwNameSize SHOULD also not be 0.

[MC-DPL8CS] — v20130722 DirectPlay 8 Protocol: Core and Service Providers

Copyright © 2013 Microsoft Corporation.

- **dwDataOffset (4 bytes):** The offset, in bytes, from the end of **dwPacketType** to the **data** field. If **dwDataOffset** is 0, there is no additional data.
- dwDataSize (4 bytes): The size, in bytes, of the data field. If dwDataOffset is 0, dwDataSize SHOULD also be 0. If dwDataOffset is not 0, dwDataSize SHOULD also not be 0.
- **dwURLOffset (4 bytes):** The offset, in bytes, from the end of **dwPacketType** to the **url** field. Specified in section 2.2.8).

dwURLSize (4 bytes): The size, in bytes, of the url field.

2.2.1.6 DN_NAMETABLE_MEMBERSHIP_INFO

The DN_NAMETABLE_MEMBERSHIP_INFO structure contains information about a name table's group and player memberships. The number of DN_NAMETABLE_MEMBERSHIP_INFO structures in this packet is specified in the **dwMembershipCount** field.

0	1	2	3	4	5	6	7	8	9	1 0	1	2	3	4	5	6	7	8	9	2 0	1	2	3	4	5	6	7	8	9	3 0	1
														dp	nidl	Play	ver														
														dp	nid	Gro	up														
														d١	wVe	rsic	on														
	dwVersionNotUsed																														

dpnidPlayer (4 bytes): A 32-bit integer that specifies the DirectPlay identifier for the user. For more information, see section <u>2.2.7</u>.

dpnidGroup (4 bytes): A 32-bit integer that provides the DirectPlay identifier for the group. For more information, see section <u>2.2.7</u>.

dwVersion (4 bytes): A 32-bit integer that specifies the name table version.

dwVersionNotUsed (4 bytes): Not used.

2.2.1.7 DN_ADD_PLAYER (Peer-to-Peer Mode Only)

The DN_ADD_PLAYER packet is sent from the host and instructs peers to add a specified peer to the game session.

0	1	2	3	4	5	6	7	8	9	1 0	1	2	3	4	5	6	7	8	9	2 0	1	2	3	4	5	6	7	8	9	3 0	1
														dwF	Pack	etT	уре														
															dpı	nid															
	dpnidOwner																														

[MC-DPL8CS] — v20130722 DirectPlay 8 Protocol: Core and Service Providers

Copyright © 2013 Microsoft Corporation.

dwFlags
dwVersion
dwVersionNotUsed
dwDNETClientVersion
dwNameOffset
dwNameSize
dwDataOffset
dwDataSize
dwURLOffset
dwURLSize
url (variable)
data (variable)
name (variable)

dwPacketType (4 bytes): A 32-bit field that contains the packet type.

Value	Meaning
DN_MSG_INTERNAL_ADD_PLAYER 0x000000D0	Instructs peers to add the specified peer to the game session.

dpnid (4 bytes): A 32-bit field that contains the identifier of the peer to add. For more information, see section 2.2.7.

dpnidOwner (4 bytes): A 32-bit field that contains the identifier of the game session owner. For more information, see section <u>2.2.7</u>.

dwFlags (4 bytes): A 32-bit field that contains player flags.

[MC-DPL8CS] — v20130722 DirectPlay 8 Protocol: Core and Service Providers

Copyright © 2013 Microsoft Corporation.

Value	Meaning
NAMETABLE_ENTRY_FLAG_LOCAL 0x00000001	Name table entry is the local player.
NAMETABLE_ENTRY_FLAG_HOST 0x00000002	Name table entry is the host.
NAMETABLE_ENTRY_FLAG_ALL_PLAYERS_GROUP 0x00000004	Name table entry is the All Players Group.
NAMETABLE_ENTRY_FLAG_GROUP 0x00000010	Name table entry is a group.
NAMETABLE_ENTRY_FLAG_GROUP_AUTODESTRUCT 0x00000040	Name table entry supports group autodestruct.
NAMETABLE_ENTRY_FLAG_PEER 0x00000100	Name table entry is a peer.
NAMETABLE_ENTRY_FLAG_CLIENT 0x00000200	Name table entry is a client.
NAMETABLE_ENTRY_FLAG_SERVER 0x00000400	Name table entry is a server.
NAMETABLE_ENTRY_FLAG_CONNECTING 0x00001000	Name table entry is connecting.
NAMETABLE_ENTRY_FLAG_AVAILABLE 0x00002000	Name table entry is to make member available for use.
NAMETABLE_ENTRY_FLAG_DISCONNECTING 0x00004000	Name table entry to indicate disconnecting.
NAMETABLE_ENTRY_FLAG_INDICATED 0x00010000	Name table entry to indicate connection to an application.
NAMETABLE_ENTRY_FLAG_CREATED 0x00020000	Name table entry to indicate that the application was given the created player.
NAMETABLE_ENTRY_FLAG_NEED_TO_DESTROY 0x00040000	Name table entry to indicate that the game session owner needs to destroy a player.
NAMETABLE_ENTRY_FLAG_IN_USE 0x00080000	Name table entry to indicate that the player is in use.

dwVersion (4 bytes): A 32-bit field that specifies the current name table version number.

dwVersionNotUsed (4 bytes): Not used.

dwDNETClientVersion (4 bytes): A 32-bit field that contains the DirectPlay version of the client being added to the game session.

Value	Meaning
0x0000001	DirectX 8.0

[MC-DPL8CS] — v20130722 DirectPlay 8 Protocol: Core and Service Providers

Copyright © 2013 Microsoft Corporation.

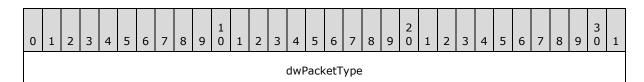
Value	Meaning
0x0000002	DirectX 8.1
0x0000003	PocketPC
0x0000004	Not used
0x0000005	Windows Server 2003
0x0000006	DirectX 8.2
0x0000007	DirectX 9.0
0x0000008	DirectX 9.0

- dwNameOffset (4 bytes): A 32-bit field that contains the offset from the end of dwPacketType to the peer name. If this field is 0, the packet does not include the peer name.
- dwNameSize (4 bytes): A 32-bit field that specifies the size, in bytes, of the name. If dwNameOffset is 0, dwNameSize SHOULD also be 0. If dwNameOffset is not 0, dwNameSize SHOULD also not be 0.
- dwDataOffset (4 bytes): A 32-bit field that contains the offset from the end of dwPacketType to peer data. If this field is 0, the packet does not include peer data.
- dwDataSize (4 bytes): A 32-bit field that specifies the size, in bytes, of the peer data. If dwDataOffset is 0, dwDataSize SHOULD also be 0. If dwDataOffset is not 0, dwDataSize SHOULD also not be 0.
- **dwURLOffset (4 bytes):** A 32-bit field that contains the offset from the end of **dwPacketType** to the peer URL.
- **dwURLSize (4 bytes):** A 32-bit field that specifies the size, in bytes, of the connecting peer's URL address.
- **url (variable):** A variable-length field that contains an array of characters that specify the client URL.
- **data (variable):** A variable-length field that specifies a byte array of characters that contain user data.
- **name (variable):** A variable-length field that specifies an array of wide characters that contain the peer name including the NULL termination character.

2.2.1.8 DN_ACK_CONNECT_INFO

The DN_ACK_CONNECT_INFO packet is sent from the client/peer to the server/host to acknowledge the receipt of connection information. This packet contains no user data beyond the packet type field.

Copyright © 2013 Microsoft Corporation.



dwPacketType (4 bytes): A 32-bit field that contains the packet type.

Value	Meaning
DN_MSG_INTERNAL_ACK_CONNECT_INFO 0x000000C3	Acknowledges (ACK) the receipt of game session information.

2.2.1.9 DN_INSTRUCT_CONNECT

The DN_INSTRUCT_CONNECT packet instructs a peer to connect to a designated peer. This packet uses the <u>CONNECT</u> and <u>CONNECTED</u> packets defined in <u>[MC-DPL8R]</u> sections <u>2.2.1.1</u> and <u>2.2.1.2</u>. For an example of the message sequence for these packets, see <u>[MC-DPL8R]</u> section 4.1.

0	1	2	3	4	5	6	7	8	9	1 0	1	2	3	4	5	6	7	8	9	2 0	1	2	3	4	5	6	7	8	9	3 0	1
														dwF	Pack	etT	ype	9													
															dp	nid															
	dwVersion																														
	dwVersionNotUsed																														

dwPacketType (4 bytes): A 32-bit field that contains the packet type.

Value	Meaning
DN_MSG_INTERNAL_INSTRUCT_CONNECT 0x000000C6	Instructs a peer to connect to a designated peer.

dpnid (4 bytes): A 32-bit field that contains the identifier of the designated client to which the connection is being made. For more information, see section <u>2.2.7</u>.

dwVersion (4 bytes): A 32-bit field that contains the current version of the name table.

dwVersionNotUsed (4 bytes): Not used.

2.2.1.10 DN_SEND_PLAYER_DPNID

The DN_SEND_PLAYER_DPNID packet is used to send a user identification number to another client.

Copyright © 2013 Microsoft Corporation.

0	1	2	3	4	5	6	7	8	9	1 0	1	2	3	4	5	6	7	8	9	2 0	1	2	3	4	5	6	7	8	9	3 0	1
														dwF	Pack	etT	уре														
															dpr	۱D															

dwPacketType (4 bytes): A 32-bit field that contains the packet type.

Value	Meaning
DN_MSG_INTERNAL_SEND_PLAYER_DNID 0x000000C4	Sends user identification to another client/peer.

dpnID (4 bytes): A 32-bit field that contains the identifier of the client/peer. For more information, see section 2.2.7.

2.2.1.11 DN_INSTRUCTED_CONNECT_FAILED

The DN_INSTRUCTED_CONNECT_FAILED packet is sent from a peer to indicate that it was unable to carry out a host instruction to connect to a new peer.

C	1	1	2	3	4	5	6	7	8	9	1 0	1	2	3	4	5	6	7	8	9	2 0	1	2	3	4	5	6	7	8	9	3 0	1
															dwF	Pack	etT	уре	9													
																dpr	۱D															

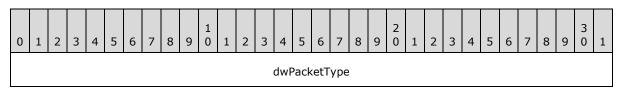
dwPacketType (4 bytes): A 32-bit field that contains the packet type.

Value	Meaning
DN_MSG_INTERNAL_INSTRUCTED_CONNECT_FAILED 0x000000C7	Indicates that a peer was unable to carry out a host's instruction to connect to a new peer.

dpnID (4 bytes): A 32-bit field that contains the identifier for the peer to which the attempted connection failed. For more information, see section <u>2.2.7</u>.

2.2.1.12 DN_CONNECT_ATTEMPT_FAILED

The DN_CONNECT_ATTEMPT_FAILED packet is sent from the host to a connecting peer to indicate that an existing peer in the game session was unable to carry out the host's instruction to connect to a new peer.



[MC-DPL8CS] — v20130722 DirectPlay 8 Protocol: Core and Service Providers

Copyright © 2013 Microsoft Corporation.

```
dpnID
```

Value	Meaning
DN_MSG_INTERNAL_CONNECT_ATTEMPT_FAILED 0x000000C8	Indicates from the host that an existing peer was unable to carry out the host's instruction to connect to a new peer.

dpnID (4 bytes): A 32-bit field that contains the identifier for the existing peer in the game session that was unable to connect to the new peer. For more information, see section 2.2.7.

2.2.2 Disconnect Messages

2.2.2.1 DN_TERMINATE_SESSION

The DN_TERMINATE_SESSION packet instructs the client or the peer to disconnect from the game session.

0	1	2	3	4	5	6	7	8	9	1 0	1	2	3	4	5	6	7	8	9	2 0	1	2	3	4	5	6	7	8	9	3 0	1
														dwF	Pack	cetT	уре	9													
												ď	wTe	ermi	inat	eDa	ataC	Offse	et												
												(dwT	erm	nina	teD	ata	Size	9												
												Te	rmi	nat	eDa	ita ((var	iabl	e)												

dwPacketType (4 bytes): A 32-bit field that contains the packet type.

Value	Meaning
DN_MSG_INTERNAL_TERMINATE_SESSION 0x000000DF	Instructs the client or the peer to close and disconnect itself from the game session.

- dwTerminateDataOffset (4 bytes): A 32-bit field that contains the offset from the end of dwPacketType for the data passed from the server/host application that describes why the client or the peer is being terminated.
- dwTerminateDataSize (4 bytes): A 32-bit field that contains the size, in bytes, of the terminate data. If dwTerminateDataOffset is 0, dwTerminateDataSize SHOULD also be 0. If dwTerminateDataOffset is not 0, dwTerminateDataSize SHOULD also not be 0.
- **TerminateData (variable):** A variable-length field that contains a byte array from the application that describes why the client or the peer is being terminated from the game session.

[MC-DPL8CS] — v20130722 DirectPlay 8 Protocol: Core and Service Providers

Copyright © 2013 Microsoft Corporation.

2.2.2.2 DN_DESTROY_PLAYER

The DN_DESTROY_PLAYER packet instructs the peer to remove a specified user from its name table.

0	1	2	3	4	5	6	7	8	9	1 0	1	2	3	4	5	6	7	8	9	2 0	1	2	3	4	5	6	7	8	9	3 0	1
														dwl	Pack	etT	уре	9													
														dpı	nidL	eav	ring														
														ď	wVe	rsic	on														
													d٧	vVe	rsio	nNo	tUs	ed													
													d١	vDe	stro	byRe	eas	on													

dwPacketType (4 bytes): A 32-bit field that contains the packet type.

Value	Meaning
DN_MSG_INTERNAL_DESTROY_PLAYER 0x000000D1	Instructs the peer to remove the specified peer from the name table.

dpnidLeaving (4 bytes): A 32-bit field that contains the identifier of the client or server to remove from the name table. For more information, see section <u>2.2.7</u>.

dwVersion (4 bytes): A 32-bit field that contains the current name table version number.

dwVersionNotUsed (4 bytes): Not used.

dwDestroyReason (4 bytes): A 32-bit field that contains the reason for terminating the specified client or server.

Value	Meaning
DPNDESTROYPLAYERREASON_NORMAL 0x0001	Peer/host is leaving.
DPNDESTROYPLAYERREASON_CONNECTIONLOST 0x0002	Connection to peer was lost.
DPNDESTROYPLAYERREASON_SESSIONTERMINATED 0x0003	Game session was terminated.
DPNDESTROYPLAYERREASON_HOSTDESTROYEDPLAYER 0x0004	Host removed the peer.

2.2.2.3 DN_HOST_MIGRATE

The DN_HOST_MIGRATE packet is sent from the new host to all remaining peers in the game session to notify them that a migration is taking place.

[MC-DPL8CS] — v20130722 DirectPlay 8 Protocol: Core and Service Providers

Copyright © 2013 Microsoft Corporation.

0	1	2	3	4	5	6	7	8	9	1 0	1	2	3	4	5	6	7	8	9	2 0	1	2	3	4	5	6	7	8	9	3 0	1
														dwF	Pack	etT	ype														
														dpr	nidO	ldH	ost														
														dpn	idN	ew⊦	lost														

Value	Meaning
DN_MSG_INTERNAL_HOST_MIGRATE 0x000000CD	Notified peers in the game session that the host is currently migrating.

dpnidOldHost (4 bytes): A 32-bit field that contains the identifier for the host that has just disconnected. For more information, see section <u>2.2.7</u>.

dpnidNewHost (4 bytes): A 32-bit field that contains the identifier for the newly assigned host that is in the process of migrating. For more information, see section <u>2.2.7</u>.

2.2.2.4 DN_NAMETABLE_VERSION

The DN_NAMETABLE_VERSION packet specifies the version number of the name table.

0	1	2	3	4	5	6	7	8	9	1 0	1	2	3	4	5	6	7	8	9	2 0	1	2	3	4	5	6	7	8	9	3 0	1
														dwF	Pack	etT	ype														
														d١	wVe	rsic	on														
													dw	/Vei	rsioi	۱No	tUs	ed													

dwPacketType (4 bytes): A 32-bit field that contains the packet type.

Value	Meaning
DN_MSG_INTERNAL_NAMETABLE_VERSION 0x000000C9	Specifies the version number of the name table.

dwVersion (4 bytes): A 32-bit field that contains the current name table version number.

dwVersionNotUsed (4 bytes): Not used.

2.2.2.5 DN_RESYNC_VERSION

The DN_RESYNC_VERSION packet is used to request that the name table version number be resynchronized to the current version number.

[MC-DPL8CS] — v20130722 DirectPlay 8 Protocol: Core and Service Providers

Copyright © 2013 Microsoft Corporation.

0	1	2	3	4	5	6	7	8	9	1 0	1	2	3	4	5	6	7	8	9	2 0	1	2	3	4	5	6	7	8	9	3 0	1
														dwF	Pack	etT	уре														
														d١	wVe	rsic	n														
													d٧	/Vei	rsioi	٦No	tUs	ed													

Value	Meaning
DN_MSG_INTERNAL_RESYNC_VERSION 0x000000CA	Requests that the name table version number be resynchronized to the current version number.

dwVersion (4 bytes): A 32-bit field that contains the current name table version number.

dwVersionNotUsed (4 bytes): Not used.

2.2.2.6 DN_REQ_INTEGRITY_CHECK

The DN_REQ_INTEGRITY_CHECK packet requests that a host determine whether a target client is still in the game session.

0	1	2	3	4	5	6	7	8	9	1 0	1	2	3	4	5	6	7	8	9	2 0	1	2	3	4	5	6	7	8	9	3 0	1
	dwPacketType																														
														dwF	Req	Con	text	:													
														dp	nid⊺	Farg	jet														

dwPacketType (4 bytes): A 32-bit field that contains the packet type.

Value	Meaning
DN_MSG_INTERNAL_REQ_INTEGRITY_CHECK 0x000000E2	Requests that the host determine whether a target peer is still in the game session.

dwReqContext (4 bytes): A 32-bit field that contains the context for the request operation. Values for the **dwReqContext** field SHOULD be ignored by the recipient.

dpnidTarget (4 bytes): A 32-bit field that contains the identifier of the selected target peer for the host to validate. For more information, see section <u>2.2.7</u>.

2.2.2.7 DN_INTEGRITY_CHECK

The DN_INTEGRITY_CHECK packet is a request from a host to a peer inquiring whether the peer is still in the game session.

[MC-DPL8CS] — v20130722 DirectPlay 8 Protocol: Core and Service Providers

Copyright © 2013 Microsoft Corporation.

Release: Monday, July 22, 2013

40 / 99

0	1	2	3	4	5	6	7	8	9	1 0	1	2	3	4	5	6	7	8	9	2 0	1	2	3	4	5	6	7	8	9	3 0	1
	dwPacketType																														
													d	pnio	dRe	que	stin	g													

Value	Meaning
DN_MSG_INTERNAL_INTEGRITY_CHECK 0x000000E3	Host is requesting a peer to validate that it is still in the game session.

dpnidRequesting (4 bytes): A 32-bit field that contains the identifier of the peer requesting this validation. For more information, see section <u>2.2.7</u>.

2.2.2.8 DN_INTEGRITY_CHECK_RESPONSE

The DN_INTEGRITY_CHECK_RESPONSE packet is a response from a peer to the host confirming that it is still in the game session.

0	1	2	3	4	5	6	7	8	9	1 0	1	2	3	4	5	6	7	8	9	2 0	1	2	3	4	5	6	7	8	9	3 0	1
	dwPacketType																														
													d	pnio	dRe	que	stin	g													

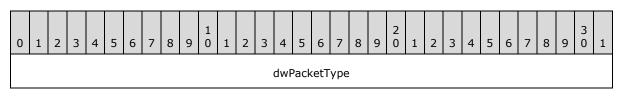
dwPacketType (4 bytes): A 32-bit field that contains the packet type.

Value	Meaning
DN_MSG_INTERNAL_INTEGRITY_CHECK 0x000000E4	Host is requesting a peer to validate that it is still in the game session.

dpnidRequesting (4 bytes): Identifier of the peer that requested the validation. For more information, see section <u>2.2.7</u>.

2.2.2.9 DN_REQ_NAMETABLE_OP

The DN_REQ_NAMETABLE_OP packet is sent from the new host to a peer with a newer name table to request that the peer send back name table operations that have not yet been performed on the host. If no newer name table exists, this message is not sent.



[MC-DPL8CS] — v20130722 DirectPlay 8 Protocol: Core and Service Providers

Copyright © 2013 Microsoft Corporation.

dwVersior	1

dwVersionNotUsed

dwPacketType (4 bytes): A 32-bit field that contains the packet type.

Value	Meaning
DN_MSG_INTERNAL_REQ_NAMETABLE_OP 0x000000CB	Sent from the host after a migration requesting the name table from a peer with a newer name table, if any exists.

dwVersion (4 bytes): A 32-bit field that contains the current name table version number of the host.

dwVersionNotUsed (4 bytes): Not used.

2.2.2.10 DN_ACK_NAMETABLE_OP

The DN_ACK_NAMETABLE_OP packet is sent from the peer that is being queried for name table information back to the new host. It will include all entries missing from the new host's name table.

0	1	2	3	4	5	6	7	8	9	1 0	1	2	3	4	5	6	7	8	9	2 0	1	2	3	4	5	6	7	8	9	3 0	1
														dwF	Pack	etT	ype														
	dwNumEntries																														
	dwMsgId																														
														d٧	νОр	Offs	set														
														d	wOp	oSiz	e														
															0	р															

dwPacketType (4 bytes): A 32-bit field that contains the packet type.

Value	Meaning
DN_MSG_INTERNAL_REQ_NAMETABLE_OP 0x000000CC	Sent from the peer to the new host, acknowledging the new name table information.

dwNumEntries (4 bytes): A 32-bit field that contains the number of name table entries included. The dwMsgId, dwOpOffset, dwOpSize, and op fields are present in a DN_ACK_NAMETABLE_OP message dwNumEntries times.

dwMsgId (4 bytes): A 32-bit field that contains the internal message for the given name table entry.

[MC-DPL8CS] — v20130722 DirectPlay 8 Protocol: Core and Service Providers

Copyright © 2013 Microsoft Corporation.

Value	Meaning
0x00000C6	DN_INSTRUCT_CONNECT (section 2.2.1.9)
0x00000D0	DN_ADD_PLAYER (section 2.2.1.7)
0x00000D1	DN_DESTROY_PLAYER (section 2.2.2.2)
0x000000D7	DN_CREATE_GROUP (section 2.2.4.2)
0x000000D8	DN_DESTROY_GROUP (section 2.2.4.8)
0x000000D9	DN_ADD_PLAYER_TO_GROUP (section 2.2.4.4)
0x00000DA	DN_DELETE_PLAYER_FROM_GROUP (section 2.2.4.6)
0x000000DB	DN_UPDATE_INFO (section 2.2.5.2)

- **dwOpOffset (4 bytes):** A 32-bit field that contains the offset from end of **dwPacketType** for the given operation buffer.
- dwOpSize (4 bytes): A 32-bit field that contains the size for the given operation buffer.
- op (4 bytes): A variable length field that contains the portion of the packet originally associated with the name table operation, except for the dwPacketType field, as indicated by the dwMsgId field. Each operation buffer is atomic to itself. For example, an op value corresponding to a dwMsgId field value of 0x000000D1 would contain the dpnidLeaving, dwVersion, dwVersionNotUsed, and dwDestroyReason field information from an original DN_DESTROY_PLAYER packet.

2.2.2.11 DN_HOST_MIGRATE_COMPLETE

The DN_HOST_MIGRATE_COMPLETE packet informs peers that the session-hosting responsibilities have successfully migrated from the departing old host.

0	1	2	3	4	5	6	7	8	9	1 0	1	2	3	4	5	6	7	8	9	2 0	1	2	3	4	5	6	7	8	9	3 0	1
														dwF	Pack	etT	уре	!													

dwPacketType (4 bytes): A 32-bit field that contains the packet type.

Value	Meaning
DN_MSG_INTERNAL_HOST_MIGRATE_COMPLETE 0x000000CE	Informs peers that the session-hosting responsibilities have successfully migrated from the departing old host.

2.2.3 Send/Receive Messages

There are two different types of user sends:

Normal: The sender does not care whether the receiving application actually received the message. In this case, the <u>DN_SEND_DATA</u> message is used.

[MC-DPL8CS] — v20130722 DirectPlay 8 Protocol: Core and Service Providers

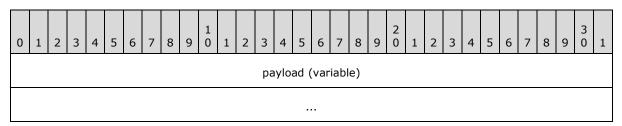
Copyright © 2013 Microsoft Corporation.

Requested Completion: The sender REQUIRES confirmation that the message was delivered to the receiving application.

Note "Delivered to the receiving application" means that the message has been delivered to the application layer, not simply obtained by the receiver's machine. In this case, the <u>DN_REQ_PROCESS_COMPLETION</u> message is used.

2.2.3.1 DN_SEND_DATA

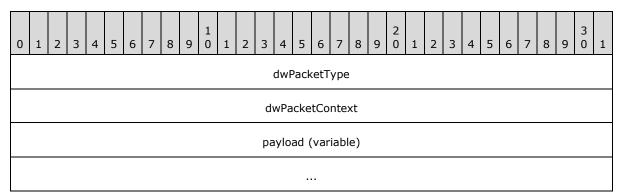
The DN_SEND_DATA message is sent from one player to another player when the sending player's application does not require confirmation from the receiving player's application that the sent data has been consumed.



payload (variable): A variable-length field that contains the application data that is passed from one application to another.

2.2.3.2 DN_REQ_PROCESS_COMPLETION

The DN_REQ_PROCESS_COMPLETION message is sent from one player to another player when the sending player's application wants confirmation regarding when the sent data has been consumed by the receiving player's application.



dwPacketType (4 bytes): A 32-bit field that contains the packet type.

Value	Meaning
DN_MSG_INTERNAL_REQ_PROCESS_COMPLETION 0x000000E0	Used to inform the receiving application that the sending application is requesting delivery verification.

dwPacketContext (4 bytes): A 32-bit field that contains the system identifier for this action. <u>DN_PROCESS_COMPLETION</u> needs to respond to this message in the identical manner in which it was passed.

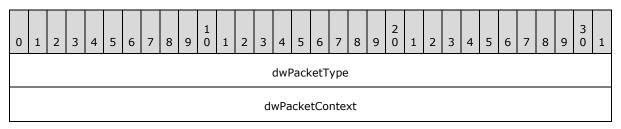
[MC-DPL8CS] — v20130722 DirectPlay 8 Protocol: Core and Service Providers

Copyright © 2013 Microsoft Corporation.

payload (variable): A variable-length field that contains the application data passed from one player to another.

2.2.3.3 DN_PROCESS_COMPLETION

The DN_PROCESS_COMPLETION message is returned to the peer that sent the data after the sent payload has been consumed.



dwPacketType (4 bytes): A 32-bit field that contains the packet type.

Value	Meaning
DN_MSG_INTERNAL_PROCESS_COMPLETION 0x000000E1	Informs the sender that the payload data has been consumed.

dwPacketContext (4 bytes): A 32-bit field that contains the system identifier for this action. The response to this message SHOULD include this context in the identical manner as it was sent.

2.2.4 Group Messages (Peer-to-Peer Mode Only)

Note When working with groups, be aware of considerations related to DirectX Diagnostic (DXDiag). The DXDiag tool (DxDiag.exe) implementation of this specification does not support groups.

2.2.4.1 DN_REQ_CREATE_GROUP

The DN_REQ_CREATE_GROUP packet informs the host that a peer is requesting that a new group be created for the game session.

0	1	2	3	4	5	6	7	8	9	1 0	1	2	3	4	5	6	7	8	9	2 0	1	2	3	4	5	6	7	8	9	3 0	1
														dwF	Pack	etT	уре	9													
													ď	wPa	cke	tCo	nte	xt													
	dwGroupFlags																														
	dwInfoFlags																														
														dw№	lam	eOf	fset	t													

[MC-DPL8CS] — v20130722 DirectPlay 8 Protocol: Core and Service Providers

Copyright © 2013 Microsoft Corporation.

dwNameSize
dwDataOffset
dwDateSize
data (variable)
name (variable)

Value	Meaning
DN_MSG_INTERNAL_REQ_CREATE_GROUP 0x000000D2	Informs the host that a peer is requesting that a new group be created in the game session.

dwPacketContext (4 bytes): A 32-bit field that contains the system identifier for this action. DN_CREATE_GROUP (see section 2.2.4.2) SHOULD respond to this message in the identical manner in which it was passed.

dwGroupFlags (4 bytes): A 32-bit field that contains the flags passed in on creation of a group, indicating certain behavior.

Value	Meaning
DPNGROUP_AUTODESTRUCT 0x00000001	Informs the host that the group SHOULD be deleted once all players have been removed.

dwInfoFlags (4 bytes): A 32-bit field that contains the flags passed in specifying the data that is to be updated with this request.

Value	Meaning
DPNINFO_NAME 0x00000001	Indicates whether a name is included with this packet.
DPNINFO_DATA 0x00000002	Indicates whether data is included with this packet.

dwNameOffset (4 bytes): A 32-bit field that contains the offset from the end of

dwPacketType of the **name** field for the group. If **dwNameOffset** is 0, the packet does not include name data.

dwNameSize (4 bytes): A 32-bit field that contains the size, in bytes, of the data in the name field. If dwNameOffset is set to 0, dwNameSize SHOULD also be 0. If dwNameOffset is not 0, dwNameSize SHOULD also not be 0.

[MC-DPL8CS] — v20130722 DirectPlay 8 Protocol: Core and Service Providers

Copyright © 2013 Microsoft Corporation.

- dwDataOffset (4 bytes): A 32-bit field that contains the offset from the end of dwPacketType of the data field. If dwDataOffset is 0, the packet does not include application data.
- dwDateSize (4 bytes): A 32-bit field that contains the size, in bytes, of the data field. If dwDataOffset is set to 0, dwDataSize SHOULD also be 0. If dwDataOffset is not 0, dwDataSize SHOULD also not be 0.
- **data (variable):** A variable-length field that contains the byte array that specifies the application data. This field's position is determined by **dwDataOffset** and the size stated in **dwDataSize**.
- **name (variable):** A variable-length field that contains the zero-terminated wide character array that provides the group name. This field's position is determined by **dwNameOffset** and the size stated in **dwNameSize**.

2.2.4.2 DN_CREATE_GROUP

The DN_CREATE_GROUP packet informs all of the connected peers that the new group has been successfully created for the game session.

0	1	2	3	4	5	6	7	8	9	1 0	1	2	3	4	5	6	7	8	9	2 0	1	2	3	4	5	6	7	8	9	3 0	1
	dwPacketType																														
	dpnidRequesting																														
	dwPacketContext																														

dwPacketType (4 bytes): A 32-bit field that contains the packet type.

Value	Meaning
DN_MSG_INTERNAL_CREATE_GROUP 0x00000007	Informs the requesting peer that the group has been created.

dpnidRequesting (4 bytes): A 32-bit field that contains the DPNID of the peer that has requested the group to be created. For more information, see section 2.2.7.

dwPacketContext (4 bytes): A 32-bit field that contains the value sent in with the <u>DN REQ CREATE GROUP</u> from the requesting peer. The value passed MUST be identical to that which was passed in.

2.2.4.3 DN_REQ_ADD_PLAYER_TO_GROUP

The DN_REQ_ADD_PLAYER_TO_GROUP packet informs the host that a peer is requesting that a new player be added to an existing group.

[MC-DPL8CS] — v20130722 DirectPlay 8 Protocol: Core and Service Providers

Copyright © 2013 Microsoft Corporation.

0	1	2	3	4	5	6	7	8	9	1 0	1	2	3	4	5	6	7	8	9	2 0	1	2	3	4	5	6	7	8	9	3 0	1
														dwF	Pack	etT	ype	9													
	dwPacketContext																														
														dp	nid	Gro	up														
														dp	nidl	Play	ver														

Value	Meaning
DN_MSG_INTERNAL_REQ_ADD_PLAYER_TO_GROUP 0x000000D3	Informs the host that a peer is requesting to add a player to an existing group in the game session.

dwPacketContext (4 bytes): A 32-bit field that contains the context value passed in for this operation. It MUST be passed in exactly with <u>DN ADD PLAYER TO GROUP</u>.

dpnidGroup (4 bytes): A 32-bit field that contains the group that the peer is asking the new player be added to. For more information, see section <u>2.2.7</u>.

dpnidPlayer (4 bytes): A 32-bit field that contains the identifier of the player that is being added to the existing group. For more information, see section 2.2.7.

2.2.4.4 DN_ADD_PLAYER_TO_GROUP

The DN_ADD_PLAYER_TO_GROUP packet informs the peers that a player has been added to an existing group.

0	1	2	3	4	5	6	7	8	9	1 0	1	2	3	4	5	6	7	8	9	2 0	1	2	3	4	5	6	7	8	9	3 0	1
	•						•		•					dwF	Pack	cetT	уре	2													
														dp	nid	Gro	up														
														dp	nid	Play	'er														
														d١	νVe	ersic	on														
													d٧	/Vei	rsio	nNo	tUs	ed													
													d	pnio	lRe	que	stin	g													
													d	wРа	cke	tCo	nte	xt													

[MC-DPL8CS] — v20130722 DirectPlay 8 Protocol: Core and Service Providers

Copyright © 2013 Microsoft Corporation.

Value	Meaning
DN_MSG_INTERNAL_ADD_PLAYER_TO_GROUP 0x000000D9	Informs the peers that the host has added a player in a game session to a group.

- **dpnidGroup (4 bytes):** A 32-bit field that contains the group to which the peer has been added. For more information, see section 2.2.7.
- **dpnidPlayer (4 bytes):** A 32-bit field that contains the identifier of the peer that has been added to the group. For more information, see section <u>2.2.7</u>.
- dwVersion (4 bytes): A 32-bit integer that specifies the current name table version.

dwVersionNotUsed (4 bytes): Not used.

- **dpnidRequesting (4 bytes):** A 32-bit field that contains the identifier of the peer that has requested the host to add a peer to a group. For more information, see section <u>2.2.7</u>.
- **dwPacketContext (4 bytes):** A 32-bit field that contains the context value passed in for this operation. The value MUST be passed in exactly as it was received in <u>DN_REQ_ADD_PLAYER_TO_GROUP</u>.

2.2.4.5 DN_REQ_DELETE_PLAYER_FROM_GROUP

The DN_REQ_DELETE_PLAYER_FROM_GROUP packet informs the host that a peer is requesting a player be removed from an existing group.

0	1	2	3	4	5	6	7	8	9	1 0	1	2	3	4	5	6	7	8	9	2 0	1	2	3	4	5	6	7	8	9	3 0	1
														dwF	Pack	etT	ype	9													
													d	wРа	cke	tCo	nte	xt													
														dp	nid	Gro	up														
														dp	nidl	Play	/er														

dwPacketType (4 bytes): A 32-bit field that contains the packet type.

Value	Meaning
DN_MSG_INTERNAL_REQ_DELETE_PLAYER_FROM_GROUP 0x000000D4	Informs the host that a peer is requesting to add a player in a game session to a group.

dwPacketContext (4 bytes): A 32-bit field that contains the context value passed in for this operation. The value MUST be passed in exactly with <u>DN DELETE PLAYER FROM GROUP</u>.

dpnidGroup (4 bytes): A 32-bit field that contains the group from which the peer is asking to have the player removed. For more information, see section <u>2.2.7</u>.

[MC-DPL8CS] — v20130722 DirectPlay 8 Protocol: Core and Service Providers

Copyright © 2013 Microsoft Corporation.

dpnidPlayer (4 bytes): A 32-bit field that contains the identifier of the player that is being removed from the group. For more information, see section <u>2.2.7</u>.

2.2.4.6 DN_DELETE_PLAYER_FROM_GROUP

The DN_DELETE_PLAYER_FROM_GROUP packet informs the peers that a player has been removed from a group.

0	1	2	3	4	5	6	7	8	9	1 0	1	2	3	4	5	6	7	8	9	2 0	1	2	3	4	5	6	7	8	9	3 0	1
														dwF	Pack	cetT	уре	2													
														dp	nid	Gro	up														
														dp	nid	Play	/er														
														d	νVe	ersio	on														
													d٧	/Vei	rsio	nNo	tUs	ed													
													d	pnio	dRe	que	stin	g													
													d	wPa	cke	tCo	nte	xt													

dwPacketType (4 bytes): A 32-bit field that contains the packet type.

Value	Meaning
DN_MSG_INTERNAL_DELETE_PLAYER_FROM_GROUP 0x000000DA	Informs the peers that the host has removed a player in a game session from a group.

dpnidGroup (4 bytes): A 32-bit field that contains the group that has removed the player. For more information, see section <u>2.2.7</u>.

dpnidPlayer (4 bytes): A 32-bit field that contains the identifier of the player that was removed from the group. For more information, see section <u>2.2.7</u>.

dwVersion (4 bytes): A 32-bit integer that specifies the current name table version.

dwVersionNotUsed (4 bytes): Not used.

- **dpnidRequesting (4 bytes):** A 32-bit field that contains the identifier of the peer that has requested the host to remove a player from a group. For more information, see section <u>2.2.7</u>.
- **dwPacketContext (4 bytes):** A 32-bit field that contains the context value passed in for this operation. The value MUST be passed in exactly as it was received in <u>DN_REQ_DELETE_PLAYER_FROM_GROUP</u>.

[MC-DPL8CS] — v20130722 DirectPlay 8 Protocol: Core and Service Providers

Copyright © 2013 Microsoft Corporation.

2.2.4.7 DN_REQ_DESTROY_GROUP

The DN_REQ_DESTROY_GROUP packet informs the host that a peer is requesting that a group be deleted from the game session.

0	1	2	3	4	5	6	7	8	9	1 0	1	2	3	4	5	6	7	8	9	2 0	1	2	3	4	5	6	7	8	9	3 0	1
														dwF	Pack	etT	уре	9													
													d	wPa	cke	tCo	nte	xt													
														dp	nid	Gro	up														
														dp	nid	Play	/er														

dwPacketType (4 bytes): A 32-bit field that contains the packet type.

Value	Meaning
DN_MSG_INTERNAL_REQ_DESTROY_GROUP 0x000000D5	Informs the host that a peer is requesting that a group be deleted from the game session.

dwPacketContext (4 bytes): A 32-bit field that contains the context value passed in for this operation. The value MUST be passed in exactly with <u>DN DESTROY GROUP</u>.

dpnidGroup (4 bytes): A 32-bit field that contains the group from which the peer is asking to have the player removed. For more information, see section <u>2.2.7</u>.

dpnidPlayer (4 bytes): A 32-bit field that contains the identifier of the player that is being removed from the group. For more information, see section <u>2.2.7</u>.

2.2.4.8 DN_DESTROY_GROUP

The DN_DESTROY_GROUP packet informs the peers that a group has been removed from a game session.

0	1	2	3	4	5	6	7	8	9	1 0	1	2	3	4	5	6	7	8	9	2 0	1	2	3	4	5	6	7	8	9	3 0	1
														dwF	Pack	etT	ype	1													
														dp	nid	Gro	up														
														ď	wVе	rsic	on														
													dv	vVe	rsio	nNo	tUs	ed													
													d	pnie	lRe	que	stin	g													

[MC-DPL8CS] — v20130722 DirectPlay 8 Protocol: Core and Service Providers

Copyright © 2013 Microsoft Corporation.

dwPacketContext

dwPacketType (4 bytes): A 32-bit field that contains the packet type.

Value	Meaning
DN_MSG_INTERNAL_DESTROY_GROUP 0x000000D8	Informs the peers that the host has removed a group from the game session.

dpnidGroup (4 bytes): A 32-bit field that contains the group that has been destroyed. For more information, see section <u>2.2.7</u>.

dwVersion (4 bytes): A 32-bit integer that specifies the current name table version.

dwVersionNotUsed (4 bytes): Not used.

- **dpnidRequesting (4 bytes):** A 32-bit integer identifying the peer that has requested the host to delete a group. For more information, see section <u>2.2.7</u>.
- **dwPacketContext (4 bytes):** A 32-bit field that contains the context value passed in for this operation. The value MUST be passed in exactly as it was received in <u>DN_REQ_DESTROY_GROUP</u>.

2.2.5 Update Information

2.2.5.1 DN_REQ_UPDATE_INFO

The DN_REQ_UPDATE_INFO message is sent from a peer/client to the host/server to update information about a specified peer/client in the game session.

0	1	2	3	4	5	6	7	8	9	1 0	1	2	3	4	5	6	7	8	9	2 0	1	2	3	4	5	6	7	8	9	3 0	1
														dwF	Pack	ketT	уре	9													
													ď	wPa	cke	tCo	nte	xt													
															dp	nid															
														dw	Inf	oFla	igs														
														dw№	lam	eOf	fse	t													
														dw	Nar	neS	lize														
														dwl	Data	aOf	fset														
		dwDataSize																													
													(data	a (v	aria	ble)													

[MC-DPL8CS] — v20130722 DirectPlay 8 Protocol: Core and Service Providers

Copyright © 2013 Microsoft Corporation.

name (variable)

Value	Meaning
DN_MSG_INTERNAL_REQ_UPDATE_INFO 0x000000D6	Update info request from a peer/client to the host/server.

dwPacketContext (4 bytes): A 32-bit field that contains the context value passed in for this operation. The value MUST be passed in exactly with <u>DN UPDATE INFO</u>.

dpnid (4 bytes): A 32-bit field that contains the identifier for the peer/client to have update information. For more information, see section <u>2.2.7</u>.

dwInfoFlags (4 bytes): A 32-bit field that contains the flags passed in specifying the data fields that are to be updated with this request.

Value	Meaning
DPNINFO_NAME 0x0000001	Indicates whether a name is included with this packet.
DPNINFO_DATA 0x0000002	Indicates whether data is included with this packet.

- dwNameOffset (4 bytes): A 32-bit field that contains the offset from the end of dwPacketType of the name field for the dpnid. If dwNameOffset is 0, the packet does not include name data.
- dwNameSize (4 bytes): A 32-bit field that contains the size, in bytes, of the data in the name field. If dwNameOffset is set to 0, dwNameSize SHOULD also be 0. If dwNameOffset is not 0, dwNameSize SHOULD also not be 0.
- dwDataOffset (4 bytes): A 32-bit field that contains the offset from the end of dwPacketType of the data field. If dwDataOffset is 0, the packet does not include application data.
- dwDataSize (4 bytes): A 32-bit field that contains the size, in bytes, of the data field. If dwDataOffset is set to 0, dwDataSize SHOULD also be 0. If dwDataOffset is not 0, dwDataSize SHOULD also not be 0.
- **data (variable):** A variable-length field that contains a byte array that provides the application data. This field's position is determined by **dwDataOffset** and the size stated in **dwDataSize**.
- **name (variable):** A variable-length field that contains a zero-terminated wide character array that specifies the player's name. This field's position is determined by **dwNameOffset** and the size stated in **dwNameSize**.

[MC-DPL8CS] — v20130722 DirectPlay 8 Protocol: Core and Service Providers

Copyright © 2013 Microsoft Corporation.

2.2.5.2 DN_UPDATE_INFO

Response from the host/server to a <u>DN REQ UPDATE INFO</u> packet. This packet is sent to all players with the updated information.

0	1	2	3	4	5	6	7	8	3 9	1 0	1	2	3	4	5	6	7	8	9	2 0	1	2	3	4	5	6	7	8	9	3 0	1
	dwPacketType																														
	dwPacketContext																														
	dpnid																														
	dwVersion																														
	dwVersionNotUsed																														
	dwInfoFlags																														
	dwNameOffset																														
	dwNameSize																														
														dwl	Da	itaOf	fset														
														d٧	vDa	ataS	ize														
													d	pnio	dR	eque	estir	ıg													
	data (variable)																														
	name (variable)																														

dwPacketType (4 bytes): A 32-bit field that contains the packet type.

Value	Meaning
DN_MSG_INTERNAL_UPDATE_INFO 0x000000DB	Update info response from a host/server to a peer/client.

dwPacketContext (4 bytes): A 32-bit field that contains the context value passed in for this operation. This value MUST be passed back exactly as it was passed in with DN_REQ_UPDATE_INFO (section 2.2.5.1).

[MC-DPL8CS] — v20130722 DirectPlay 8 Protocol: Core and Service Providers

Copyright © 2013 Microsoft Corporation.

dpnid (4 bytes): A 32-bit field that contains the identifier for the peer/client that was updated. For more information, see section 2.2.7.

dwVersion (4 bytes): A 32-bit integer that specifies the current name table version.

dwVersionNotUsed (4 bytes): Not used.

dwInfoFlags (4 bytes): A 32-bit field that contains the passed flags that were updated.

Value	Meaning
DPNINFO_NAME 0x00000001	Indicates whether a name is included with this packet.
DPNINFO_DATA 0x00000002	Indicates whether data is included with this packet.

- dwNameOffset (4 bytes): A 32-bit field that contains the offset from the end of dwPacketType of the name field for the DPNID. If dwNameOffset is 0, the packet does not include name data.
- dwNameSize (4 bytes): A 32-bit field that contains the size, in bytes, of the data in the name field. If dwNameOffset is set to 0, dwNameSize SHOULD also be 0. If dwNameOffset is not 0, dwNameSize SHOULD also not be 0.
- dwDataOffset (4 bytes): A 32-bit field that contains the offset from the end of dwPacketType of the data field. If dwDataOffset is 0, the packet does not include application data.
- dwDataSize (4 bytes): A 32-bit field that contains the size, in bytes, of the data field. If dwDataOffset is set to 0, dwDataSize SHOULD also be 0. If dwDataOffset is not 0, dwDataSize SHOULD also not be 0.
- **dpnidRequesting (4 bytes):** A 32-bit field that contains the identifier for the player that requested that this information be updated. For more information, see section <u>2.2.7</u>.
- **data (variable):** A variable-length field that contains a byte array that provides the application data. This field's position is determined by **dwDataOffset** and the size stated in **dwDataSize**.
- **name (variable):** A variable-length field that contains a zero-terminated wide character array that specifies the player's name. This field's position is determined by **dwNameOffset** and the size stated in **dwNameSize**.

2.2.6 DN_NAMETABLE

The name table is a concept used by DirectPlay to keep all participants in a game session in sync with the different actions that are being performed.

The name table is really a table of players and groups that are included in the game session. Each change to the state of the table is a versioned name table operation. Any participant in the game session who applies these operations will generate a view that is consistent with every other players' name table.

The following table identifies the name table operations that can be performed.

[MC-DPL8CS] — v20130722 DirectPlay 8 Protocol: Core and Service Providers

Copyright © 2013 Microsoft Corporation.

Action	Meaning						
0x00000C6	DN_INSTRUCT_CONNECT (section 2.2.1.9)						
0x0000000 DN_ADD_PLAYER (section 2.2.1.7)							
0x00000D1 DN_DESTROY_PLAYER (section 2.2.2.2)							
0x000000D7	Dx00000D7 DN_CREATE_GROUP (section 2.2.4.2)						
0x000000D8	Dx000000D8 DN_DESTROY_GROUP (section 2.2.4.8)						
0x000000D9	DN_ADD_PLAYER_TO_GROUP (section 2.2.4.4)						
0x00000DA DN_DELETE_PLAYER_FROM_GROUP (section 2.2.4.6)							
0x000000DB	DN _UPDATE_INFO (section 2.2.5.2)						

The host/server is responsible for all name table operations, and all peers in the game session MUST maintain their own name table copy for use in host migration. All participants MUST also preserve a record of all operations that they have performed on the name table that have incremented the version number used during host migration.

The first operation in the name table is set to a version number of 1 and each subsequent operation increments the version by one. Every time the modulo 4 result of the new version number of the name table is equal to 0, each non-host peer SHOULD send a <u>DN NAMETABLE VERSION</u> message to the host reporting the current name table version of the peer. The host SHOULD track the versions reported by all peers and determine the oldest version number from all reports. When the oldest version number advances, the host SHOULD send a <u>DN RESYNC VERSION</u> message to all participants indicating the new oldest value. All participants SHOULD then release their records of all name table operations with versions older than this value, as they will no longer be needed during host migration.

2.2.7 DN_DPNID

The DPNID is a unique identifier created by a DirectPlay host and server for each player and group included in a game session. A DPNID value is created for a player or group at the time when that player or group is added to the game session. The DPNID for each player and group in the game session MUST be unique. The value 0x0 is an invalid value for a DPNID.

The DPNID for a player or group is generated in several steps, at the time when the player or group is added to the game session.

1. The index of the entry in the name table that was used to create the player or group is stored in the lowest 20 bits of the DPNID. For example, when the index of the entry within the name table is 5, the index is stored as follows:

0xNNN00005

2. Along with the index, the version of the name table that existed when the entry was created is also stored. For example, when the name table version is 10 (0x0A), the index is stored as follows:

0x00A00005

Copyright © 2013 Microsoft Corporation.

3. This value is then XOR'd with the first 32 bits of the game session instance GUID to obfuscate. For example, if the instance GUID begins with 0xA1B2C3D4, the DPNID 0x00A00005 value would be XOR'd with 0xA1B2C3D4 to obfuscate as follows:

0xA112C3D1

It is important to point out that the DirectPlay host will use the DPNID of a player or group to determine the location for this entry in the name table.

2.2.8 DN_ADDRESSING_URL

DirectPlay represents addresses for an application in the form of a URL. The structure of the URL is as follows:

x-directplay:/key1=value1;key2=value2;key3=value3;...

All configuration information for a provider is specified using "key=value" pairs separated by semicolons.

Note This is the opaque representation of a URL, where a single slash mark "/" is used as a scheme terminator, not double slash mark "//".The responsibility of data interpretation is placed on the consumer of the URL and nothing else can be assumed.

A DirectPlay URL has three components: the scheme, the scheme separator, and the URL data:

Scheme: The scheme used for a DirectPlay URL is "x-directplay".

Scheme separator: The scheme separator is simply the string ":/" (a colon followed by a slash mark), implying that the data that follows is "opaque" and does not conform to the Internet standard. It MUST NOT be "://" (a colon followed by two slash marks) because the addition of the second slash mark implies an Internet standard for the remaining data, and the DirectPlay data does not conform to the Internet standard. If the second slash mark is detected, DirectPlay will flag the URL as invalid.

URL data: The URL data is a combination of "key=value" strings, where each string is separated by a semicolon. The semicolon character is reserved by the URL specification as being scheme-specific, and all of the URL data MUST be in canonicalized form to prevent misinterpretation.

There are no ordering requirements for the "key=value" pairs in the data, except for the "provider" key that is expected to be first to speed up parsing. All "key" identifiers SHOULD be lower-case and SHOULD not contain characters that are considered reserved, including the semicolon (;), the slash mark (/), the question mark (?), the colon (:), the at sign (@), the equals sign (=), the ampersand (&), and the number sign (#). All "value" strings will be treated as case-sensitive to cover future uses.

Кеу	Value							
applicationinstance Text representation of a GUID for an application instance.								
baud	Any valid baud rate (subject to potential validation). Used by modem and serial links.							
device Text representation of a device GUID.								
flowcontrol	"NONE", "XONXOFF", "RTS", "DTR", or "RTSDTR". Used by modem and serial links.							

The following table identifies the current "keys" and their valid "values".

[MC-DPL8CS] — v20130722 DirectPlay 8 Protocol: Core and Service Providers

Copyright © 2013 Microsoft Corporation.

Кеу	Value						
hostname	Any valid hostname, used only for IP and Internetwork Packet Exchange (IPX).						
parity	"NONE", "EVEN", "ODD", "MARK", or "SPACE". Used by modem and serial links.						
phonenumber Any valid telephone number. Used by modem links.							
port Any valid port address, used for IP and IPX, up to the maximum port value of 65535.							
program	Text representation of the program GUID.						
provider Text representation of the service provider GUID.							
stopbits	"1", "1.5", or "2". Used by modem and serial links.						

Note The URL specification reserves the question mark character (?) and the number sign (#) to represent "extra information" at the end of a URL. DirectPlay reserves the number sign token to indicate "user data" appended to the end of a URL. The concept of user data is provided as a means to supply application-specific information in a DNAddress while performing a lobbied launch of that application.

URL Examples

IP Address

```
x-directplay:/
provider=%7BEBFE7BA0-628D-11D2-AE0F-006097B01411%7D;
device=%7BIP ADAPTER GUID%7D;port=0000230034#IPUserData
```

IPX Address

```
x-directplay:/
provider=%7B53934290-628D-11D2-AE0F-006097B01411%7D;
device=%7BIPX ADAPTER GUID%7D;port=00230#IPXUserData
```

Serial Address

```
x-directplay:/
provider=%7B743B5D60-628D-11D2-AE0F-006097B01411%7D;
device=%7BCOM PORT GUID%7D;baud=57600;stopbits=1;parity=NONE;
flowcontrol=RTSDTR#SerialUserData
```

Modem Address

```
x-directplay:/
provider=%7B6D4A3650-628D-11D2-AE0F-006097B01411%7D;
device=%7BMODEM DEVICE GUID%7D;
phonenumber=555-1212#ModemUserData
```

[MC-DPL8CS] — v20130722 DirectPlay 8 Protocol: Core and Service Providers

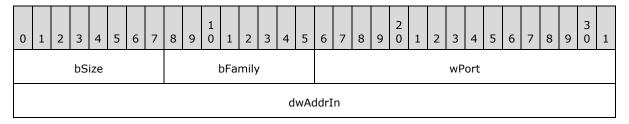
Copyright © 2013 Microsoft Corporation.

2.2.9 DN_ALTERNATE_ADDRESS (IPv4)

In DirectPlay 9, the DN_ALTERNATE_ADDRESS structure provides additional options for Internet Protocol (IP) connectivity. The alternative addresses included in DN_ALTERNATE_ADDRESS are supplemental to the primary address specified in the <u>DN_ADDRESSING_URL</u> structure.

In the DN_ALTERNATE_ADDRESS structure, the **wPort** field is derived from its conversion into a 2byte binary value, and the **dwAddrIn** field is derived from its conversion into a 4-byte binary value. Both of these fields are treated as single binary buffers, and therefore, are not handled in **network byte order**. For example, a port value of 2302 would be converted into its 2-byte binary value of 00001000 11111110, and an **IPv4** transport address of 65.52.239.061 would be converted into its 4-byte binary <u>IN ADDR</u> value of 01000001 00110100 11101111 00111101.

The <u>DN ALTERNATE ADDRESS (IPv6)</u> (section 2.2.10) structure demonstrates the contents of the same structure when it contains an **IPv6** alternative address.



bSize (1 byte): The size of this DN_ALTERNATE_ADDRESS (IPv4) structure excluding the size of this **bSize** field.

- **bFamily (1 byte):** The address family for this DN_ALTERNATE_ADDRESS (IPv4) structure, which MUST be set to 0x02.
- **wPort (2 bytes):** The port value for this DN_ALTERNATE_ADDRESS (IPv4) structure. This field is treated as a single buffer and is not specified in network byte order.
- **dwAddrIn (4 bytes):** The address of the corresponding **IN_ADDR (IPv4)** structure for this DN_ALTERNATE_ADDRESS (IPv4) structure, as described in <u>[MS-DPDX]</u> section 2.2.35.1. This field is treated as a single buffer and is not specified in network byte order.

2.2.10 DN_ALTERNATE_ADDRESS (IPv6)

The DN_ALTERNATE_ADDRESS structure is described in detail in section 2.2.9.

The following diagram represents the contents of the structure when it contains an IPv6 alternative address. The DN_ALTERNATE_ADDRESS (IPv4) (section 2.2.9) structure demonstrates the contents of the same structure when it contains an IPv4 alternative address.

0	1	2	3	4	5	6	7	8	9	1 0	1	2	3	4	5	6	7	8	9	2 0	1	2	3	4	5	6	7	8	9	3 0	1
	bSize bFamily									wPort																					
	dwAddrIn																														

[MC-DPL8CS] — v20130722 DirectPlay 8 Protocol: Core and Service Providers

Copyright © 2013 Microsoft Corporation.

- **bSize (1 byte):** The size of this DN_ALTERNATE_ADDRESS (IPv6) structure excluding the size of this **bSize** field.
- **bFamily (1 byte):** The address family for this DN_ALTERNATE_ADDRESS (IPv6) structure, which MUST be set to 0x17.
- **wPort (2 bytes):** The port value for this DN_ALTERNATE_ADDRESS (IPv6) structure. This field is treated as a single buffer and is not specified in network byte order.
- **dwAddrIn (16 bytes):** The address of the corresponding <u>IN6 ADDR (IPv6)</u> structure for this DN_ALTERNATE_ADDRESS (IPv6) structure, as described in <u>[MS-DPDX]</u> section 2.2.36.1. This field is treated as a single buffer and is not specified in network byte order.

Copyright © 2013 Microsoft Corporation.

3 Protocol Details

3.1 Connect Role Details

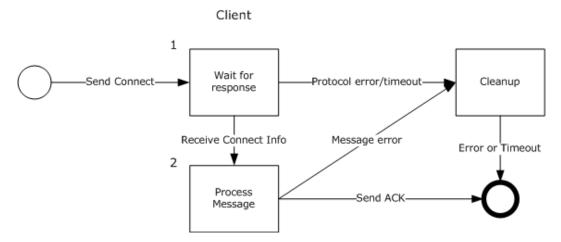


Figure 1: Role of a client when joining the client to the session

The role of a client when attempting to connect to the session:

1. The client sends a <u>DN_INTERNAL_MESSAGE_PLAYER_CONNECT_INFO</u> message (section <u>2.2.1.1</u>) to the server and waits for the <u>DN_SEND_CONNECT_INFO</u> message (section <u>2.2.1.4</u>) to be sent in response. If the server does not respond in time, the protocol times out and terminates the connection.

Note When the client sends the DN_INTERNAL_MESSAGE_PLAYER_CONNECT_INFO message, it includes the user-provided password described in section 5.2. When the server receives the message, it attempts to verify the password as described in Step 4 of section 3.1.5.1. If the server is able to verify the password, it sends a DN_SEND_CONNECT_INFO message to bring the new client into consistency with regard to the current application description state and player list. The DN_SEND_CONNECT_INFO message includes the current user password, which is essentially a redundant echo of the password that was verified by the server. However, if the server is unable to verify the password and validation fails, the server sends a DN_CONNECT_FAILED message (section 2.2.1.3) with the **hResultCode** field set to DPNERR_INVALIDPASSWORD or to another validation failure code.

 When the DN_SEND_CONNECT_INFO message is received from the server, the client processes the message. After the message is successfully processed, the client MUST send a <u>DN_ACK_CONNECT_INFO</u> message (section <u>2.2.1.8</u>) to the server. If an error occurs during message processing, the client performs cleanup and ends the connection attempt.

[MC-DPL8CS] — v20130722 DirectPlay 8 Protocol: Core and Service Providers

Copyright © 2013 Microsoft Corporation.

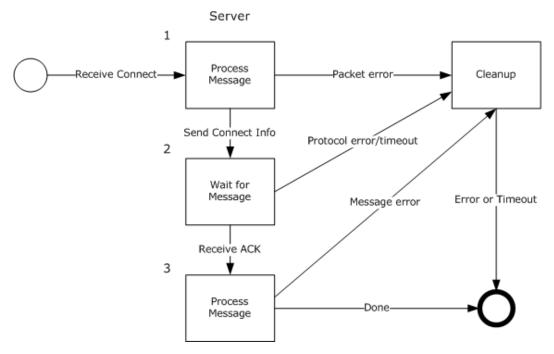


Figure 2: Role of the server when joining the client to the session

The role of the server when responding to a request from a client to be joined to the game session:

- 1. The server receives a DN_INTERNAL_MESSAGE_PLAYER_CONNECT_INFO message from the client and begins message processing. If an error occurs during message processing, the message is ignored. Otherwise, the server responds to the client with a DN_SEND_CONNECT_INFO message that includes the connection data for the game session.
- 2. The server waits for a DN_ACK_CONNECT_INFO message from the client. If the client does not send the acknowledgment (ACK) in time, the protocol times out and terminates the connection.
- 3. When the DN_ACK_CONNECT_INFO message from the client is received by the server, the server processes the ACK. After the ACK is successfully processed, the connection is made and the client is joined to the game session. If an error occurs during message processing, the server performs cleanup and ends the connection attempt.

Copyright © 2013 Microsoft Corporation.

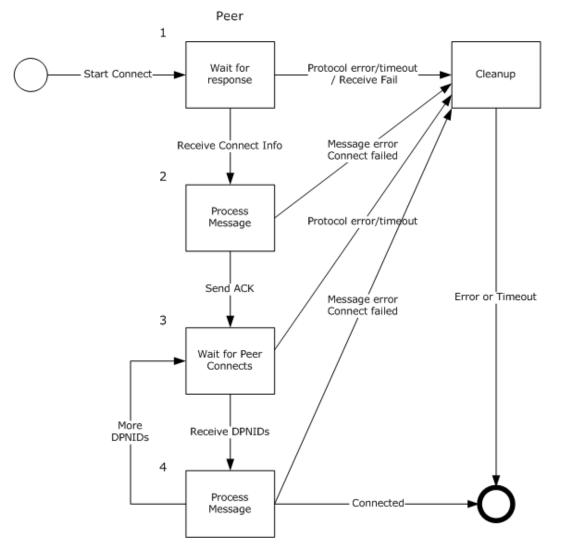


Figure 3: Role of a peer when adding the peer to the session

The role of a peer when attempting to be added to the game session:

- 1. The nascent peer sends a DN_INTERNAL_MESSAGE_PLAYER_CONNECT_INFO message to the host and waits for a response. If the host does not respond in time, the protocol times out and terminates the connection.
- 2. When the DN_SEND_CONNECT_INFO message is received from the host, the nascent peer processes the message. The peer MUST maintain a copy of the name table information for each peer in the game session as specified in the DN_NAMETABLE_ENTRY_INFO field of the message. After the message is successfully processed, the nascent peer MUST send a DN_ACK_CONNECT_INFO message to the host. If an error occurs during message processing, the nascent peer performs cleanup and ends the connection attempt.
- 3. After acknowledging the connection, the nascent peer waits to receive <u>DN SEND PLAYER DPNID</u> messages (section 2.2.1.10) from all other connected, established peers in the game session. If

[MC-DPL8CS] — v20130722 DirectPlay 8 Protocol: Core and Service Providers

Copyright © 2013 Microsoft Corporation.

all connected, established peers do not respond in time, the protocol times out and terminates the connection.

- 4. When a DN_SEND_PLAYER_DPNID message is received from an established peer, the nascent peer processes the message. If an established peer is unable to connect to the nascent peer:
 - The established peer responds to the host with a <u>DN INSTRUCTED CONNECT FAILED</u> message (section <u>2.2.1.11</u>).
 - The connection attempt is canceled.
 - The host issues a <u>DN CONNECT ATTEMPT FAILED</u> message (section <u>2.2.1.12</u>) to the nascent peer.

Otherwise, when DN_SEND_PLAYER_DPNID messages have been successfully received from all other connected, established peers, the nascent peer is connected and added to the game session.

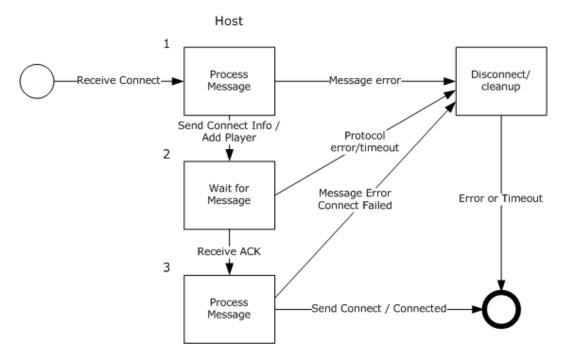


Figure 4: Role of the host when adding a peer to the session

The role of the host when responding to a request from a peer to be added to the game session:

- 1. The host receives a DN_INTERNAL_MESSAGE_PLAYER_CONNECT_INFO message from a nascent peer and begins message processing. If an error occurs during message processing, the message is ignored. Otherwise, the host responds to the nascent peer with a DN_SEND_CONNECT_INFO message that includes the connection data for the game session. At the same time, the host sends <u>DN ADD PLAYER</u> messages (section <u>2.2.1.7</u>) to all connected, established peers in the game session.
- The peer processes the DN_SEND_CONNECT_INFO message. The peer SHOULD maintain a copy of the name table information for each peer in the game session as specified in the DN_NAMETABLE_ENTRY_INFO field of the message. The host waits for a

[MC-DPL8CS] — v20130722 DirectPlay 8 Protocol: Core and Service Providers

Copyright © 2013 Microsoft Corporation.

DN_ACK_CONNECT_INFO message from the nascent peer. If the nascent peer does not respond in time, the protocol times out and terminates the connection.

- 3. When the DN_ACK_CONNECT_INFO message from the nascent peer is received by the host, the host processes the ACK. If an error occurs during processing of the ACK, the host performs cleanup and ends the connection attempt. Otherwise, after the ACK is processed, the host sends a <u>DN_INSTRUCT_CONNECT</u> message (section <u>2.2.1.9</u>) to all peers (including the nascent peer) instructing them to attempt a connection to the nascent peer. If an established peer is unable to connect to the nascent peer:
 - The established peer responds to the host with a DN_INSTRUCTED_CONNECT_FAILED message.
 - The connection attempt is canceled.
 - The host issues a DN_CONNECT_ATTEMPT_FAILED message to the nascent peer.

Otherwise, it is assumed that the established peers are able to successfully connect to the nascent peer, and the nascent peer is added to the game session.

When the nascent peer receives a DN_INSTRUCT_CONNECT message from the host, the message is used only to synchronize its name table with the established peers.

3.1.1 Abstract Data Model

The connect sequence is initiated by the client or the peer. If there happens to be an error or disconnect on the server/host, cleanup and disconnect happens with only the client/peer with the failure. (Remaining clients/peers in the session remain connected.)

A <u>DirectPlay 8 Protocol: Core and Service Providers Protocol</u> implementation MUST maintain the following data element:

name table: All participants MUST maintain a name table, as described in section <u>2.2.6</u>. In peer-topeer mode, the name table state MUST be kept consistent among all participants, and during connections:

- The host MUST generate a <u>DN ADD PLAYER (section 2.2.1.7)</u> name table operation associated with the connecting peer.
- Existing peers MUST process the DN_ADD_PLAYER name table operation from the host.
- New peers MUST construct the initial name table based on the entries contained in the <u>DN SEND CONNECT INFO (section 2.2.1.4)</u> message.

In client/server mode, each client only keeps name table entries that represent its player and the server player. Therefore, only this subset of the name table is synchronized with the server during connection.

3.1.2 Timers

The connection sequence is event driven via packets sent and received via the Peer, Client, Host, or Server.

3.1.3 Initialization

None.

[MC-DPL8CS] — v20130722 DirectPlay 8 Protocol: Core and Service Providers

Copyright © 2013 Microsoft Corporation.

3.1.4 Higher-Layer Triggered Events

None.

3.1.5 Processing Events and Sequencing Rules

3.1.5.1 Client/Server Connect Sequence

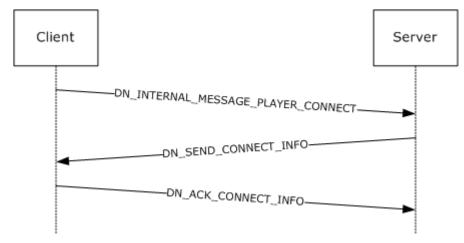


Figure 5: Client/server connect sequence

A server has been launched and is in the process of accepting incoming connections.

- 1. The client establishes a connection to the server as specified in [MC-DPL8R].
- 2. The client sends a player connect message to the server:
 - DN INTERNAL MESSAGE PLAYER CONNECT INFO
 - <u>DN INTERNAL MESSAGE PLAYER CONNECT INFO EX</u> (DirectPlay 9)

When the client sends the player connect message, it includes the user-provided password described in section <u>5.2</u>, if present. When the server receives the message, it verifies the client has specified compatible values; if a higher layer indicated that a password is required, the client's password string MUST exist and match exactly. If no password is required, the server SHOULD silently ignore any password string specified by the client.

 If the server successfully validates the password and other DN_INTERNAL_MESSAGE_PLAYER_CONNECT_INFO information, the server responds to the client:

DN SEND CONNECT INFO

The DN_SEND_CONNECT_INFO message MUST contain the current game session state and settings.

Note For client/server, there are only two entries in the <u>DN_NAMETABLE_ENTRY_INFO</u> message as part of the DN_SEND_CONNECT_INFO packet.

Note If a password was required, the message includes the **DPNSESSION_REQUIREPASSWORD** flag and a redundant echo of the password that had been

[MC-DPL8CS] — v20130722 DirectPlay 8 Protocol: Core and Service Providers

Copyright © 2013 Microsoft Corporation.

successfully verified. If no password was required, the **DPNSESSION_REQUIREPASSWORD** SHOULD NOT be included, and the **dwPasswordOffset** and **dwPasswordSize** values SHOULD be 0.

If the server is unable to verify the password and validation fails, the server sends a <u>DN CONNECT FAILED</u> message (section 2.2.1.3) with the **hResultCode** field set to DPNERR_INVALIDPASSWORD or to another validation failure code.

4. Upon receipt of the DN_SEND_CONNECT_INFO message from the server, the client acknowledges the connection by returning:

DN ACK CONNECT INFO

3.1.5.2 Peer-to-Peer Connect Sequence

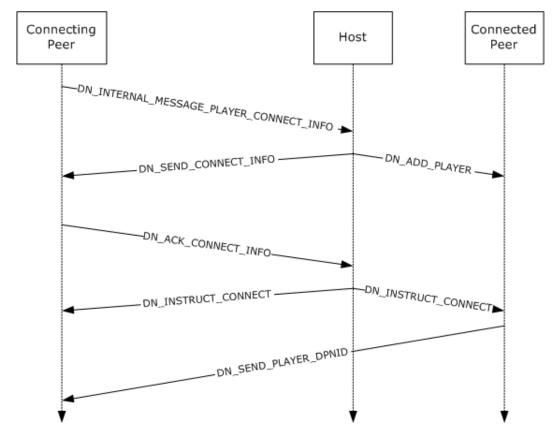


Figure 6: Peer-to-peer connect sequence

Assuming the first peer has been launched, that peer will be deemed the host of the game session and will be in the process of accepting incoming connections. (The peer host is responsible for all name table transactions and synchronization across peers in the game session.)

- 1. The new peer establishes a connection to the host as specified in [MC-DPL8R].
- 2. The internal player connect message is sent in from the peer to the host:
 - DN INTERNAL MESSAGE PLAYER CONNECT INFO

[MC-DPL8CS] — v20130722 DirectPlay 8 Protocol: Core and Service Providers

Copyright © 2013 Microsoft Corporation.

<u>DN INTERNAL MESSAGE PLAYER CONNECT INFO EX</u> (DirectPlay 9)

When the peer sends the player connect message, it includes the user-provided password described in section 5.2, if present. When the host receives the message, it verifies the peer has specified compatible values; if a higher layer indicated that a password is required, the peer's password string MUST exist and match exactly. If no password is required, the host SHOULD silently ignore any password string specified by the peer.

3. If the host fails in validating DN_INTERNAL_MESSAGE_PLAYER_CONNECT_INFO, the connecting peer is sent:

DN CONNECT FAILED

4. If the host successfully validates DN_INTERNAL_MESSAGE_PLAYER_CONNECT_INFO, the host creates a new name table entry for the connecting peer and adds the new entry into the host's name table. The host increases its name table version by 1 and enters the new version into the new name table entry. The host then responds to the connecting peer with:

DN SEND CONNECT INFO

The DN_SEND_CONNECT_INFO message MUST contain the current game session state and settings. The message also contains a copy of the host's updated name table.

Note The entries in the <u>DN NAMETABLE ENTRY INFO</u> message will exist for each player connected to the game session.

Note If a password was required, the message includes the **DPNSESSION_REQUIREPASSWORD** flag and a redundant echo of the password that had been successfully verified. If no password was required, the **DPNSESSION_REQUIREPASSWORD** SHOULD NOT be included, and the **dwPasswordOffset** and **dwPasswordSize** values SHOULD be 0.

If the host is unable to verify the password and validation fails, the host sends a DN_CONNECT_FAILED message (section 2.2.1.3) with the **hResultCode** field set to DPNERR_INVALIDPASSWORD or to another validation failure code.

5. At the same time as the host is responding to the connecting peer with DN_SEND_CONNECT_INFO, the host is also issuing a message to the already-connected peers:

DN ADD PLAYER

The DN_ADD_PLAYER message contains the new name table entry for the connecting player.

6. Upon receipt of the DN_SEND_CONNECT_INFO message from the host, the connecting peer will construct its initial name table state based on the entries and version number sent by the host and acknowledge the connection by returning:

DN ACK CONNECT INFO

7. After receiving DN_ACK_CONNECT_INFO from the connecting peer, the host instructs all existing peers to also establish a connection to the connecting peer by sending them the following message. The host will also send the following message to the connecting peer in order to keep the name table for the connecting peer in sync with the name tables of the existing peers in the session:

DN INSTRUCT CONNECT

[MC-DPL8CS] — v20130722 DirectPlay 8 Protocol: Core and Service Providers

Copyright © 2013 Microsoft Corporation.

8. Upon receiving DN_INSTRUCT_CONNECT from the host, the existing peers will issue their DPNIDs to the new peer being added by sending:

DN SEND PLAYER DPNID

If the modulo 4 result of the new version for the name table is equal to 0, the name tables of the existing peers are updated as described in section 2.2.6 with:

DN RESYNC VERSION

9. If existing peers are unable to successfully send the DN_SEND_PLAYER_DPNID message to the connecting peer, the existing peers will issue a fail packet back to the host:

DN INSTRUCTED CONNECT FAILED

10.Upon receiving the DN_INSTRUCTED_CONNECT_FAILED message from any of the existing peers, the host will send the connecting peer:

DN CONNECT ATTEMPT FAILED

11.Host "removes player from the game session".

3.1.6 Timer Events

None.

3.1.7 Other Local Events

None.

Copyright © 2013 Microsoft Corporation.

3.2 Disconnect Roles Details

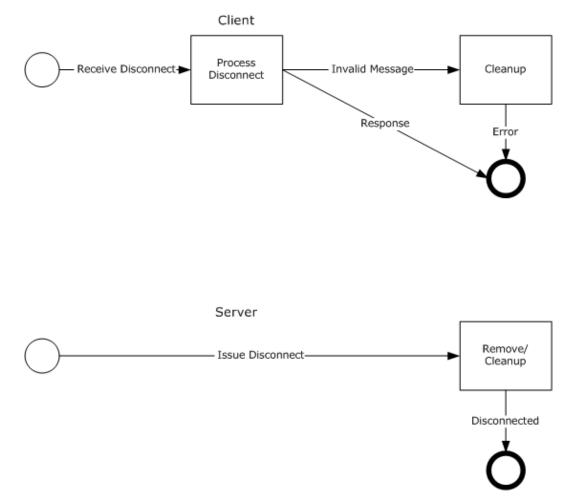


Figure 7: Role of a client and the server when disconnecting the client from the session

The role of the client when responding to the instruction to disconnect:

 The client receives a <u>DN TERMINATE SESSION</u> message (section <u>2.2.2.1</u>) from the server and begins message processing. If an error occurs during message processing, or the received message is invalid, the client performs cleanup and the message is ignored. Otherwise, the client MUST remove itself from the game session.

The role of the server when responding to the instruction to disconnect:

 The server sends a DN_TERMINATE_SESSION message to the client and removes the client from the game session.

[MC-DPL8CS] — v20130722 DirectPlay 8 Protocol: Core and Service Providers

Copyright © 2013 Microsoft Corporation.

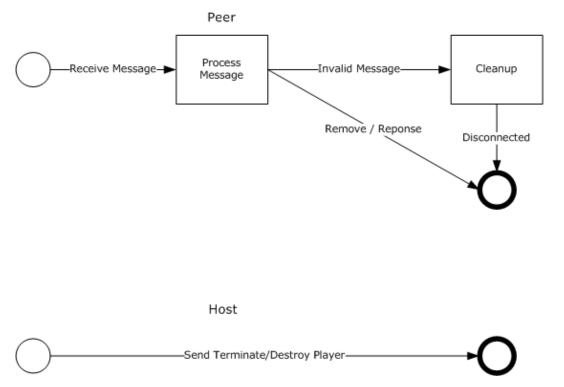


Figure 8: Role of a peer and the host when disconnecting the peer from the session

The role of a peer when responding to the instruction to disconnect:

 The peer receives a DN_TERMINATE_SESSION message from the host and begins message processing. If an error occurs during message processing, or the received message is invalid, the peer performs cleanup and the message is ignored. Otherwise, the peer MUST disconnect from the game session.

The role of the host when instructing a peer to disconnect:

 The host sends a DN_TERMINATE_SESSION message to the disconnecting peer and sends a <u>DN_DESTROY_PLAYER</u> message (section 2.2.2.2) to the other connected peers in the game session. Upon receipt of the DN_DESTROY_PLAYER message from the host, the other connected peers MUST remove the indicated player (the disconnecting peer) from the game session.

Copyright © 2013 Microsoft Corporation.

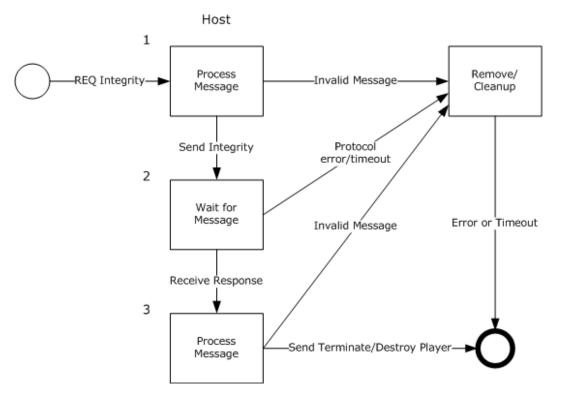


Figure 9: Role of the host when performing a peer integrity check

The role of the host when responding to a request to check the integrity of a peer in the game session:

- The host receives an <u>DN_REQ_INTEGRITY_CHECK</u> message (section <u>2.2.2.6</u>) from a connected peer in the game session and begins message processing. (The peer that is making the request is asking the host to check the integrity of another peer in the game session.) If an error occurs during message processing, or the message is invalid, the host performs cleanup and the message is ignored. Otherwise, the host sends a <u>DN_INTEGRITY_CHECK</u> message (section <u>2.2.2.7</u>) to the peer that is to be checked.
- 2. The host waits for a <u>DN_INTEGRITY_CHECK_RESPONSE</u> message (section 2.2.2.8) from the peer that is being checked. If the peer does not respond in time, the protocol times out and disconnects the peer that was being checked from the game session. The host then sends a DN_DESTROY_PLAYER message to the other connected peers in the game session. Upon receipt of the DN_DESTROY_PLAYER message from the host, the other connected peers MUST remove the indicated player (the disconnecting peer) from the game session.
- 3. When a DN_INTEGRITY_CHECK_RESPONSE message is received from the peer that is being checked, the host begins message processing. If an error occurs during message processing, or the message is invalid, the host performs cleanup and the message is ignored. Otherwise, the host sends a DN_TERMINATE_SESSION message to the peer that sent the DN_REQ_INTEGRITY_CHECK message, and sends a DN_DESTROY_PLAYER message to the other connected peers in the game session. Upon receipt of the DN_DESTROY_PLAYER message from the host, the other connected peers MUST remove the indicated player (the terminated peer) from the game session.

[MC-DPL8CS] — v20130722 DirectPlay 8 Protocol: Core and Service Providers

Copyright © 2013 Microsoft Corporation.

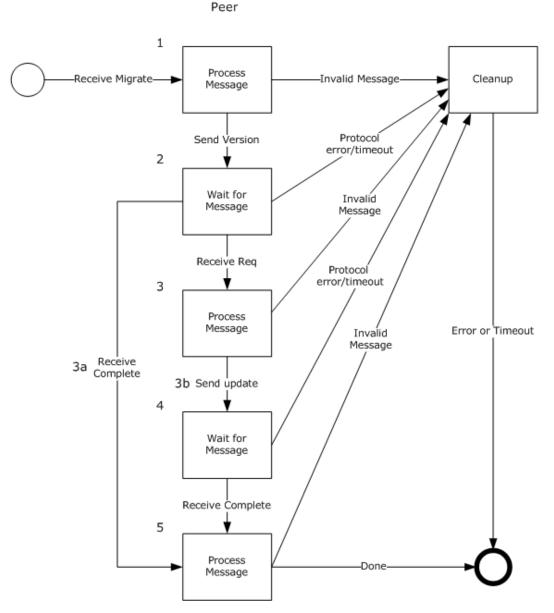


Figure 10: Role of a peer during host migration

The role of a peer when responding to a request to perform host migration:

- The peer receives a <u>DN_HOST_MIGRATE</u> message (section <u>2.2.2.3</u>) from the host and begins message processing. If an error occurs during message processing, or the message is invalid, the peer performs cleanup and the message is ignored. Otherwise, the peer responds to the host by sending the name table version of the peer via a <u>DN_NAMETABLE_VERSION</u> message (section <u>2.2.2.4</u>).
- 2. The peer waits for an acknowledgment (ACK) from the host. If the host does not respond in time, the protocol times out and terminates the connection.

[MC-DPL8CS] — v20130722 DirectPlay 8 Protocol: Core and Service Providers

Copyright © 2013 Microsoft Corporation.

Release: Monday, July 22, 2013

73 / 99

3. When the response is received from the host, the peer processes the message.

3a. If the host has responded with a <u>DN HOST MIGRATE COMPLETE</u> message (section 2.2.2.11), the peer processes the message. If an error occurs during message processing, or the message is invalid, the peer performs cleanup and the instruction to migrate is ignored. Otherwise, host migration is complete.

3b. If the host has responded with a <u>DN_REQ_NAMETABLE_OP</u> message (section <u>2.2.2.9</u>) to the peer, the peer processes the request and sends a <u>DN_ACK_NAMETABLE_OP</u> message (section <u>2.2.2.10</u>) to the host.

- 4. The peer waits for a response from the host. If the host does not respond in time, the protocol times out and terminates the connection.
- 5. When the response message is received from the host, the peer processes the messages. The peer MAY receive a <u>DN_RESYNC_VERSION</u> message (section <u>2.2.2.5</u>) and SHOULD receive a DN_HOST_MIGRATE_COMPLETE message from the host. If an error occurs during message processing, or these messages are invalid, the peer performs cleanup and the messages are ignored. Otherwise, host migration is complete.

Copyright ${\ensuremath{\mathbb C}}$ 2013 Microsoft Corporation.

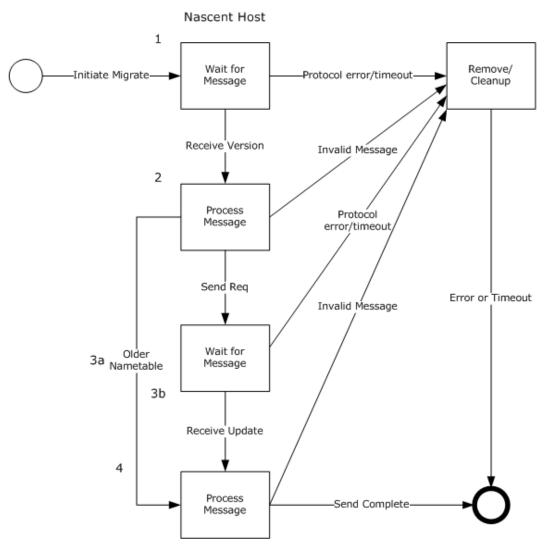


Figure 11: Role of the host during host migration

The role of the host when initiating host migration:

- 1. The host sends a DN_HOST_MIGRATE message to all connected peers in the game session and waits to receive a DN_NAMETABLE_VERSION message from each peer. If a peer does not respond in time, the protocol times out and terminates the connection for that peer.
- When the DN_NAMETABLE_VERSION response is received from a peer, the host processes the message. If the host receives an invalid name table response message, the host performs cleanup and the message is ignored.
- 3. Otherwise, the host examines the peer's name table to determine if it is newer than the host's name table.

3a. If the peer's name table is older than the host's name table, the host sends a DN_HOST_MIGRATE_COMPLETE message to that peer.

[MC-DPL8CS] — v20130722 DirectPlay 8 Protocol: Core and Service Providers

Copyright © 2013 Microsoft Corporation.

3b. If the peer's name table is newer than the host's name table, the host sends a DN_REQ_NAMETABLE_OP message to that peer and waits for a response. If the peer does not respond in time, the connection to that peer is dropped from the game session.

4. When the DN_ACK_NAMETABLE_OP message is received from the peer, the host processes the message and uses the peer's name table to update it's own name table. The host then MAY send a DN_RESYNC_VERSION message containing the new name table version to all connected peers in the game session. Finally, the host sends a DN_HOST_MIGRATE_COMPLETE message to all connected peers in the game session.

3.2.1 Abstract Data Model

If there is an error with the protocol or message on the server/host, cleanup and disconnect happen with only the client/peer with the failure. (Remaining clients/peers in the session remain connected.)

A <u>DirectPlay 8 Protocol: Core and Service Providers Protocol</u> implementation MUST maintain the following data element:

name table: All participants MUST maintain a consistent name table, as described in section 2.2.6. In peer-to-peer mode:

- If the host disconnects from the game session, the process of host migration is initiated in which the remaining peers examine the current state of the name table to identify the player with the next lowest version number to become the new host.
- If a peer disconnects from the game session, the host MUST generate a <u>DN DESTROY PLAYER</u> (section 2.2.2.2) name table operation to remove the disconnecting player from the name tables of all remaining participants.

In client/server mode:

- Each client only keeps name table entries that represent its player and the server player, and is not informed of other clients leaving.
- When a client leaves, the server updates only its own name table.
- If the server disconnects, the game session is terminated.

3.2.2 Timers

The disconnect sequence is event driven via messages sent and received via the Peer, Client, Host, or Server.

3.2.3 Initialization

None.

3.2.4 Higher-Layer Triggered Events

None.

Copyright © 2013 Microsoft Corporation.

3.2.5 Processing Events and Sequencing Rules

3.2.5.1 Client/Server Disconnect Sequence



Figure 12: Client/server disconnect sequence

The server is purposefully removing a peer from the game session.

1. The server issues a packet to the client being removed:

DN TERMINATE SESSION

- 2. When the client receives the DN_TERMINATE_SESSION message, it is required to disconnect itself from the game session.
- 3. If a client wants to leave the game session, it SHOULD issue a disconnect in the protocol to the server. (No core specific messages.)

3.2.5.2 Peer-to-Peer Host Disconnect Peer Sequence

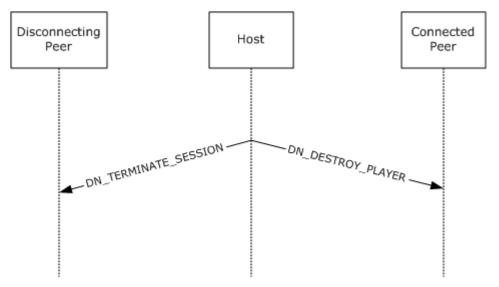


Figure 13: Peer-to-peer host disconnect sequence

1. If the host is purposefully removing a peer from the game session, it will issue a packet to the peer being removed:

[MC-DPL8CS] — v20130722 DirectPlay 8 Protocol: Core and Service Providers

Copyright © 2013 Microsoft Corporation.

DN TERMINATE SESSION

The peer receiving the DN_TERMINATE_SESSION MUST disconnect all connections and leave the game session.

The host also issues a message to the remaining connected peers indicating the removal of the disconnecting peer:

DN DESTROY PLAYER

3.2.5.3 Peer-to-Peer Integrity Check Sequence

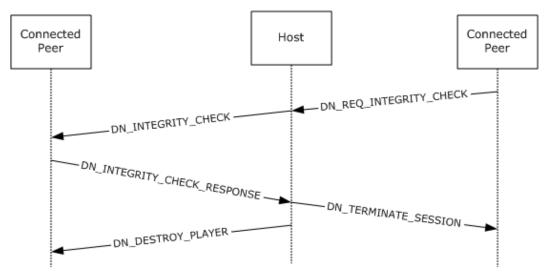


Figure 14: Peer-to-peer integrity check sequence

 If a nonhost peer has detected a loss of connection to another peer and has not received a <u>DN DESTROY PLAYER</u> message from the host for that peer, it sends a message notifying the host:

DN REQ INTEGRITY CHECK

2. The host forwards a packet to the peer in question including the DPNID of the questioning peer:

DN INTEGRITY CHECK

3. Upon receiving DN_INTEGRITY_CHECK, the peer responds back to the host:

DN INTEGRITY CHECK RESPONSE

4. If the host receives DN_INTEGRITY_CHECK_RESPONSE, the host will respond to the first peer terminating it from the game session:

DN TERMINATE SESSION

5. The host also issues a message to the remaining connected peers indicating the removal of the disconnecting peer:

DN_DESTROY_PLAYER

[MC-DPL8CS] — v20130722 DirectPlay 8 Protocol: Core and Service Providers

Copyright © 2013 Microsoft Corporation.

3.2.5.4 Peer-to-Peer Host Disconnect (Possible Host Migration)

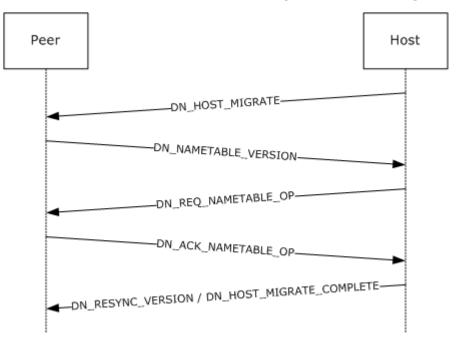


Figure 15: Peer-to-peer host disconnect (possible host migration)

The host drops out of the game session.

1. Using the version information for each player from the name table, the player with the lowest version number (connected peer) becomes the expected host. (This can be split out to more than one host, if multiple connections are severed when a host leaves.) That new host sends to the remaining connected peers:

DN HOST MIGRATE

2. All peers still in the game session will respond to the new host, providing the host with their name table versions:

DN NAMETABLE VERSION

3. If the host sees that there is a peer with a newer name table, the new host will request that peer to send the entries from its name table that are not contained within the host's name table:

DN REQ NAMETABLE OP

4. Upon receiving DN_REQ_NAMETABLE_OP, the peer will return the missing name table entries to the host:

DN ACK NAMETABLE OP

5. The host installs any missed name table entries and sends any name table operations missed by its peers as indicated by their reported name table versions in step 2. When all missing name table entries have been provided to all players, the host can confirm that all peers have the current name table version by sending:

DN_RESYNC_VERSION

79 / 99

[MC-DPL8CS] — v20130722 DirectPlay 8 Protocol: Core and Service Providers

Copyright © 2013 Microsoft Corporation.

6. After the name table has been brought up-to-date, the new host will respond to all connected peers:

DN_HOST_MIGRATE_COMPLETE

3.2.6 Timer Events

None.

3.2.7 Other Local Events

None.

3.3 Send/Receive Communications Role Details

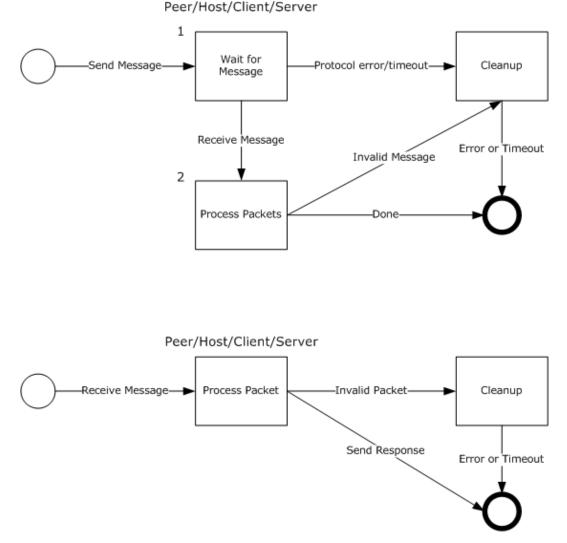


Figure 16: Role of the peer, host, client, and server when sending and receiving messages

[MC-DPL8CS] — v20130722 DirectPlay 8 Protocol: Core and Service Providers

Copyright © 2013 Microsoft Corporation.

The role of the peer, host, client, and server when sending messages (section 2.2.3):

- When any message is sent, if the sender specifies <u>DN_REQ_PROCESS_COMPLETION</u> (section <u>2.2.3.2</u>) to indicate that the receiving application MUST confirm delivery of the sent message, the sender waits to either receive a <u>DN_PROCESS_COMPLETION</u> response message (section <u>2.2.3.3</u>), or to be notified of connection termination by the lower-layer transport that is handling reliable message delivery [MC-DPL8R]. If the connection is terminated prior to receiving a response, the sender MUST treat the send operation as having failed in addition to performing standard disconnect handling as described in section <u>3.2</u>.
- 2. Otherwise, when the DN_PROCESS_COMPLETION message is received, the send/receive is completed.

The role of the peer, host, client, and server when receiving messages (section 2.2.3):

 When any message is received, the message is processed by the receiver. If the message is found to be invalid, the receiver performs cleanup and the message is ignored. Otherwise, when the message is valid and it contains a DN_REQ_PROCESS_COMPLETION request, a DN_PROCESS_COMPLETION response message is sent back to the sender. If the message does not contain a request for process completion, the message is consumed.

3.3.1 Abstract Data Model

Illustrated in this model is a send where the process completion request has been sent. In the nonprocess completion case, the messages are just consumed with no retained state.

3.3.2 Timers

The send/receive sequence is event driven via messages sent and received via the Peer, Client, Host, or Server. The DirectPlay 8 Protocol: Core and Service Providers does not directly implement timing-related functionality; instead, it relies on internal timer events described in [MC-DPL8R] <u>3.1.2.5</u>to provide feedback regarding the state of individual connections. When a connection has been lost, the DirectPlay 8 Protocol [MC-DPL8R] reports this to its consumers. The DirectPlay 8 Protocol: Core and Service Providers MUST then handle the disconnect as described in section <u>3.2</u>.

3.3.3 Initialization

None.

3.3.4 Higher-Layer Triggered Events

None.

Copyright © 2013 Microsoft Corporation.

3.3.5 Processing Events and Sequencing Rules

3.3.5.1 Client/Server and Peer-to-Peer Send/Receive Communications Sequence




Figure 17: Communications Exchange diagram

Data send and receive sequences are identical for client/server and peer-to-peer modes.

There are two types of general data sends. One requires notification from the game session that the user data has been consumed, and the other does not.

To differentiate, on the data frame (DFRAME) that is handed up from the protocol, if the **bCommand** field has the PACKET_COMMAND_USER_1 bit set, then this is a system message where PacketType and PacketContext will be included.

1. If an application sends data to another application and wants a response when that data has been consumed, then it will send:

DN REQ PROCESS COMPLETION

2. When DN_REQ_PROCESS_COMPLETION is received, it is required that a message be returned indicating that this payload has been consumed:

DN PROCESS COMPLETION

If the **bCommand** bit does not have the PACKET_COMMAND_USER_1 bit set, the data passed up via the payload is data that SHOULD be passed directly to the application with no further interpretation.

Note If Packet_Command_User_1 is set in the DFRAME, this indicates that it is a core message with the first four bytes indicating the PacketType and is always sent reliably.

3.3.6 Timer Events

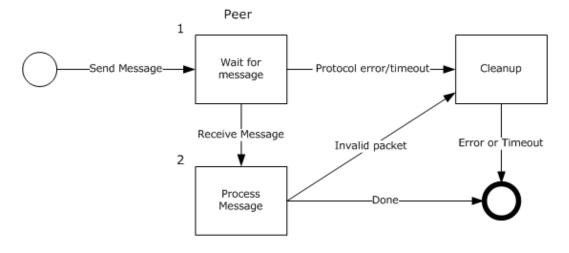
None.

3.3.7 Other Local Events

None.

Copyright © 2013 Microsoft Corporation.

3.4 Groups Role Details



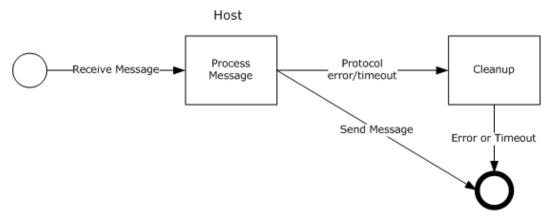


Figure 18: Role of a peer and the host when sending and receiving Group messages

The role of a peer and the host when sending Group messages (section 2.2.4):

- 1. When any of the following messages are sent, the peer waits for a response from the host.
 - <u>DN REQ CREATE GROUP</u> (section <u>2.2.4.1</u>)
 - <u>DN REQ ADD PLAYER TO GROUP</u> (section 2.2.4.3)
 - <u>DN_REQ_DESTROY_GROUP</u> (section <u>2.2.4.7</u>)

If the host does not respond in time, the protocol times out and the connection is terminated.

[MC-DPL8CS] — v20130722 DirectPlay 8 Protocol: Core and Service Providers

Copyright © 2013 Microsoft Corporation.

- 2. Otherwise, when the peer receives any of the following messages in response from the host, the peer processes the message.
 - <u>DN_CREATE_GROUP</u> (section <u>2.2.4.2</u>)
 - <u>DN ADD PLAYER TO GROUP</u> (section <u>2.2.4.4</u>)
 - <u>DN DESTROY GROUP</u> (section <u>2.2.4.8</u>)

If the message is invalid, the peer performs cleanup and the message is ignored. Otherwise, the message is consumed.

The role of a peer and the host when receiving Group messages:

- When any of the following messages is received from a peer in the session, it is processed by the host.
 - DN_REQ_CREATE_GROUP
 - DN_REQ_ADD_PLAYER_TO_GROUP
 - DN_REQ_DESTROY_GROUP

If the message is invalid, the host performs cleanup and the message is ignored. Otherwise, the host responds with one of the following messages back to the peer:

- DN_CREATE_GROUP
- DN_ADD_PLAYER_TO_GROUP
- DN_DESTROY_GROUP

Note When working with groups, be aware of considerations related to DirectX Diagnostic (DXDiag). The DXDiag tool (DxDiag.exe) implementation of this specification does not support groups.

3.4.1 Abstract Data Model

A <u>DirectPlay 8 Protocol: Core and Service Providers Protocol</u> implementation MUST maintain the following data element:

name table: All participants MUST maintain a name table, as described in section <u>2.2.6</u>. Each group has an entry in the name table. In peer-to-peer mode, the host MUST generate <u>DN CREATE GROUP</u> (section 2.2.4.2), <u>DN ADD PLAYER TO GROUP (section 2.2.4.4)</u>, <u>DN DELETE PLAYER FROM GROUP (section 2.2.4.6)</u>, and <u>DN DESTROY GROUP (section 2.2.4.8)</u> name table operations for each corresponding action that modifies the groups or their membership in the name table.

In client/server mode, only the server has information pertaining to all players and groups. Therefore, the server does generate name table operations associated with group management.

3.4.2 Timers

The group sequences are driven via messages sent and received via the Peer, Client, Host, or Server.

[MC-DPL8CS] — v20130722 DirectPlay 8 Protocol: Core and Service Providers

Copyright © 2013 Microsoft Corporation.

3.4.3 Initialization

None.

3.4.4 Higher-Layer Triggered Events

None.

3.4.5 Processing Events and Sequencing Rules

3.4.5.1 Client/Server Group Role

There are no transactions on the wire for game session groups in client/server mode. Game session groups are used only in peer-to-peer mode.

3.4.5.2 Peer-to-Peer Group Sequence

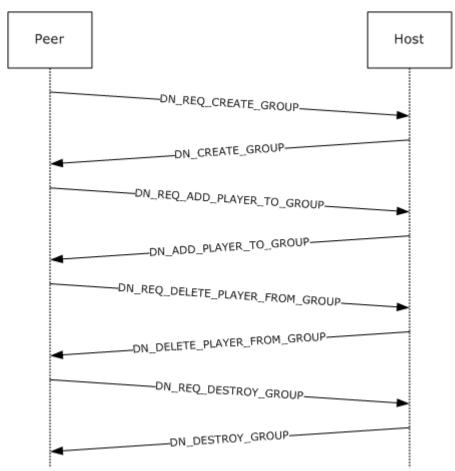


Figure 19: Peer-to-peer group sequence diagram

Only the game session host can create or modify groups. The host can create and destroy groups and add and remove players from existing groups.

1. If a non-host peer wants to create a group, it MUST issue a message to the host:

[MC-DPL8CS] — v20130722 DirectPlay 8 Protocol: Core and Service Providers

Copyright © 2013 Microsoft Corporation.

DN REQ CREATE GROUP

2. Once the host has created a new group (via request from a peer or locally), it issues a command to all the connected peers:

DN CREATE GROUP

3. If a non-host peer wants to add a new player to an existing group, it MUST issue a message to the host:

DN REQ ADD PLAYER TO GROUP

4. Once the host has added the new player to the group (via a peer or locally), the host responds to all connected peers with:

DN ADD PLAYER TO GROUP

5. If a non-host peer wants to delete a player from an existing group, it MUST issue a message to the host:

DN REO DELETE PLAYER FROM GROUP

6. Once the host has deleted the player from the group (via a peer or locally), the host responds to all connected peers with:

DN DELETE PLAYER FROM GROUP

7. If a non-host peer wants to destroy an existing group, it MUST issue a message to the host:

DN REQ DESTROY GROUP

8. Once the host has destroyed a group (via Req or locally), the host responds to all connected peers with:

DN DESTROY GROUP

3.4.6 Timer Events

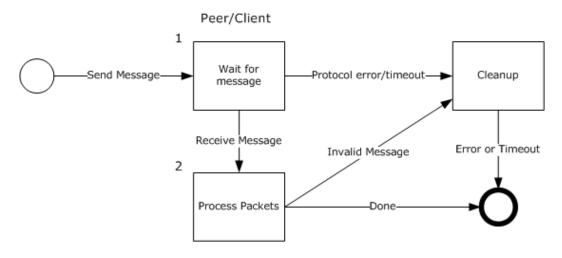
None.

3.4.7 Other Local Events

None.

Copyright © 2013 Microsoft Corporation.

3.5 Update Information Role Details



Host/Server

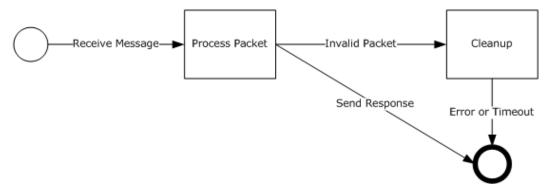


Figure 20: Role of a peer/client and the host/server when sending and receiving Update Information messages

The role of a peer/client when sending Update Information messages (section 2.2.5):

- When a <u>DN_REQ_UPDATE_INFO</u> message (section <u>2.2.5.1</u>) is sent, the peer/client waits for a response from the host/server. If the host/server does not respond in time, the protocol times out and the connection is terminated.
- 2. Otherwise, when the peer/client receives the response from the host/server, the peer/client processes the message. If the message is invalid, the peer/client performs cleanup and the message is ignored. Otherwise, the <u>DN UPDATE INFO</u> message (section <u>2.2.5.2</u>) is consumed.

[MC-DPL8CS] — v20130722 DirectPlay 8 Protocol: Core and Service Providers

Copyright © 2013 Microsoft Corporation.

The role of the host/server when receiving Update Information messages:

 When a DN_REQ_UPDATE_INFO message is received from a peer/client in the session, the message is processed by the host/server. If the message is invalid, the host/server performs cleanup and the message is ignored. Otherwise, the host/server responds by sending a DN_UPDATE_INFO message back to the peer/client.

3.5.1 Abstract Data Model

An update is requested by a peer or client to a host or server. The host/server will respond to all players with the appropriate response.

A <u>DirectPlay 8 Protocol: Core and Service Providers Protocol</u> implementation MUST maintain the following data element:

name table: All participants MUST maintain a name table, as described in section <u>2.2.6</u>. In peer-topeer mode, the name table state MUST be kept consistent among all participants, and the host MUST generate a <u>DN_UPDATE_INFO (section 2.2.5.2)</u> name table operation associated with the modified player information.

In client/server mode, each client only keeps name table entries that represent its player and the server player, and is not informed of information changes pertaining to other players.

3.5.2 Timers

The update information sequence is event driven via messages sent and received via the Peer, Client, Host, or Server.

3.5.3 Initialization

None.

3.5.4 Higher-Layer Triggered Events

None.

3.5.5 Processing Events and Sequencing Rules

3.5.5.1 Update Information Sequence

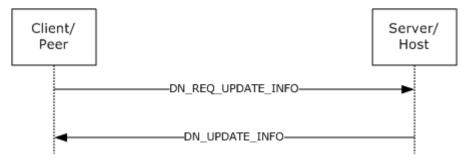


Figure 21: Update Information Sequence Diagram

This is used whenever a peer/client needs to update player or group information.

[MC-DPL8CS] — v20130722 DirectPlay 8 Protocol: Core and Service Providers

Copyright © 2013 Microsoft Corporation.

1. The packet is sent to the host/server because the host/server is responsible for updating the name table and keeping everyone in sync:

DN_REQ_UPDATE_INFO

2. The host SHOULD respond appropriately to all players with the updated information:

DN UPDATE INFO

3.5.6 Timer Events

None.

3.5.7 Other Local Events

None.

[MC-DPL8CS] — v20130722 DirectPlay 8 Protocol: Core and Service Providers

Copyright © 2013 Microsoft Corporation.

4 Protocol Examples

A standard <u>DN INTERNAL MESSAGE PLAYER CONNECT INFO EX</u> (section 2.2.1.2) for a DirectPlay 8 Protocol: Core and Service Providers game session. This example includes the full Ethernet frame for the packet sent.

In **little-endian** byte order:

- MSGID = 0x00000C1
- **dwFlags** indicates that this is a **DN_OBJECT_TYPE_PEER**.
- Player Name value of "Test User".

0000 00 0A E4 03 27 73 00 0B DB 5C 3F 45 08 00 45 00 ...a.'s..Û\?E..E. 0010 00 98 3A 4C 00 00 80 11 9F B1 41 34 EF 3D 41 34 .~:L..€.Ÿ±A4ï=A4 0020 EE B1 08 FE 08 FE 00 84 C2 BF 7F 00 01 00 C1 00 î±.p.p.,Â;...Á. 00 00 04 00 00 00 08 00 00 00 60 00 00 00 14 00 0030 ` 0040 0050 0060 00 00 23 81 BE 94 AB A1 FB 48 A2 E7 23 85 9E 65 ..#□¾″«;ûH¢ç#…□e 89 36 DA 80 EF 61 1B 69 47 42 9A DD 1C 7B ED 2B ‰6Ú€ïa.iGBšÝ.{í+ 0070 0090 EF 3D 54 00 65 00 73 00 74 00 20 00 55 00 73 00 ï=T.e.s.t. .U.s. 00A0 65 00 72 00 00 00 e.r...

Upon success, the host will respond with the DN_SEND_CONNECT_INFO (section 2.2.1.4) packet to the connecting peer. This example includes the full Ethernet frame for the packet sent.

In network byte order:

- MSGID = 0x000000C2
- dwFlags indicates that DPNSESSION_MIGRATE_HOST is allowed.
- dwMaxPlayers is not specified.
- **dwCurrentPlayers** is set to 2 for the host and connecting peer.
- **dpnid** for the connecting player value is 0x948E8120.
- Name table version entry of 0x03.
- **dwEntryCount** is set to 2.
- **dwMembershipCount** is 0, indicating no groups in the game session.
- Connecting Peers Name is "Test User".
- Host Peers Name is "Test User".
- Game session Name is "Test Session".
- Player Name value of "Test User".

0000 00 0B DB 5C 3F 45 00 0A E4 03 27 73 08 00 45 00 ..Û\?E..ä.'s..E.

[MC-DPL8CS] — v20130722 DirectPlay 8 Protocol: Core and Service Providers

Copyright © 2013 Microsoft Corporation.

0010 01 94 06 95 00 00 80 11 D2 6C 41 34 EE B1 41 34 .".•..€.ÒlA4î±A4 0020 EF 3D 08 FE 08 FE 01 80 0D 9F 7F 00 01 02 C2 00 ï=.p.p.€.Ÿ...Â. 0030 0040 00 00 00 00 00 00 02 00 00 00 56 01 00 00 1A 00V..... 0050 0060 00 00 00 00 00 00 00 00 00 00 23 81 BE 94 AB A1#⊡¾″«; FB 48 A2 E7 23 85 9E 65 89 36 DA 80 EF 61 1B 69 ûH¢ç#…□e‰6Ú€ïa.i 0070 47 42 9A DD 1C 7B ED 2B C1 3E 20 81 8E 94 03 00 GBŠÝ.{í+Á> □□".. 0080 0090 9E 94 00 00 00 00 02 01 00 00 02 00 00 00 00 00 00 00A0 00B0 00 00 07 00 00 00 42 01 00 00 14 00 00 00 00 00B.....B. • 0000 00E0 00 00 08 00 00 00 2E 01 00 00 14 00 00 00 00 00 00F0 00 00 00 00 00 00 CC 00 00 00 62 00 00 00 78 2D 0100 64 69 72 65 63 74 70 6C 61 79 3A 2F 70 72 6F 76 directplay:/prov ider=%7BEBFE7BA0 69 64 65 72 3D 25 37 42 45 42 46 45 37 42 41 30 0110 2D 36 32 38 44 2D 31 31 44 32 2D 41 45 30 46 2D -628D-11D2-AEOF-0120 0130 30 30 36 30 39 37 42 30 31 34 31 31 25 37 44 3B 006097B01411%7D; 0140 68 6F 73 74 6E 61 6D 65 3D 36 35 2E 35 32 2E 32 hostname=65.52.2 0150 33 39 2E 36 31 3B 70 6F 72 74 3D 32 33 30 32 00 39.61;port=2302. 0160 54 00 65 00 73 00 74 00 20 00 55 00 73 00 65 00 T.e.s.t. .U.s.e. 0170 72 00 00 00 54 00 65 00 73 00 74 00 20 00 55 00 r...T.e.s.t. .U. 0180 73 00 65 00 72 00 00 00 54 00 65 00 73 00 74 00 s.e.r...T.e.s.t. 0190 20 00 53 00 65 00 73 00 73 00 69 00 6F 00 6E 00 .S.e.s.s.i.o.n. 01A0 00 00 . .

Given a game session with two connected peers, the following is an example of general data passed between the peers. The following is the message "Hi there", where the message includes the full 400-byte buffer. Everything after the plain text in this example is just random memory. This example includes the full Ethernet frame for the packet sent.

000	0	00	0A	Ε4	03	27	73	00	0В	DB	5C	ЗF	45	08	00	45	00	ä.'sÛ\?EE.
001	0	01	В2	DF	CD	00	00	80	11	F9	94	41	34	ΕF	ЗD	41	34	.²ßÍ€.ù″A4ï=A4
002	20	ΕE	32	8 0	FΕ	8 0	FΕ	01	9E	97	D4	ЗD	00	05	03	01	00	î2.þ.þ.Ž−Ô=
003	80	48	00	49	00	20	00	54	00	48	00	45	00	52	00	45	00	H.IT.H.E.R.E.
004	0	00	00	4E	1C	ЗF	77	64	00	83	00	00	00	00	00	FC	84	N.?wd.fü"
005	0	41	7E	A4	85	41	7E	22	06	2в	00	A6	88	41	7E	BF	ЗD	A~¤¤~".+.¦^A~;=
006	50	3F	77	48	ΕF	CF	00	D1	88	41	7E	A8	1в	60	00	00	00	?wHïÏ.Ñ^A~".`
007	0	00	00	DA	88	41	7E	A6	88	41	7E	BF	ЗD	ЗF	77	00	00	w?=;~A^¦^A~.
008	0	00	00	24	ΕF	CF	00	01	00	00	00	FC	ΕF	CF	00	87	D3	\$ïÏüïÏ.‡Ó
009	0	00	00	78	ΕF	CF	00	90	49	ЗF	77	20	ЗE	01	05	C2	00	xïÏ.•I?w >Â.
00A	10	00	00	00	00	00	00	18	5E	69	4F	BF	ЗD	ЗF	77	BF	ЗD	=;w?=;0i^
00B	30	3F	77	00	00	00	00	0 D	00	00	00	00	01	00	00	58	5E	?wX^
00C	20	A8	06	BF	ЗD	ЗF	77	01	00	00	00	A4	ΕF	CF	00	34	87	".;=?w¤ïÏ.4‡
00D	00	41	7E	22	06	2в	00	C2	00	00	00	00	00	00	00	18	5E	A~".+.Â^
00E	0	69	4F	BF	ЗD	ЗF	77	CD	AB	ВA	DC	00	00	00	00	ΕO	EF	iO;=?wĺ«°Üàï
00F	0	CF	00	BF	ЗD	ЗF	77	0C	FO	CF	00	16	88	41	7E	00	90	ï.;=?w.ðï^A~.•
010	0	FD	7F	0C	FO	CF	00	5A	88	41	7E	CC	ΕF	CF	00	2A	88	ý.ðÏ.Z^A~ÌïÏ.*^
011	0	41	7E	C2	00	00	00	A8	1в	60	00	ВC	1в	60	00	14	00	A~Â`.`.¹₄.`
012	20	00	00	01	00	00	00	00	00	00	00	00	00	00	00	10	00	
013	80	00	00	00	00	00	00	30	88	41	7E	00	00	00	00	00	00	0^A~
014	0	00	00	01	00	00	00	С0	ΕF	CF	00	BF	ЗD	ЗF	77	5C	F2	ó/w?=;.ÏïÁò
015	0	CF	00	57	04	44	7E	C0	F1	CF	00	08	00	00	00	С0	F1	Ï.W.D~ÀñÏÀñ
016	50	CF	00	C0	F1	CF	00	С0	F1	CF	00	30	FO	CF	00	85	38	Ï.ÀñÏ.ÀñÏ.OðÏ8
017	0	6A	4F	09	00	00	00	C0	F1	CF	00	08	00	00	00	58	5E	j0ÀñÏX^

[MC-DPL8CS] — v20130722 DirectPlay 8 Protocol: Core and Service Providers

Copyright © 2013 Microsoft Corporation.

Release: Monday, July 22, 2013

91 / 99

0180	A8 06	48	FO	CF	00	2E	3в	6A	4F	58	5E	A8	06	08	00	¨.Hðï;jOX^¨
0190	00 00	08	00	00	00	С0	F1	CF	00	64	FO	CF	00	A6	ЗF	Àñï.dðï.¦?
01A0	6A 4F	58	5E	A8	06	08	00	00	00	CE	ЗD	42	7E	8E	13	jOX^" Î=B~ Ž.
01B0	00 00	ΒA	В8	41	7E	74	FO	CF	00	ΒE	7A	6A	4 F	00	00	°¸A~tðï.¾zjO

[MC-DPL8CS] — v20130722 DirectPlay 8 Protocol: Core and Service Providers

Copyright © 2013 Microsoft Corporation.

5 Security

5.1 Security Considerations for Implementers

The DirectPlay 8 Protocol: Core and Service Providers provides no security features beyond those included in the underlying DirectPlay 8 Protocol: Reliable (<u>[MC-DPL8R]</u>). The following are some security features that implementers might consider including in their implementations:

- Check all packets to ensure that they are of the proper length and contain valid values.
- Ignore malformed messages and messages from unknown clients, unless otherwise specified by the protocol.

5.2 Index of Security Parameters

It is up to the application that is using the DirectPlay 8 Protocol: Core and Service Providers to implement security. The following table allows only for simple passwords to be passed across game sessions, but because these are transferred in the free and clear to the protocol, they should not be used for robust security.

DirectPlay allows the application to specify simple passwords defined as a simple method to avoid unauthorized connections to the game session. Passwords are provided by the users in the game session as part of the application user interface. If the password provided by a user is not the same between the client and the host, then the host rejects the connection attempt by the user and returns an error.

Security parameter	Section
Password (variable)	DN INTERNAL MESSAGE PLAYER CONNECT INFO, DN INTERNAL MESSAGE PLAYER CONNECT INFO EX (sections 2.2.1.1 and 2.2.1.2)
Password (variable)	DN_SEND_CONNECT_INFO (section 2.2.1.4)

Copyright © 2013 Microsoft Corporation.

6 Appendix A: Product Behavior

The information in this specification is applicable to the following Microsoft products or supplemental software. References to product versions include released service packs:

- Windows XP operating system
- Windows Server 2003 operating system
- Windows Vista operating system
- Windows Server 2008 operating system
- Windows 7 operating system
- Windows Server 2008 R2 operating system
- Windows 8 operating system
- Windows Server 2012 operating system
- Windows 8.1 operating system
- Windows Server 2012 R2 operating system

Exceptions, if any, are noted below. If a service pack or Quick Fix Engineering (QFE) number appears with the product version, behavior changed in that service pack or QFE. The new behavior also applies to subsequent service packs of the product unless otherwise specified. If a product edition appears with the product version, behavior is different in that product edition.

Unless otherwise specified, any statement of optional behavior in this specification that is prescribed using the terms SHOULD or SHOULD NOT implies product behavior in accordance with the SHOULD or SHOULD NOT prescription. Unless otherwise specified, the term MAY implies that the product does not follow the prescription.

Copyright © 2013 Microsoft Corporation.

7 Change Tracking

This section identifies changes that were made to the [MC-DPL8CS] protocol document between the January 2013 and August 2013 releases. Changes are classified as New, Major, Minor, Editorial, or No change.

The revision class **New** means that a new document is being released.

The revision class **Major** means that the technical content in the document was significantly revised. Major changes affect protocol interoperability or implementation. Examples of major changes are:

- A document revision that incorporates changes to interoperability requirements or functionality.
- An extensive rewrite, addition, or deletion of major portions of content.
- The removal of a document from the documentation set.
- Changes made for template compliance.

The revision class **Minor** means that the meaning of the technical content was clarified. Minor changes do not affect protocol interoperability or implementation. Examples of minor changes are updates to clarify ambiguity at the sentence, paragraph, or table level.

The revision class **Editorial** means that the language and formatting in the technical content was changed. Editorial changes apply to grammatical, formatting, and style issues.

The revision class **No change** means that no new technical or language changes were introduced. The technical content of the document is identical to the last released version, but minor editorial and formatting changes, as well as updates to the header and footer information, and to the revision summary, may have been made.

Major and minor changes can be described further using the following change types:

- New content added.
- Content updated.
- Content removed.
- New product behavior note added.
- Product behavior note updated.
- Product behavior note removed.
- New protocol syntax added.
- Protocol syntax updated.
- Protocol syntax removed.
- New content added due to protocol revision.
- Content updated due to protocol revision.
- Content removed due to protocol revision.
- New protocol syntax added due to protocol revision.

Copyright © 2013 Microsoft Corporation.

- Protocol syntax updated due to protocol revision.
- Protocol syntax removed due to protocol revision.
- New content added for template compliance.
- Content updated for template compliance.
- Content removed for template compliance.
- Obsolete document removed.

Editorial changes are always classified with the change type Editorially updated.

Some important terms used in the change type descriptions are defined as follows:

- Protocol syntax refers to data elements (such as packets, structures, enumerations, and methods) as well as interfaces.
- Protocol revision refers to changes made to a protocol that affect the bits that are sent over the wire.

The changes made to this document are listed in the following table. For more information, please contact protocol@microsoft.com.

Section	Tracking number (if applicable) and description	Major change (Y or N)	Change type
<u>6</u> <u>Appendix A:</u> <u>Product Behavior</u>	Modified this section to include references to Windows 8.1 operating system and Windows Server 2012 R2 operating system.	Y	Content updated.

Copyright © 2013 Microsoft Corporation.

8 Index

A

Abstract data model <u>connect role</u> 65 <u>disconnect role</u> 76 <u>groups role</u> 84 <u>send/receive communications role</u> 81 <u>update information role</u> 88 Applicability 12

С

Capability negotiation 13 Change tracking 95 Client/server connect sequence 66 connecting to session 9 disconnect sequence 77 disconnecting from session 10 group role 85 groups 12 send/receive communications sequence 82 session modes 9 Connect messages 14 Connect role abstract data model 65 higher-layer triggered events 66 initialization 65 local events 69 message processing client/server connect sequence 66 peer-to-peer connect sequence 67 overview 61 sequencing rules client/server connect sequence 66 peer-to-peer connect sequence 67 timer events 69 timers 65 Connecting to session client/server connect 9 overview 9 peer-to-peer connect 9

D

Data model - abstract <u>connect role</u> 65 <u>disconnect role</u> 76 <u>groups role</u> 84 <u>send/receive communications role</u> 81 <u>update information role</u> 88 Disconnect role <u>abstract data model</u> 76 <u>higher-layer triggered events</u> 76 <u>initialization</u> 76 <u>local events</u> 80 message processing <u>client/server disconnect sequence</u> 77

peer-to-peer host disconnect peer sequence 77 peer-to-peer host disconnect sequence 79 overview 70 sequencing rules client/server disconnect sequence 77 peer-to-peer host disconnect peer sequence 77 peer-to-peer host disconnect sequence 79 timer events 80 timers 76 Disconnecting from session client/server disconnect 10 peer-to-peer disconnect 10 DN ACK CONNECT INFO packet 34 DN ACK NAMETABLE OP packet 42 DN ADD PLAYER packet 31 DN ADD PLAYER TO GROUP packet 48 DN ADDRESSING URL structure 57 DN_ALTERNATE_ADDRESS structure (section 2.2.9 59, section 2.2.10 59) DN ALTERNATE ADDRESS IPv4 packet 59 DN ALTERNATE ADDRESS IPv6 packet 59 DN CONNECT ATTEMPT FAILED packet 36 DN CONNECT FAILED packet 22 DN CREATE GROUP packet 47 DN DELETE PLAYER FROM GROUP packet 50 **DN DESTROY GROUP packet 51** DN DESTROY PLAYER packet 38 DN DPNID structure 56 DN HOST MIGRATE packet 38 DN HOST MIGRATE COMPLETE packet 43 DN INSTRUCT CONNECT packet 35 DN INSTRUCTED CONNECT FAILED packet 36 DN INTEGRITY CHECK packet 40 DN INTEGRITY CHECK RESPONSE packet 41 DN INTERNAL MESSAGE PLAYER CONNECT INFO packet 14 DN INTERNAL MESSAGE PLAYER CONNECT INFO EX packet 18 DN NAMETABLE structure 55 DN NAMETABLE ENTRY INFO packet 28 DN NAMETABLE MEMBERSHIP INFO packet 31 DN NAMETABLE VERSION packet 39 DN PROCESS COMPLETION packet 45 DN REQ ADD PLAYER TO GROUP packet 47 DN REO CREATE GROUP packet 45 DN REQ DELETE PLAYER FROM GROUP packet 49 DN REQ DESTROY GROUP packet 51 DN REQ INTEGRITY CHECK packet 40 DN REQ NAMETABLE OP packet 41 DN REO PROCESS COMPLETION packet 44 DN REQ UPDATE INFO packet 52 DN RESYNC VERSION packet 39 DN SEND CONNECT INFO packet 23 DN SEND DATA packet 44 DN SEND PLAYER DPNID packet 35 DN TERMINATE SESSION packet 37 **DN UPDATE INFO packet 54**

[MC-DPL8CS] — v20130722 DirectPlay 8 Protocol: Core and Service Providers

Copyright © 2013 Microsoft Corporation.

Е

Examples - overview 90

F

Fields - vendor-extensible 13

G

Glossary 7 Group messages 45 Groups client/server 12 client/server role 85 overview 12 peer-to-peer 12 Groups role abstract data model 84 higher-layer triggered events 85 initialization 85 local events 86 message processing client/server group role 85 peer-to-peer sequence 85 overview 83 sequencing rules client/server group role 85 peer-to-peer sequence 85 timer events 86 timers 84

Н

Higher-layer triggered events <u>connect role</u> 66 <u>disconnect role</u> 76 <u>groups role</u> 85 <u>send/receive communications role</u> 81 <u>update information role</u> 88 Host migration - peer-to-peer disconnect (<u>section</u> <u>1.3.6</u> 11, <u>section 3.2.5.4</u> 79)

Ι

Implementer - security considerations 93 Index of security parameters 93 Informative references 8 Initialization <u>connect role</u> 65 <u>disconnect role</u> 76 <u>groups role</u> 85 <u>send/receive communications role</u> 81 <u>update information role</u> 88 Integrity check - peer-to-peer (<u>section 1.3.5</u> 11, <u>section 3.2.5.3</u> 78) Introduction 7

L

Local events connect role 69 disconnect role 80 groups role 86 send/receive communications role 82 update information role 89

Μ

Message processing connect role client/server connect sequence 66 peer-to-peer connect sequence 67 disconnect role client/server disconnect sequence 77 peer-to-peer host disconnect peer sequence 77 peer-to-peer host disconnect sequence 79 groups role client/server role 85 peer-to-peer sequence 85 send/receive communications role 82 update information role 88 Messages syntax connect messages 14 disconnect messages 37 DN ADDRESSING URL structure 57 DN_ALTERNATE_ADDRESS structure (section 2.2.9 59, section 2.2.10 59) DN DPNID structure 56 DN NAMETABLE structure 55 group messages 45 send/receive messages 43 updating information 52 transport overview 14 packet structure 14

Ν

Normative references 8

0

Overview (synopsis) 9

Ρ

Packet structure 14 Parameters - security index 93 Peer-to-peer connect sequence 67 connecting to session 9 disconnecting from session 10 group messages 45 group sequence 85 groups 12 host disconnect peer sequence 77 host disconnect sequence 79 host migration 11 integrity check 11 integrity check sequence 78 send/receive communications sequence 82 session modes 9

[MC-DPL8CS] — v20130722 DirectPlay 8 Protocol: Core and Service Providers

Copyright © 2013 Microsoft Corporation.

Preconditions 12 Prerequisites 12 Product behavior 94

R

References <u>informative</u> 8 <u>normative</u> 8 <u>Relationship to other protocols</u> 12

S

Security implementer considerations 93 parameter index 93 Send/receive communications role abstract data model 81 higher-layer triggered events 81 initialization 81 local events 82 message processing 82 overview 80 sequencing rules 82 timer events 82 timers 81 Send/receive messages 43 Sequencing rules connect role client/server connect sequence 66 peer-to-peer connect sequence 67 disconnect role client/server disconnect sequence 77 peer-to-peer host disconnect peer sequence 77 peer-to-peer host disconnect sequence 79 groups role client/server role 85 peer-to-peer sequence 85 send/receive communications role 82 update information role 88 Session management 9 Session modes client/server 9 overview 9 peer/host 9 peer-to-peer 9 Standards assignments 13 Syntax connect messages 14 disconnect messages 37 DN ADDRESSING URL structure 57 DN_ALTERNATE_ADDRESS structure (section 2.2.9 59, section 2.2.10 59) **DN DPNID structure 56 DN NAMETABLE structure 55** group messages 45 send/receive messages 43 updating information 52

Т

Timer events

[MC-DPL8CS] — v20130722 DirectPlay 8 Protocol: Core and Service Providers

Copyright © 2013 Microsoft Corporation.

Release: Monday, July 22, 2013

connect role 69 disconnect role 80 groups role 86 send/receive communications role 82 update information role 89 Timers connect role 65 disconnect role 76 groups role 84 send/receive communications role 81 update information role 88 Tracking changes 95 Transport overview 14 packet structure 14 Triggered events - higher-layer connect role 66 disconnect role 76 groups role 85 send/receive communications role 81 update information role 88

U

Update information role <u>abstract data model</u> 88 <u>higher-layer triggered events</u> 88 <u>initialization</u> 88 <u>local events</u> 89 <u>message processing</u> 88 <u>overview</u> 87 <u>sequencing rules</u> 88 <u>timer events</u> 89 <u>timers</u> 88

V

Vendor-extensible fields 13 Versioning 13

99 / 99